

Abia State Government

BUDGET PERFORMANCE REPORT QUARTER Q3 2024

October 2024

Contents

1	Summary of Performance
1.A	Introduction
1.B	Revenue Performance
1.C	Recurrent Expenditure Performance
1.D	Capital Expenditure Performance
1.E	Conclusions
1.F	Summary Fiscal Performance Graphs6
2.	Budget Reports
2.A	Summary
2.B	Revenue by Administrative Classification9
2. C	Revenue by Economic Classification
2.D	Expenditure by Administrative Classification
2. E	Expenditure by Economic Classification
2. F	Expenditure by Function
2.G	Expenditure by Programme45
Appendix	

List of Reports

Table 1: Budget Summary 8
Table 2: Total Revenue by Administrative Classification
Table 3: Total Revenue by Economic Classification
Table 4: Total Expenditure by Administrative Classification 18
Table 5: Personnel Expenditure by Administrative Classification 21
Table 6: Overhead Expenditure by Administrative Classification 24
Table 7: Capital Expenditure by Administrative Classification 27
Table 8: Other Expenditure by Administrative Classification 30
Table 9: Total Expenditure by Economic Classification 31
Table 10: Total Expenditure by Function
Table 11: Personnel Expenditure by Function
Table 12: Overhead Expenditure by Function 40
Table 13: Capital Expenditure by Function
Table 14: Other Expenditure by Function
Table 15: Total Expenditure by Programme
Table 16: Personnel Expenditure by Programme
Table 17: Overhead Expenditure by Programme
Table 18: Capital Expenditure by Programme
Table 19: Other Expenditure by Programme

1 Summary of Performance

1.A Introduction

This Budget Performance Report for Abia State is prepared quarterly and issued within 4 weeks from the end of each quarter.

BUDGET THEME & FISCAL TARGETS OF THE 2024 BUDGET.

The 2024-2026 Medium Term Expenditure Framework is themed *"The New Beginning"*. The 2024 Budget will focus on cardinal themes which include:

- a) Fiscal Prudence and Transparency
- b) Economic recovery and growth through stimulus from regenerative capital expenditure.
- c) Infrastructure as the foundation for growth of industry and business,
- d) Human capital as the true energy of the economy and society by continuous upgrading, up-skilling, and retooling of citizens with fit-for-purpose education.
- e) Jobs and wealth creation as integral to harnessing the Youth Dividend to the positive development of our society and economy.
- f) Industrialization as a unique and key competitive advantage at the core of economic strategy.

The State adopted 2024-2026 Medium Term Expenditure Framework and Fiscal Strategy of the Federal Government which set the parameters for the 2024 budget as follows:

- Benchmark oil price of \$77.96
- Daily Oil Production of 1.78million barrels
- Exchange rate of N750 per US Dollar; and
- GDP growth projected at 3.76 percent and inflation at 21.4%

The Total Budget outlay for 2024 fiscal year is N567,240,095,972 (Five Hundred and Sixty-Seven Billion, Two Hundred and Forty Million, Ninety-Five Thousand and Nine Hundred and Seventy-Two Naira) only, an increase of 71.70% from the 2023 Budget.

INTENDED MEASURES

The following measures will be taken by the Government in the pursuit of its intentions under the 2024 fiscal year:

- Review and improve investment in education, healthcare and social welfare to ensure that Abia residents are healthy, productive and competitive in line with the Sustainable Development Goals.
- Enhance the security of lives and property by targeting the root causes of intolerance, communal violence, crime and other potential sources of insecurity.
- Support good governance systems founded on competent and responsive public service with zero tolerance for corruption.
- Rebuild, maintain, and expand infrastructure in water, electricity and road networks to accelerate economic growth and create jobs.
- Enhance Agricultural production and food security through access to inputs, funding and linking farms to Markets.
- Significantly improve the Ease of Doing Business to support trade and investment, industry and SMEs, remove obstacles to investment and help the Abia businesses to find and explore opportunities.

• Build a strong and reliable social protection mechanism to take care of the poor and vulnerable persons in the state.

This report includes the approved budget appropriation for the year 2024 against each organizational unit for each of the core economic classification of expenditures (Personnel, Overheads, Capital, and Others); the actual expenditures for the quarter Q3, attributed to each organizational unit, as well as the cumulative expenditures for year to date, and balances against each of the revenue and expenditure appropriations.

This Q3 and Year to date performance is assessed against 2024 Revised Budget which encompasses the original budget and a number of amendments made in Quarter 3.

REVISED CONSO		JUGEI SUMMAR	T	
	Original Approved			
	Budget	Revised Receipts		
	2024	2024		
	N	N		
Opening Balance	65,534,609,263	65,534,609,263.00		
Receipts: Economic Summary				
Statutory Allocation	78,510,851,765	78,510,851,765		
VAT from Federation	40,185,919,612	40,185,919,612		
Derivation	4,800,000,000	4,800,000,000		
Other Statutory Revenue	10,437,883,681	10,437,883,681		
Independent Revenue	32,143,062,000	32,143,062,000		
Capital Aid and Grants- Domestic	14,816,384,201	14,816,384,201		
Capital Aid and Grants-Foreign	1,674,967,500	1,674,967,500		
Internal Loans	136,752,417,950	136,752,417,950		
External Loans	182,384,000,000	182,384,000,000		
T otal Current Year Receipts:	567,240,095,972	567,240,095,972		
		Virement Sum		
Details of Expenditure	Approved Budget	From	Virement Sum To	Revised Budget
	2024	2024	2024	2024
	N	N	N	N
				••
Recurrent Expenditure: Economic Summary	91,498,547,578	10,645,018,392	10,815,018,392	91,668,547,578
Capital Expenditure	475,741,548,393	161,079,646,573	160,909,646,573	475,571,548,393
Virement Sum		171,724,664,965	171,724,664,965	-
T otal Expenditure (Budget Size)	567,240,095,971			567,240,095,971

The core economic classifications refer to:

- Personnel Economic Sub-Account Type 21
- Overheads Economic Account Class 2202
- Capital Economic Sub-Account Type 23
- Others Economic Account Classes 2203-2209 as applicable

This Budget Performance Report is produced by the Ministry of Budget and Planning, Budget Department/Office of the Accountant General, Accounts Production Department and published on the Abia State website.

1.B Revenue Performance

As at third quarter the aggregate revenue inflow from both FAAC and State IGR is **N84,307,046,723.23.** The total revenue (Q1-Q3) is **N211,680,164,926.50** which represents 127.5% Performance Year to Date of the **N166,077,717,058.00** total revenue estimate.

The break-down of the total revenue inflow is as follows:

1. Government Share of FAAC (Statutory Revenue) -

Government Share of FAAC (Statutory Revenue) in Q3 – N77,714,564,366.97. The total FAAC inflow (Q1-Q3) is N189,529,932,003.91 against a projection of N133,934,655,058 full

year estimate, representing 141.5%. (The total inflow of N77,714,564,366.97 also includes receipts from healthcare, signature bonus from FAAC, withheld escrow, etc.)

- 2. Independent Revenue was N6,592,482,356.26 for Q3. The total independent revenue was N22,150,232,922.59 (Q1-Q3) against the N32,143,062,000 full year projected independent revenue estimate, (68.9%).
- 3. Total Capital Receipt Q3 inflow as at the time of reporting is N3,878,684,411.22. The sum N22,836,607,203.49 (Q1-Q3) represents 6.8% of the N335,627,769,651 full year estimated capital receipts.

1.C Recurrent Expenditure Performance

The third quarter total Recurrent Expenditure is N 17,239,503,507.83. The sum N43,777,801,660.88 (Q1-Q3) represents 47.6% of the N91,668,547,579.00 of the full year estimated Recurrent Expenditures Revised Budget. The breakdown is as follows:

- Personnel Cost: N9,550,601,336.67
- Over Head Cost: N1,549,746,461.81
- Other Recurrent Cost: <u>N 6,139,155,709.35</u> Total Recurrent: **N17,239,503,507.83**

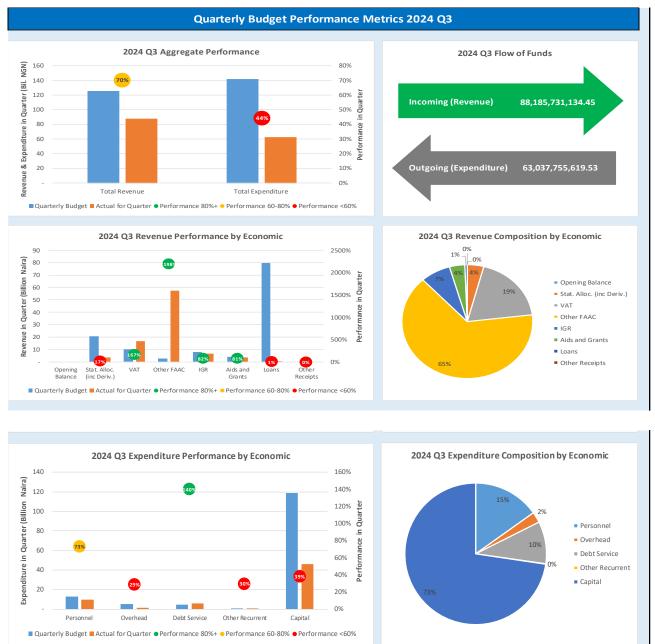
1.D Capital Expenditure Performance

The total capital expenditure captured in the third quarter is N45,798,252,111.70. The sum of N128,147,349,067.31 (Q1-Q3) represents 26.9% of N475,571,548,393.00 projected full year Revised estimate.

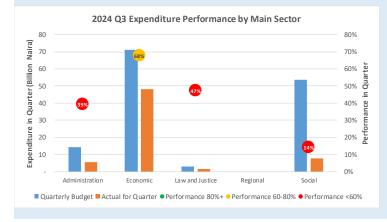
1.E Conclusions

Abia State 2024 (Q1-Q3) Revenue performance stood at N255,925,471,511.31 (45.1%) as at the reporting date, including opening balance of N21,408,699,381.32.

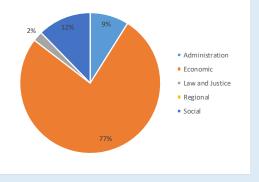
The total actual expenditure (Q1-Q3) is **N171,815,050,728.19** This represents 30.3% of **N567,240,095,97** full year 2024 expenditure estimate. Note that it is expected that outstanding returns from ministries, departments and agencies (MDAs) that were not captured in Q3 would be updated in Q4. We expect significant increase in the general Budget performance in Q4.

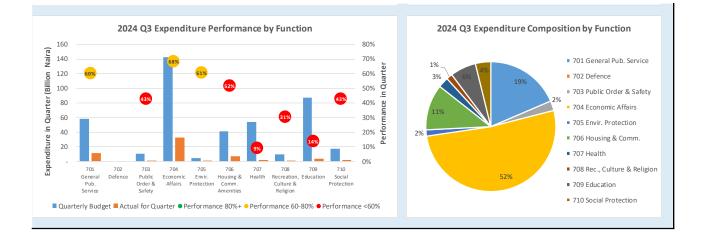


1.F Summary Fiscal Performance Graphs









2. Budget Reports

2.A Summary

Table 1: Budget Summary

Abia State Government 2024 Q3 Budget Performance Report - Summary

Item	2024 Original Budget	2024 Revised Budget	2024 Q3 Performance	2024 Performance Year to Date (Q1-Q3)	% Performance Year to Date against 2024 Revised Budget	Balance (against Revised Budget)
Opening Balance	65,534,609,263.00	65,534,609,263.00	-	21,408,699,381.32	32.7%	44,125,909,881.68
Recurrent Revenue	166,077,717,058.00	166,077,717,058.00	84,307,046,723.23	211,680,164,926.50	127.5% -	45,602,447,868.50
11 - GOVERNMENT SHARE OF FAAC	133,934,655,058.00	133,934,655,058.00	77,714,564,366.97	189,529,932,003.91	141.5% -	55,595,276,945.91
12 - INDEPENDENT REVENUE	32,143,062,000.00	32,143,062,000.00	6,592,482,356.26	22,150,232,922.59	68.9%	9,992,829,077.41
Recurrent Expenditure	91,498,547,579.00	91,668,547,579.00	17,239,503,507.83	43,667,701,660.88	47.6%	48,000,845,918.12
21 - PERSONNEL COST (INCLUDING 2201 WHERE APPROPRIATE)	47,836,327,244.46	52,164,894,050.46	9,550,601,336.67	25,753,002,892.64	49.4%	26,411,891,157.82
22 - OTHER RECURRENT COSTS (EXCLUDING 2201)	43,662,220,334.54	39,503,653,528.54	7,688,902,171.16	17,914,698,768.24	45.3%	21,588,954,760.30
Breakdown of Other Recurrent Costs						
2202 - OVERHEAD COST	23,662,220,334.54	21,300,153,528.54	1,549,746,461.81	6,695,664,761.95	31.4%	14,604,488,766.59
OTHER RECURRENT (2203-2209)	20,000,000,000.00	18,203,500,000.00	6,139,155,709.35	11,219,034,006.29	61.6%	6,984,465,993.71
Transfer to Capital Account	140,113,778,742.00	139,943,778,742.00	67,067,543,215.40	189,421,162,646.94	135.4% -	49,477,383,904.94
Other Receipts	335,627,769,651.00	335,627,769,651.00	3,878,684,411.22	22,836,607,203.49	6.8%	312,791,162,447.51
13 - AID AND GRANTS	16,491,351,701.00	16,491,351,701.00	3,348,142,009.70	18,934,724,166.19	114.8% -	2,443,372,465.19
14 - CAPITAL DEVELOPMENTFUND (CDF) RECEIPTS	319,136,417,950.00	319,136,417,950.00	530,542,401.52	3,901,883,037.30	1.2%	315,234,534,912.70
Capital Expenditure	475,741,548,393.00	475,571,548,393.00	45,798,252,111.70	128,147,349,067.31	26.9%	347,424,199,325.69
23 - CAPITAL EXPENDITURE	475,741,548,393.00	475,571,548,393.00	45,798,252,111.70	128,147,349,067.31	26.9%	347,424,199,325.69
Total Revenue (including OB)	567,240,095,972.00	567,240,095,972.00	88,185,731,134.45	255,925,471,511.31	45.1%	311,314,624,460.69
Total Expenditure	567,240,095,972.00	567,240,095,972.00	63,037,755,619.53	171,815,050,728.19	30.3%	395,425,045,243.81

2.B Revenue by Administrative Classification

Table 2: Total Revenue by Administrative Classification

Abia State Government Budget Performance Report 2024 Q3 - Total Revenue by Administrative Classification

Code	Adminstrative Unit	2024 Original Budget	2024 Revised Budget	2024 Q3 Performance	2024 Performance Year to Date (Q1-Q3)	% Performance Year to Date against 2024 Revised Budget	Balance (against Revised Budget)
	Total Revenue	501,705,486,709.00	501,705,486,709.00	88,185,731,134.45	234,516,772,129.99	<u>46.7%</u>	267,188,714,579.01
01000000000	A DMINISTRATION SECTOR	1,540,996,101.00	1,540,996,101.00	115,532,577.52	711,845,205.58	46.2%	829,150,895.42
011100000000	Government House	1,169,677,389.00	1,169,677,389.00	75,296,450.58	658,005,288.00	56.3%	511,672,101.00
011100100100	Office of the Governor - Government House	55,407,191.00	55,407,191.00	3,467,638.58	503,207,083.00	908.2%	- 447,799,892.00
011103900100	Abia State Physical Planning and Infrastructural Dev Fund	906,200,600.00	906,200,600.00	17,115,220.00	32,851,940.00	3.6%	873,348,660.00
011110100100	Abia State Oil Producing Areas Development Comm. (ASOPADEC)	1,400,000.00	1,400,000.00	210,009.00	340,009.00	24.3%	1,059,991.00
011110200100	Abia State Marketing & Quality Management Agency	15,481,400.00	15,481,400.00	-	-	0.0%	15,481,400.00
011110400100	Abia State Signage & Advertisement Agency (ABSSAA)	191,188,198.00	191,188,198.00	54,503,583.00	121,606,256.00	63.6%	69,581,942.00
016100000000	Office of the Secretary to the State Government	7,320,800.00	7,320,800.00	1,360,081.00	1,460,081.00	19.9%	5,860,719.00
016101300100	Office of the Secretary to the State Government	3,100,600.00	3,100,600.00	1,347,081.00	1,447,081.00	46.7%	1,653,519.00
016101400100	Bureau of Political Affairs	2,450,200.00	2,450,200.00	-	-	0.0%	2,450,200.00
016101800100	Bureau of Special Services	770,000.00	770,000.00	13,000.00	13,000.00	1.7%	757,000.00
016102100100	Abia State Liaison Office, Lagos	1,000,000.00	1,000,000.00	-	-	0.0%	1,000,000.00
012300000000	Ministry of Information and Culture	189,534,778.00	189,534,778.00	38,780,565.94	51,648,156.58	27.2%	137,886,621.42
012300100100	Ministry of Information and Culture	18,497,452.00	18,497,452.00	1,757,642.48	12,587,843.12	68.1%	5,909,608.88
012300400100	Broadcasting Corporation of Abia State (Blocked)	125,339,900.00	125,339,900.00	32,247,153.30	32,252,153.30	25.7%	93,087,746.70
012301300100	Government Printing Press	8,567,756.00	8,567,756.00	4,275,770.16	6,307,020.16	73.6%	2,260,735.84
012305500100	Abia State Printing & Publishing Corporation	10,113,145.00	10,113,145.00	500,000.00	500,000.00	4.9%	9,613,145.00
012300600100	Abia State Council For Arts & Culture	5,282,200.00	5,282,200.00	-	100.00	0.0%	5,282,100.00
012300700100	Abia State Tourism Board	21,734,325.00	21,734,325.00	-	1,040.00	0.0%	21,733,285.00
012500000000	Office of the Head of Service	43,440,700.00	43,440,700.00	75,480.00	287,680.00	0.7%	43,153,020.00
012500500100	Bureau of Training	2,900,000.00	2,900,000.00	-	-	0.0%	2,900,000.00
012500500300	Bureau of Service Welfare	540,700.00	540,700.00	60,480.00	183,180.00	33.9%	357,520.00
012500500700	Bureau of Establishments and Pensions	39,700,000.00	39,700,000.00	-	-	0.0%	39,700,000.00
012500500800	Abia State Pensions Board	300,000.00	300,000.00	15,000.00	104,500.00	34.8%	195,500.00
01400000000	Office of the Auditor General	47,450,000.00	47,450,000.00	20,000.00	266,000.00	0.6%	47,184,000.00
014000100100	Office of the Auditor General (State)	150,000.00	150,000.00	20,000.00	266,000.00	177.3% -	116,000.00
014000200100	Office of the Auditor General (Local Government)	47,300,000.00	47,300,000.00	-	-	0.0%	47,300,000.00
014700000000	Civil Service Commission	1,780,000.00	1,780,000.00	-	-	0.0%	1,780,000.00
014700100100	Civil Service Commission	1,780,000.00	1,780,000.00	-	-	0.0%	1,780,000.00
014800000000	Abia State Independent Electoral Commission (ABSIEC)	79,550,000.00	79,550,000.00	-	-	0.0%	79,550,000.00
014800100100	Abia State Independent Electoral Commission (ABSIEC)	79,550,000.00	79,550,000.00	-	-	0.0%	79,550,000.00
014900000000	Local Government Service Commission	2,242,434.00	2,242,434.00	-	178,000.00	7.9%	2,064,434.00
014900100100	Local Government Service Commission	2,242,434.00	2,242,434.00	-	-	0.0%	2,242,434.00
014900700100	Local Governement Staff Pensions Board	-	-	-	178,000.00	-	178,000.00
02000000000	ECONOMIC SECTOR	476,892,283,241.00	476,892,283,241.00	87,439,154,311.96	225,141,802,504.62	47.2%	251,750,480,736.38
021500000000	Ministry of Agriculture	1,903,258,900.00	1,903,258,900.00	1,928,795,645.00	1,938,087,220.17	101.8%	- 34,828,320.17
021500100100	Ministry of Agriculture	1,887,156,600.00	1,887,156,600.00	1,928,790,645.00	1,938,082,120.17	102.7%	- 50,925,520.17
021510200100	Abia Agricultural Development Program (AADP)	16,102,300.00	16,102,300.00	5,000.00	5,100.00	0.0%	16,097,200.00
022000000000	Ministry of Finance	430,226,642,374.00	430,226,642,374.00	83,225,032,204.28	205,982,411,293.90	47.9%	224,244,231,080.10
022000100100	Ministry of Finance	6,051,658,848.00	6,051,658,848.00	-	-	0.0%	6,051,658,848.00
022000700100	Office of the Accountant- General	406,455,682,271.00	406,455,682,271.00	79,186,767,967.77	191,511,453,359.41	47.1%	214,944,228,911.59
022000800100	Board of Internal Revenue	17,625,451,255.00	17,625,451,255.00	4,020,362,236.51	14,427,031,307.20	81.9%	3,198,419,947.80
022000900100	Abia State Gaming and Control Board	93,850,000.00	93,850,000.00	17,902,000.00	43,926,627.29	46.8%	49,923,372.71
022200000000	Ministry of Trade, Commerce and Industry	881,554,964.00	881,554,964.00	20,185,858.00	47,241,858.00	5.4%	834,313,106.00
022200100100	Ministry of Trade, Commerce and Industry	876,554,964.00	876,554,964.00	20,185,858.00	47,241,858.00	5.4%	829,313,106.00
022200500100	Metallurgical Complex	5,000,000.00	5,000,000.00	-	-	0.0%	5,000,000.00

Code	Adminstrative Unit	2024 Original Budget	2024 Revised Budget	2024 Q3 Performance	2024 Performance Year to Date (Q1-Q3)	% Performance Year to Date against 2024 Revised Budget	Balance (against Revised Budget)
022800000000	Ministry of Science and Technology	40,259,700.00	40,259,700.00	400,000.00	400,000.00	1.0%	39,859,700.00
022800100100	Ministry of Science and Technology	40,259,700.00	40,259,700.00	400,000.00	400,000.00	1.0%	39,859,700.00
022900000000	Ministry of Transport	1,502,027,590.00	1,502,027,590.00	73,093,482.00	266,510,675.16	17.7%	1,235,516,914.84
022900100100	Ministry of Transport	836,747,450.00	836,747,450.00	55,015,880.00	110,759,830.00	13.2%	725,987,620.00
022900700200	Abia State Fire Service	415,000,000.00	415,000,000.00	11,454,402.00	21,028,402.00	5.1%	393,971,598.00
022905300100	Abia Transport Corporation (Abia Line Network)	227,635,140.00	227,635,140.00	671,000.00	125,652,573.16	55.2%	101,982,566.84
022905700100	Abia State Trafic Management Agency	22,645,000.00	22,645,000.00	5,952,200.00	9,069,870.00	40.1%	13,575,130.00
023200000000	Ministry of Petroleum and Solid Minerals	213,670,000.00	213,670,000.00	6,201,000.00	10,535,500.00	4.9%	203,134,500.00
023200100100	Ministry of Petroleum and Solid Minerals	213,670,000.00	213,670,000.00	6,201,000.00	10,535,500.00	4.9%	203,134,500.00
023400000000	Ministry of Works	30,809,456.00	30,809,456.00	41,998,000.00	907,089,044.90	2944.2%	- 876,279,588.90
023400100100	Ministry of Works	30,809,456.00	30,809,456.00	41,998,000.00	907,089,044.90	2944.2%	- 876,279,588.90
02380000000	Ministry of Budget and Economic Planning	39,187,524,473.00	39,187,524,473.00	1,870,122,112.00	15,104,106,139.95	38.5%	24,083,418,333.05
023800100100	Ministry of Budget and Economic Planning	39,185,124,473.00	39,185,124,473.00	1,870,122,112.00	15,104,106,139.95	38.5%	24,081,018,333.05
023800400100	Abia State Bureau of Statistics	2,400,000.00	2,400,000.00			0.0%	2,400,000.00
025200000000	Ministry of Power & Public Utilities	1,241,082,950.00	1,241,082,950.00	3,972,500.00	7,076,200.00	0.6%	1,234,006,750.00
025200100100	Ministry of Power & Public Utilities	353,495,100.00	353,495,100.00	2,110,000.00	2,210,000.00	0.6%	351,285,100.00
025210200100	Abia State Water and Sewerage Corporation	368,587,850.00	368,587,850.00	1,862,500.00	4,866,200.00	1.3%	363,721,650.00
025210300100	Abia State Rural Water Sanitation Agency	519,000,000.00	519,000,000.00	-	-	0.0%	519,000,000.00
025300000000	Ministry of Lands and Housing	1,579,116,420.00	1,579,116,420.00	268,753,510.68	876,465,672.54	55.5%	702,650,747.46
025300100100	Ministry of Lands and Housing	914,616,420.00	914,616,420.00	192,671,216.30	542,275,224.20	59.3%	372,341,195.80
025305600100	Umuahia Capital Development Authority (UCDA)	239,500,000.00	239,500,000.00	67,004,877.50	212,270,368.20	88.6%	27,229,631.80
025305700100	Abia State Estate Development Agency	324,600,000.00	324,600,000.00	7,493,416.88	117,677,885.14	36.3%	206,922,114.86
025305800100	Open Spaces Development Commission	100,400,000.00	100,400,000.00	1,584,000.00	4,242,195.00	4.2%	96,157,805.00
02720000000	Ministry of Digital Economy and Small & Medium Enterprises	86,336,414.00	86.336.414.00	600.000.00	1,878,900.00	2.2%	84,457,514.00
027200100100	Ministry of Digital Economy and Small & Medium Enterprises	86,336,414.00	86,336,414.00	600,000.00	1,878,900.00	2.2%	84,457,514.00
03000000000	LAW & JUSTICE SECTOR	1,071,554,400.00	1,071,554,400.00	47.466.672.49	351,468,964.35	32.8%	720,085,435,65
031800000000	Judiciary	996,914,400.00	996,914,400.00	43,680,732.49	137,383,268.74	13.8%	859,531,131.26
031801100100	Judicial Service Commission	1,700,000.00	1,700,000.00		196,350.00	11.6%	1,503,650.00
031805100100	Judiciary - High Court	831.063.900.00	831,063,900.00	41,026,337.49	119.685.413.74	14.4%	711.378.486.26
031805100200	Judiciary - Abia State Judicairy Multi-Door Court House	150,000,000.00	150,000,000.00	344,625.00	1,822,800.00	1.2%	148,177,200.00
031805200100	Judiciary - Customary Court of Appeal	14,150,500.00	14,150,500.00	2,309,770.00	15,678,705.00	110.8%	- 1,528,205.00
03260000000	Ministry of Justice	74,640,000,00	74.640.000.00	3.785.940.00	214,085,695.61	286.8%	- 139,445,695.61
032600100100	Ministry of Justice	37,750,000.00	37,750,000.00	3,785,940.00	214,085,695.61	567.1%	- 176,335,695.61
032600200100	Abia State Law Review and Reform Commission	36,890,000.00	36,890,000.00	3,703,510.00	211,005,055.01	0.0%	36,890,000.00
050000000000	SOCIAL SECTOR	22,200,652,967.00	22,200,652,967.00	583,577,572.48	8,311,655,455.44	37.4%	13,888,997,511.56
051300000000	Ministry of Youths and Sports Development	172,168,800.00	172,168,800.00	372,190.00	214,765,520.00	124.7%	- 42,596,720.00
051300100100	Ministry of Youths and Sports Development	13,730,000.00	13,730,000.00	356,790.00	643,820.00	4.7%	13,086,180.00
051300200100	Envimba Football Club	116,087,800.00	116,087,800.00	550,790.00	210,000,000.00	180.9%	- 93,912,200.00
051300300100	Abia Warriors Football Club	35,500,000.00	35,500,000.00	-	99,100.00	0.3%	35,400,900.00
051300400100	Abia Comets Football Club	4,851,000.00	4,851,000.00	- 15,400.00	22,600.00	0.5%	4,828,400.00
051300500100	Abia State Sports Council	2,000,000.00	2,000,000.00	15,400.00	22,600.00	0.0%	2,000,000.00
051300700100	Abia Angels Football Club	2,000,000.00	2,000,000.00	-	4,000,000.00	0.0%	- 4,000,000.00
051300700100	Ministry of Women Affairs and Poverty Alleviation	1,651,920,500.00	1,651,920,500.00	53,272,637.52	2,942,001,533.23	178.1%	- 1,290,081,033.23
05140000000	· · ·	1,651,920,500.00	1,651,920,500.00		2,942,001,533.23	178.1%	
	Ministry of Women Affairs and Social Development			53,272,637.52			1,290,081,033.23
05170000000	Ministry of Education	15,254,887,929.00	15,254,887,929.00	477,189,914.70	2,168,503,500.61	14.2%	13,086,384,428.39
051700100100	Ministry of Education	10,639,322,804.00	10,639,322,804.00	56,549,083.70	195,060,594.23	1.8%	10,444,262,209.77
051700300100	Abia State Universal Basic Education Board (ASUBEB)	25,000,000.00	25,000,000.00	800.00	800.00	0.0%	24,999,200.00
051700800100	Abia State Library Board	1,540,000.00	1,540,000.00	50.00	505,520.00	32.8%	1,034,480.00
051701000100	Agency for Mass Literacy, Adult and Non - Formal Education	110,000.00	110,000.00	-	45,000.00	40.9%	65,000.00
051701800100	Abia State Polytechnic, Aba	710,970,000.00	710,970,000.00	-	67,412,830.78	9.5%	643,557,169.22
051701900100	Abia State College of Education (Technical), Arochukwu	24,802,000.00	24,802,000.00	600.00	3,830,942.90	15.4%	20,971,057.10
051702100100	Abia State University, Uturu	2,640,685,110.00	2,640,685,110.00	-	1,177,982,456.00	44.6%	1,462,702,654.00
051705100100	Secondary Education Management Board (SEMB)	3,068,815.00	3,068,815.00	57,200.00	14,893,505.00	485.3%	- 11,824,690.00
051706400100	Abia State Examinations Development Commission	510,050,900.00	510,050,900.00	412,255,431.00	539,045,105.00	105.7%	- 28,994,205.00
051706500100	Abia State Education Support Fee And Education Trust Fund	699,338,300.00	699,338,300.00	8,326,750.00	169,726,746.70	24.3%	529,611,553.30

Abia State Government

Code	Adminstrative Unit	2024 Original Budget	2024 Revised Budget	2024 Q3 Performance	2024 Performance Year to Date (Q1-Q3)	% Performance Year to Date against 2024 Revised Budget	Balance (against Revised Budget)
05210000000	Ministry of Health	4,429,623,696.00	4,429,623,696.00	23,808,895.57	2,921,799,966.91	66.0%	1,507,823,729.09
052100100100	Ministry of Health	1,128,472,505.00	1,128,472,505.00	3,186,000.00	14,539,000.00	1.3%	1,113,933,505.00
052100200100	Abia State Health Insurance Agency	1,021,600,365.00	1,021,600,365.00	-	588,000,000.00	57.6%	433,600,365.00
052100300100	AbiaState Primary Health Care Development Agency	732,015,600.00	732,015,600.00	-	1,795,711,976.92	245.3%	- 1,063,696,376.92
052102600100	Abia State University Teaching Hospital - Aba	747,848,512.00	747,848,512.00	-	218,823,079.00	29.3%	529,025,433.00
052102700200	Abia State College of Health Sciences & MgtTechnology - Aba	403,880,000.00	403,880,000.00	-	231,591,637.42	57.3%	172,288,362.58
052102800100	Abia State Specialist Hospital & Diagnostic Centre, Umuahia	196,836,714.00	196,836,714.00	20,622,895.57	73,134,273.57	37.2%	123,702,440.43
052110200100	Abia State Hospitals Management Board	198,970,000.00	198,970,000.00	-	-	0.0%	198,970,000.00
05350000000	Ministry of Environment	688,626,176.80	688,626,176.80	28,327,934.69	62,978,434.69	9.1%	625,647,742.11
053500100100	Ministry of Environment	18,369,076.80	18,369,076.80	2,771,500.03	17,571,600.03	95.7%	797,476.77
053501600100	Abia State Environmental Protection Agency (ASEPA)	670,257,100.00	670,257,100.00	25,556,434.66	45,406,834.66	6.8%	624,850,265.34
05510000000	Ministry of Local Government and Chieftaincy Affairs	3,425,865.20	3,425,865.20	606,000.00	1,606,500.00	46.9%	1,819,365.20
055100100100	Ministry of Local Government and Chieftaincy Affairs	3,425,865.20	3,425,865.20	606,000.00	1,606,500.00	46.9%	1,819,365.20

2.C Revenue by Economic Classification

Table 3: Total Revenue by Economic Classification

Abia State Government Budget Performance Report 2024 Q3 - Total Revenue by Economic Classification

Code	Economic	2024 Original Budget	2024 Revised Budget	2024 Q3 Performance	2024 Performance Year to Date (Q1-Q3)	% Performance Year to Date against 2024 Revised Budget	Balance (against Revised Budget)
1	REVENUE	<u></u>	<u>501,705,486,709.00</u>	<u>88,185,731,134.45</u>	<u></u>	<u>46.7%</u>	267,188,714,579.01
11	GOVERNMENT SHARE OF FAAC	<u>133,934,655,058.00</u>	<u>133,934,655,058.00</u>	77,714,564,366.97	<u>189,529,932,003.91</u>	<u>141.5%</u>	<u>55,595,276,945.91</u>
1101	GOVERNMENT SHARE OF FAAC	133,934,655,058.00	133,934,655,058.00	77,714,564,366.97	189,529,932,003.91	141.5% -	55,595,276,945.91
110101	STATE GOVERNMENT SHARE OF STATUTORY REVENUES	83,310,851,765.00	83,310,851,765.00	3,585,305,208.30	36,700,351,701.20	44.1%	46,610,500,063.80
11010101	STATUTORY ALLOCATION	78,510,851,765.00	78,510,851,765.00	2,244,501,021.34	32,116,042,702.90	40.9%	46,394,809,062.10
11010103	13% Derivation	4,800,000,000.00	4,800,000,000.00	1,340,804,186.96	4,584,308,998.30	95.5%	215,691,001.70
110102	STATE GOVERNMENT SHARE OF VAT	40,185,919,612.00	40,185,919,612.00	16,770,768,018.00	44,353,191,297.33	110.4% -	4,167,271,685.33
11010201	SHARE OF VAT	40,185,919,612.00	40,185,919,612.00	16,770,768,018.00	44,353,191,297.33	110.4% -	4,167,271,685.33
110103	STATE GOVERNMENT SHARE OF OTHER FAAC REVENUES	10,437,883,681.00	10,437,883,681.00	57,358,491,140.67	108,476,389,005.38	1039.3% -	98,038,505,324.38
11010303	EXCESS CRUDE	-	-	-	337,192,350.27	-	337,192,350.27
11010304	Ecological Fund From FAAC	509,000,000.00	509,000,000.00	6,278,195,386.57	6,538,844,224.51	1284.6% -	6,029,844,224.51
11010305	Electronic Money Transfer	1,440,000,000.00	1,440,000,000.00	635,267,626.00	9,851,390,977.08	684.1% -	8,411,390,977.08
11010306	Infrastructural Support	-	-	10,000,000,000.00	10,000,000,000.00	-	10,000,000,000.00
11010307	Other Non Oil Excess	2,170,000,000.00	2,170,000,000.00	1,284,053,433.00	11,284,053,433.00	520.0% -	9,114,053,433.00
11010312	Withheld Escrow from Federation Account	-	-	7,160,076,193.00	7,160,076,193.00	-	7,160,076,193.00
11010313	Exchange Rate Difference	1,822,377,055.00	1,822,377,055.00	10,440,987,029.52	27,133,396,783.13	1488.9% -	25,311,019,728.13
11010316	Health Care Inflow from FAAC	-	-	75,329,586.00	129,501,221.65	-	129,501,221.65
11010317	Signature Bonus From FAAC	-	-	21,400,000,000.00	31,400,000,000.00	-	31,400,000,000.00
11010318	Excess Bank Charges Recovered	4,096,506,626.00	4,096,506,626.00	-	206,749,510.42	5.0%	3,889,757,115.58
11010319	Forex Equalization	400,000,000.00	400,000,000.00	-	-	0.0%	400,000,000.00
11010320	Good and Other variables from FAAC	-	-	-	4,350,602,425.74	-	4,350,602,425.74
11010321	Solid Mineral Revenue	-	-	84,581,886.58	84,581,886.58	-	84,581,886.58
12	INDEPENDENT REVENUE	32,143,062,000.00	32,143,062,000.00	6,592,482,356.26	22,150,232,922.59	<i>68.9%</i>	9,992,829,077.41
1201	TAX REVENUE	15,687,732,589.00	15,687,732,589.00	4,003,902,489.80	13,216,867,169.46	84.2%	2,470,865,419.54
120101	PERSONAL TAXES	8,934,436,323.00	8,934,436,323.00	3,066,716,885.72	7,598,302,067.44	85.0%	1,336,134,255.56
12010102	Direct Assessment Tax (Current)	1,160,171,798.00	1,160,171,798.00	1,201,606,067.92	1,492,603,930.59	128.7% -	332,432,132.59
12010103	Direct Assessment Tax (Arrears/Late)	603,289,335.00	603,289,335.00	139,403,690.77	380,046,667.22	63.0%	223,242,667.78
12010104	Pay As You Earn (PAYE) - Federal	1,356,508,564.00	1,356,508,564.00	5,639,765.60	25,534,749.95	1.9%	1,330,973,814.05
12010105	Pay As You Earn (PAYE) - State	501,377,134.00	501,377,134.00	39,720,173.68	1,073,162,605.87	214.0% -	571,785,471.87
12010106	Pay As You Earn (PAYE) - Local Government	1,695,635,705.00	1,695,635,705.00	2,616,849.41	43,618,378.14	2.6%	1,652,017,326.86
12010107	Pay As You Earn (PAYE) - Companies	2,093,570,050.00	2,093,570,050.00	1,179,161,011.12	3,868,143,703.22	184.8% -	1,774,573,653.22
12010108	Pay As You Earn (PAYE) - Arrears	1,523,883,737.00	1,523,883,737.00	498,569,327.22	715,192,032.45	46.9%	808,691,704.55
120103	OTHER TAXES	6,753,296,266.00	6,753,296,266.00	937,185,604.08	5,618,565,102.02	83.2%	1,134,731,163.98
12010302	Pools Betting Tax (Current)	8,320,000.00	8,320,000.00	232,000.00	609,000.00	7.3%	7,711,000.00
12010303	FOUNDATION TO A DESCRIPTION OF A DESCRIPTION OF A DESCRIPTION	4 620 040 246 00		205 044 427 00	601,212,730.71	37.1%	1,019,636,515.29
	15% Withholding Tax on Payment to Contractors	1,620,849,246.00	1,620,849,246.00	295,041,427.90			
12010304	5% Withholding Tax on Payment to Contractors 10% Withholding Tax on Dividends	1,620,849,246.00	1,620,849,246.00 1,372,393,993.00	295,041,427.90 79,225,092.32	356,066,462.86	25.9%	1,016,327,530.14
12010304 12010305	10% Withholding Tax on Dividends			79,225,092.32			1,016,327,530.14 4,857,508.67
	10% Withholding Tax on Dividends 10% Withholding Tax on Bank Interests	1,372,393,993.00 1,200,688,567.00	1,372,393,993.00 1,200,688,567.00		356,066,462.86	25.9%	4,857,508.67
12010305	10% Withholding Tax on Dividends	1,372,393,993.00	1,372,393,993.00	79,225,092.32 270,072,042.96	356,066,462.86 1,195,831,058.33	25.9% 99.6%	
12010305 12010306	10% Withholding Tax on Dividends 10% Withholding Tax on Bank Interests 10% Withholding Tax on Rents 10% Withholding Tax on Royalties	1,372,393,993.00 1,200,688,567.00 35,697,594.00	1,372,393,993.00 1,200,688,567.00 35,697,594.00	79,225,092.32 270,072,042.96 2,605,416.00	356,066,462.86 1,195,831,058.33 9,235,017.34	25.9% 99.6% 25.9%	4,857,508.67 26,462,576.66
12010305 12010306 12010307	10% Withholding Tax on Dividends 10% Withholding Tax on Bank Interests 10% Withholding Tax on Rents	1,372,393,993.00 1,200,688,567.00 35,697,594.00 42,021,181.00	1,372,393,993.00 1,200,688,567.00 35,697,594.00 42,021,181.00	79,225,092.32 270,072,042.96 2,605,416.00 2,039,168.89	356,066,462.86 1,195,831,058.33 9,235,017.34 167,219,466.97	25.9% 99.6% 25.9% 397.9% -	4,857,508.67 26,462,576.66 125,198,285.97
12010305 12010306 12010307 12010308	10% Withholding Tax on Dividends 10% Withholding Tax on Bank Interests 10% Withholding Tax on Rents 10% Withholding Tax on Royalties 10% Withholding Tax on Directors Fees Development Levy	1,372,393,993.00 1,200,688,567.00 35,697,594.00 42,021,181.00 18,009,078.00	1,372,393,993.00 1,200,688,567.00 35,697,594.00 42,021,181.00 18,009,078.00	79,225,092.32 270,072,042.96 2,605,416.00 2,039,168.89 1,359,963.52	356,066,462.86 1,195,831,058.33 9,235,017.34 167,219,466.97 14,084,917.26	25.9% 99.6% 25.9% 397.9% - 78.2%	4,857,508.67 26,462,576.66 125,198,285.97 3,924,160.74
12010305 12010306 12010307 12010308 12010310	10% Withholding Tax on Dividends 10% Withholding Tax on Bank Interests 10% Withholding Tax on Rents 10% Withholding Tax on Royalties 10% Withholding Tax on Directors Fees Development Levy Infrastructural Development Levy - Residential Buildings	1,372,393,993.00 1,200,688,567.00 35,697,594.00 42,021,181.00 18,009,078.00 393,845,908.00	1,372,393,993.00 1,200,688,567.00 35,697,594.00 42,021,181.00 18,009,078.00 393,845,908.00	79,225,092.32 270,072,042.96 2,605,416.00 2,039,168.89 1,359,963.52	356,066,462.86 1,195,831,058.33 9,235,017.34 167,219,466.97 14,084,917.26 1,504,523,991.04	25.9% 99.6% 25.9% 397.9% 78.2% 382.0%	4,857,508.67 26,462,576.66 125,198,285.97 3,924,160.74 1,110,678,083.04
12010305 12010306 12010307 12010308 12010310 12010312 12010313	10% Withholding Tax on Dividends 10% Withholding Tax on Bank Interests 10% Withholding Tax on Rents 10% Withholding Tax on Royalties 10% Withholding Tax on Directors Fees Development Levy Infrastructural Development Levy - Residential Buildings Infrastructural Development Levy - Industries	1,372,393,993.00 1,200,688,567.00 35,697,594.00 42,021,181.00 18,009,078.00 393,845,908.00 417,700,000.00	1,372,393,993.00 1,200,688,567.00 35,697,594.00 42,021,181.00 18,009,078.00 393,845,908.00 417,700,000.00 254,000,000.00	79,225,092.32 270,072,042.96 2,605,416.00 2,039,168.89 1,359,963.52 15,681,011.50 - 409,600.00	356,066,462.86 1,195,831,058.33 9,235,017.34 167,219,466.97 14,084,917.26 1,504,523,991.04 3,716,420.00 504,100.00	25.9% 99.6% 25.9% 397.9% - 78.2% 382.0% - 0.9% 0.2%	4,857,508.67 26,462,576.66 125,198,285.97 3,924,160.74 1,110,678,083.04 413,983,580.00 253,495,900.00
12010305 12010306 12010307 12010308 12010310 12010312	10% Withholding Tax on Dividends 10% Withholding Tax on Bank Interests 10% Withholding Tax on Rents 10% Withholding Tax on Royalties 10% Withholding Tax on Directors Fees Development Levy Infrastructural Development Levy - Residential Buildings Infrastructural Development Levy - Industries Infrastructural Development Levy - Filling Stations	1,372,393,993.00 1,200,688,567.00 35,697,594.00 42,021,181.00 18,009,078.00 393,845,908.00 417,700,000.00 254,000,000.00 23,000,000.00	1,372,393,993.00 1,200,688,567.00 35,697,594.00 42,021,181.00 18,009,078.00 393,845,908.00 417,700,000.00	79,225,092.32 270,072,042,96 2,605,416.00 2,039,168.89 1,359,963.52 15,681,011.50 	356,066,462.86 1,195,831,058.33 9,235,017.34 167,219,466.97 14,084,917.26 1,504,523,991.04 3,716,420.00 504,100.00 884,200.00	25.9% 99.6% 25.9% 397.9% - 78.2% 382.0% - 0.9%	4,857,508.67 26,462,576.66 125,198,285.97 3,924,160.74 1,110,678,083.04 413,983,580.00 253,495,900.00 22,115,800.00
12010305 12010306 12010307 12010308 12010310 12010312 12010313 12010314	10% Withholding Tax on Dividends 10% Withholding Tax on Bank Interests 10% Withholding Tax on Rents 10% Withholding Tax on Royalties 10% Withholding Tax on Directors Fees Development Levy Infrastructural Development Levy - Residential Buildings Infrastructural Development Levy - Industries Infrastructural Development Levy - Filling Stations Infrastructural Development Levy - Hotels/Catering Services	1,372,393,993.00 1,200,688,567.00 35,697,594.00 42,021,181.00 18,009,078.00 393,845,908.00 417,700,000.00 254,000,000.00	1,372,393,993.00 1,200,688,567.00 35,697,594.00 42,021,181.00 18,009,078.00 393,845,908.00 417,700,000.00 254,000,000.00 23,000,000.00	79,225,092.32 270,072,042,96 2,605,416.00 2,039,168.89 1,339,963.52 15,681,011.50 - - - - - - - - - - - - - - - - - - -	356,066,462.86 1,195,831,058.33 9,235,017.34 167,219,466.97 14,084,917.26 1,504,523,991.04 3,716,420.00 504,100.00 884,200.00 1,272,800.00	25.9% 99.6% 25.9% 397.9% - 78.2% 382.0% - 0.9% 0.2% 3.8%	4,857,508.67 26,462,576.66 125,198,285.97 3,924,160.74 1,110,678,083.04 413,983,580.00 253,495,900.00
12010305 12010306 12010307 12010308 12010310 12010312 12010313 12010314 12010315	10% Withholding Tax on Dividends 10% Withholding Tax on Bank Interests 10% Withholding Tax on Rents 10% Withholding Tax on Royalties 10% Withholding Tax on Directors Fees Development Levy Infrastructural Development Levy - Residential Buildings Infrastructural Development Levy - Industries Infrastructural Development Levy - Filling Stations	1,372,393,993.00 1,200,688,567.00 35,697,594.00 42,021,181.00 18,009,078.00 393,845,908.00 417,700,000.00 254,000,000.00 23,000,000.00	1,372,393,993.00 1,200,688,567.00 35,697,594.00 42,021,181.00 18,009,078.00 393,845,908.00 417,700,000.00 254,000,000.00 23,000,000.00 5,000,000.00	79,225,092.32 270,072,042,96 2,605,416.00 2,039,168.89 1,359,963.52 15,681,011.50 	356,066,462.86 1,195,831,058.33 9,235,017.34 167,219,466.97 14,084,917.26 1,504,523,991.04 3,716,420.00 504,100.00 884,200.00	25.9% 99.6% 25.9% 397.9% - 78.2% 382.0% - 0.9% 0.2% 3.8% 25.5%	4,857,508.67 26,462,576.66 125,198,285.97 3,924,160.74 1,110,678,083.04 413,983,580.00 253,495,900.00 22,115,800.00 3,727,200.00

					2024 Performance Year	% Performance Year to	Balance (against
Code	Economic	2024 Original Budget	2024 Revised Budget	2024 Q3 Performance	to Date (Q1-Q3)	Date against 2024 Revised Budget	Revised Budget)
12010319	Infrastructural Development Levy - Market/Warehouse	24,500,600.00	24,500,600.00	6,484,400.00	6,486,500.00	26.5%	18,014,100.00
12010320	Infrastructural Development Levy - Transport (Vehicle Load)	15,000,000.00	15,000,000.00	90,000.00	183,600.00	1.2%	14,816,400.00
12010321	Other Infrastructural Development Levy	25,000,000.00	25,000,000.00	37,500.00	3,616,700.00	14.5%	21,383,300.00
12010325	Stamp Duty	429,312,171.00	429,312,171.00	82,342,513.37	1,294,304,321.07	301.5%	864,992,150.07
12010326	Capital Gains Tax	713,951,876.00	713,951,876.00	146,269,450.00	365,175,202.73	51.1%	348,776,673.27
12010328	Consumption Tax	12,006,052.00	12,006,052.00	25,202,297.62	77,450,993.71	645.1%	65,444,941.71
12010329	Infrastructural Development Levy - Transport (Containers)	3,000,000.00	3,000,000.00	109,000.00	653,000.00	21.8%	2,347,000.00
12010330	Infrastructural Development Levy - Transport (Oil/Gas Facilities)	1,000,000.00	1,000,000.00	4,000.00	118,000.00	11.8%	882,000.00
12010331	Infrastructural Development Levy - Transport (Private Hospitals)	10,000,000.00	10,000,000.00	-	100,400.00	1.0%	9,899,600.00
12010332	Infrastructural Development Levy - Transport (Quarrying/Mining Industries)	5,000,000.00	5,000,000.00	4,287,120.00	6,137,020.00	122.7%	1,137,020.00
1202	NON-TAX REVENUE	16,455,329,411.00	16,455,329,411.00	2,588,579,866.46	8,933,365,753.13	54.3%	7,521,963,657.87
120201	LICENCES - GENERAL	921,141,756.00	921,141,756.00	33,771,300.00	103,048,023.29	11.2%	818,093,732.71
12020116	CATTLE DEALER LICENSES	200,000.00	200,000.00	-	-	0.0%	200,000.00
12020118	PET (DOG) LICENSES	20,400.00	20,400.00	-	-	0.0%	20,400.00
12020127	BOREHOLE DRILLING LICENSES	3,750,000.00	3,750,000.00	29,000.00	43,500.00	1.2%	3,706,500.00
12020128	POOL BETTING & CASINO LICENSES/GAMING	2,580,000.00	2,580,000.00	300,000.00	3,235,627.29	125.4%	655,627.29
12020131	MOTOR VEHICLE LICENSES	455,849,428.00	455,849,428.00	-	41,795,096.00	9.2%	414,054,332.00
12020132	DRIVERS' LICENSES	181,176,847.00	181,176,847.00	10,769,200.00	10,769,200.00	5.9%	170,407,647.00
12020142	Pool Proprietor Licenses	2,000,000.00	2,000,000.00	1,500,000.00	1,511,000.00	75.6%	489,000.00
12020143	Gaming Licenses (Current)	46,000,000.00	46,000,000.00	15,526,000.00	24,350,000.00	52.9%	21,650,000.00
12020144	Gaming Licenses (Arrears)	5,000,000.00	5,000,000.00	-	2,516,000.00	50.3%	2,484,000.00
12020146	Pools Agents Licenses (Arrears)	2,000,000.00	2,000,000.00	-	157,000.00	7.9%	1,843,000.00
12020150	Pools Agents Licenses (Current)	7,200,000.00	7,200,000.00	341,000.00	491,000.00	6.8%	6,709,000.00
12020151	Pools Proprietor Licenses Sports bet/Lotto Agent	18,700,000.00	18,700,000.00	-	11,000,000.00	58.8%	7,700,000.00
12020153	Renewal of fisher Licences	220,000.00	220,000.00	-	-	0.0%	220,000.00
12020154	Renewal of Mass Transit Operators Licenses	2,000,000.00	2,000,000.00	1,800,000.00	2,701,500.00	135.1%	701,500.00
12020156	Rider's Permit	40,000,000.00	40,000,000.00	1,000,050.00	1,300,050.00	3.3%	38,699,950.00
12020160	Trade Permit License	40,000,000.00	40,000,000.00	-	300,000.00	0.8%	39,700,000.00
12020163	Veterinary License	200,000.00	200,000.00	-	-	0.0%	200,000.00
12020180	Drilling Permit	1,060,000.00	1,060,000.00	-	-	0.0%	1,060,000.00
12020182	Excavation Permit	5,120,000.00	5,120,000.00	-	-	0.0%	5,120,000.00
12020183	Forestry Licences Roller Saws Saw Mills Hammer Licence	250,000.00	250,000.00	-	115,000.00	46.0%	135,000.00
12020185	Permit for Oil Service Company	4,000,000.00	4,000,000.00	-	-	0.0%	4,000,000.00
12020191	Licensing of Produce Store Keeppers	150,000.00	150,000.00	26,000.00	283,000.00	188.7%	133,000.00
12020192	Mass Transit Operators Licenses	12,805,000.00	12,805,000.00	780,050.00	780,050.00	6.1%	12,024,950.00
12020193	Motor Dealers Licence	360,081.00	360,081.00	-	-	0.0%	360,081.00
12020194	Permit to Food Vendor/Pure Water Manufacturer	500,000.00	500,000.00	-	-	0.0%	500,000.00
12020196	Private Loading Bay Operation Permit	70,000,000.00	70,000,000.00	-	-	0.0%	70,000,000.00
12020197	Annual Route Permit/Commercial Vehicle Lincense	20,000,000.00	20,000,000.00	1,700,000.00	1,700,000.00	8.5%	18,300,000.00
120204	FEES - GENERAL	13,162,659,170.20	13,162,659,170.20	946,177,306.76	6,283,696,747.30	47.7%	6,878,962,422.90
12020401	COURT FEES	998,813,800.00	998,813,800.00	44,128,102.49	334,796,879.35	33.5%	664,016,920.65
12020411	Civil Service Examination Fees	1,700,000.00	1,700,000.00	-	-	0.0%	1,700,000.00
12020412	RESEARCH TESTING FEES	80,000.00	80,000.00	-	-	0.0%	80,000.00
12020414	Examination Fees for Appointment	2,000,000.00	2,000,000.00	-	-	0.0%	2,000,000.00
12020415	TRADE TESTING FEES	5,616,183.00	5,616,183.00	-	-	0.0%	5,616,183.00
12020416	Application Fees for Transfer of Services	585,606.00	585,606.00	225,000.00	225,000.00	38.4%	360,606.00
12020417	CONTRACTOR REGISTRATION FEES	44,582,135.00	44,582,135.00	31,756,909.00	42,242,509.00	94.8%	2,339,626.00
12020418	INDUSTRIAL AND MANUFACTURING SANITATION FEES	34,284,000.00	34,284,000.00	100,000.00	2,831,000.00	8.3%	31,453,000.00
12020421	Issuance of Certificate Fees	3,510,000.00	3,510,000.00	-	2,853,000.00	81.3%	657,000.00
12020422	Administrative Fees	264,300,723.00	264,300,723.00	5,239,587.03	719,754,736.72	272.3%	455,454,013.72
12020423	Proof of Ownership Fees	439,997,984.00	439,997,984.00	2,541,026.88	403,840,668.48	91.8%	36,157,315.52
12020424	ACCREDITATION FEES	186,940,000.00	186,940,000.00	1,018,600.00	41,482,750.00	22.2%	145,457,250.00
12020425	TENEMENT SANITATION FEES	108,952,920.00	108,952,920.00	236,800.00	1,057,000.00	1.0%	107,895,920.00
12020426	COURT SUMMONS FEES	1,500,000.00	1,500,000.00	370,000.00	805,000.00	53.7%	695,000.00
12020427	TENDER FEES	165,680,867.00	165,680,867.00	16,597,631.95	1,131,771,393.32	683.1%	966,090,526.32
12020428	FIRE SAFETY CERTIFICATE FEES	80,219,700.00	80,219,700.00	9,238,402.00	18,522,402.00	23.1%	61,697,298.00

Code	Economic	2024 Original Budget	2024 Revised Budget	2024 Q3 Performance	2024 Performance Year to Date (Q1-Q3)	% Performance Year to Date against 2024 Revised Budget	Balance (against Revised Budget)
12020430	PROFESSIONAL REGISTRATION FEES	65,682,100.00	65,682,100.00	380,000.00	23,915,154.74	36.4%	41,766,945.26
12020431	ENVIRONMENTAL IMPACT ASSESSMENT FEES	13,974,710.00	13,974,710.00	1,448,000.00	7,200,850.00	51.5%	6,773,860.00
12020433	Land use Charges (Arrears)	413,205,761.00	413,205,761.00	14,497,168.00	108,111,603.00	26.2%	305,094,158.00
12020437	DEEDS REGISTRATION FEES	23,550,000.00	23,550,000.00	15,785,797.50	58,768,397.50	249.5%	- 35,218,397.50
12020438	SURVEY/ PLANNING/ BUILDING FEES	46,157,460.00	46,157,460.00	56,182,540.00	138,357,248.65	299.8%	92,199,788.65
12020439	Bakery Houses Fees	19,362,400.00	19,362,400.00	-	60,000.00	0.3%	19,302,400.00
12020440	MEDICAL CONSULTANCY FEES	66,130,000.00	66,130,000.00	-	9,390,292.68	14.2%	56,739,707.32
12020441	LABORATORY FEES	186,302,100.00	186,302,100.00	2,848,050.00	47,672,734.36	25.6%	138,629,365.64
12020442	ASSOCIATION FEES	114,049,200.00	114,049,200.00	130,000.00	640,798,016.00	561.9%	- 526,748,816.00
12020443	BIRTH & DEATH REGISTRATION FEES	9,016,000.00	9,016,000.00	-	595,750.00	6.6%	8,420,250.00
12020444	SANITATION FEES	262,788,000.00	262,788,000.00	6,170,900.00	8,188,200.00	3.1%	254,599,800.00
12020445	Change of ownership fees	102,718,644.00	102,718,644.00	6,735,901.88	38,549,817.01	37.5%	64,168,826.99
12020446	AGRICULTURAL/VETINARY SERVICES FEES	230,000.00	230,000.00	-	-	0.0%	230,000.00
12020447	LAND CHARGE (CURRENT)	375,822,621.00	375,822,621.00	18,825,039.04	196,248,410.53	52.2%	179,574,210.47
12020449	BUSINESS/TRADE OPERATING FEES	460,222,425.20	460,222,425.20	11,221,958.00	92,052,230.00	20.0%	368,170,195.20
12020450	INSPECTION FEES	451,238,872.00	451,238,872.00	14,130,880.00	87,220,828.00	19.3%	364,018,044.00
12020451	TIMBER & FOREST FEES	1,399,125.00	1,399,125.00	211,000.00	890,000.00	63.6%	509,125.00
12020452	SCHOOL/ TUITION/ EXAMINATION FEES	3,132,927,942.00	3,132,927,942.00	228,600.00	707,122,234.82	22.6%	2,425,805,707.18
12020453	APPLICATIONS FEES	276,752,091.00	276,752,091.00	69,306,952.50	257,246,546.00	93.0%	19,505,545.00
12020454	PARKING FEES	267,194,100.00	267,194,100.00	38,000.00	9,471,600.00	3.5%	257,722,500.00
12020455	Registration of Motor Vehicles Fees	132,504,200.00	132,504,200.00	24,000.00	32,200.00	0.0%	132,472,000.00
12020456	Road Trafic Exam Fees	712,041,537.00	712,041,537.00	1,000.00	1,000.00	0.0%	712,040,537.00
12020457	Motor Vehicle New Number Plates	347,485,584.00	347,485,584.00	12,707,587.00	12,707,587.00	3.7%	334,777,997.00
12020458	Fees for Installation of Signals	4,500,000.00	4,500,000.00	-	35,000.00	0.8%	4,465,000.00
12020459	Advert Fees from Bus Shelter	1,125,000.00	1,125,000.00	240,000.00	1,994,800.00	177.3%	- 869,800.00
12020460	Advert Fees from Lamp Post	2,100,000.00	2,100,000.00	-	-	0.0%	2,100,000.00
12020463	House Numbering Fees	30,600,000.00	30,600,000.00	1,488,550.00	10,978,946.00	35.9%	19,621,054.00
12020464	Fees for Registration of Non Formal Learning Center	1,210,000.00	1,210,000.00	-	-	0.0%	1,210,000.00
12020465	Renewal of Non Formal Learning Center	6,468,600.00	6,468,600.00	-	-	0.0%	6,468,600.00
12020466	Outdoor Advert Fees	7,560,000.00	7,560,000.00	210,000.00	35,357,019.00	467.7%	- 27,797,019.00
12020468	Emblem Fees	96,446,100.00	96,446,100.00	20,170,874.66	28,887,004.66	30.0%	67,559,095.34
12020469	Registration of Estate Developer	20,000,000.00	20,000,000.00	995,500.80	9,233,670.80	46.2%	10,766,329.20
12020470	Survey Fee	183,250,000.00	183,250,000.00	19,048,250.00	34,536,391.50	18.8%	148,713,608.50
12020471	Hospital Establishment Sanitation Fees	24,689,100.00	24,689,100.00	41,100.00	603,500.00	2.4%	24,085,600.00
12020472	Commercial Establishment Sanitation Fees	207,860,000.00	207,860,000.00	60,942,177.00	65,002,677.00	31.3%	142,857,323.00
12020473	Registration of Vocational Centre	16,026,000.00	16,026,000.00	-	200,000.00	1.2%	15,826,000.00
12020474	Renewal of Registration Fee of Vocation Center	13,583,000.00	13,583,000.00	1,289,550.00	6,277,232.90	46.2%	7,305,767.10
12020475	Registration of Private School	314,342,726.00	314,342,726.00	5,979,600.00	12,088,860.00	3.8%	302,253,866.00
12020476	Renewal of Registration of Private School	51,411,311.00	51,411,311.00	4,263,000.00	57,054,700.00	111.0%	- 5,643,389.00
12020477	Application Form Fees from Private School	306,212,000.00	306,212,000.00	545,200.00	1,204,000.00	0.4%	305,008,000.00
12020478	Common Entrance Fees	62,425,000.00	62,425,000.00	1,616,500.00	5,339,100.00	8.6%	57,085,900.00
12020479	Inspection of Food Handling Environmental Fees	2,272,920.00	2,272,920.00	150,000.00	2,300,000.00	101.2%	- 27,080.00
12020481	Pest and Vector Control/Fumigation Fees	753,790.00	753,790.00	-	891,000.00	118.2%	- 137,210.00
12020483	Registration of Youth Clubs and Orgnisations	6,140,000.00	6,140,000.00	1,759,500.00	9,687,900.00	157.8%	- 3,547,900.00
12020484	Renewal of Youth Clubs and Organisatioins	2,845,000.00	2,845,000.00	25,500.00	1,943,900.00	68.3%	901,100.00
12020485	Fees from Annual Ext Fair on Talented Youth Arts Works	5,784,145.00	5,784,145.00	595,000.00	1,863,900.00	32.2%	3,920,245.00
12020486	Professional and Business Fees	7,140,000.00	7,140,000.00	188,850.00	4,351,295.00	60.9%	2,788,705.00
12020487	Hospital and Maternity Fees	36,051,798.00	36,051,798.00	836,500.00	9,715,500.00	26.9%	26,336,298.00
12020488	Renewal Registration Fees of Hospital	-	-	-	1,280,000.00	= 1.404	- 1,280,000.00
12020492	Examination Fees	468,440,000.00	468,440,000.00	334,470,431.00	348,355,705.00	74.4%	120,084,295.00
12020494	Pre-qualification/Processing Fees	34,481,498.00	34,481,498.00	-	-	0.0%	34,481,498.00
12020495	Certificate of Recognition Fees	1,774,016.00	1,774,016.00	163,000.00	1,187,000.00	66.9%	587,016.00
12020496	Hospitality	99,132,479.00	99,132,479.00	306,200.00	5,267,200.00	5.3%	93,865,279.00
12020497	Medical Ward / Card Fees	806,668,126.00	806,668,126.00	9,093,100.00	217,969,137.46	27.0%	588,698,988.54
12020498	Right of Way Permit Fees/Cutting of Road	25,322,665.00	25,322,665.00	133,000.03	7,140,000.03	28.2%	18,182,664.97
12020499	Other Fees	496,525,106.00	496,525,106.00	139,300,490.00	258,168,268.79	52.0%	238,356,837.21

					2024 Performance Year	% Performance Year to	Balance (against
Code	Economic	2024 Original Budget	2024 Revised Budget	2024 Q3 Performance	to Date (Q1-Q3)	Date against 2024 Revised Budget	Revised Budget)
120205	FINES - GENERAL	469,931,445.00	469,931,445.00	22,901,151.79	76,665,375.92	16.3%	393,266,069.08
12020502	Court Fines	30,600,100.00	30,600,100.00	2,879,820.00	14,181,830.00	46.3%	16,418,270.00
12020511	Comm Tricycle Motor Cycle & Buses Operating Without Id Badge	5,000,000.00	5,000,000.00	35,000.00	35,100.00	0.7%	4,964,900.00
12020513	Contravention Fines	7,089,800.00	7,089,800.00	4,951,400.00	10,943,200.00	154.4%	3,853,400.00
12020515	Demurrage - For Impounded Cars/Buses /Motor/Tricycles	150,000.00	150,000.00	-	8,000.00	5.3%	142,000.00
12020516	Disobeying Traffic control Personnel or Traffic Signs by Bus	5,000,000.00	5,000,000.00	390,500.00	390,500.00	7.8%	4,609,500.00
12020517	Driving Motorcycle/Tricycle with non functional Lamps	1,000,000.00	1,000,000.00	3,000.00	3,000.00	0.3%	997,000.00
12020518	Excavation Offences Fines	661,710.00	661,710.00	20,000.00	880,000.00	133.0%	218,290.00
12020520	Fine for Failure to Deduct Taxes	3,000,000.00	3,000,000.00		990,247,33	33.0%	2,009,752.67
12020521	Fines for Illegal Cutting of Road	304,175.00	304,175.00	53,000.00	383,000.00	125.9%	78,825.00
12020527	Fines for Late Remittance of PAYE Deductions	100,000,000.00	100,000,000.00	3,114,501.14	27,109,855.83	27.1%	72,890,144.17
12020528	Fines for Late Remittance of WHT Deductions	4,000,000.00	4,000,000.00	403,402.65	1,191,072.11	29.8%	2,808,927.89
12020520	Fines on Overused Books	20,000.00	20,000.00	-	239,250.00	1196.3%	219,250.00
12020530	Forest Offences Penalties	330,330.00	330,330.00	-	149,000.00	45.1%	181,330.00
12020534	Illegal Evacuation	109,725.00	109,725.00	-	110,000.00	100.3%	275.00
12020534	Non Display of MOT Number on Comm Vehicles	2,500,000.00	2,500,000.00	1,950,000.00	1,950,000.00	78.0%	550,000.00
12020538	Non Painting of Comm Vehicles Operating in State Approved Co	3,000,000.00	3,000,000.00	3,000.00	3,000.00	0.1%	2,997,000.00
12020539		54,225,000.00	54,225,000.00	3,000.00	2,730,022.65	5.0%	51,494,977.35
12020541	Penalties (General)		, ,	-	, ,		, ,
	Penalty Fees for Drilling Borehole without permit	4,100,000.00	4,100,000.00		50,000.00	1.2%	4,050,000.00
12020543	Penalty for Damage on Street Lights	1,700,000.00	1,700,000.00	410,000.00	410,000.00	24.1%	1,290,000.00
12020544	Penalty for Defaulters	3,000,000.00	3,000,000.00	-	-	0.0%	3,000,000.00
12020545	Penalty for Illegal Evacuation on Right of Way	7,100,000.00	7,100,000.00	-	-	0.0%	7,100,000.00
12020546	Penalty for late payment of Development fees	1,000,000.00	1,000,000.00	-	26,520.00	2.7%	973,480.00
12020547	Penalty on Late Payment of Rent	1,500,000.00	1,500,000.00	8,318.00	8,318.00	0.6%	1,491,682.00
12020549	Penalty on Stamp Duties	200,000,000.00	200,000,000.00	3,036,900.00	3,835,200.00	1.9%	196,164,800.00
12020550	Petroleum Products Offences Fines	3,000,000.00	3,000,000.00	-	-	0.0%	3,000,000.00
12020551	Riding motorcycle on Restricted Area/Helment for rider & Pas	100,000.00	100,000.00	10,000.00	10,000.00	10.0%	90,000.00
12020552	Sanitation Court Fines	220,605.00	220,605.00	-	733,400.00	332.4%	512,795.00
12020553	Sanitation Offences	25,720,000.00	25,720,000.00	2,071,610.00	3,624,710.00	14.1%	22,095,290.00
12020556	Violation of of Traffice and Driving Rules	5,500,000.00	5,500,000.00	3,560,700.00	6,670,150.00	121.3%	1,170,150.00
120206	SALES - GENERAL	673,393,042.00	673,393,042.00	14,417,829.21	50,516,850.85	7.5%	622,876,191.15
12020601	SALES OF JOURNAL & PUBLICATIONS	31,500,000.00	31,500,000.00	-	-	0.0%	31,500,000.00
12020602	SALES OF PALM OIL SEEDLINGS	250,000.00	250,000.00	112,000.00	412,000.00	164.8%	162,000.00
12020603	SALES OF ID CARDS	300,000.00	300,000.00	15,000.00	282,500.00	94.2%	17,500.00
12020608	SALES OF IMPROVED SEEDS/CHEMICAL	1,062,300.00	1,062,300.00	-	-	0.0%	1,062,300.00
12020609	PROCEEDS FROM SALES OF FARM PRODUCE	3,600,000.00	3,600,000.00	-	-	0.0%	3,600,000.00
12020616	Sales of Map	1,717,152.00	1,717,152.00	-	-	0.0%	1,717,152.00
12020621	Water Rate Metered	5,310,000.00	5,310,000.00	-	2,400.00	0.0%	5,307,600.00
12020623	Promotion/Conversion Excercise Forms	17,500,000.00	17,500,000.00	-	-	0.0%	17,500,000.00
12020624	Sale of Admission Forms	17,100,000.00	17,100,000.00	-	664,250.00	3.9%	16,435,750.00
12020626	Sale of Agric Chemicals/Product	30,000.00	30,000.00	-	-	0.0%	30,000.00
12020628	Sale of Agro S\V Culture	55,440.00	55,440.00	-	2,000.00	3.6%	53,440.00
12020630	Sale of Application Forms	3,000,000.00	3,000,000.00	-	118,800.00	4.0%	2,881,200.00
12020631	Sale of Application Forms for Casino Licences	50,000.00	50,000.00	30,000.00	35,000.00	70.0%	15,000.00
12020635	Sale of Broilers	2,200,000.00	2,200,000.00	-	100.00	0.0%	2,199,900.00
12020636	Sale of Building Plans	150,000.00	150,000.00	30,000.00	739,000.00	492.7%	589,000.00
12020637	Sale of Casava Cuttings/Root	4,440,000.00	4,440,000.00	5,000.00	5,000.00	0.1%	4,435,000.00
12020638	Sale of Public/Civil Service Manuals and Rules	13,000,000.00	13,000,000.00	-	-	0.0%	13,000,000.00
12020639	Sale of Cocoa Seeds	120,000.00	120,000.00	-	-	0.0%	120,000.00
12020641	Sale of Consultants Application Forms	259,670.00	259,670.00	-	-	0.0%	259,670.00
112020011		233,070.00	233,070.00			0.070	239,070.00

Abia State Government

					2024 Performance Year	% Performance Year to	Balance (against
Code	Economic	2024 Original Budget	2024 Revised Budget	2024 Q3 Performance	to Date (Q1-Q3)	Date against 2024 Revised Budget	Revised Budget)
12020646	Sale of Forest Produce	581,070.00	581,070.00	-	726,200.00	125.0%	· 145,130.00
12020648	Sale of Forms	200,000.00	200,000.00	-	50,000.00	25.0%	150,000.00
12020649	Sale of Hackney & State Carriage Badges	82,000,000.00	82,000,000.00	-	-	0.0%	82,000,000.00
12020658	Sale of Layers	1,500,000.00	1,500,000.00	-	-	0.0%	1,500,000.00
12020659	Sale of LGSC Bulletin	520,620.00	520,620.00	-	-	0.0%	520,620.00
12020660	Sale of LGSC Balletin	162,344.00	162,344.00	-	-	0.0%	162,344.00
12020662	Sale of Livestock Products and Poultry	30,000,000.00	30,000,000.00	-	-	0.0%	30,000,000.00
12020662	Sale of New Number Plate Registration Forms	500,600.00	500,600.00	-	-	0.0%	500,600.00
12020600	Sale of Palm Bunch	4,000,000.00	4,000,000.00	-	5,450,000.00	136.3%	- 1,450,000.00
12020672	Sale of Planting Materials (Food Crop)	300,000.00	300,000.00		5,450,000.00	0.0%	300,000.00
12020676	Sale of Planting Materials (Tree Crop)	60,000.00	60,000.00	-	-	0.0%	60,000.00
12020678	Sale of Pro-Leaque Slots	100,000,000.00	100,000,000.00	-	-	0.0%	100,000,000.00
12020680	Sale of Publications	4,235,512.00	4,235,512.00	5,475,592.64	17,063,943.28	402.9%	12,828,431.28
12020681	Sale of Registration forms	34,065,460.00	34,065,460.00	-	733,440.00	2.2%	33,332,020.00
12020685	Sales of Service Documents	16,200,000.00	16,200,000.00	-	-	0.0%	16,200,000.00
12020687	Sales of Diaries and Calendar	7,475,000.00	7,475,000.00	-	-	0.0%	7,475,000.00
12020690	Sales of Sticker/Consolidated Emblems	40,000,000.00	40,000,000.00	-	-	0.0%	40,000,000.00
12020692	Sales of Student Handbook	66,237,274.00	66,237,274.00	-	1,798,521.00	2.7%	64,438,753.00
12020693	Sales of Student Log Book	3,000,000.00	3,000,000.00	-	84,600.00	2.8%	2,915,400.00
12020694	Sales of Table Fish	1,000,000.00	1,000,000.00	-	-	0.0%	1,000,000.00
12020695	Sales of Table Water	3,600,000.00	3,600,000.00	-	-	0.0%	3,600,000.00
12020696	Sales of Unserviceable Assets	500,600.00	500,600.00	46,081.00	46,081.00	9.2%	454,519.00
12020697	Sales of Unserviceable Items	8,000,000.00	8,000,000.00	-	-	0.0%	8,000,000.00
12020699	Other Sales	90,910,000.00	90,910,000.00	2,725,320.00	4,678,570.00	5.1%	86,231,430.00
120207	EARNINGS - GENERAL	874,140,349.80	874,140,349.80	93,455,477.90	901,551,605.97	103.1%	27,411,256.17
12020701	EARNINGS FROM CONSULTANCY SERVICES	8,000,000.00	8,000,000.00	-	440,850.00	5.5%	7,559,150.00
12020703	EARNINGS FROM HIRE OF PLANTS & EQUIPMENT	1,900,000.00	1,900,000.00	-	-	0.0%	1,900,000.00
12020709	EARNINGS FROM TOURISM/CULTURE/ARTS CENTRES	9,234,130.00	9,234,130.00	-	16,000.00	0.2%	9,218,130.00
12020711	EARNINGS FROM COMMERCIAL ACTIVITIES	90,000,000.00	90,000,000.00	-	-	0.0%	90,000,000.00
12020712	Earnings from 1st Party Advert/3rd Party Advert & others	125,000,000.00	125,000,000.00	49,689,428.00	73,799,640.00	59.0%	51,200,360.00
12020713	Earnings from 3% Security Fund Earnings from Contracts	2,575,000.00	2,575,000.00	41,969.60	486,934,764.02	18910.1%	484,359,764.02
12020716	EARNINGS from Corporate Payment	53,813,198.00	53,813,198.00	155,940.00	5,747,190.00	10.7%	48,066,008.00
12020719	Earning from Abia line Network	5,106,120.00	5,106,120.00	146,000.00	13,160,488.39	257.7%	8,054,368.39
12020720	Earning from Abia Rubber	2,100,000.00	2,100,000.00			0.0%	2,100,000.00
12020722	Earning from Abia State Transport Corp Buses	21,400,000.00	21,400,000.00	40,000.00	13,533,290.00	63.2%	7,866,710.00
12020724	Earning from Akwa Ibom Transport Corperation	15,770,612.00	15,770,612.00	85,000.00	30,253,170,48	191.8%	. 14,482,558,48
12020726	Earning from Bindery & Bookshop	150,000.00	150,000.00			0.0%	150,000.00
12020728	Earning from Sporting Tournaments	451,000.00	451,000.00	-	-	0.0%	451,000.00
12020720	Earning from Cultural Festival/Exhibitions	525,750.00	525,750.00	-	-	0.0%	525,750.00
12020730	Earning from cultural Dance Group	1,125,145.00	1,125,145.00	30,820.00	30,820.00	2.7%	1,094,325.00
12020733	Earning from Hire of plant of Equipment	840,000.00	840,000.00	50,820.00	50,020.00	0.0%	840,000.00
12020733	Earning from ICT Services to MDAs	1,500,000.00	1,500,000.00	400,000.00	400,000.00	26.7%	1,100,000.00
12020734	Earning from IcT Services to MDAs Earning from Photocopy Services	600,000.00	600,000.00	400,000.00	117,620.00	19.6%	482,380.00
12020738	Earning from Protocopy Services Earning from Premium on Lands	3,000,000.00	3,000,000.00	157 500 00	814,500.00	27.2%	
		-,,		157,500.00			2,185,500.00
12020741	Earning From Rental Services	150,000.00	150,000.00	-	50,000.00	33.3%	100,000.00
12020743	Earning from SARDI poultry Project	1,000,000.00	1,000,000.00	-	-	0.0%	1,000,000.00
12020747	Earnings form Sponsorrship - NBL and Branding	3,000,000.00	3,000,000.00	-	-	0.0%	3,000,000.00
12020754	Earnings from BCA Training School	60,000.00	60,000.00	-	-	0.0%	60,000.00
12020756	Earnings from Business Unit	20,068,600.00	20,068,600.00	32,080,263.30	32,085,263.30	159.9%	12,016,663.30
12020763	Earnings from Commercials	105,211,300.00	105,211,300.00	166,890.00	166,890.00	0.2%	105,044,410.00

					2024 Performance Year	% Performance Year to	Balance (against
Code	Economic	2024 Original Budget	2024 Revised Budget	2024 Q3 Performance	to Date (Q1-Q3)	Date against 2024 Revised Budget	Revised Budget)
12020766	Earnings from Disinfection/Fumigation Services	139,516.80	139,516.80	-	-	0.0%	139,516.80
12020767	Earnings from Drug Revolving Fund	2,000,000,00	2,000,000.00	-	4,214,650.00	210.7%	- 2,214,650.00
12020768	Earnings from Entrepreneurship Services	3,500,000.00	3,500,000.00	-	2,338,724.78	66.8%	1,161,275.22
12020772	Earnings From Hall Hire	1,500,000.00	1,500,000.00	-	8,926,398.00	595.1%	- 7,426,398.00
12020773	Earnings from Hire of Ambluance	3,506,000.00	3,506,000.00	-	57,010.00	1.6%	3,448,990.00
12020781	Earnings from Hiring of Stadium	1,500,000.00	1,500,000.00	-	-	0.0%	1,500,000.00
12020782	Earnings from Hospitality and Tourism	1,500,000.00	1,500,000.00	-	131,850.00	8.8%	1,368,150.00
12020783	Earnings from Industrial Market Umuahia	7,500,000.00	7,500,000.00	-	-	0.0%	7,500,000.00
12020784	Earnings from Information on Loss Documents (ILD)/ Roof Rack	150,000.00	150,000.00	-	35,300.00	23.5%	114,700.00
12020785	Earnings from International Conference Center	10,000,000.00	10,000,000.00	-	-	0.0%	10,000,000.00
12020788	Earnings from Internet Café/ICT	4,040,000.00	4,040,000.00	-	1,120,125.00	27.7%	2,919,875.00
12020789	Earnings from Leasing of Agbozu Cocoa Estate	5,099,700.00	5,099,700.00	-	-	0.0%	5,099,700.00
12020794	Earnings from NGO's Directory	500,000.00	500,000.00	-	-	0.0%	500,000.00
12020796	Earnings from Other Markets Ariaria International Market etc	218,486,978.00	218,486,978.00	-	-	0.0%	218,486,978.00
12020797	Earnings from Park	71,200,000.00	71,200,000.00	-	-	0.0%	71,200,000.00
12020798	Earnings from Professional Football League	16,034,800.00	16,034,800.00	-	214,000,000.00	1334.6%	- 197,965,200.00
12020799	Other Earnings	54,902,500.00	54,902,500.00	10,461,667.00	13,177,062.00	24.0%	41,725,438.00
120208	RENT ON GOVERNMENT BUILDINGS - GENERAL	263,223,700.00	263,223,700.00	4,429,650.00	44,459,999.00	16.9%	218,763,701.00
12020808	Abia Plaza Abuja	100,000,000.00	100,000,000.00	-	-	0.0%	100,000,000.00
12020811	Current (Ground Rent)	100,000,000.00	100,000,000.00	4,429,650.00	41,479,566.00	41.5%	58,520,434.00
12020812	Rent fron Infrastructure	52,000,000,00	52,000,000.00	-	1,739,946.00	3.3%	50,260,054.00
12020813	Lease/Rentage	5,760,000.00	5,760,000.00	-	-	0.0%	5,760,000.00
12020814	Penalties (Ground Rent)	5,000,000.00	5,000,000.00	-	940,487.00	18.8%	4,059,513.00
12020819	Rent on Junior Staff Quarters	51,900.00	51,900.00	-	-	0.0%	51,900.00
12020823	Rent on Senior Staff Quarters	411,800.00	411,800.00	-	300,000.00	72.9%	111,800.00
120209	RENT ON LAND & OTHERS - GENERAL	10,030,000.00	10,030,000.00	1,223,550.00	1,223,550.00	12.2%	8,806,450.00
12020901	RENT ON GOVT. LAND	5,000,000.00	5,000,000.00	1,223,550.00	1,223,550.00	24.5%	3,776,450.00
12020903	RENTS & PREMIUM ON THE ALLOCATION OF LAND	5,030,000.00	5,030,000.00	-	-	0.0%	5,030,000.00
120211	INVESTMENT INCOME	80,254,148.00	80,254,148.00	1,472,203,600.80	1,472,203,600.80	1834.4%	- 1,391,949,452.80
12021101	Dividend Recovered from Government Investments	80,254,148.00	80,254,148.00	12,793,879.59	12,793,879.59	15.9%	67,460,268.41
12021101	OTHER INVESTMENT INCOME	-	-	1,459,409,721.21	1,459,409,721.21	13.570	- 1.459,409,721.21
120212	INTEREST EARNED	555,800.00	555,800.00	-	-	0.0%	555,800.00
12021210	BANK INTEREST	555,800.00	555,800.00	-	-	0.0%	555,800.00
13	AID AND GRANTS	<u>16,491,351,701.00</u>	16,491,351,701.00	3,348,142,009.70	18,934,724,166.19	<u>114.8%</u>	- 2,443,372,465.19
1301	AID	4,692,985,600.00	4,692,985,600.00	28,682,319.70	1,825,043,718.37	38.9%	2,867,941,881.63
130101	DOMESTIC AID	4,305,000,000.00	4,305,000,000.00	-		0.0%	4,305,000,000.00
13010102	CAPITAL DOMESTIC AID	4,305,000,000.00	4,305,000,000.00	-		0.0%	4,305,000,000.00
130102	FOREIGN AID	387,985,600.00	387,985,600.00	28,682,319.70	1,825,043,718.37	470.4%	- 1,437,058,118.37
13010201	CURRENT FOREIGN AID	75,338,500.00	75,338,500.00		1,020,0-10,7 20107	0.0%	75,338,500.00
13010202	CAPITAL FOREIGN AID	312,647,100.00	312,647,100.00	28,682,319.70	1,825,043,718.37	583.7%	- 1,512,396,618.37
1302	GRANTS	11,798,366,101.00	11,798,366,101.00	3,319,459,690.00	17,109,680,447.82	145.0%	- 5,311,314,346.82
130201	DOMESTIC GRANTS	10,511,384,201.00	10,511,384,201.00	3,319,459,690.00	17,079,847,835.87	162.5%	- 6,568,463,634.87
13020102	CAPITAL GRANTS FROM FGN	10,027,908,736.00	10,027,908,736.00	3,319,459,690.00	17,079,847,835.87	170.3%	- 7,051,939,099.87
13020105	CURRENT GRANTS FROM OTHER SOURCES	483,475,465.00	483,475,465.00		-	0.0%	483,475,465.00
130202	FOREIGN GRANTS	1,286,981,900.00	1,286,981,900.00		29,832,611.95	2.3%	1,257,149,288.05
13020202	CAPITAL FOREIGN GRANTS	1,286,981,900.00	1,286,981,900.00	-	29,832,611.95	2.3%	1,257,149,288.05
14	CAPITAL DEVELOPMENTFUND (CDF) RECEIPTS	319.136.417.950.00	<u>319.136.417.950.00</u>	530,542,401,52	<u>3.901.883.037.30</u>	<u>1.2%</u>	315,234,534,912,70
1403	LOANS/ BORROWINGS RECEIPT	319,136,417,950.00	319,136,417,950.00	530,542,401.52	3,901,883,037.30	1.2%	315,234,534,912.70
140301	DOMESTIC LOANS/ BORROWINGS RECEIPT	136,752,417,950.00	136,752,417,950.00	470,285,000.00	1,058,285,000.00	0.8%	135,694,132,950.00
14030101	DOMESTIC LOANS/ BORROWINGS FROM FINANCIAL INSTITUTIONS	84,986,417,950.00	84,986,417,950.00		-	0.0%	84,986,417,950.00
14030101	DOMESTIC LOANS/ BORROWINGS FROM GOVERNMENT ENTITIES	1,766,000,000.00	1,766,000,000.00	470,285,000.00	1,058,285,000.00	59.9%	707.715.000.00
14030102	DOMESTIC LOANS/ BORROWINGS FROM GOVERNMENT ENTITIES	50,000,000,000.00	50,000,000,000.00	470,285,000.00	1,030,203,000.00	0.0%	50,000,000,000.00
		00.000,000,000.00			-		
		192 394 000 000 00	182 384 000 000 00	60 257 401 52	2 8/3 508 027 20	1 60/2	170 5/0 /01 062 70
14030103 140302 14030201	INTERNATIONAL LOANS/ BORROWINGS RECEIPT	182,384,000,000.00 170,384,000,000.00	182,384,000,000.00 170,384,000,000.00	60,257,401.52 60,257,401.52	2,843,598,037.30 2,843,598,037.30	1.6% 1.7%	179,540,401,962.70 167,540,401,962.70

2.D Expenditure by Administrative Classification

Table 4: Total Expenditure by Administrative Classification

Abia State Government Budget Performance Report 2024 Q3 - Total Expenditure by Administrative Classification

Code	Adminstrative Unit	2024 Original Budget	2024 Revised Budget	2024 Q3 Performance	2024 Performance Year to Date (Q1-Q3)	% Performance Year to Date against 2024 Revised Budget	Balance (against Revised Budget)
	Total Expenditure	567,240,095,972.00	567,240,095,972.00	63,037,755,619.53	171,815,050,728.19	<u>30.3%</u>	395,425,045,243.81
01000000000	A DMINISTRATION SECTOR	72,114,317,759.13	56,939,431,136.13	5,617,427,704.44	19,678,979,634.52	34.6%	37,260,451,501.61
011100000000	Government House	26,319,740,878.36	18,791,706,825.36	504,452,129.97	5,913,571,438.29	31.5%	12,878,135,387.07
011100100100	Office of the Governor - Government House	19,161,100,572.89	11,755,772,419.89	400,594,556.99	4,703,618,408.83	40.0%	7,052,154,011.06
011100100200	Office of the Deputy Governor - Government House	1,583,911,261.00	1,936,911,261.00	59,565,165.98	396,132,443.42	20.5%	1,540,778,817.58
011100800100	Abia State Emergency Management Agency	144,905,000.00	193,147,000.00	-	6,230,000.00	3.2%	186,917,000.00
011101000100	Bureau of Public Procurement(Due Process)	256,266,696.00	151,266,696.00	17,067,000.00	30,364,300.00	20.1%	120,902,396.00
011103300100	Abia State Agency For the Control of HIV/AIDS	119,992,563.63	119,992,563.63	17,860,407.00	25,047,476.00	20.9%	94,945,087.63
011103900100	Abia State Physical Planning and Infrastructural Dev Fund	302,435,800.00	187,435,800.00	3,065,000.00	31,624,220.00	16.9%	155,811,580.00
011104000100	Abia State Diaspora Commission	205,575,000.00	65,575,000.00	-	-	0.0%	65,575,000.00
011110100100	Abia State Oil Producing Areas Development Comm. (ASOPADEC)	4,103,909,512.00	4,103,909,512.00	-	685,693,798.07	16.7%	3,418,215,713.93
011110200100	Abia State Marketing & Quality Management Agency	212,754,400.00	30,754,400.00	-	-	0.0%	30,754,400.00
011110400100	Abia State Signage & Advertisement Agency (ABSSAA)	187,610,072.84	205,662,172.84	6,100,000.00	33,760,791.97	16.4%	171,901,380.87
011110100500	Public Private Partnership & Investment Promotions Office	41,280,000.00	41,280,000.00	200,000.00	1,100,000.00	2.7%	40,180,000.00
016100000000	Office of the Secretary to the State Government	7,734,848,443.92	3,995,848,443.92	117,166,199.33	606,419,273.51	15.2%	3,389,429,170.41
016101300100	Office of the Secretary to the State Government	6,677,109,057.83	2,977,109,057.83	53,334,855.35	505,716,120.91	17.0%	2,471,392,936.92
016101400100	Bureau of Political Affairs	249,897,553.61	299,897,553.61	42,638,583.98	50,049,311.94	16.7%	249,848,241.67
016101600100	Bureau of Economic Affairs	188,546,618.14	99,546,618.14	10,624,794.00	24,087,787.00	24.2%	75,458,831.14
016101700100	Executive CouncilSecretariat	37,410,364.51	37,410,364.51	2,452,620.00	6,457,860.00	17.3%	30,952,504.51
016101800100	Bureau of Special Services	121,134,471.00	121,134,471.00	7,535,034.00	18,941,160.00	15.6%	102,193,311.00
016102100100	Abia State Liaison Office, Lagos	155,899,229.16	155,899,229.16	104,906.00	104,906.00	0.1%	155,794,323.16
016102100200	Abia State Liaison Office, Abuja	122,851,149.67	122,851,149.67	75,406.00	662,127.66	0.5%	122,189,022.01
016103700100	Christian Pilgrims Welfare Board	140,000,000.00	140,000,000.00	400,000.00	400,000.00	0.3%	139,600,000.00
016103800100	Muslim Pilgrims Welfare Board	42,000,000.00	42,000,000.00	-	-	0.0%	42,000,000.00
011200000000	Abia State House of Assembly (The Legislature)	6,433,667,063.00	8,269,361,363.00	2,230,426,682.20	3,270,624,778.59	39.6%	4,998,736,584.41
011200300100	Abia State House of Assembly (The Legislature)	5,826,667,063.00	7,832,361,363.00	2,230,426,682.20	3,270,624,778.59	41.8%	4,561,736,584.41
011200400100	Abia State House of Assembly Service Commission	607,000,000.00	437,000,000.00	-	-	0.0%	437,000,000.00
012300000000	Ministry of Information and Culture	13,556,840,918.10	4,347,365,954.10	350,626,926.02	793,813,649.91	18.3%	3,553,552,304.19
012300100100	Ministry of Information and Culture	10,880,464,535.00	1,952,709,318.00	144,879,726.61	319,659,058.81	16.4%	1,633,050,259.19
012300300100	Broadcasting Corporation of Abia State	1,360,471,754.30	1,360,471,754.30	120,344,617.99	285,819,859.02	21.0%	1,074,651,895.28
012300500100	Abia State Orientation Agency	288,287,614.80	220,456,508.80	36,342,737.00	59,078,737.00	26.8%	161,377,771.80
012301300100	Government Printing Press	4,151,800.00	4,151,800.00	200,000.00	2,884,200.00	69.5%	1,267,600.00
012305500100	Abia State Printing & Publishing Corporation	708,650,531.00	514,886,896.00	29,382,324.92	71,928,364.26	14.0%	442,958,531.74
012300600100	Abia State Council For Arts & Culture	144,815,380.00	134,690,374.00	16,738,082.50	46,945,279.82	34.9%	87,745,094.18
012300700100	Abia State Tourism Board	169,999,303.00	159,999,303.00	2,739,437.00	7,498,151.00	4.7%	152,501,152.00
012400000000	Home Land Security	1,596,111,679.00	1,783,049,069.00	67,952,336.00	332,988,702.20	18.7%	1,450,060,366.80
012400100100	Home Land Security	1,596,111,679.00	1,783,049,069.00	67,952,336.00	332,988,702.20	18.7%	1,450,060,366.80
012500000000	Office of the Head of Service	11,693,547,526.35	15,243,343,665.35	2,167,044,885.84	8,305,612,801.19	54.5%	6,937,730,864.16
012500100100	Office of the Head of Service	2,167,351,103.81	1,008,016,943.81	66,639,130.17	109,709,767.82	10.9%	898,307,175.99
012500500100	Bureau of Training	63,834,618.00	63,834,618.00	13,155,585.00	28,022,636.00	43.9%	35,811,982.00
012500500200	Bureau of Common Services & Service Monitoring	44,649,604.52	44,649,604.52	1,003,500.00	12,246,710.00	27.4%	32,402,894.52
012500500300	Bureau of Service Welfare	181,783,018.06	185,133,018.06	13,388,868.52	37,178,798.22	20.1%	147,954,219.84
012500500400	Bureau of Administration	280,872,755.96	291,072,755.96	55,510,053.70	123,364,262.28	42.4%	167,708,493.68
012500500700	Bureau of Establishments and Pensions	212,026,356.00	147,026,356.00	25,211,381.00	70,464,135.92	47.9%	76,562,220.08
012500500800	Abia State Pensions Board	8,743,030,070.00	13,503,610,369.00	1,992,136,367.45	7,924,626,490.95	58.7%	5,578,983,878.05
014000000000	Office of the Auditor General	430,255,171.80	406,755,171.80	63,517,227.60	114,845,959.60	28.2%	291,909,212.20
014000100100	Office of the Auditor General (State)	261,023,854.22	252,523,854.22	43,193,069.53	70,331,490.53	27.9%	182,192,363.69
014000200100	Office of the Auditor General (Local Government)	169,231,317.58	154,231,317.58	20,324,158.07	44,514,469.07	28.9%	109,716,848.51

014700100100 Civil Service C 014800100100 Abia State In 014800100100 Abia State In 01490000000 Local Govern 014900100100 Local Govern 014900700100 Local Govern 014900700100 Local Govern 014900700100 Local Govern 02000000000 Ministry of Ag 0215001000 Ministry of Ag 021510200100 Abia Agricultu 021511200100 Small Holders 022000000000 Ministry of Fi 022000100100 Ministry of Tr 02200000000 Ministry of Tr 02200010010 Ministry of Tr 02200010010 Ministry of Tr 02200010010 Ministry of Tr 02200000000 Ministry of Tr 02200000000 Ministry of Tr 02200010010 Ministry of Tr 02200000000 Ministry of Tr 02200000000 Ministry of Tr 02200000000 Ministry of Tr 02200000000 Ministry of Tr 022900000000	ice Commission e Commission e Independent Electoral Commission (ABSIEC) Independent Electoral Commission (ABSIEC) ernment Service Commission rmment Staff Pensions Board rnement Staff Pensions Board	556,591,853.60 556,591,853.60 2,481,977,794.00 2,481,977,794.00	821,766,418.60 821,766,418.60	32,795,698,07		Revised Budget	Revised Budget)
01480000000 Abia State I 014800100100 Abia State Inc 014900000000 Local Govern 014900100100 Local Govern 014900700100 Local Govern 0200000000 ECONOMIC S 021500100100 Ministry of A 021500100100 Abia Agricultu 021510200100 Abia Golden C 021511200100 Small Holders 02200000000 Ministry of Fir 022000100100 Ministry of Tr 02200000000 Ministry of Tr 02200000000 Ministry of Tr 02200000000 Ministry of Tr 02200000000 Ministry of Sc 02200000000 Ministry of Sc 02200000000 Ministry of Sc 022900000000 Ministry of Tr 022900000000 Ministry of Sc 022900000000 Ministry of Vo 022900000000 Ministry of Vo 022900000000 Ministry of Vo 022900000000 Abia State Pa 022900000000 Abia State Pa 022905700100	e Independent Electoral Commission (ABSIEC) Independent Electoral Commission (ABSIEC) ernment Service Commission rrnment Service Commission	2,481,977,794.00 2,481,977,794.00	821,766,418.60		101,686,940.07	12.4%	720,079,478.53
014800100100 Abia State Inc 014900000000 Local Govern 014900100100 Local Governe 02000000000 ECONOMIC S 021500100100 Ministry of Ag 021500100100 Abia Agricultu 021510200100 Abia Agricultu 021510200100 Abia Golden C 02151100100 Ministry of Fir 02200000000 Ministry of Fir 022000100100 Ministry of Tr 02200000000 Ministry of Sc 022000100100 Ministry of Tr 022900100100 Ministry of Tr 022900100100 Ministry of Tr 022900100100 Ministry of Tr 022900100100 Ministry of Tr 022900000000 Abia State Fir 022900000000 Abia State Tr 022900500100 Abia State Tr 022905800100 Abia State Tr 023400000000 <td>Independent Electoral Commission (ABSIEC) ernment Service Commission rnment Service Commission</td> <td>2,481,977,794.00</td> <td></td> <td>32,795,698.07</td> <td>101,686,940.07</td> <td>12.4%</td> <td>720,079,478.53</td>	Independent Electoral Commission (ABSIEC) ernment Service Commission rnment Service Commission	2,481,977,794.00		32,795,698.07	101,686,940.07	12.4%	720,079,478.53
014800100100 Abia State Inc 014900000000 Local Govern 014900100100 Local Governe 02000000000 ECONOMIC S 021500100100 Ministry of Ag 0215100100 Abia Agricultu 021510200100 Abia Golden C 021510200100 Abia Golden C 021510200100 Ministry of Fir 02200000000 Ministry of Fir 022000100100 Ministry of T 02200000000 Ministry of Sc 02200000000 Ministry of T 02200010100 Ministry of T 022900100100 Ministry of T 022900100100 Ministry of T 02290000000 Ministry of Sc 02290000000 Abia State Fir 02290000000 Abia State Tri 02290000000 Ministry of Winistry of Winistry of Winistry of Winistry of Winistry of Winistry o	Independent Electoral Commission (ABSIEC) ernment Service Commission rnment Service Commission	, , ,	1,981,977,794.00	81,447,667.34	217,223,797.39	11.0%	1,764,753,996.61
014900100100 Local Governm 014900700100 Local Governm 02000000000 ECONMIC S 021500100100 Ministry of Ag 021500100100 Abia Agricultu 0215110200100 Abia Agricultu 0215110200100 Ministry of Ag 02200000000 Ministry of Fi 02200000000 Ministry of Fi 02200000000 Ministry of Fi 02200000000 Ministry of Fi 02200000000 Ministry of Ti 02200000000 Ministry of Tr 02200000000 Ministry of Ti 02200000000 Ministry of Tr 02200000000 Ministry of Sc 022900100100 Ministry of Tr 022900000000 Abia State Tr 022900000000 Abia State Tr 02300000000 <td>rnment Service Commission</td> <td></td> <td>1,981,977,794.00</td> <td>81,447,667.34</td> <td>217,223,797.39</td> <td>11.0%</td> <td>1,764,753,996.61</td>	rnment Service Commission		1,981,977,794.00	81,447,667.34	217,223,797.39	11.0%	1,764,753,996.61
014900700100 Local Governe 02000000000 ECONMIC S 021500100100 Ministry of Ag 021510200100 Abia Golden C 021511200100 Abia Golden C 021500000000 Ministry of Ag 021511200100 Abia Golden C 021511200100 Small Holders 022000000000 Ministry of Fi 022000100100 Board of Inter 02200000000 Ministry of Ti 02200000000 Ministry of Sc 022900000000 Ministry of Ti 022900000000 Abia State Tri 022900500100 Abia State Tri 022900500100 <td></td> <td>1,310,736,431.00</td> <td>1,298,256,431.00</td> <td>1,997,952.07</td> <td>22,192,293.77</td> <td>1.7%</td> <td>1,276,064,137.23</td>		1,310,736,431.00	1,298,256,431.00	1,997,952.07	22,192,293.77	1.7%	1,276,064,137.23
02000000000 ECONOMIC S 021500100100 Ministry of A 021500100100 Ministry of A 0215110200100 Abia Agricultu 02151100100 Abia Agricultu 021511100100 Abia Agricultu 021511100100 Ministry of F 022000000000 Ministry of F 022000100100 Office of the A 02200000000 Ministry of F 02200000000 Ministry of T 02200000000 Ministry of T 02200000000 Ministry of T 02200000000 Ministry of Sc 02200000000 Ministry of Sc 02200000000 Ministry of Sc 02200000000 Ministry of T 02200000000 Ministry of T 02200000000 Ministry of T 02200000000 Ministry of T 022900000000 Ministry of T 022900000000 Ministry of T 022900000000 Abia State Pa 022905300100 Abia State Pa 02290500100 Abia State Pa 023400000000 M	rnement Staff Pensions Board	286,439,730.00	273,959,730.00	1,997,952.07	20,535,413.77	7.5%	253,424,316.23
02000000000 ECONOMIC S 021500100100 Ministry of A 021500100100 Ministry of A 0215110200100 Abia Agricultu 02151100100 Abia Agricultu 021511100100 Abia Agricultu 021511100100 Ministry of F 022000000000 Ministry of F 022000100100 Office of the A 02200000000 Ministry of F 02200000000 Ministry of T 02200000000 Ministry of T 02200000000 Ministry of T 02200000000 Ministry of Sc 02200000000 Ministry of Sc 02200000000 Ministry of Sc 02200000000 Ministry of T 02200000000 Ministry of T 02200000000 Ministry of T 02200000000 Ministry of T 022900000000 Ministry of T 022900000000 Ministry of T 022900000000 Abia State Pa 022905300100 Abia State Pa 02290500100 Abia State Pa 023400000000 M		1,024,296,701.00	1,024,296,701.00	-	1,656,880.00	0.2%	1,022,639,821.00
021500100100 Ministry of Ag 021510200100 Abia Agricultu 0215110200100 Abia Golden C 021511100100 Abia Golden C 021511200100 Small Holders 02200000000 Ministry of Fi 02200000000 Ministry of Fi 02200000000 Ministry of T 02200000000 Ministry of T 02200000000 Ministry of T 02200000000 Ministry of T 022200100100 Metallurgical I 022200000000 Ministry of Sc 02290000000 Ministry of T 02290000000 Ministry of Tr 02290000000 Ministry of Tr 02290000000 Ministry of Tr 02290000000 Ministry of Tr 022900700200 Abia State Fi 022900700100 Abia State Tr 022900500100 Abia State Tr 022900500100 Abia State Tr 022900500100 Abia State Ro 02340000000 Ministry of Pe 02340000000 Ministry of Bu 023800000000		253,264,655,550,85	284,282,150,757,85	48,821,226,527.61	121,310,784,786.18	42.7%	162,971,365,971.67
021500100100 Ministry of Ag 021510200100 Abia Agricultu 02151100100 Abia Golden C 021511200100 Small Holders 02200000000 Ministry of Fi 022000100100 Office of the A 02200000000 Ministry of Fi 02200000000 Ministry of Ti 02200000000 Abia State Ga 02200000000 Ministry of Tr 02200000000 Ministry of Tr 02200000000 Ministry of Tr 02200000000 Ministry of Sc 022900000000 Ministry of Tr 022900000000 Ministry of Tr 022900000000 Ministry of Tr 022900000000 Ministry of Tr 022900000000 Abia State Fi 022905700100 Abia State Tr 022905700100 Abia State Tr 022905700100 Abia State Tr 023400000000 Ministry of Wo 023400000000 Ministry of Bu 023800000000 Ministry of Bu 023800000000 Ministry of Bu 023800000100<	of Agriculture	28,918,952,389,40	8,933,952,389,40	336,951,718.09	1.026.713.591.12	11.5%	7,907,238,798,28
021510200100 Abia Agricultu 02151100100 Abia Golden C 021511200100 Small Holders 02200000000 Ministry of Fi 022000100100 Ministry of Fi 022000700100 Office of the A 022000100100 Board of Inter 02200000000 Ministry of Tr 02200000000 Ministry of Tr 02200000000 Ministry of Tr 022200100100 Ministry of S 022800100100 Ministry of S 022800100100 Ministry of S 022900100100 Ministry of S 022900100100 Ministry of Tr 022900700200 Abia State Fir 022900700200 Abia State Fir 022905300100 Abia State Tr 022905300100 Abia State Tr 022905300100 Abia State Tr 023200000000 Ministry of Pe 023400100100 Ministry of Vi 023400100100 Ministry of E 023800000000 Abia State Bu 023800000000 Abia State Bu 023800000100 </td <td>5</td> <td>28,141,545,913.00</td> <td>8,156,545,913.00</td> <td>222,683,045.27</td> <td>711,312,308.58</td> <td>8.7%</td> <td>7,445,233,604.42</td>	5	28,141,545,913.00	8,156,545,913.00	222,683,045.27	711,312,308.58	8.7%	7,445,233,604.42
021511100100 Abia Golden C 021511200100 Small Holders 022000000000 Ministry of Fi 022000100100 Office of the A 022000900100 Board of Inter 022000900100 Abia State Ga 022200000000 Ministry of Tr 02200000000 Ministry of Tr 02200000000 Ministry of Tr 02200000000 Ministry of Sc 022800100100 Ministry of Tr 022900000000 Ministry of Tr 022900700200 Abia State Fir 02290500100 Abia State Tr 02290500100 Abia State Tr 02300000000 Ministry of Wo 023400100100 Ministry of Wo 023800100100 Abia State Ro 023800100100 Abia State Ro 023800100100 Abia State Bu 023800100100 Abia State Bu 023800000000	ultural Development Program (AADP)	771,105,776.40	771,105,776.40	114,268,672.82	314,201,282.54	40.7%	456,904,493.86
021511200100 Small Holders 022000000000 Ministry of Fin 022000700100 Office of the A 022000800100 Board of Inter 022000900100 Abia State Ga 022200100100 Ministry of Ti 022000800100 Board of Inter 022000800100 Ministry of Ti 02200000000 Ministry of Ti 022200500100 Metallurgical G 022900000000 Ministry of Sc 022900000000 Ministry of Ti 022900000000 Ministry of Ti 022900000000 Abia State Pa 022905300100 Abia State Pa 022905800100 Abia State Tra 02300000000 Ministry of Vo 023400100100 Ministry of Wo 023400100100 Ministry of Wo 023800000000 Ministry of Bu 0	n Chicken Okoko Item	2,800,700.00	2,800,700.00	-	-	0.0%	2,800,700.00
02200000000 Ministry of Fin 022000100100 Office of the A 022000700100 Office of the A 022000800100 Board of Inter 022000900100 Abia State Ga 02200000000 Ministry of Tr 02200000000 Ministry of Tr 022200500100 Metallurgical U 022800100100 Ministry of Sc 022900100100 Ministry of Tr 022900100100 Ministry of Tr 022900100100 Ministry of Tr 022900100100 Ministry of Tr 022900700200 Abia State Fr 022905700100 Abia State Tr 022905800100 Abia State Tr 02300000000 Ministry of Vo 023400100100 Ministry of Vo 023400000000 Ministry of Wo 023400100100 Abia State Ro 023800000000 Ministry of Bu 023800000000 Ministry of Bu 023800000000 Ministry of Bu 023800000000 Ministry of Bu 023800000000 Abia State Bu 0238		3,500,000.00	3,500,000.00	_	1,200,000.00	34.3%	2,300,000.00
022000100100 Ministry of Fir 022000700100 Office of the A 022000700100 Board of Inter 022000900100 Abia State Ga 02200000000 Ministry of T 02200000000 Ministry of Tr 022200100100 Metallurgical I 022200500100 Metallurgical I 022200500100 Ministry of Tr 022900000000 Ministry of Tr 022900100100 Ministry of Tr 022900000000 Ministry of Tr 022900000000 Ministry of Tr 022900000000 Abia State Fir 022905700100 Abia State Tr 022905800100 Abia State Tr 02300000000 Ministry of YO 02340000000 Ministry of WO 02340000000 Ministry of BU 023800000000 Ministry of BU 023800000000 Ministry of BU 023800000000 Abia State BU 023800000000 Abia State SO 023800000100 Abia State SO 023800000100 Abia State SO 0238000		29,686,620,180.78	24,652,026,780.78	6,655,289,105.56	12,413,524,639.95	50.4%	12,238,502,140.83
022000700100 Office of the A 022000800100 Board of Inter 022000900100 Abia State Ga 02220000000 Ministry of Tr 022200500100 Ministry of Tr 022200500000 Ministry of S 022800100100 Ministry of S 022800100100 Ministry of S 022900100100 Ministry of S 022900100100 Ministry of Tr 022900100100 Ministry of Tr 022900700200 Abia State Fir 022905300100 Abia State Tr 02290500100 Abia State Tr 02290500100 Abia State Tr 02290500100 Abia State Tr 02290500100 Abia State Tr 02300000000 Ministry of Pe 023400100100 Ministry of Winistry of Winistry of Winistry of Winistry of Winistry of Winistry of Bu 023800000000 Ministry of Bu 023800000000 Ministry of Bu 023800000000 Abia State Bu 023800000000 Abia State Bu 023800000000 Abia State Su 023800000100		7.049.350.265.68	4,356,957,665.68	290,553,721.35	633,507,636.99	14.5%	3,723,450,028.69
022000800100 Board of Inter 022000900100 Abia State Ga 022200100100 Ministry of Tr 022200100100 Ministry of Tr 022200100100 Ministry of Tr 022200000000 Ministry of Sc 022800100100 Ministry of Sc 022900000000 Ministry of Tr 022900100100 Ministry of Tr 022900700200 Abia State Fir 022905300100 Abia State Tr 022905700100 Abia State Tr 02300000000 Ministry of Tr 02300000000 Ministry of Volta 02300100100 Abia State Tr 02300100100 Abia State Tr 02300100100 Abia State Tr 02300100100 Ministry of Volta 023400100100 Ministry of Wolta 023400100100 Ministry of Bu 023800100100 Abia State Bu 023800100100 Abia State So 023800100100 Abia State So 023800100100 Abia State So 023800100100 Abia Policy In 02380	ne Accountant- General	21,328,351,363.10	19,233,851,363.10	6,286,680,219.52	11,550,885,683.98	60.1%	7,682,965,679,12
022000900100 Abia State Ga 022200100100 Ministry of Ti 022200500100 Metallurgical di 022800100100 Ministry of Sc 022800100100 Ministry of Sc 02290000000 Ministry of Ti 022900100100 Ministry of Tr 022900100100 Ministry of Ti 022900700200 Abia State Pa 022905300100 Abia State Pa 02290500100 Abia State Pa 0230000000 Ministry of Vo 023400100100 Ministry of Vo 023400100100 Ministry of Vo 023800000000 Ministry of Bu 023800100100 Abia State Bu 023800000000 Ministry of Bu 023800000000 Ministry of Bu 023800000000 Ministry of Bu 023800000000 Abia State So 023800000000 Abia State So 023800700100 <td></td> <td>11</td> <td>1,049,897,952.00</td> <td>, , ,</td> <td>226,085,318.98</td> <td>21.5%</td> <td>823,812,633.02</td>		11	1,049,897,952.00	, , ,	226,085,318.98	21.5%	823,812,633.02
02220000000 Ministry of T 022200100100 Ministry of Tr 022200500100 Metallurgical U 022800100100 Ministry of Sc 022800100100 Ministry of Sc 022900100100 Ministry of Tr 022900100100 Ministry of Tr 022900100100 Abia State Fir 022900700200 Abia State Pa 022905700100 Abia State Tr 022905800100 Abia State Tr 022905800100 Abia State Tr 02300000000 Ministry of VC 0234001000 Ministry of VC 023400000000 Ministry of VC 023400100100 Ministry of VC 023800000000 Ministry of Bu 023800000000 Ministry of Bu 023800000000 Abia State Bu 023800000000 Abia State Co 02380000000 Abia State So 02380000000 Abia State So 023800000100 Abia State So 02380000000 Abia State So 02380000000 Abia State So 023800000100	Gaming and Control Board	1,297,598,752.00 11,319,800.00	1,049,897,952.00	77,710,164.69 345,000.00	3,046,000.00	26.9%	823,812,633.02
022200100100 Ministry of Tra 022200500100 Metallurgical I 022200500100 Ministry of Sc 022800100100 Ministry of Sc 022900100100 Ministry of Tra 022900100100 Ministry of Tra 022900700200 Abia State Fir 022900700200 Abia State Fir 022905700100 Abia State Tra 022905700100 Abia State Tra 022905800100 Abia State Tra 0229050000000 Ministry of F 02300000000 Ministry of F 02340000000 Ministry of Bu 023400100100 Ministry of Bu 023800000000 Ministry of Bu 023800000000 Ministry of Bu 023800000000 Abia State Bu 023800000000 Abia State Co 02380000100 Abia State Co 02380000100 Abia State Co 02380000100 Abia State Co 023800000100 Abia State Co 023800000000 Abia State Co 023800000000 Abia State Co 02380000	5	, ,	, ,	,	, ,		, ,
022200500100 Metallurgical 0 022800100100 Ministry of S 022800100100 Ministry of S 02290000000 Ministry of S 022900100100 Ministry of Tr 022900100100 Ministry of Tr 022900500100 Abia State Fir 022905300100 Abia State Tr 022905700100 Abia State Tr 02300000000 Ministry of V 023200100100 Ministry of V 023200000000 Ministry of V 023400100100 Ministry of V 023800100100 Abia State Ra 023400100100 Ministry of V 023800100100 Ministry of Bu 023800100100 Abia State Ru 023800100100 Abia State Ru 023800100100 Abia State Su 023800100100 Abia State Su 023800100100 Abia State Su 02380000000 Ministry of Bu 023800100100 Abia State Su 02380000000 Abia State Su 02380000000 Abia State Su 02380000000	of Trade, Commerce and Industry	3,595,275,875.00	1,924,885,475.00	118,693,149.23	278,760,037.18	14.5%	1,646,125,437.82
02280000000 Ministry of S 022800100100 Ministry of SC 022900000000 Ministry of Tr 022900100100 Ministry of Tr 0229002000 Abia State Fir 022900700200 Abia State Fir 022900500100 Abia State Fir 022905700100 Abia State Tr 02300700000 Ministry of P 0230000000 Ministry of P 023400100100 Ministry of W 023400100100 Abia State Ru 023800100100 Abia State Ru 023400100100 Ministry of W 023800100100 Abia State Bu 023800100100 Abia State Co 023800100100 Abia State So 023800100100 Abia State So 023800100100 Abia State So 023800700100 Abia State So 023800700100 Abia State So 023800700100 Abia State So 025200100100 Ministry of Po 02520100100 Ministry of Po	Trade, Commerce and Industry	3,551,800,475.00	1,881,410,075.00	115,372,215.23	271,311,122.18	14.4%	1,610,098,952.82
022800100100 Ministry of Sc 02290000000 Ministry of T 022900100100 Ministry of T 022900700200 Abia State Fir 022900500100 Abia State Pa 022905300100 Abia State Tra 022905300100 Abia State Tra 022905300100 Abia State Tra 0230000000 Ministry of T 023200100100 Ministry of V 023400000000 Ministry of W 023400100100 Ministry of W 023400100100 Ministry of Bu 023800100100 Abia State Bu 02380000000 Ministry of Bu 02380000000 Ministry of Bu 02380000000 Abia State Bu 02380000000 Abia State Co 02380000100 Abia State So 023800700100 Abia State So 023200100100		43,475,400.00	43,475,400.00	3,320,934.00	7,448,915.00	17.1%	36,026,485.00
02290000000 Ministry of T 022900100100 Ministry of Tr 022900700200 Abia State Fir 022900800100 Abia State Pa 022905700100 Abia State Tr 022905800100 Abia State Tr 022905800100 Abia State Tr 023200000000 Ministry of Pe 02340000000 Ministry of Vo 02340000000 Ministry of Wo 023400100100 Ministry of Wo 02340000000 Ministry of Bu 02380000000 Ministry of Bu 02380000000 Abia State Bu 02380000000 Abia State Co 02380000000 Abia State So 02380000000 Abia State So 02380000000 Abia State So 02380000100 Abia State So 023800000100 Abia State So 02380000000 Ministry of Fo 02380000000 Abia State So 023800000100 Abia State So 023800000100 Abia State So 02380000000 Abia State So 025200100100 <t< td=""><td>of Science and Technology</td><td>1,067,998,857.00</td><td>1,101,998,857.00</td><td>27,220,465.73</td><td>82,611,083.44</td><td>7.5%</td><td>1,019,387,773.56</td></t<>	of Science and Technology	1,067,998,857.00	1,101,998,857.00	27,220,465.73	82,611,083.44	7.5%	1,019,387,773.56
022900100100 Ministry of Tra 022900700200 Abia State Fir 022900800100 Abia State Fir 022905300100 Abia State Tra 022905300100 Abia State Tra 022905800100 Abia State Tra 022905800100 Abia State Tra 02300000000 Ministry of P 02340000000 Ministry of V0 023400100100 Ministry of V0 0234001000 Abia State Ro 02380000000 Ministry of E 02380000000 Ministry of E 02380000000 Ministry of E 02380000000 Abia State Bu 02380000000 Abia State Bu 02380000000 Abia State Bu 02380000000 Abia State Bu 02380000100 Abia State So 023800700100 Abia State So 023800700100 Abia Policy Inf 025200100100 Ministry of Po 02520100100 Ministry of Po	Science and Technology	1,067,998,857.00	1,101,998,857.00	27,220,465.73	82,611,083.44	7.5%	1,019,387,773.56
022900700200 Abia State Fir 022900800100 Abia State Par 022905300100 Abia State Par 022905700100 Abia State Tra 022905700100 Abia State Tra 022905800100 Abia State Tra 023200000000 Ministry of Par 023200100100 Ministry of Waits Transport 023200100100 Ministry of Waits Transport 023200100100 Ministry of Waits Transport 023400000000 Ministry of Waits Transport 023400100100 Abia State Ro 023800100100 Ministry of Buits Transport 023800100100 Ministry of Buits Transport 023800100100 Abia State Ro 023800100100 Abia State Co 02380000000 Abia State Co 02380000000 Abia State Su 02380000000		10,301,035,573.40	7,745,423,047.40	151,712,588.56	4,945,042,265.47	63.8%	2,800,380,781.93
022900800100 Abia State Pa: 022905300100 Abia Transpor 022905700100 Abia State Tra 022905800100 Abia State Tra 0230000000 Ministry of P 023200100100 Ministry of W 023400100100 Ministry of W 023400100100 Ministry of W 023400100100 Ministry of W 023800100100 Ministry of Bu 023800100100 Abia State Bu 023800500100 Abia State Co 023800600100 Abia State State Co 023800700100 Abia State State Co 02520100100 Ministry of Po 02520100100 Ministry of Po 02520100100 Abia State W		9,050,443,840.40	6,352,943,840.40	36,606,464.76	4,628,611,615.18	72.9%	1,724,332,225.22
022905300100 Abia Transpor 022905700100 Abia State Tr. 022905800100 Abia State Tr. 022005800100 Abia State Tr. 02320000000 Ministry of F 023200100100 Ministry of V 023400100100 Ministry of W 023400100100 Ministry of W 023400100100 Abia State Ru 023800100100 Ministry of Bu 023800100100 Abia State Bu 023800500100 Abia State So 023800600100 Abia State So 023800700100 Abia Policy Iri 02520000000 Ministry of Policy Iri 02520100100 Ministry of Policy Iri 02520100100 Ministry of Policy Iri		232,596,851.00	282,596,851.00	17,606,123.80	54,676,446.80	19.3%	227,920,404.20
022905700100 Abia State Tra 022905800100 Abia State Tra 023200000000 Ministry of Pe 023200100100 Ministry of Vo 02340000000 Ministry of Vo 023400100100 Ministry of Vo 02340000000 Ministry of Vo 023400100100 Abia State Ro 02380000000 Ministry of Bu 023800100100 Abia State Bu 02380000000 Ministry of Bu 02380000100 Abia State Co 02380000100 Abia State So 023800700100 Abia State So 02520100100 Ministry of Po 02520100100 Ministry of Po 02520100100 Abia State Wa	Passenger Integrated Manifest Scheme (ASPIMS)	269,288,000.00	269,288,000.00	-	23,559,000.00	8.7%	245,729,000.00
022905800100 Abia State Tra 023200000000 Ministry of Pe 023200100100 Ministry of Pe 023400100100 Ministry of Wa 023400100100 Ministry of Wa 023400100100 Ministry of Wa 023400100100 Ministry of Ba 023800000000 Ministry of Ba 023800100100 Ministry of Ba 02380000000 Ministry of Ba 02380000000 Abia State Bu 023800500100 Abia State So 023800600100 Abia State So 023800700100 Abia State So 023800700100 Abia Policy Im 02520000000 Ministry of Pa 02520100100 Ministry of Pa 02520100100 Abia State Wa	sport Corporation (Abia Line Network)	287,710,882.00	385,148,356.00	-	119,929,507.49	31.1%	265,218,848.51
02320000000 Ministry of F 023200100100 Ministry of Pe 02340000000 Ministry of V 023400100100 Ministry of V 023400100100 Ministry of V 023400400100 Abia State Ro 02380000000 Ministry of Bu 023800100100 Abia State Bu 023800500100 Abia State Co 023800600100 Abia State Sta	Trafic Management Agency	460,996,000.00	454,996,000.00	97,500,000.00	118,265,696.00	26.0%	336,730,304.00
023200100100 Ministry of Pe 023400000000 Ministry of W 023400100100 Ministry of W 023400100100 Abia State Ro 023800100100 Ministry of Bu 023800100100 Ministry of Bu 023800100100 Ministry of Bu 023800400100 Abia State Ro 023800500100 Abia State Co 023800600100 Abia State Stat	Traffic & Indicsipline Management Agency (TIMASS)	-	450,000.00	-	-	0.0%	450,000.00
02340000000 Ministry of V 023400100100 Ministry of V 023400400100 Abia State Ro 023800100000 Ministry of Bu 023800100100 Abia State Bu 023800100100 Abia State Co 023800500100 Abia State Co 023800600100 Abia State So 023800700100 Abia State So 023800700100 Abia Policy Im 02520000000 Ministry of Po 02520100100 Ministry of Po 02520100100 Abia State Wa	of Petroleum and Solid Minerals	843,950,744.20	873,950,744.20	83,330,101.16	157,404,909.76	18.0%	716,545,834.44
023400100100 Ministry of Wo 023400400100 Abia State Ro 023800000000 Ministry of Bu 023800100100 Ministry of Bu 023800500100 Abia State Bu 023800500100 Abia State Co 023800600100 Abia State Co 023800700100 Abia State So 023800700100 Abia Policy Im 02520000000 Ministry of Po 02520100100 Abia State Wa	Petroleum and Solid Minerals	843,950,744.20	873,950,744.20	83,330,101.16	157,404,909.76	18.0%	716,545,834.44
023400400100 Abia State Ro 02380000000 Ministry of Bu 023800100100 Ministry of Bu 023800400100 Abia State Bu 023800500100 Abia State So 023800600100 Abia State So 023800700100 Abia State So 023800700100 Abia State So 023800700100 Abia Policy Im 025200000000 Ministry of Po 025200100100 Ministry of Po 02520100100 Abia State Wa	of Works	89,663,410,933.25	147,652,457,833.25	31,177,921,673.51	87,795,437,766.60	59.5%	59,857,020,066.65
02380000000 Ministry of Eu 023800100100 Ministry of Bu 023800400100 Abia State Bu 023800500100 Abia State Co 023800600100 Abia State Co 023800700100 Abia State Su 023800700100 Abia Policy Im 02520000000 Ministry of Po 025200100100 Ministry of Po 02520100100 Abia State Wa	Works	87,587,457,833.25	147,602,457,833.25	31,177,921,673.51	87,795,437,766.60	59.5%	59,807,020,066.65
023800100100 Ministry of Bu 023800400100 Abia State Bu 023800500100 Abia State Co 023800600100 Abia State Co 023800700100 Abia Policy Im 02520000000 Ministry of Po 025200100100 Ministry of Po 02520100100 Ministry of Po 02520100100 Abia State Wa	Road Maintenance Agency (ABROMA)	2,075,953,100.00	50,000,000.00	-	-	0.0%	50,000,000.00
023800400100 Abia State Bu 023800500100 Abia State Co 023800600100 Abia State Co 023800700100 Abia Policy Im 02520000000 Ministry of Po 02520100100 Ministry of Po 02520100100 Abia State Wa	of Budget and Economic Planning	17,008,621,992.00	22,875,550,352.71	1,895,961,088.62	2,170,035,201.06	9.5%	20,705,515,151.65
023800500100 Abia State Co 023800600100 Abia State So 023800700100 Abia Policy Im 02520000000 Ministry of Po 02520100100 Ministry of Po 02520100100 Abia State Wa	Budget and Economic Planning	14,167,164,620.00	20,159,325,880.71	1,803,916,664.62	2,018,911,717.12	10.0%	18,140,414,163.59
023800600100 Abia State So 023800700100 Abia Policy Im 025200000000 Ministry of F 025200100100 Ministry of Po 025210200100 Abia State Wa	Bureau of Statistics	329,190,435.00	203,957,535.00	31,248,909.00	80,327,968.94	39.4%	123,629,566.06
023800600100 Abia State So 023800700100 Abia Policy Ini 025200000000 Ministry of F 025200100100 Ministry of Po 025210200100 Abia State Wa	Community & Social Development Agency	1,505,966,750.00	1,505,966,750.00	57,795,515.00	57,795,515.00	3.8%	1,448,171,235.00
023800700100 Abia Policy Ini 025200000000 Ministry of F 025200100100 Ministry of Po 025210200100 Abia State Wa	Social Safety Net Programme	813,450,187.00	886,205,404.00	1,000,000.00	11,000,000.00	1.2%	875,205,404.00
025200000000 Ministry of F 025200100100 Ministry of Po 025210200100 Abia State Wa	Innovation Centre (APIC)	192,850,000.00	120,094,783.00	2,000,000.00	2,000,000.00	1.7%	118,094,783.00
025200100100 Ministry of Po 025210200100 Abia State Wa	of Power & Public Utilities	7,920,856,672.60	7,635,682,325.60	759,931,152.07	1,265,470,471.05	16.6%	6,370,211,854.55
025210200100 Abia State Wa	Power & Public Utilities	6,314,015,753.00	6,218,841,406.00	718,346,335.81	1,172,076,749.80	18.8%	5,046,764,656.20
	Water and Sewerage Corporation	1,273,869,886,40	1,273,869,886.40	35,869,179,26	78,773,616.25	6.2%	1,195,096,270,15
ADIA JUALE KU	Rural Water Sanitation Agency	332,971,033.20	142,971,033.20	5,715,637.00	14,620,105.00	10.2%	128,350,928.20
025300000000 Ministry of L	of Lands and Housing	62,657,915,694.22	58,575,546,313.51	7,595,925,700.41	11,123,518,653.11	10.2 /0 19.0%	47,452,027,660.40
· · · · · · · · · · · · · · · · · · ·	Lands and Housing	48.870.124.897.00	43,912,055,516.29	6,998,011,399.68	9,834,756,143.39	22.4%	34,077,299,372.90
	Housing and Property Corporation	726,848,967.34	491,848,967.34	14,677,978.00	34,552,764.54	7.0%	457,296,202.80
	Capital Development Authority (UCDA)	311,439,863.08	379,139,863.08	40,852,596.73	93,584,127.84	24.7%	285,555,735.24
		461,737,694.80	, ,	200,000.00	, ,	23.2%	353,741,993.46
	Estate Development Agency	, ,	460,737,694.80		106,995,701.34		
	ces Development Commission	163,496,809.00	163,496,809.00	4,754,646.00	10,874,031.00	6.7%	152,622,778.00
	a Development Authority of Digital Economy and Small & Medium Enterprises	12,124,267,463.00	13,168,267,463.00	537,429,080.00	1,042,755,885.00	7.9%	12,125,511,578.00
027200000000 Ministry of D 027200100100 Ministry of Did		1,600,016,639.00 1,600,016,639.00	2,310,676,639.00 2,310,676,639.00	18,289,784.67 18,289,784.67	52,266,167.44 52,266,167.44	2.3% 2.3%	2,258,410,471.56 2,258,410,471.56

Code	Adminstrative Unit	2024 Original Budget	2024 Revised Budget	2024 Q3 Performance	2024 Performance Year to Date (Q1-Q3)	% Performance Year to Date against 2024 Revised Budget	Balance (against Revised Budget)
03000000000	LAW & JUSTICE SECTOR	14,588,584,009.08	12,140,184,009.08	1,439,615,323.24	5,218,607,591.64	43.0%	6,921,576,417.44
03180000000	Judiciary	5,410,973,005.92	4,937,973,005.92	1,020,911,943.16	2,373,828,098.10	48.1%	2,564,144,907.82
031801100100	Judicial Service Commission	225,257,421.88	225,257,421.88	43,808,345.56	95,281,698.63	42.3%	129,975,723.25
031805100100	Judiciary - High Court	2,797,970,111.00	2,827,970,111.00	538,727,024.01	1,043,273,634.86	36.9%	1,784,696,476.14
031805100200	Judiciary - Abia State Judicairy Multi-Door Court House	54,603,800.00	54,603,800.00	I	-	0.0%	54,603,800.00
031805200100	Judiciary - Customary Court of Appeal	2,333,141,673.04	1,830,141,673.04	438,376,573.59	1,235,272,764.61	67.5%	594,868,908.43
03260000000	Ministry of Justice	9,177,611,003.16	7,202,211,003.16	418,703,380.08	2,844,779,493.54	39.5%	4,357,431,509.62
032600100100	Ministry of Justice	9,097,945,501.00	7,122,545,501.00	415,507,996.08	2,834,475,302.54	39.8%	4,288,070,198.46
032600200100	Abia State Law Review and Reform Commission	79,665,502.16	79,665,502.16	3,195,384.00	10,304,191.00	12.9%	69,361,311.16
05000000000	SOCIAL SECTOR	227,272,538,652.94	213,878,330,068.94	7,159,486,064.24	25,606,678,715.85	12.0%	188,271,651,353.09
05130000000	Ministry of Youths and Sports Development	18,000,050,728.00	8,672,583,961.70	645,926,674.17	2,087,543,902.78	24.1%	6,585,040,058.92
051300100100	Ministry of Youths and Sports Development	15,376,886,255.00	5,391,506,255.00	215,885,899.64	605,423,119.05	11.2%	4,786,083,135.95
051300200100	Enyimba Football Club	1,032,493,900.00	1,082,893,900.00	157,000,000.00	573,036,182.42	52.9%	509,857,717.58
051300300100	Abia Warriors Football Club	598,201,500.00	706,201,500.00	118,000,000.00	454,674,658.25	64.4%	251,526,841.75
051300400100	Abia Comets Football Club	259,900,100.00	330,451,844.00	42,000,000.00	130,958,274.66	39.6%	199,493,569.34
051300500100	Abia State Sports Council	321,976,754.00	321,976,754.00	80,342,774.53	216,471,183.83	67.2%	105,505,570.17
051300600100	Youths Sports Federation of Nigeria (YSFON)	22,581,100.00	22,581,100.00	2,000,000.00	8,720,300.00	38.6%	13,860,800.00
051300700100	Abia Angels Football Club	141,302,800.00	141,302,800.00	30,000,000.00	97,562,184.57	69.0%	43,740,615.43
051300800100	Abia State Disability Commission	246,708,319.00	675,669,808.70	698,000.00	698,000.00	0.1%	674,971,808.70
05140000000	Ministry of Women Affairs and Poverty Alleviation	6,046,051,786.00	7,165,051,786.00	407,054,920.63	846,194,470.58	11.8%	6,318,857,315.42
051400100100	Ministry of Women Affairs and Social Development	6,042,551,786.00	7,161,551,786.00	407,054,920.63	846,194,470.58	11.8%	6,315,357,315.42
051400200100	Skill Acquisition Centre	3,500,000.00	3,500,000.00	-	-	0.0%	3,500,000.00
051700000000	Ministry of Education	113,567,243,643.60	113,126,991,732.60	2,961,924,887.47	14,538,535,920.91	12.9%	98,588,455,811.69
051700100100	Ministry of Education	87,961,240,720.00	87,976,240,720.00	713,578,139.31	7,697,193,971.64	8.7%	80,279,046,748.36
051700200100	Abia State Education for Employment Agency (EforE)	672,003,800.00	672,003,800.00	-	-	0.0%	672,003,800.00
051700300100	Abia State Universal Basic Education Board (ASUBEB)	9,395,398,456.00	8,940,146,545.00	5,000,000.00	3,360,389,006.48	37.6%	5,579,757,538.52
051700400100	Abia State Countinuing Teachers Training Board	58,047,998.40	58,047,998.40	1,000,000.00	1,525,000.00	2.6%	56,522,998.40
051700800100	Abia State Library Board	201,632,255.20	201,632,255.20	23,745,858.00	65,775,224.00	32.6%	135,857,031.20
051701000100	Agency for Mass Literacy, Adult and Non - Formal Education	56,593,395.00	56,593,395.00	-	10,099,800.00	17.8%	46,493,595.00
051701800100	Abia State Polytechnic, Aba	3,072,031,555.00	3,072,031,555.00	358,593,617.11	527,228,398.41	17.2%	2,544,803,156.59
051701900100	Abia State College of Education (Technical), Arochukwu	677,504,947.00	677,504,947.00	112,840,115.16	157,745,185.87	23.3%	519,759,761.13
051702100100	Abia State University, Uturu	7,153,583,265.00	7,153,583,265.00	1,039,688,901.38	1,165,973,630.71	16.3%	5,987,609,634.29
051705100100	Secondary Education Management Board (SEMB)	3,544,687,952.00	3,544,687,952.00	706,478,256.51	1,544,271,461.95	43.6%	2,000,416,490.05
051705600100	Abia State Scholarship Board	109,061,400.00	109,061,400.00	-	-	0.0%	109,061,400.00
051706400100	Abia State Examinations Development Commission	419,102,000.00	419,102,000.00	1,000,000.00	8,334,241.85	2.0%	410,767,758.15
051706500100	Abia State Education Support Fee And Education Trust Fund	246,355,900.00	246,355,900.00	-	-	0.0%	246,355,900.00
052100000000	Ministry of Health	85,295,605,952.00	75,492,573,435.00	2,121,338,412.87	6,166,797,174.82	8.2%	69,325,776,260.18
052100100100	Ministry of Health	74,982,862,481.00	64,737,862,481.00	1,123,286,583.35	3,910,086,473.90	6.0%	60,827,776,007.10
052100200100	Abia State Health Insurance Agency	2,590,016,581.00	2,590,016,581.00	107,000,000.00	109,020,000.00	4.2%	2,480,996,581.00
052100300100	AbiaState Primary Health Care Development Agency	621,253,500.00	1,170,543,983.00	68,002,450.00	108,488,450.00	9.3%	1,062,055,533.00
052102600100	Abia State University Teaching Hospital - Aba	3,090,153,411.00	2,777,153,411.00	384,815,345.52	1,057,588,835.76	38.1%	1,719,564,575.24
052102700200	Abia State College of Health Sciences & MgtTechnology - Aba	1,082,292,983.00	1,079,592,983.00	113,654,031.58	191,079,565.67	17.7%	888,513,417.33
052102800100	Abia State Specialist Hospital & Diagnostic Centre, Umuahia	834,642,398.00	771,847,398.00	52,109,628.38	142,777,223.65	18.5%	629,070,174.35
052110200100	Abia State Hospitals Management Board	2,094,384,598.00	2,094,384,598.00	270,005,374.04	645,291,625.84	30.8%	1,449,092,972.16
052110300100	Abia State Eye Management Bureau	-	271,172,000.00	2,465,000.00	2,465,000.00	0.9%	268,707,000.00
05350000000	Ministry of Environment	4,123,850,344.00	6,316,221,217.30	980,248,595.78	1,845,425,608.68	29.2%	4,470,795,608.62
053500100100	Ministry of Environment	2,916,014,700.00	3,914,941,063.00	381,754,542.23	588,847,793.71	15.0%	3,326,093,269.29
053501600100	Abia State Environmental Protection Agency (ASEPA)	1,207,835,644.00	2,401,280,154.30	598,494,053.55	1,256,577,814.97	52.3%	1,144,702,339.33
05510000000	Ministry of Local Government and Chieftaincy Affairs	239,736,199.34	3,104,907,936.34	42,992,573.32	122,181,638.08	3.9%	2,982,726,298.26
055100100100	Ministry of Local Government and Chieftaincy Affairs	239,736,199.34	3,104,907,936.34	42,992,573.32	122,181,638.08	3.9%	2,982,726,298.26

Table 5: Personnel Expenditure by Administrative Classification

Abia State Government Budget Performance Report 2024 Q3 - Personnel Expenditure by Administrative Classification

Code	Adminstrative Unit	2024 Original Budget	2024 Revised Budget	2024 Q3 Performance	2024 Performance Year to Date (Q1-Q3)	% Performance Year to Date against 2024 Revised Budget	Balance (against Revised Budget)
	Total Personnel Expenditure	47,836,327,244.46	52,164,894,050.46	9,550,601,336.67	25,753,002,892.64	<u>49.4%</u>	26,411,891,157.82
01000000000	A DMINISTRATION SECTOR	15,633,838,731.13	20,134,419,030.13	2,892,835,636.17	10,613,566,821.69	52.7%	9,520,852,208.44
011100000000	Government House	1,430,859,041.36	1,370,859,041.36	142,839,412.64	806,869,822.90	58.9%	563,989,218.46
011100100100	Office of the Governor - Government House	577,910,232.89	577,910,232.89	93,432,270.66	510,023,984.68	88.3%	67,886,248.21
011100100200	Office of the Deputy Governor - Government House	175,003,761.00	175,003,761.00	47,589,234.98	123,145,725.92	70.4%	51,858,035.08
011101000100	Bureau of Public Procurement(Due Process)	26,916,696.00	26,916,696.00	-	-	0.0%	26,916,696.00
011103300100	Abia State Agency For the Control of HIV/AIDS	7,010,678.63	7,010,678.63	1,817,907.00	4,636,521.00	66.1%	2,374,157.63
011103900100	Abia State Physical Planning and Infrastructural Dev Fund	113,400,000.00	113,400,000.00	-	1,980,000.00	1.7%	111,420,000.00
011104000100	Abia State Diaspora Commission	60,751,300.00	20,751,300.00	-	-	0.0%	20,751,300.00
011110100100	Abia State Oil Producing Areas Development Comm. (ASOPADEC)	410,205,200.00	410,205,200.00	-	155,344,123.74	37.9%	254,861,076.26
011110200100	Abia State Marketing & Quality Management Agency	30,851,100.00	10,851,100.00	-	-	0.0%	10,851,100.00
011110400100	Abia State Signage & Advertisement Agency (ABSSAA)	16,330,072.84	16,330,072.84	-	11,739,467.56	71.9%	4,590,605.28
011110100500	Public Private Partnership & Investment Promotions Office	12,480,000.00	12,480,000.00	-	-	0.0%	12,480,000.00
016100000000	Office of the Secretary to the State Government	771,261,429.92	571,261,429.92	48,726,199.33	112,223,308.51	19.6%	459,038,121.41
016101300100	Office of the Secretary to the State Government	536,859,071.83	336,859,071.83	21,334,855.35	51,681,155.91	15.3%	285,177,915.92
016101400100	Bureau of Political Affairs	29,481,239.61	29,481,239.61	7,308,583.98	13,398,311.94	45.4%	16,082,927.67
016101600100	Bureau of Economic Affairs	30,127,004.14	30,127,004.14	10,624,794.00	24,087,787.00	80.0%	6,039,217.14
016101700100	Executive CouncilSecretariat	24,159,264.51	24,159,264.51	2,452,620.00	6,457,860.00	26.7%	17,701,404.51
016101800100	Bureau of Special Services	38,364,471.00	38,364,471.00	6,825,034.00	16,331,160.00	42.6%	22,033,311.00
016102100100	Abia State Liaison Office, Lagos	55,184,229.16	55,184,229.16	104,906.00	104,906.00	0.2%	55,079,323.16
016102100200	Abia State Liaison Office, Abuja	57,086,149.67	57,086,149.67	75,406.00	162,127,66	0.3%	56,924,022.01
011200000000	Abia State House of Assembly (The Legislature)	1,113,026,263.00	1,113,026,263.00	140,514,182.20	395,712,278.59	35.6%	717,313,984.41
011200300100	Abia State House of Assembly (The Legislature)	1,021,026,263.00	1,021,026,263.00	140,514,182.20	395,712,278.59	38.8%	625,313,984.41
011200400100	Abia State House of Assembly Service Commission	92,000,000.00	92,000,000.00	-	-	0.0%	92,000,000.00
012300000000	Ministry of Information and Culture	1,158,024,348.10	1,158,024,348.10	290,330,467.08	677,536,990.97	58.5%	480,487,357.13
012300100100	Ministry of Information and Culture	371,265,535.00	371,265,535.00	120,411,671.92	261,151,004.12	70.3%	110,114,530.88
012300300100	Broadcasting Corporation of Abia State	472,371,244.30	472,371,244.30	114,975,213.74	280,450,454.77	59.4%	191,920,789.53
012300500100	Abia State Orientation Agency	11,145,614.80	11,145,614.80	6,083,737.00	9,563,737.00	85.8%	1,581,877.80
012305500100	Abia State Printing & Publishing Corporation	89,578,186.00	89,578,186.00	29,382,324.92	71,928,364.26	80.3%	17,649,821,74
012300600100	Abia State Council For Arts & Culture	91,324,465.00	91,324,465.00	16,738,082.50	46,945,279.82	51.4%	44,379,185.18
012300700100	Abia State Tourism Board	122,339,303.00	122,339,303.00	2,739,437.00	7,498,151.00	6.1%	114,841,152.00
012400000000	Home Land Security	16,549,979.00	16,549,979.00	4,134,546.00	11,657,912.20	70.4%	4,892,066.80
012400100100	Home Land Security	16,549,979.00	16,549,979.00	4,134,546.00	11,657,912.20	70.4%	4,892,066.80
012500000000	Office of the Head of Service	9,336,060,891.35	14,096,641,190.35	2,106,663,685.84	8,206,328,246.69	58.2%	5,890,312,943.66
012500100100	Office of the Head of Service	88,168,803.81	88,168,803.81	10.682.230.17	30,747,867.82	34.9%	57.420.935.99
012500500100	Bureau of Training	40,267,910.00	40,267,910.00	13,155,585.00	27,982,636.00	69.5%	12,285,274.00
012500500200	Bureau of Common Services & Service Monitoring	33,324,990.52	33,324,990.52	-	8,843,210.00	26.5%	24,481,780,52
012500500300	Bureau of Service Welfare	113,301,805.06	113,301,805.06	13,388,868.52	33,197,443.72	29.3%	80,104,361.34
012500500400	Bureau of Administration	263,627,155.96	263,627,155.96	52,940,053.70	115,154,262.28	43.7%	148,472,893.68
012500500700	Bureau of Establishments and Pensions	93,220,556.00	93,220,556.00	24,860,581.00	67,056,335.92	71.9%	26,164,220.08
012500500800	Abia State Pensions Board	8,704,149,670.00	13,464,729,969.00	1,991,636,367.45	7,923,346,490.95	58.8%	5,541,383,478.05
012000000000	Office of the Auditor General	256,660,499.80	256,660,499.80	48,829,657.60	94,093,867.60	36.7%	162.566.632.20
014000100100	Office of the Auditor General (State)	172,846,254.22	172,846,254.22	28,505,499.53	50,025,470.53	28.9%	122,820,783.69
014000200100	Office of the Auditor General (Local Government)	83,814,245.58	83,814,245.58	20,324,158.07	44,068,397.07	52.6%	39,745,848.51
014000200100 014700000000	Civil Service Commission	170,246,153.60	170,246,153.60	32,795,698.07	82,413,615.07	48.4%	87,832,538.53
014700100100	Civil Service Commission	170,246,153.60	170,246,153.60	32,795,698.07	82,413,615.07	48.4%	87,832,538.53
014/00100100	Abia State Independent Electoral Commission (ABSIEC)	332,068,304.00	332,068,304.00	76,003,835.34	207,545,965.39	62.5%	124,522,338.61
014800100100	Abia State Independent Electoral Commission (ABSIEC)	332,068,304.00	332,068,304.00	76,003,835.34	207,545,965.39	62.5%	124,522,338.61

Code	Adminstrative Unit	2024 Original Budget	2024 Revised Budget	2024 Q3 Performance	2024 Performance Year to Date (Q1-Q3)	% Performance Year to Date against 2024 Revised Budget	Balance (against Revised Budget)
01490000000	Local Government Service Commission	1,049,081,821.00	1,049,081,821.00	1,997,952.07	19,184,813.77	1.8%	1,029,897,007.23
014900100100	Local Government Service Commission	43,830,900.00	43,830,900.00	1,997,952.07	19,184,813.77	43.8%	24,646,086.23
014900700100	Local Governement Staff Pensions Board	1,005,250,921.00	1,005,250,921.00	-	-	0.0%	1,005,250,921.00
02000000000	ECONOMIC SECTOR	5,819,354,376.65	5,989,041,050.65	1,220,062,157.25	3,093,975,993.33	51.7%	2,895,065,057.32
021500000000	Ministry of Agriculture	1,285,558,649.40	1,285,558,649.40	291,960,906.28	750,753,240.00	58.4%	534,805,409.40
021500100100	Ministry of Agriculture	749,956,673.00	749,956,673.00	177,692,233.46	438,351,957.46	58.5%	311,604,715.54
021510200100	Abia Agricultural Development Program (AADP)	532,101,976.40	532,101,976.40	114,268,672.82	311,201,282.54	58.5%	220,900,693.86
021511200100	Small Holders Oil Palm	3,500,000.00	3,500,000.00	-	1,200,000.00	34.3%	2,300,000.00
02200000000	Ministry of Finance	814,466,780.78	814,466,780.78	189,444,304.54	591,272,733.77	72.6%	223,194,047.01
022000100100	Ministry of Finance	281,567,965.68	281,567,965.68	60,890,951.35	230,332,291.29	81.8%	51,235,674.39
022000700100	Office of the Accountant- General	228,400,863.10	228,400,863.10	55,219,492.50	165,658,477.50	72.5%	62,742,385.60
022000800100	Board of Internal Revenue	304,497,952.00	304,497,952.00	73,333,860.69	195,281,964.98	64.1%	109,215,987.02
022200000000	Ministry of Trade, Commerce and Industry	585,759,375.00	585,759,375.00	115,821,849.23	271,308,737.18	46.3%	314,450,637.82
022200100100	Ministry of Trade, Commerce and Industry	561,945,375.00	561,945,375.00	112,500,915.23	263,859,822.18	47.0%	298,085,552.82
022200500100	Metallurgical Complex	23,814,000.00	23,814,000.00	3,320,934.00	7,448,915.00	31.3%	16,365,085.00
02280000000	Ministry of Science and Technology	150,445,557.00	150,445,557.00	25,222,565.73	69,663,053.44	46.3%	80,782,503.56
022800100100	Ministry of Science and Technology	150,445,557.00	150,445,557.00	25,222,565.73	69,663,053.44	46.3%	80,782,503.56
02290000000	Ministry of Transport	800,111,917.40	837,549,391.40	130,596,368.56	311,977,468.01	37.2%	525,571,923.39
022900100100	Ministry of Transport	116,056,540.40	116,056,540.40	36,606,464.76	72,154,555.21	62.2%	43,901,985.19
022900700200	Abia State Fire Service	99,566,851.00	99,566,851.00	14,489,903.80	35,287,111.80	35.4%	64,279,739.20
022900800100	Abia State Passenger Integrated Manifest Scheme (ASPIMS)	107,088,000.00	107,088,000.00	-	23,559,000.00	22.0%	83,529,000.00
022905300100	Abia Transport Corporation (Abia Line Network)	147,154,526.00	184,592,000.00	-	93,355,605.00	50.6%	91,236,395.00
022905700100	Abia State Trafic Management Agency	330,246,000.00	330,246,000.00	79,500,000.00	87,621,196.00	26.5%	242,624,804.00
023200000000	Ministry of Petroleum and Solid Minerals	126,072,273.20	126,072,273.20	31,459,176.16	72,681,284.76	57.7%	53,390,988.44
023200100100	Ministry of Petroleum and Solid Minerals	126,072,273.20	126,072,273.20	31,459,176.16	72,681,284.76	57.7%	53,390,988.44
02340000000	Ministry of Works	252,306,647.05	233,355,847.05	60,134,166.32	141,125,990.52	60.5%	92,229,856.53
023400100100	Ministry of Works	233,355,847.05	233,355,847.05	60,134,166.32	141,125,990.52	60.5%	92,229,856.53
023400400100	Abia State Road Maintenance Agency (ABROMA)	18,950,800.00	-	-	-		-
02380000000	Ministry of Budget and Economic Planning	643,636,630.00	643,636,630.00	145,523,078.32	273,021,559.01	42.4%	370,615,070.99
023800100100	Ministry of Budget and Economic Planning	311,741,063.00	311,741,063.00	71,428,654.32	150,208,075.07	48.2%	161,532,987.93
023800400100	Abia State Bureau of Statistics	140,850,617.00	140,850,617.00	31,048,909.00	79,767,968.94	56.6%	61,082,648.06
023800500100	Abia State Community & Social Development Agency	179,044,950.00	179,044,950.00	43,045,515.00	43,045,515.00	24.0%	135,999,435.00
023800700100	Abia Policy Innovation Centre (APIC)	12,000,000.00	12,000,000.00	-	-	0.0%	12,000,000.00
025200000000	Ministry of Power & Public Utilities	264,965,967.60	416,165,967.60	91,267,502.07	210,895,043.97	50.7%	205,270,923.63
025200100100	Ministry of Power & Public Utilities	105,504,442.00	256,704,442.00	53,947,385.81	125,907,222.72	49.0%	130,797,219.28
025210200100	Abia State Water and Sewerage Corporation	136,019,786.40	136,019,786.40	31,704,479.26	71,408,916.25	52.5%	64,610,870.15
025210300100	Abia State Rural Water Sanitation Agency	23,441,739.20	23,441,739.20	5,615,637.00	13,578,905.00	57.9%	9,862,834.20
02530000000	Ministry of Lands and Housing	807,041,940.22	807,041,940.22	123,467,355.37	359,087,815.23	44.5%	447,954,124.99
025300100100	Ministry of Lands and Housing	449,871,733.00	449,871,733.00	86,927,134.64	251,839,888.06	56.0%	198,031,844.94
025301000100	Abia State Housing and Property Corporation	153,863,167.34	153,863,167.34	12,977,978.00	31,875,264.54	20.7%	121,987,902.80
025305600100	Umuahia Capital Development Authority (UCDA)	73,031,888.08	73,031,888.08	18,807,596.73	43,419,552.28	59.5%	29,612,335.80
025305700100	Abia State Estate Development Agency	76,435,894.80	76,435,894.80	-	18,969,079.35	24.8%	57,466,815.45
025305800100	Open Spaces Development Commission	25,296,809.00	25,296,809.00	4,754,646.00	10,874,031.00	43.0%	14,422,778.00
025305900100	Greater Aba Development Authority	28,542,448.00	28,542,448.00	-	2,110,000.00	7.4%	26,432,448.00
027200000000	Ministry of Digital Economy and Small & Medium Enterprises	88,988,639.00	88,988,639.00	15,164,884.67	42,189,067.44	47.4%	46,799,571.56
027200100100	Ministry of Digital Economy and Small & Medium Enterprises	88,988,639.00	88,988,639.00	15,164,884.67	42,189,067.44	47.4%	46,799,571.56
03000000000	LAW & JUSTICE SECTOR	4,927,592,914.08	4,857,592,914.08	1,214,691,186.24	2,764,957,228.64	56.9%	2,092,635,685.44
03180000000	Judiciary	3,889,512,505.92	3,819,512,505.92	910,761,059.16	2,102,100,988.10	55.0%	1,717,411,517.82
031801100100	Judicial Service Commission	142,956,321.88	142,956,321.88	39,808,345.56	78,081,698.63	54.6%	64,874,623.25
031805100100	Judiciary - High Court	2,283,615,511.00	2,213,615,511.00	467,718,596.01	855,415,980.86	38.6%	1,358,199,530.14
031805200100	Judiciary - Customary Court of Appeal	1,462,940,673.04	1,462,940,673.04	403,234,117.59	1,168,603,308.61	79.9%	294,337,364.43
03260000000	Ministry of Justice	1,038,080,408.16	1,038,080,408.16	303,930,127.08	662,856,240.54	63.9%	375,224,167.62
032600100100	Ministry of Justice	1,000,202,301.00	1,000,202,301.00	301,138,743.08	655,201,049.54	65.5%	345,001,251.46
032600200100	Abia State Law Review and Reform Commission	37,878,107.16	37,878,107.16	2,791,384.00	7,655,191.00	20.2%	30,222,916.16

Code	Adminstrative Unit	2024 Original Budget	2024 Revised Budget	2024 Q3 Performance	2024 Performance Year to Date (Q1-Q3)	% Performance Year to Date against 2024 Revised Budget	Balance (against Revised Budget)
05000000000	SOCIAL SECTOR	21,455,541,222.60	21,183,841,055.60	4,223,012,357.01	9,280,502,848.98	43.8%	11,903,338,206.62
05130000000	Ministry of Youths and Sports Development	1,735,833,132.00	1,914,384,876.00	427,879,419.17	1,146,429,479.10	59.9%	767,955,396.90
051300100100	Ministry of Youths and Sports Development	213,293,314.00	213,293,314.00	40,555,499.64	88,594,869.05	41.5%	124,698,444.95
051300200100	Enyimba Football Club	415,200,000.00	415,200,000.00	140,000,000.00	314,829,977.00	75.8%	100,370,023.00
051300300100	Abia Warriors Football Club	458,200,000.00	566,200,000.00	100,000,000.00	341,313,808.25	60.3%	224,886,191.75
051300400100	Abia Comets Football Club	180,300,100.00	250,851,844.00	40,000,000.00	100,395,311.40	40.0%	150,456,532.60
051300500100	Abia State Sports Council	301,976,999.00	301,976,999.00	75,323,919.53	201,451,828.83	66.7%	100,525,170.17
051300600100	Youths Sports Federation of Nigeria (YSFON)	15,864,000.00	15,864,000.00	2,000,000.00	8,000,000.00	50.4%	7,864,000.00
051300700100	Abia Angels Football Club	120,000,000.00	120,000,000.00	30,000,000.00	91,843,684.57	76.5%	28,156,315.43
051300800100	Abia State Disability Commission	30,998,719.00	30,998,719.00	-	-	0.0%	30,998,719.00
05140000000	Ministry of Women Affairs and Poverty Alleviation	548,848,186.00	528,848,186.00	49,684,277.04	154,408,008.67	29.2%	374,440,177.33
051400100100	Ministry of Women Affairs and Social Development	548,848,186.00	528,848,186.00	49,684,277.04	154,408,008.67	29.2%	374,440,177.33
05170000000	Ministry of Education	10,931,894,583.60	10,476,642,672.60	2,206,003,387.81	3,965,199,600.65	37.8%	6,511,443,071.95
051700100100	Ministry of Education	1,004,964,075.00	1,004,964,075.00	173,252,189.65	934,712,391.57	93.0%	70,251,683.43
051700300100	Abia State Universal Basic Education Board (ASUBEB)	455,251,911.00	-	-	-		-
051700400100	Abia State Countinuing Teachers Training Board	5,683,932.40	5,683,932.40	-	-	0.0%	5,683,932.40
051700800100	Abia State Library Board	131,472,855.20	131,472,855.20	21,995,858.00	61,031,444.00	46.4%	70,441,411.20
051701000100	Agency for Mass Literacy, Adult and Non - Formal Education	2,191,395.00	2,191,395.00	-	-	0.0%	2,191,395.00
051701800100	Abia State Polytechnic, Aba	1,710,779,155.00	1,710,779,155.00	353,593,617.11	474,915,434.09	27.8%	1,235,863,720.91
051701900100	Abia State College of Education (Technical), Arochukwu	433,346,525.00	433,346,525.00	103,840,115.16	119,323,372.16	27.5%	314,023,152.84
051702100100	Abia State University, Uturu	4,399,735,743.00	4,399,735,743.00	853,943,351.38	853,943,351.38	19.4%	3,545,792,391.62
051705100100	Secondary Education Management Board (SEMB)	2,768,401,792.00	2,768,401,792.00	699,378,256.51	1,521,273,607.45	55.0%	1,247,128,184.55
051705600100	Abia State Scholarship Board	7,555,700.00	7,555,700.00	-	-	0.0%	7,555,700.00
051706500100	Abia State Education Support Fee And Education Trust Fund	12,511,500.00	12,511,500.00	-	-	0.0%	12,511,500.00
052100000000	Ministry of Health	7,616,750,799.00	7,641,750,799.00	1,360,641,231.89	3,546,312,351.20	46.4%	4,095,438,447.80
052100100100	Ministry of Health	3,393,076,607.00	3,393,076,607.00	561,235,352.37	1,849,947,704.42	54.5%	1,543,128,902.58
052102600100	Abia State University Teaching Hospital - Aba	1,827,144,711.00	1,827,144,711.00	381,865,345.52	814,825,988.27	44.6%	1,012,318,722.73
052102700200	Abia State College of Health Sciences & MgtTechnology - Aba	450,896,783.00	450,896,783.00	104,154,031.58	129,360,800.58	28.7%	321,535,982.42
052102800100	Abia State Specialist Hospital & Diagnostic Centre, Umuahia	192,655,400.00	192,655,400.00	43,381,128.38	111,186,232.09	57.7%	81,469,167.91
052110200100	Abia State Hospitals Management Board	1,752,977,298.00	1,752,977,298.00	270,005,374.04	640,991,625.84	36.6%	1,111,985,672.16
052110300100	Abia State Eye Management Bureau	-	25,000,000.00	-	-	0.0%	25,000,000.00
05350000000	Ministry of Environment	488,404,462.00	488,404,462.00	144,561,467.78	396,632,871.28	81.2%	91,771,590.72
053500100100	Ministry of Environment	258,389,318.00	258,389,318.00	102,526,894.23	216,698,216.31	83.9%	41,691,101.69
053501600100	Abia State Environmental Protection Agency (ASEPA)	230,015,144.00	230,015,144.00	42,034,573.55	179,934,654.97	78.2%	50,080,489.03
05510000000	Ministry of Local Government and Chieftaincy Affairs	133,810,060.00	133,810,060.00	34,242,573.32	71,520,538.08	53.4%	62,289,521.92
055100100100	Ministry of Local Government and Chieftaincy Affairs	133,810,060.00	133,810,060.00	34,242,573.32	71,520,538.08	53.4%	62,289,521.92

Table 6: Overhead Expenditure by Administrative Classification

Abia State Government Budget Performance Report 2024 Q3 - Overhead Expenditure by Administrative Classification

Code	Adminstrative Unit	2024 Original Budget	2024 Revised Budget	2024 Q3 Performance	2024 Performance Year to Date (Q1-Q3)	% Performance Year to Date against 2024 Revised Budget	Balance (against Revised Budget)
	Total Overhead Expenditure	23,662,220,334.54	21,300,153,528.54	1,549,746,461.81	6,695,664,761.95	31.4%	14,604,488,766.59
01000000000	A DMINISTRATION SECTOR	16,422,487,498.00	13,630,258,492.00	674,248,548.14	4,406,507,040.83	32.3%	9,223,751,451.17
011100000000	Government House	11,619,305,581.00	8,374,357,681.00	324,181,156.14	3,347,623,267.33	40.0%	5,026,734,413.67
011100100100	Office of the Governor - Government House	10,707,034,540.00	7,407,034,540.00	283,453,225.14	3,027,248,668.96	40.9%	4,379,785,871.04
011100100200	Office of the Deputy Governor - Government House	598,676,500.00	598,676,500.00	11,975,931.00	196,536,717.50	32.8%	402,139,782.50
011100800100	Abia State Emergency Management Agency	11,800,000.00	26,800,000.00	-	2,230,000.00	8.3%	24,570,000.00
011101000100	Bureau of Public Procurement(Due Process)	57,050,000.00	96,050,000.00	17,067,000.00	30,364,300.00	31.6%	65,685,700.00
011103300100	Abia State Agency For the Control of HIV/AIDS	45,650,000.00	45,650,000.00	5,320,000.00	8,688,455.00	19.0%	36,961,545.00
011103900100	Abia State Physical Planning and Infrastructural Dev Fund	34,935,800.00	29,935,800.00	3,065,000.00	24,783,220.00	82.8%	5,152,580.00
011104000100	Abia State Diaspora Commission	10,821,300.00	10,821,300.00	-	-	0.0%	10,821,300.00
011110100100	Abia State Oil Producing Areas Development Comm. (ASOPADEC)	85,434,141.00	85,434,141.00	-	48,888,081.46	57.2%	36,546,059.54
011110200100	Abia State Marketing & Quality Management Agency	31,903,300.00	19,903,300.00	-	-	0.0%	19,903,300.00
011110400100	Abia State Signage & Advertisement Agency (ABSSAA)	7,200,000.00	25,252,100.00	3,100,000.00	7,783,824.41	30.8%	17,468,275.59
011110100500	Public Private Partnership & Investment Promotions Office	28,800,000.00	28,800,000.00	200,000.00	1,100,000.00	3.8%	27,700,000.00
016100000000	Office of the Secretary to the State Government	713,124,500.00	863,124,500.00	33,740,000.00	98,746,000.00	11.4%	764,378,500.00
016101300100	Office of the Secretary to the State Government	324,750,100.00	424,750,100.00	32,000,000.00	93,285,000.00	22.0%	331,465,100.00
016101400100	Bureau of Political Affairs	67,400,000.00	117,400,000.00	630,000.00	1,951,000.00	1.7%	115,449,000.00
016101600100	Bureau of Economic Affairs	5,403,300.00	5,403,300.00	-	-	0.0%	5,403,300.00
016101700100	Executive CouncilSecretariat	6,851,100.00	6,851,100.00	-	-	0.0%	6,851,100.00
016101800100	Bureau of Special Services	43,870,000.00	43,870,000.00	710,000.00	2,610,000.00	5.9%	41,260,000.00
016102100100	Abia State Liaison Office, Lagos	44,800,000.00	44,800,000.00	-	-	0.0%	44,800,000.00
016102100200	Abia State Liaison Office, Abuja	43,050,000.00	43,050,000.00	-	500,000.00	1.2%	42,550,000.00
016103700100	Christian Pilgrims Welfare Board	135,000,000.00	135,000,000.00	400,000.00	400,000.00	0.3%	134,600,000.00
016103800100	Muslim Pilgrims Welfare Board	42,000,000.00	42,000,000.00	-	-	0.0%	42,000,000.00
011200000000	Abia State House of Assembly (The Legislature)	2,926,640,800.00	3,096,640,800.00	207,000,000.00	512,000,000.00	16.5%	2,584,640,800.00
011200300100	Abia State House of Assembly (The Legislature)	2,911,640,800.00	3,081,640,800.00	207,000,000.00	512,000,000.00	16.6%	2,569,640,800.00
011200400100	Abia State House of Assembly Service Commission	15,000,000.00	15,000,000.00	-	-	0.0%	15,000,000.00
012300000000	Ministry of Information and Culture	383,317,330.00	430,486,224.00	12,140,000.00	32,365,700.00	7.5%	398,120,524.00
012300100100	Ministry of Information and Culture	21,256,600.00	36,256,600.00	6,251,000.00	14,736,500.00	40.6%	21,520,100.00
012300300100	Broadcasting Corporation of Abia State	201,100,510.00	201,100,510.00	-	-	0.0%	201,100,510.00
012300500100	Abia State Orientation Agency	48,142,000.00	80,310,894.00	5,689,000.00	14,745,000.00	18.4%	65,565,894.00
012301300100	Government Printing Press	4,151,800.00	4,151,800.00	200,000.00	2,884,200.00	69.5%	1,267,600.00
012305500100	Abia State Printing & Publishing Corporation	90,179,988.00	90,179,988.00	-	-	0.0%	90,179,988.00
012300600100	Abia State Council For Arts & Culture	8,026,432.00	8,026,432.00	-	-	0.0%	8,026,432.00
012300700100	Abia State Tourism Board	10,460,000.00	10,460,000.00	-	-	0.0%	10,460,000.00
012400000000	Home Land Security	510,000,000.00	510,000,000.00	63,817,790.00	321,330,790.00	63.0%	188,669,210.00
012400100100	Home Land Security	510,000,000.00	510,000,000.00	63,817,790.00	321,330,790.00	63.0%	188,669,210.00
012500000000	Office of the Head of Service	112,641,935.00	184,191,935.00	15,238,200.00	53,321,554.50	28.9%	130,870,380.50
012500100100	Office of the Head of Service	65,280,000.00	123,280,000.00	11,683,900.00	34,688,900.00	28.1%	88,591,100.00
012500500100	Bureau of Training	9,357,508.00	9,357,508.00	-	-	0.0%	9,357,508.00
012500500200	Bureau of Common Services & Service Monitoring	7,970,214.00	7,970,214.00	1,003,500.00	3,403,500.00	42.7%	4,566,714.00
012500500300	Bureau of Service Welfare	7,671,213.00	11,021,213.00	-	3,481,354.50	31.6%	7,539,858.50
012500500400	Bureau of Administration	8,248,600.00	18,448,600.00	1,700,000.00	7,340,000.00	39.8%	11,108,600.00
012500500700	Bureau of Establishments and Pensions	10,305,200.00	10,305,200.00	350,800.00	3,407,800.00	33.1%	6,897,400.00
012500500800	Abia State Pensions Board	3,809,200.00	3,809,200.00	500,000.00	1,000,000.00	26.3%	2,809,200.00
014000000000	Office of the Auditor General	105,594,072.00	95,594,072.00	14,687,570.00	19,652,092.00	20.6%	75,941,980.00
014000100100	Office of the Auditor General (State)	72,677,600.00	62,677,600.00	14,687,570.00	19,206,020.00	30.6%	43,471,580.00
014000200100	Office of the Auditor General (Local Government)	32,916,472.00	32,916,472.00	-	446,072.00	1.4%	32,470,400.00

Code	Adminstrative Unit	2024 Original Budget	2024 Revised Budget	2024 Q3 Performance	2024 Performance Year to Date (Q1-Q3)	% Performance Year to Date against 2024 Revised Budget	Balance (against Revised Budget)
014700000000	Civil Service Commission	25,745,500.00	49,745,500.00	-	11,282,325.00	22.7%	38,463,175.00
014700100100	Civil Service Commission	25,745,500.00	49,745,500.00	-	11,282,325.00	22.7%	38,463,175.00
014800000000	Abia State Independent Electoral Commission (ABSIEC)	11,083,170.00	11,083,170.00	3,443,832.00	7,177,832.00	64.8%	3,905,338.00
014800100100	Abia State Independent Electoral Commission (ABSIEC)	11,083,170.00	11,083,170.00	3,443,832.00	7,177,832.00	64.8%	3,905,338.00
014900000000	Local Government Service Commission	15,034,610.00	15,034,610.00	-	3,007,480.00	20.0%	12,027,130.00
014900100100	Local Government Service Commission	6,488,830.00	6,488,830.00	-	1,350,600.00	20.8%	5,138,230.00
014900700100	Local Governement Staff Pensions Board	8,545,780.00	8,545,780.00	-	1,656,880.00	19.4%	6,888,900.00
020000000000	ECONOMIC SECTOR	2,488,475,267.20	2,480,422,367.20	341,050,235.67	633,283,290.99	25.5%	1,847,139,076.21
021500000000	Ministry of Agriculture	31,053,740.00	46,053,740.00	-	2,786,872.00	6.1%	43,266,868.00
021500100100	Ministry of Agriculture	18,750,140.00	33,750,140.00	-	2,786,872.00	8.3%	30,963,268.00
021510200100	Abia Agricultural Development Program (AADP)	9,502,900.00	9,502,900.00	-	-	0.0%	9,502,900.00
021511100100	Abia Golden Chicken Okoko Item	2,800,700.00	2,800,700.00	-	-	0.0%	2,800,700.00
022000000000	Ministry of Finance	1,335,622,600.00	1,072,122,000.00	72,957,546.67	192,397,709.19	17.9%	879,724,290.81
022000100100	Ministry of Finance	53,352,300.00	73,851,700.00	16,511,520.00	32,935,450.00	44.6%	40,916,250.00
022000700100	Office of the Accountant- General	714,950,500.00	660,450,500.00	51,724,722.67	125,612,905.19	19.0%	534,837,594.81
022000800100	Board of Internal Revenue	556,000,000.00	326,500,000.00	4,376,304.00	30,803,354.00	9.4%	295,696,646.00
022000900100	Abia State Gaming and Control Board	11,319,800.00	11,319,800.00	345,000.00	3,046,000.00	26.9%	8,273,800.00
022200000000	Ministry of Trade, Commerce and Industry	22,374,200.00	37,374,200.00	2,871,300.00	5,051,300.00	13.5%	32,322,900.00
022200100100	Ministry of Trade, Commerce and Industry	18,613,200.00	33,613,200.00	2,871,300.00	5,051,300.00	15.0%	28,561,900.00
022200500100	Metallurgical Complex	3,761,000.00	3,761,000.00		-	0.0%	3,761,000.00
022800000000	Ministry of Science and Technology	11,051,500.00	16,051,500.00	1,997,900.00	7,240,530.00	45.1%	8,810,970.00
022800100100	Ministry of Science and Technology	11,051,500.00	16,051,500.00	1,997,900.00	7,240,530.00	45.1%	8,810,970.00
022900000000	Ministry of Transport	141,323,656.00	210,773,656.00	11.116.220.00	37,908,765,25	18.0%	172,864,890.75
022900100100	Ministry of Transport	24,887,300.00	39,887,300.00	-	4,720,000.00	11.8%	35,167,300.00
022900700200	Abia State Fire Service	29.030.000.00	29,030,000.00	3,116,220.00	13,817,975.00	47.6%	15,212,025.00
022900800100	Abia State Passenger Integrated Manifest Scheme (ASPIMS)	33,200,000.00	33,200,000.00	-	15,017,575.00	0.0%	33,200,000.00
022905300100	Abia Transport Corporation (Abia Line Network)	15,556,356.00	75,556,356.00		8,726,290.25	11.5%	66,830,065.75
022905500100	Abia State Trafic Management Agency	38,650,000.00	32,650,000.00	8,000,000.00	10,644,500.00	32.6%	22,005,500.00
022905700100	Abia State Traffic & Indicipline Management Agency (TIMASS)	38,030,000.00	450,000.00	8,000,000.00	10,044,300.00	0.0%	450,000.00
023200000000	Ministry of Petroleum and Solid Minerals	17,878,471.00	47,878,471.00	7,500,925.00	15,388,625.00	32.1%	32,489,846.00
023200100100	Ministry of Petroleum and Solid Minerals	17,878,471.00	47,878,471.00	7,500,925.00	15,388,625.00	32.1%	32,489,846.00
023200100100	Ministry of Works	40,326,587.20	48,324,287.20	7,500,925.00	12,119,940.00	25.1%	36,204,347.20
023400100100	Ministry of Works	33,324,287.20	48,324,287.20		12,119,940.00	25.1%	36,204,347.20
023400100100	Abia State Road Maintenance Agency (ABROMA)	7,002,300.00	40,324,207.20		12,119,940.00	23.1%	30,204,347.20
023400400100		219,047,918.00	234,047,918.00	24,951,040.00	42,283,620.00	18.1%	191,764,298.00
023800100100	Ministry of Budget and Economic Planning Ministry of Budget and Economic Planning	80,303,700.00	95,303,700.00	11.551.040.00	28.523.620.00	29.9%	66,780,080,00
023800100100				200,000.00	28,523,620.00	29.9%	
023800400100	Abia State Bureau of Statistics	20,322,418.00 83,421.800.00	20,322,418.00 83,421,800.00	10,200,000.00	10,200,000.00	2.8%	19,762,418.00
	Abia State Community & Social Development Agency	,,,,,,,,,,,,,,,,,,,,,,,,,,,,,,,,,,,,,,,					73,221,800.00
023800600100	Abia State Social Safety Net Programme	20,000,000.00	20,000,000.00	1,000,000.00	1,000,000.00	5.0%	19,000,000.00
023800700100	Abia Policy Innovation Centre (APIC)	15,000,000.00	15,000,000.00	2,000,000.00	2,000,000.00	13.3%	13,000,000.00
025200000000	Ministry of Power & Public Utilities	145,154,400.00	160,154,400.00	9,964,700.00	31,513,070.00	19.7%	128,641,330.00
025200100100	Ministry of Power & Public Utilities	82,550,000.00	97,550,000.00	5,700,000.00	23,107,170.00	23.7%	74,442,830.00
025210200100	Abia State Water and Sewerage Corporation	58,850,100.00	58,850,100.00	4,164,700.00	7,364,700.00	12.5%	51,485,400.00
025210300100	Abia State Rural Water Sanitation Agency	3,754,300.00	3,754,300.00	100,000.00	1,041,200.00	27.7%	2,713,100.00
025300000000	Ministry of Lands and Housing	500,814,195.00	568,814,195.00	206,565,704.00	282,017,959.55	49.6%	286,796,235.45
025300100100	Ministry of Lands and Housing	382,619,220.00	397,619,220.00	194,846,004.00	232,484,362.00	58.5%	165,134,858.00
025301000100	Abia State Housing and Property Corporation	14,985,800.00	14,985,800.00	1,220,000.00	2,197,500.00	14.7%	12,788,300.00
025305600100	Umuahia Capital Development Authority (UCDA)	35,557,975.00	45,557,975.00	-	20,387,575.56	44.8%	25,170,399.44
025305700100	Abia State Estate Development Agency	36,801,200.00	35,801,200.00	200,000.00	11,248,821.99	31.4%	24,552,378.01
025305800100	Open Spaces Development Commission	10,800,000.00	10,800,000.00	-	-	0.0%	10,800,000.00
025305900100	Greater Aba Development Authority	20,050,000.00	64,050,000.00	10,299,700.00	15,699,700.00	24.5%	48,350,300.00
027200000000	Ministry of Digital Economy and Small & Medium Enterprises	23,828,000.00	38,828,000.00	3,124,900.00	4,574,900.00	11.8%	34,253,100.00
027200100100	Ministry of Digital Economy and Small & Medium Enterprises	23,828,000.00	38,828,000.00	3,124,900.00	4,574,900.00	11.8%	34,253,100.00
03000000000	LAW & JUSTICE SECTOR	1,114,460,396.00	1,236,060,396.00	200,788,137.00	403,514,363.00	32.6%	832,546,033.00
031800000000	Judiciary	439,956,400.00	539,956,400.00	95,150,884.00	240,727,110.00	44.6%	299,229,290.00
031801100100	Judicial Service Commission	27,301,100.00	27,301,100.00	4,000,000.00	17,200,000.00	63.0%	10,101,100.00
031805100100	Judiciary - High Court	240,850,500.00	340,850,500.00	56,008,428.00	157,857,654.00	46.3%	182,992,846.00
031805100200	Judiciary - Abia State Judicairy Multi-Door Court House	36,603,800.00	36,603,800.00	_	-	0.0%	36,603,800.00

Code	Adminstrative Unit	2024 Original Budget	2024 Revised Budget	2024 Q3 Performance	2024 Performance Year to Date (Q1-Q3)	% Performance Year to Date against 2024 Revised Budget	Balance (against Revised Budget)
031805200100	Judiciary - Customary Court of Appeal	135,201,000.00	135,201,000.00	35,142,456.00	65,669,456.00	48.6%	69,531,544.00
032600000000	Ministry of Justice	674,503,996.00	696,103,996.00	105,637,253.00	162,787,253.00	23.4%	533,316,743.00
032600100100	Ministry of Justice	670,743,200.00	692,343,200.00	105,233,253.00	160,138,253.00	23.1%	532,204,947.00
032600200100	Abia State Law Review and Reform Commission	3,760,796.00	3,760,796.00	404,000.00	2,649,000.00	70.4%	1,111,796.00
05000000000	SOCIAL SECTOR	3,636,797,173.34	3,953,412,273.34	333,659,541.00	1,252,360,067.13	31.7%	2,701,052,206.21
05130000000	Ministry of Youths and Sports Development	921,471,596.00	986,491,596.00	50,117,255.00	454,479,973.68	46.1%	532,011,622.32
051300100100	Ministry of Youths and Sports Development	25,846,941.00	40,466,941.00	7,400,400.00	30,193,800.00	74.6%	10,273,141.00
051300200100	Enyimba Football Club	617,293,900.00	667,693,900.00	17,000,000.00	258,206,205.42	38.7%	409,487,694.58
051300300100	Abia Warriors Football Club	140,001,500.00	140,001,500.00	18,000,000.00	113,360,850.00	81.0%	26,640,650.00
051300400100	Abia Comets Football Club	79,600,000.00	79,600,000.00	2,000,000.00	30,562,963.26	38.4%	49,037,036.74
051300500100	Abia State Sports Council	19,999,755.00	19,999,755.00	5,018,855.00	15,019,355.00	75.1%	4,980,400.00
051300600100	Youths Sports Federation of Nigeria (YSFON)	6,717,100.00	6,717,100.00	-	720,300.00	10.7%	5,996,800.00
051300700100	Abia Angels Football Club	21,302,800.00	21,302,800.00	-	5,718,500.00	26.8%	15,584,300.00
051300800100	Abia State Disability Commission	10,709,600.00	10,709,600.00	698,000.00	698,000.00	6.5%	10,011,600.00
05140000000	Ministry of Women Affairs and Poverty Alleviation	166,703,600.00	201,703,600.00	17,300,000.00	55,909,000.00	27.7%	145,794,600.00
051400100100	Ministry of Women Affairs and Social Development	163,203,600.00	198,203,600.00	17,300,000.00	55,909,000.00	28.2%	142,294,600.00
051400200100	Skill Acquisition Centre	3,500,000.00	3,500,000.00	-	-	0.0%	3,500,000.00
051700000000	Ministry of Education	2,062,646,458.00	2,077,646,458.00	214,833,886.00	420,177,337.81	20.2%	1,657,469,120.19
051700100100	Ministry of Education	44,764,800.00	59,764,800.00	11,450,000.00	12,350,000.00	20.7%	47,414,800.00
051700200100	Abia State Education for Employment Agency (EforE)	10,003,800.00	10,003,800.00	-	-	0.0%	10,003,800.00
051700300100	Abia State Universal Basic Education Board (ASUBEB)	119,181,045.00	119,181,045.00	5,000,000.00	5,000,000.00	4.2%	114,181,045.00
051700400100	Abia State Countinuing Teachers Training Board	9,178,136.00	9,178,136.00	1,000,000.00	1,525,000.00	16.6%	7,653,136.00
051700800100	Abia State Library Board	11,159,400.00	11,159,400.00	1,750,000.00	4,743,780.00	42.5%	6,415,620.00
051701000100	Agency for Mass Literacy, Adult and Non - Formal Education	25,902,000.00	25,902,000.00	-	10,099,800.00	39.0%	15,802,200.00
051701800100	Abia State Polytechnic, Aba	401,252,400.00	401,252,400.00	5,000,000.00	41,849,539.80	10.4%	359,402,860.20
051701900100	Abia State College of Education (Technical), Arochukwu	53,095,895.00	53,095,895.00	9,000,000.00	13,458,506.33	25.3%	39,637,388.67
051702100100	Abia State University, Uturu	1,208,847,522.00	1,208,847,522.00	173,533,886.00	299,818,615.33	24.8%	909,028,906.67
051705100100	Secondary Education Management Board (SEMB)	81,286,160.00	81,286,160.00	7,100,000.00	22,997,854.50	28.3%	58,288,305.50
051705600100	Abia State Scholarship Board	10,003,900.00	10,003,900.00	-	-	0.0%	10,003,900.00
051706400100	Abia State Examinations Development Commission	62,102,000.00	62,102,000.00	1,000,000.00	8,334,241.85	13.4%	53,767,758.15
051706500100	Abia State Education Support Fee And Education Trust Fund	25,869,400.00	25,869,400.00	-	-	0.0%	25,869,400.00
05210000000	Ministry of Health	375,128,498.00	527,623,598.00	29,138,500.00	244,511,015.64	46.3%	283,112,582.36
052100100100	Ministry of Health	33,155,300.00	48,155,300.00	5,445,000.00	14,595,000.00	30.3%	33,560,300.00
052100200100	Abia State Health Insurance Agency	10,402,100.00	10,402,100.00	3,000,000.00	5,020,000.00	48.3%	5,382,100.00
052100300100	AbiaState Primary Health Care Development Agency	21,752,900.00	28,298,000.00	-	4,486,000.00	15.9%	23,812,000.00
052102600100	Abia State University Teaching Hospital - Aba	164,307,700.00	221,307,700.00	-	146,994,258.99	66.4%	74,313,441.01
052102700200	Abia State College of Health Sciences & MgtTechnology - Aba	77,116,200.00	74,416,200.00	9,500,000.00	35,059,765.09	47.1%	39,356,434.91
052102800100	Abia State Specialist Hospital & Diagnostic Centre, Umuahia	40,986,998.00	82,086,998.00	8,728,500.00	31,590,991.56	38.5%	50,496,006.44
052110200100	Abia State Hospitals Management Board	27,407,300.00	27,407,300.00	-	4,300,000.00	15.7%	23,107,300.00
052110300100	Abia State Eye Management Bureau	-	35,550,000.00	2,465,000.00	2,465,000.00	6.9%	33,085,000.00
05350000000	Ministry of Environment	73,920,882.00	108,020,882.00	13,519,900.00	54,621,640.00	50.6%	53,399,242.00
053500100100	Ministry of Environment	53,625,382.00	67,725,382.00	9,519,900.00	37,500,860.00	55.4%	30,224,522.00
053501600100	Abia State Environmental Protection Agency (ASEPA)	20,295,500.00	40,295,500.00	4,000,000.00	17,120,780.00	42.5%	23,174,720.00
05510000000	Ministry of Local Government and Chieftaincy Affairs	36,926,139.34	51,926,139.34	8,750,000.00	22,661,100.00	43.6%	29,265,039.34
055100100100	Ministry of Local Government and Chieftaincy Affairs	36,926,139.34	51,926,139.34	8,750,000.00	22,661,100.00	43.6%	29,265,039.34

Table 7: Capital Expenditure by Administrative Classification

Abia State Government Budget Performance Report 2024 Q3 - Capital Expenditure by Administrative Classification

Code	Adminstrative Unit	2024 Original Budget	2024 Revised Budget	2024 Q3 Performance	2024 Performance Year to Date (Q1-Q3)	% Performance Year to Date against 2024 Revised Budget	Balance (against Revised Budget)
	Total Capital Expenditure	475,741,548,393.00	475,571,548,393.00	45,798,252,111.70	128,147,349,067.31	<u>26.9%</u>	347,424,199,325.69
01000000000	A DMINISTRATION SECTOR	40,057,991,530.00	23,174,753,614.00	2,050,343,520.13	4,658,905,772.00	20.1%	18,515,847,842.00
011100000000	Government House	13,269,576,256.00	9,046,490,103.00	37,431,561.19	1,759,078,348.06	19.4%	7,287,411,754.94
011100100100	Office of the Governor - Government House	7,876,155,800.00	3,770,827,647.00	23,709,061.19	1,166,345,755.19	30.9%	2,604,481,891.81
011100100200	Office of the Deputy Governor - Government House	810,231,000.00	1,163,231,000.00	-	76,450,000.00	6.6%	1,086,781,000.00
011100800100	Abia State Emergency Management Agency	133,105,000.00	166,347,000.00	-	4,000,000.00	2.4%	162,347,000.00
011101000100	Bureau of Public Procurement(Due Process)	172,300,000.00	28,300,000.00	-	-	0.0%	28,300,000.00
011103300100	Abia State Agency For the Control of HIV/AIDS	67,331,885.00	67,331,885.00	10,722,500.00	11,722,500.00	17.4%	55,609,385.00
011103900100	Abia State Physical Planning and Infrastructural Dev Fund	154,100,000.00	44,100,000.00	-	4,861,000.00	11.0%	39,239,000.00
011104000100	Abia State Diaspora Commission	134,002,400.00	34,002,400.00	-	-	0.0%	34,002,400.00
011110100100	Abia State Oil Producing Areas Development Comm. (ASOPADEC)	3,608,270,171.00	3,608,270,171.00	-	481,461,592.87	13.3%	3,126,808,578.13
011110200100	Abia State Marketing & Quality Management Agency	150,000,000.00	-	-	-		-
011110400100	Abia State Signage & Advertisement Agency (ABSSAA)	164,080,000.00	164,080,000.00	3,000,000.00	14,237,500.00	8.7%	149,842,500.00
016100000000	Office of the Secretary to the State Government	6,250,462,514.00	2,561,462,514.00	34,700,000.00	395,449,965.00	15.4%	2,166,012,549.00
016101300100	Office of the Secretary to the State Government	5,815,499,886.00	2,215,499,886.00	-	360,749,965.00	16.3%	1,854,749,921.00
016101400100	Bureau of Political Affairs	153,016,314.00	153,016,314.00	34,700,000.00	34,700,000.00	22.7%	118,316,314.00
016101600100	Bureau of Economic Affairs	153,016,314.00	64,016,314.00	-	-	0.0%	64,016,314.00
016101700100	Executive CouncilSecretariat	6,400,000.00	6,400,000.00	-	-	0.0%	6,400,000.00
016101800100	Bureau of Special Services	38,900,000.00	38,900,000.00	-	-	0.0%	38,900,000.00
016102100100	Abia State Liaison Office, Lagos	55,915,000.00	55,915,000.00	-	-	0.0%	55,915,000.00
016102100200	Abia State Liaison Office, Abuja	22,715,000.00	22,715,000.00	-	-	0.0%	22,715,000.00
016103700100	Christian Pilgrims Welfare Board	5,000,000.00	5,000,000.00	-	-	0.0%	5,000,000.00
011200000000	Abia State House of Assembly (The Legislature)	2,394,000,000.00	4,059,694,300.00	1,882,912,500.00	2,362,912,500.00	58.2%	1,696,781,800.00
011200300100	Abia State House of Assembly (The Legislature)	1,894,000,000.00	3,729,694,300.00	1,882,912,500.00	2,362,912,500.00	63.4%	1,366,781,800.00
011200400100	Abia State House of Assembly Service Commission	500,000,000.00	330,000,000.00	-	-	0.0%	330,000,000.00
012300000000	Ministry of Information and Culture	12,015,499,240.00	2,758,855,382.00	48,156,458.94	83,910,958.94	3.0%	2,674,944,423.06
012300100100	Ministry of Information and Culture	10,487,942,400.00	1,545,187,183.00	18,217,054.69	43,771,554.69	2.8%	1,501,415,628.31
012300300100	Broadcasting Corporation of Abia State	687,000,000.00	687,000,000.00	5,369,404.25	5,369,404.25	0.8%	681,630,595.75
012300500100	Abia State Orientation Agency	229,000,000.00	129,000,000.00	24,570,000.00	34,770,000.00	27.0%	94,230,000.00
012305500100	Abia State Printing & Publishing Corporation	528,892,357.00	335,128,722.00	-	-	0.0%	335,128,722.00
012300600100	Abia State Council For Arts & Culture	45,464,483.00	35,339,477.00	-	-	0.0%	35,339,477.00
012300700100	Abia State Tourism Board	37,200,000.00	27,200,000.00	-	-	0.0%	27,200,000.00
012400000000	Home Land Security	1,069,561,700.00	1,256,499,090.00	-	-	0.0%	1,256,499,090.00
012400100100	Home Land Security	1,069,561,700.00	1,256,499,090.00	-	-	0.0%	1,256,499,090.00
012500000000	Office of the Head of Service	2,244,844,700.00	962,510,540.00	45,143,000.00	45,963,000.00	4.8%	916,547,540.00
012500100100	Office of the Head of Service	2,013,902,300.00	796,568,140.00	44,273,000.00	44,273,000.00	5.6%	752,295,140.00
012500500100	Bureau of Training	14,209,200.00	14,209,200.00	-	40,000.00	0.3%	14,169,200.00
012500500200	Bureau of Common Services & Service Monitoring	3,354,400.00	3,354,400.00	-	-	0.0%	3,354,400.00
012500500300	Bureau of Service Welfare	60,810,000.00	60,810,000.00	-	500,000.00	0.8%	60,310,000.00
012500500400	Bureau of Administration	8,997,000.00	8,997,000.00	870,000.00	870,000.00	9.7%	8,127,000.00
012500500700	Bureau of Establishments and Pensions	108,500,600.00	43,500,600.00	-	-	0.0%	43,500,600.00
012500500800	Abia State Pensions Board	35,071,200.00	35,071,200.00	-	280,000.00	0.8%	34,791,200.00
014000000000	Office of the Auditor General	68,000,600.00	54,500,600.00	-	1,100,000.00	2.0%	53,400,600.00
014000100100	Office of the Auditor General (State)	15,500,000.00	17,000,000.00	-	1,100,000.00	6.5%	15,900,000.00
014000200100	Office of the Auditor General (Local Government)	52,500,600.00	37,500,600.00	-	-	0.0%	37,500,600.00
014700000000	Civil Service Commission	360,600,200.00	601,774,765.00	-	7,991,000.00	1.3%	593,783,765.00
014700100100	Civil Service Commission	360,600,200.00	601,774,765.00	-	7,991,000.00	1.3%	593,783,765.00

Code	Adminstrative Unit	2024 Original Budget	2024 Revised Budget	2024 Q3 Performance	2024 Performance Year to Date (Q1-Q3)	% Performance Year to Date against 2024	Balance (against Revised Budget)
014800000000	Abia State Independent Electoral Commission (ABSIEC)	2,138,826,320.00	1,638,826,320.00	2,000,000.00	2,500,000.00	Revised Budget 0.2%	1,636,326,320.00
014800100100	Abia State Independent Electoral Commission (ABSIEC) Abia State Independent Electoral Commission (ABSIEC)	2,138,826,320.00	1,638,826,320.00	2,000,000.00	2,500,000.00	0.2%	1,636,326,320.00
014800100100 014900000000		2,138,826,320.00		2,000,000.00	, ,	0.2%	
014900100100	Local Government Service Commission Local Government Service Commission	246,620,000.00	234,140,000.00 223,640,000.00	-	-	0.0%	234,140,000.00 223,640,000.00
014900100100	Local Government Staff Pensions Board	10,500,000.00	10,500,000.00	-		0.0%	10,500,000.00
014900700100	ECONOMIC SECTOR	224,956,825,907.00	257,609,187,340.00	41,120,958,425.34	106,364,491,495.57	41.3%	151,244,695,844.43
0215000000000	Ministry of Agriculture	27,602,340,000.00	7,602,340,000.00	41,120,958,425.54	273,173,479.12	3.6%	7,329,166,520.88
021500100100	Ministry of Agriculture	27,372,839,100.00	7,372,839,100.00	44,990,811.81	270,173,479.12	3.7%	7,102,665,620.88
021500100100	Abia Agricultural Development Program (AADP)	229,500,900.00	229,500,900.00	44,990,811.81	3,000,000.00	1.3%	226,500,900.00
021010200100	Ministry of Finance	7,536,530,800.00	4,561,938,000.00	253,731,545.00	410,820,190,70	9.0%	4,151,117,809.30
022000100100	Ministry of Finance	6,714,430,000.00	4,001.538.000.00	213,151,250.00	370,239,895.70	9.3%	3.631.298.104.30
022000100100	Office of the Accountant- General	385,000,000.00	345,000,000.00	40,580,295.00	40,580,295.00	9.3%	304,419,705.00
022000700100	Board of Internal Revenue	437.100.800.00	215,400,000.00	40,580,295.00	40,580,295.00	0.0%	215,400,000.00
022000800100	Ministry of Trade, Commerce and Industry	2,987,142,300.00	1,301,751,900.00	-	2,400,000.00	0.0%	1,299,351,900.00
022200100100		2,971,241,900.00	1,285,851,500.00	-	2,400,000.00	0.2%	1,283,451,500.00
022200100100	Ministry of Trade, Commerce and Industry Metallurgical Complex	15,900,400.00	1,285,851,500.00	-	2,400,000.00	0.2%	1,283,451,500.00
022200500100 022800000000		906,501,800.00	935,501,800.00	-	5,707,500.00	0.0%	929,794,300.00
022800100100	Ministry of Science and Technology Ministry of Science and Technology	906,501,800.00	935,501,800.00	-	5,707,500.00	0.6%	929,794,300.00
022800100100	Ministry of Transport	906,501,800.00	6,697,100,000.00	10,000,000.00	4,595,156,032.21	68.6%	2,101,943,967.79
022900100100	Ministry of Transport	8,909,500,000.00	6.197.000.000.00	10,000,000.00	4,551,737,059.97	73.5%	1.645.262.940.03
022900100100		.,,,		-		3.6%	1
022900700200	Abia State Fire Service	104,000,000.00 129,000,000.00	154,000,000.00 129,000,000.00	-	5,571,360.00	0.0%	148,428,640.00 129,000,000.00
022900800100	Abia State Passenger Integrated Manifest Scheme (ASPIMS)			-	17.047.012.24	14.3%	
022905300100	Abia Transport Corporation (Abia Line Network)	125,000,000.00 92,100,000.00	125,000,000.00 92,100,000.00	- 10.000.000.00	17,847,612.24 20,000,000.00	21.7%	107,152,387.76 72,100,000.00
022905700100	Abia State Trafic Management Agency Ministry of Petroleum and Solid Minerals	700,000,000.00	700,000,000.00	44,370,000.00	69,335,000.00	9.9%	, ,
023200100100							630,665,000.00
023200100100 023400000000	Ministry of Petroleum and Solid Minerals Ministry of Works	700,000,000.00 89,370,777,699.00	700,000,000.00 147,370,777,699.00	44,370,000.00 31,117,787,507.19	69,335,000.00 87,642,191,836.08	9.9% 59.5%	630,665,000.00 59,728,585,862.92
023400100100	Ministry of Works	87,320,777,699.00	147,320,777,699.00	31,117,787,507.19	87.642.191.836.08	59.5%	59,678,585,862.92
023400100100	Abia State Road Maintenance Agency (ABROMA)	2,050,000,000.00	50,000,000,00	31,117,787,507.19	87,042,191,836.08	0.0%	59,678,585,862.92
023400400100		,,	21,997,865,804.71	1,725,486,970.30	1,854,730,022.05	8.4%	20,143,135,782.66
023800100100	Ministry of Budget and Economic Planning	16,145,937,444.00 13,775,119,857.00	19,752,281,117.71		1,854,730,022.05	9.3%	17,912,101,095.66
023800100100	Ministry of Budget and Economic Planning Abia State Bureau of Statistics	13,775,119,857.00	42,784,500.00	1,720,936,970.30	1,840,180,022.05	9.3%	42,784,500.00
023800400100		1,243,500,000.00	1,243,500,000.00	4,550,000.00	4,550,000.00	0.4%	1,238,950,000.00
023800500100	Abia State Community & Social Development Agency	793,450,187.00		4,550,000.00	4,550,000.00	1.2%	856,205,404.00
023800800100	Abia State Social Safety Net Programme Abia Policy Innovation Centre (APIC)	165,850,000.00	866,205,404.00 93,094,783.00	-	10,000,000.00	0.0%	93,094,783.00
025800700100	Ministry of Power & Public Utilities	7,510,736,305.00	7,059,361,958.00	658,698,950.00	1,023,062,357.08	14.5%	6,036,299,600.92
025200100100	Ministry of Power & Public Utilities	6,125,961,311.00	5,864,586,964.00	658,698,950.00	1.023.062.357.08	17.4%	4.841.524.606.92
025210200100	Abia State Water and Sewerage Corporation	1,079,000,000.00	1.079.000.000.00		1,023,002,337.08	0.0%	1,079,000,000.00
025210200100		,,	1	-		0.0%	1
025210500100	Abia State Rural Water Sanitation Agency Ministry of Lands and Housing	305,774,994.00 61,350,059,559.00	115,774,994.00 57,199,690,178.29	7,265,892,641.04	10,482,412,878.33	18.3%	115,774,994.00 46,717,277,299.96
025300100100			43,064,564,563.29			21.7%	33,714,132,669.96
025300100100	Ministry of Lands and Housing	48,037,633,944.00 558,000,000.00	43,064,564,563.29	6,716,238,261.04 480,000.00	9,350,431,893.33 480,000.00	0.1%	33,/14,132,669.96
025305600100	Abia State Housing and Property Corporation	202,850,000.00	260,550,000.00	22,045,000.00	29,777,000.00	0.1%	230,773,000.00
025305600100	Umuahia Capital Development Authority (UCDA)	348,500,600.00	348,500,600.00		76,777,800.00	22.0%	
025305700100	Abia State Estate Development Agency	348,500,600.00	348,500,600.00	-	/6,///,800.00	22.0%	271,722,800.00 127,400,000.00
025305800100	Open Spaces Development Commission	127,400,000.00	127,400,000.00	- 527,129,380.00	1 024 046 195 00	7.8%	127,400,000.00
025305900100 027200000000	Greater Aba Development Authority Ministry of Digital Economy and Small & Medium Enterprises	12,0/5,6/5,015.00	2,182,860,000.00	527,129,380.00	1,024,946,185.00 5,502,200.00	7.8% 0.3%	2,177,357,800.00
027200100100	Ministry of Digital Economy and Small & Medium Enterprises	1,487,200,000.00	2,182,860,000.00	-	5,502,200.00	0.3%	2,177,357,800.00
027200100100	LAW & JUSTICE SECTOR	8,546,530,699.00	6,046,530,699.00	24,136,000.00	2,050,136,000.00	33.9%	3,996,394,699.00
0318000000000	Judiciary	1,081,504,100.00	578,504,100.00	15,000,000.00	31,000,000.00	5.4%	547,504,100.00
031801100100	Judicial Service Commission	55,000,000.00	55,000,000.00	15,000,000.00	31,000,000.00	0.0%	55,000,000.00
031805100100	Judiciary - High Court	273,504,100.00	273,504,100.00	- 15,000,000.00	- 30,000,000.00	11.0%	243,504,100.00
031805100100	Judiciary - High Court Judiciary - Abia State Judicairy Multi-Door Court House	18.000.000.00	18,000,000.00	-	50,000,000.00	0.0%	18,000,000.00
			10.000.000.00	-	-	0.070	10.000.000.00

Code	Adminstrative Unit	2024 Original Budget	2024 Revised Budget	2024 Q3 Performance	2024 Performance Year to Date (Q1-Q3)	% Performance Year to Date against 2024 Revised Budget	Balance (against Revised Budget)
032600000000	Ministry of Justice	7,465,026,599.00	5,468,026,599.00	9,136,000.00	2,019,136,000.00	36.9%	3,448,890,599.00
032600100100	Ministry of Justice	7,427,000,000.00	5,430,000,000.00	9,136,000.00	2,019,136,000.00	37.2%	3,410,864,000.00
032600200100	Abia State Law Review and Reform Commission	38,026,599.00	38,026,599.00	-	-	0.0%	38,026,599.00
05000000000	SOCIAL SECTOR	202,180,200,257.00	188,741,076,740.00	2,602,814,166.23	15,073,815,799.74	8.0%	173,667,260,940.26
05130000000	Ministry of Youths and Sports Development	15,342,746,000.00	5,771,707,489.70	167,930,000.00	486,634,450.00	8.4%	5,285,073,039.70
051300100100	Ministry of Youths and Sports Development	15,137,746,000.00	5,137,746,000.00	167,930,000.00	486,634,450.00	9.5%	4,651,111,550.00
051300800100	Abia State Disability Commission	205,000,000.00	633,961,489.70	-	-	0.0%	633,961,489.70
051400000000	Ministry of Women Affairs and Poverty Alleviation	5,330,500,000.00	6,434,500,000.00	340,070,643.59	635,877,461.91	9.9%	5,798,622,538.09
051400100100	Ministry of Women Affairs and Social Development	5,330,500,000.00	6,434,500,000.00	340,070,643.59	635,877,461.91	9.9%	5,798,622,538.09
051700000000	Ministry of Education	100,572,702,602.00	100,572,702,602.00	541,087,613.66	10,153,158,982.45	10.1%	90,419,543,619.55
051700100100	Ministry of Education	86,911,511,845.00	86,911,511,845.00	528,875,949.66	6,750,131,580.07	7.8%	80,161,380,264.93
051700200100	Abia State Education for Employment Agency (EforE)	662,000,000.00	662,000,000.00	-	-	0.0%	662,000,000.00
051700300100	Abia State Universal Basic Education Board (ASUBEB)	8,820,965,500.00	8,820,965,500.00	-	3,355,389,006.48	38.0%	5,465,576,493.52
051700400100	Abia State Countinuing Teachers Training Board	43,185,930.00	43,185,930.00	-	-	0.0%	43,185,930.00
051700800100	Abia State Library Board	59,000,000.00	59,000,000.00	-	-	0.0%	59,000,000.00
051701000100	Agency for Mass Literacy, Adult and Non - Formal Education	28,500,000.00	28,500,000.00	-	-	0.0%	28,500,000.00
051701800100	Abia State Polytechnic, Aba	960,000,000.00	960,000,000.00	-	10,463,424.52	1.1%	949,536,575.48
051701900100	Abia State College of Education (Technical), Arochukwu	191,062,527.00	191,062,527.00	-	24,963,307.38	13.1%	166,099,219.62
051702100100	Abia State University, Uturu	1,545,000,000.00	1,545,000,000.00	12,211,664.00	12,211,664.00	0.8%	1,532,788,336.00
051705100100	Secondary Education Management Board (SEMB)	695,000,000.00	695,000,000.00	-	-	0.0%	695,000,000.00
051705600100	Abia State Scholarship Board	91,501,800.00	91,501,800.00	-	-	0.0%	91,501,800.00
051706400100	Abia State Examinations Development Commission	357,000,000.00	357,000,000.00	-	-	0.0%	357,000,000.00
051706500100	Abia State Education Support Fee And Education Trust Fund	207,975,000.00	207,975,000.00	-	-	0.0%	207,975,000.00
052100000000	Ministry of Health	77,303,726,655.00	67,323,199,038.00	731,558,680.98	2,375,973,807.98	3.5%	64,947,225,230.02
052100100100	Ministry of Health	71,556,630,574.00	61,296,630,574.00	556,606,230.98	2,045,543,769.48	3.3%	59,251,086,804.52
052100200100	Abia State Health Insurance Agency	2,579,614,481.00	2,579,614,481.00	104,000,000.00	104,000,000.00	4.0%	2,475,614,481.00
052100300100	AbiaState Primary Health Care Development Agency	599,500,600.00	1,142,245,983.00	68,002,450.00	104,002,450.00	9.1%	1,038,243,533.00
052102600100	Abia State University Teaching Hospital - Aba	1,098,701,000.00	728,701,000.00	2,950,000.00	95,768,588.50	13.1%	632,932,411.50
052102700200	Abia State College of Health Sciences & MgtTechnology - Aba	554,280,000.00	554,280,000.00	-	26,659,000.00	4.8%	527,621,000.00
052102800100	Abia State Specialist Hospital & Diagnostic Centre, Umuahia	601,000,000.00	497,105,000.00	-	-	0.0%	497,105,000.00
052110200100	Abia State Hospitals Management Board	314,000,000.00	314,000,000.00	-	-	0.0%	314,000,000.00
052110300100	Abia State Eye Management Bureau	-	210,622,000.00	-	-	0.0%	210,622,000.00
053500000000	Ministry of Environment	3,561,525,000.00	5,719,795,873.30	822,167,228.00	1,394,171,097.40	24.4%	4,325,624,775.90
053500100100	Ministry of Environment	2,604,000,000.00	3,588,826,363.00	269,707,748.00	334,648,717.40	9.3%	3,254,177,645.60
053501600100	Abia State Environmental Protection Agency (ASEPA)	957,525,000.00	2,130,969,510.30	552,459,480.00	1,059,522,380.00	49.7%	1,071,447,130.30
05510000000	Ministry of Local Government and Chieftaincy Affairs	69,000,000.00	2,919,171,737.00	-	28,000,000.00	1.0%	2,891,171,737.00
055100100100	Ministry of Local Government and Chieftaincy Affairs	69,000,000.00	2,919,171,737.00	-	28,000,000.00	1.0%	2,891,171,737.00

Table 8: Other Expenditure by Administrative Classification

Abia State Government Budget Performance Report 2024 Q3 - Other Expenditure by Administrative Classification

Code	Adminstrative Unit	2024 Original Budget	2024 Revised Budget	2024 Q3 Performance	2024 Performance Year to Date (Q1-Q3)	% Performance Year to Date against 2024 Revised Budget	Balance (against Revised Budget)
	Total Other Expenditure	20,000,000,000.00	18,203,500,000.00	6,139,155,709.35	11,219,034,006.29	<u>61.6%</u>	6,984,465,993.71
02000000000	ECONOMIC SECTOR	20,000,000,000.00	18,203,500,000.00	6,139,155,709.35	11,219,034,006.29	61.6%	6,984,465,993.71
02200000000	Ministry of Finance	20,000,000,000.00	18,203,500,000.00	6,139,155,709.35	11,219,034,006.29	61.6%	6,984,465,993.71
022000700100	Office of the Accountant- General	20,000,000,000.00	18,000,000,000.00	6,139,155,709.35	11,219,034,006.29	62.3%	6,780,965,993.71
022000800100	Board of Internal Revenue	-	203,500,000.00	-	-	0.0%	203,500,000.00

2.E Expenditure by Economic Classification

Table 9: Total Expenditure by Economic Classification

Abia State Government Budget Performance Report 2024 Q3 - Total Expenditure by Economic Classification

Code	Economic	2024 Original Budget	2024 Revised Budget	2024 Q3 Performance	2024 Performance Year to Date (Q1-Q3)	% Performance Year to Date against 2024 Revised Budget	Balance (against Revised Budget)
	Total Expenditure	567,240,095,972.00	567,240,095,972.00	63,037,755,619.53	171,815,050,728.19	30.3%	395,425,045,243.81
2	EXPENDITURES	<u>567.240.095.972.00</u>	<u>567.240.095.972.00</u>	<u>63.037.755.619.53</u>	<u> </u>		395.425.045.243.81
21	PERSONNEL COST	<u>47,836,327,244.46</u>	<u>52,164,894,050.46</u>	9,550,601,336.67	25,753,002,892.64	<u>49.4%</u>	<u>26,411,891,157.82</u>
2101	SALARY	24,110,132,644.51	23,858,621,653.51	5,650,630,318.68	13,885,823,798.00	<i>58.2%</i>	9,972,797,855.51
210101	SALARIES AND WAGES	24,110,132,644.51	23,858,621,653.51	5,650,630,318.68	13,885,823,798.00	58.2%	9,972,797,855.51
21010101	SALARY	19,940,951,717.24	20,026,222,899.24	4,984,175,330.86	11,653,738,364.75	58.2%	8,372,484,534.49
21010102	OVER TIME PAYMENTS	579,066,690.61	552,804,517.61	137,121,474.59	274,534,543.13	49.7%	278,269,974.48
21010103	CONSOLIDATED REVENUE FUND CHARGE- SALARIES	3,590,114,236.66	3,279,594,236.66	529,333,513.23	1,957,550,890.12	59.7%	1,322,043,346.54
2102	ALLOWANCES AND SOCIAL CONTRIBUTION	15,098,514,308.95	14,918,011,806.95	1,908,334,650.54	3,931,743,585.69	26.4%	10,986,268,221.27
210201	ALLOWANCES	12,367,216,887.03	12,186,714,385.03	1,892,138,993.06	3,894,430,084.13	32.0%	8,292,284,300.91
21020101	Housing/Rent Allowance	3,803,757,844.30	3,697,957,888.30	644,788,377.76	1,591,771,219.09	43.0%	2,106,186,669.21
21020102	Transport Allowance	833,283,185.04	821,100,282.04	214,758,352.04	442,894,906.17	53.9%	378,205,375.87
21020103	Meal Subsidy	586,910,883.00	581,366,983.00	109,387,459.54	216,184,006.30	37.2%	365,182,976.70
21020104	Utility Allowance	1,673,547,065.00	1,671,270,465.00	137,286,434.71	230,113,491.54	13.8%	1,441,156,973.46
21020105	Entertainment Allowance	91,044,736.12	94,642,336.12	9,225,565.12	27,887,555.04	29.5%	66,754,781.08
21020106	Leave Allowance	847,223,362.11	834,869,720.11	89,045,697.23	99,533,498.29	11.9%	735,336,221.82
21020107	Domestic Staff Allowance	1,100,068,479.42	1,053,138,075.42	100,879,981.27	299,041,531.80	28.4%	754,096,543.62
21020108	Shift Allowance	291,352,086.00	291,064,865.41	29,486,955.39	67,099,589.15	23.1%	223,965,276.26
21020111	Hazard Allowance	962,501,870.84	962,501,870.84	269,051,224.44	386,034,150.58	40.1%	576,467,720.26
21020110	Clinical Allowance	132,226,671.00	133,501,194.59	368,331.00	2,874,942.43	2.2%	130,626,252.16
21020113	Teaching Allowance	166,644,259.00	166,644,259.00	14,046,889.51	32,413,060.79	19.5%	134,231,198.21
21020112	Rural Posting Allowance	279,148,468.00	279,148,468.00	8,258,843.63	18,056,985.79	6.5%	261,091,482.21
21020109	Call Duties Allowance	335,260,743.00	335,260,743.00	52,285,458.60	158,135,406.14	47.2%	177,125,336.86
21020114	Duty Allowance	446,153,449.20	446,153,449.20	130,077,398.00	151,035,678.08	33.9%	295,117,771.12
21020115	News Paper Allowance	2,720,300.00	2,720,300.00	-	-	0.0%	2,720,300.00
21020116	Medical Allowance	79,137,406.00	79,137,406.00	5,292,553.00	5,292,553.00	6.7%	73,844,853.00
21020118	Non-Clnical Allowance	264,878,168.00	264,878,168.00	29,562,372.77	101,227,596.74	38.2%	163,650,571.26
21020119	Research Allowance (Field Work & Other Researches)	7,094,880.00	7,094,880.00	2,091,345.00	2,091,345.00	29.5%	5,003,535.00
21020120	Wardrobe Allowance	27,372,000.00	27,372,000.00	18,935,620.66	18,935,620.66	69.2%	8,436,379.34
21020123	Governing Council Allowance	7,890,000.00	7,890,000.00	388,000.00	388,000.00	4.9%	7,502,000.00
21020124	Specialist Allowance	57,307,537.00	57,307,537.00	5,417,306.38	21,914,120.53	38.2%	35,393,416.47
21020125	Tools/Touch Allowance	6,251,568.00	6,251,568.00	1,911,626.00	1,911,626.00	30.6%	4,339,942.00
21020126	Furniture Allowance	99,167,962.00	99,167,962.00	8,815,673.00	8,815,673.00	8.9%	90,352,289.00
21020127	Uniform/Outfit Allowance	22,328,184.00	22,328,184.00	2,392,238.00	2,392,238.00	10.7%	19,935,946.00
21020128	Journal Allowance	492,000.00	492,000.00	-	-	0.0%	492,000.00
21020129	Accessors of Family and Juvenils Court Allowance	4,320,000.00	4,320,000.00	-	-	0.0%	4,320,000.00
21020130	Magistrate Allowanace	214,653,780.00	214,653,780.00	8,385,290.00	8,385,290.00	3.9%	206,268,490.00
21020131	Presiding Officers and Members of same Court Allowance	24,480,000.00	24,480,000.00	-	-	0.0%	24,480,000.00
210202	SOCIAL CONTRIBUTIONS	2,731,297,421.92	2,731,297,421.92	16,195,657.48	37,313,501.56	1.4%	2,693,983,920.36
21020201	NHIS CONTRIBUTION	2,372,503,470,40	2.372.503.470.40	-	-	0.0%	2.372.503.470.40
21020202	CONTRIBUTORY PENSION	358,793,951.52	358,793,951.52	16,195,657.48	37,313,501.56	10.4%	321,480,449.96
2103	SOCIAL BENEFITS	8,627,680,291.00	13,388,260,590.00	1,991,636,367.45	7,935,435,508.95	59.3%	5,452,825,081.05
210301	SOCIAL BENEFITS	8,627,680,291.00	13,388,260,590.00	1,991,636,367.45	7,935,435,508.95	59.3%	5,452,825,081.05
21030101	GRATUITY	3,401,584,170.00	2,041,960,536.00	-	913,810,911.74	44.8%	1,128,149,624.26
21030102	PENSION	5,057,593,521.00	11,177,797,454.00	1,991,636,367.45	7,021,624,597.21	62.8%	4,156,172,856.79
21030103	DEATH BENEFITS	90,700,600.00	90,700,600.00	-	-	0.0%	90,700,600.00
21030104	CLEARANCE OF GRATUITY ARREARS	5,000,000.00	5,000,000.00	-	-	0.0%	5,000,000.00
21030107	SEVERANCE ALLOWANCE	72,802,000.00	72,802,000.00	-	-	0.0%	72,802,000.00

Code	Economic	2024 Original Budget	2024 Revised Budget	2024 Q3 Performance	2024 Performance Year to Date (Q1-Q3)	% Performance Year to Date against 2024 Revised Budget	Balance (against Revised Budget)
22	OTHER RECURRENT COSTS	43,662,220,334.54	39,503,653,528.54	7,688,902,171.16	17,914,698,768.24		21,588,954,760.30
2202	OVERHEAD COST	23,662,220,334.54	21,300,153,528.54	1,549,746,461.81	6,695,664,761.95		14,604,488,766.59
220201	TRAVEL & TRANSPORT - GENERAL	3,058,956,682.00	3,084,887,715.92	385,505,546.81	665,530,624.37	21.6%	2,419,357,091.55
22020101	LOCAL TRAVEL & TRANSPORT: TRAINING	578,839,782.00	547,308,106.92	192,730,528.00	297,386,350.98	54.3%	249,921,755.94
22020102	LOCAL TRAVEL & TRANSPORT: OTHERS	1,484,994,594.00	1,493,657,303.00	150,632,562.81	261,472,126.46	17.5%	1,232,185,176.54
22020103	INTERNATIONAL TRAVEL & TRANSPORT: TRAINING	565,703,321.00	686,503,321.00	42,142,456.00	64,117,682.00	9.3%	622,385,639.00
22020104	INTERNATIONAL TRAVEL & TRANSPORT: OTHERS	428,698,685.00	356,698,685.00	-	42,554,464.93	11.9%	314,144,220.07
22020105	Hotel Accommodation	720,300.00	720,300.00	-	-	0.0%	720,300.00
220202	UTILITIES - GENERAL	315,846,839.00	296,771,430.00	13,976,800.00	73,959,636.02	24.9%	222,811,793.98
22020201	ELECTRICITY CHARGES	159,623,189.00	161,332,589.00	8,800,000.00	61,474,103.22	38.1%	99,858,485.78
22020202	TELEPHONE CHARGES	11,531,200.00	11,431,200.00	-	1,465,000.00	12.8%	9,966,200.00
22020203	INTERNET ACCESS CHARGES	65,761,365.00	62,525,365.00	2,176,800.00	6,715,232.80	10.7%	55,810,132.20
22020204	SATELLITE BROADCASTING ACCESS CHARGES	15,944,490.00	15,944,490.00	-	168,900.00	1.1%	15,775,590.00
22020205	WATER RATES	11,600,741.00	6,250,741.00	-	-	0.0%	6,250,741.00
22020206	SEWERAGE CHARGES	2,870,000.00	2,800,000.00	-	-	0.0%	2,800,000.00
22020207	LEASED COMMUNICATION LINES(S)	3,057,300.00	3,057,300.00	-	-	0.0%	3,057,300.00
22020208	SOFTWARE CHARGES/ LICENSE RENEWAL	45,458,554.00	33,429,745.00	3,000,000.00	4,136,400.00	12.4%	29,293,345.00
220203	MATERIALS & SUPPLIES - GENERAL	1,367,390,791.00	1,435,371,363.67	51,747,554.90	450,007,812.13	31.4%	985,363,551.54
22020301	OFFICE STATIONERIES / COMPUTER CONSUMABLES	392,594,536.00	455,802,442.00	29,292,370.00	217,221,344.25	47.7%	238,581,097.75
22020302	BOOKS	35,416,700.00	37,916,700.00		12,675,000.00	33.4%	25,241,700.00
22020303 22020304	NEWSPAPERS MAGAZINES & PERIODICALS	15,833,846.00 25,873,500.00	17,433,846.00 25,373,500.00	-	889,579.00 100,000.00	5.1% 0.4%	16,544,267.00 25,273,500.00
22020304	PRINTING OF NON SECURITY DOCUMENTS	25,873,500.00	110,518,972.00	3,102,000.00	37,365,116.75	33.8%	73,153,855.25
22020305	PRINTING OF NON SECURITY DOCUMENTS	89,532,800.00	83,377,666.67	1,133,684.90	9,733,826.75	53.8% 11.7%	73,643,839.92
22020308	DRUGS/LABORATORY/MEDICAL SUPPLIES	105,315,548.00	128,802,329.60	9,334,000.00	93,313,122.38	72.4%	35,489,207.22
22020307	FIELD & CAMPING MATERIALS SUPPLIES	500,000.00	500,000.00	9,334,000.00	55,515,122.56	0.0%	500,000.00
22020308	UNIFORMS & OTHER CLOTHING	60,093,749.00	71,744,049.00	6,000,000.00	18,592,550.00	25.9%	53,151,499.00
22020303	TEACHING AIDS / INSTRUCTION MATERIALS	96,638,640.00	86,138,640.00	2,885,500.00	24,645,273.00	28.6%	61,493,367.00
22020311	FOOD STUFF / CATERING MATERIALS SUPPLIES	431,350,000.00	417,763,218.40	-	35,472,000.00	8.5%	382,291,218.40
220204	MAINTENANCE SERVICES - GENERAL	1,865,292,762.54	2,026,033,673.17	154,535,549.93	581,854,258.70		1,444,179,414.47
22020401	MAINTENANCE OF MOTOR VEHICLE / TRANSPORT EQUIPMENT	453,486,930.34	496,156,992.09	47,764,120.00	199,771,615.75	40.3%	296,385,376.34
22020402	MAINTENANCE OF OFFICE FURNITURE	161,302,303.00	176,339,451.42	6,682,600.00	42,504,447.50	24.1%	133,835,003.92
22020403	MAINTENANCE OF OFFICE BUILDING / RESIDENTIAL QTRS	511,521,385.20	554,198,785.45	64,516,429.93	129,743,583.93	23.4%	424,455,201.52
22020404	MAINTENANCE OF OFFICE / IT EQUIPMENTS	184,427,884.00	228,558,987.22	6,559,500.00	83,856,189.22	36.7%	144,702,798.00
22020405	MAINTENANCE OF PLANTS/GENERATORS	338,027,223.00	347,427,920.00	28,762,900.00	74,876,680.00	21.6%	272,551,240.00
22020406	OTHER MAINTENANCE SERVICES	178,577,037.00	189,401,537.00	250,000.00	50,601,742.30	26.7%	138,799,794.70
22020410	MAINTENANCE OF STREET LIGHTINGS	10,000,000.00	10,000,000.00	-	-	0.0%	10,000,000.00
22020411	MAINTENANCE OF COMMUNICATION EQUIPMENTS	2,950,000.00	2,950,000.00	-	-	0.0%	2,950,000.00
22020413	MINOR ROAD MAINTENANCE	25,000,000.00	21,000,000.00	-	500,000.00	2.4%	20,500,000.00
220205	TRAINING - GENERAL	457,429,408.00	459,599,088.00	114,894,050.00	139,490,298.00	30.4%	320,108,790.00
22020501	LOCAL TRAINING	295,953,718.00	298,123,398.00	32,750,100.00	53,596,200.00	18.0%	244,527,198.00
22020502	INTERNATIONAL TRAINING	161,475,690.00	161,475,690.00	82,143,950.00	85,894,098.00	53.2%	75,581,592.00
220206	OTHER SERVICES - GENERAL	7,004,836,067.00	4,359,106,067.00	364,871,596.00	2,532,372,933.12	58.1%	1,826,733,133.88
22020601	SECURITY SERVICES	709,895,105.00	705,715,105.00	96,441,290.00	388,211,395.00	55.0%	317,503,710.00
22020602	OFFICE RENT	140,520,600.00	138,020,600.00	45,160,000.00	85,432,438.00	61.9%	52,588,162.00
22020604	SECURITY VOTE (INCLUDING OPERATIONS)	6,076,750,000.00	3,425,750,000.00	215,900,306.00	2,013,787,399.75	58.8%	1,411,962,600.25
22020605	CLEANING & FUMIGATION SERVICES	77,670,362.00	89,620,362.00	7,370,000.00	44,941,700.37	50.1%	44,678,661.63
220207	CONSULTING & PROFESSIONAL SERVICES - GENERAL	723,647,471.00	809,903,816.00	44,038,428.00	125,395,337.37	15.5%	684,508,478.63
22020701	FINANCIAL CONSULTING	99,115,010.00	186,971,355.00	3,638,000.00	22,593,058.70	12.1%	164,378,296.30
22020702	INFORMATION TECHNOLOGY CONSULTING	9,492,500.00	9,492,500.00	-	240,000.00	2.5%	9,252,500.00
22020703	LEGAL SERVICES	607,073,461.00	606,473,461.00	40,400,428.00	99,462,228.67	16.4%	507,011,232.33
22020704	ENGINEERING SERVICES	1,000,000.00	750,000.00	-	-	0.0%	750,000.00
22020705	ARCHITECTURAL SERVICES	500,000.00	500,000.00	-	-	0.0%	500,000.00
22020706	SURVEYING SERVICES	2,304,400.00	2,054,400.00	-	800,000.00	38.9%	1,254,400.00
22020708	MEDICAL CONSULTING	4,162,100.00	3,662,100.00	-	2,300,050.00	62.8%	1,362,050.00

22020801 MC 22020802 OT 22020803 PL 22020806 CC 22020901 BA 22020902 INV 22020903 LO 22020903 LO 2202100 MI 22021002 HC 22021003 PU 22021004 ME 22021005 AC 22021006 PO 22021007 SC 22021008 SU 22021009 SP 22021010 ST 22021010 ST 22021010 ST 22021012 DT 22021013 PR 22021014 An	UEL & LUBRICANTS - GENERAL MOTOR VEHICLE FUEL COST			2024 Q3 Performance	2024 Performance Year to Date (Q1-Q3)	% Performance Year to Date against 2024 Revised Budget	Balance (against Revised Budget)
22020802 OT 22020803 PL 22020806 CC 22020906 FII 22020907 IN 22020902 IN 22020903 LO 2202100 MI 22021002 HC 22021002 HC 22021003 PU 22021004 ME 22021005 AC 22021006 PO 22021007 SC 22021008 SU 22021010 ST 22021010 ST 22021010 ST 22021010 ST 22021011 Re 22021013 PR 22021013 PR	10TOR VEHICLE FUEL COST	1,680,062,469.00	2,068,584,143.78	234,881,339.10	500,286,018.38	24.2%	1,568,298,125.40
22020803 PL 22020806 CC 220209 FII 22020901 BA 22020902 INN 22020903 LO 22021001 RE 22021002 HO 22021003 PU 22021004 ME 22021005 AC 22021006 PC 22021008 SU 22021009 SP 22021000 ST 22021010 ST 22021010 ST 22021010 ST 22021010 ST 22021010 ST 22021011 Re 22021013 PR 22021014 An		837,504,295.00	1,105,728,312.78	117,451,924.10	254,389,283.88	23.0%	851,339,028.90
22020806 CC 220209 FII 22020901 BA 22020902 INN 22020903 LO 22021001 RE 22021002 HC 22021003 PU 22021004 ME 22021005 AC 22021005 AC 22021006 PO 22021007 SC 22021008 SU 22021010 ST 22021010 ST 2202101 Re 2202101 R 2202101 ST 2202101 ST 2202101 ST 2202101 ST 2202101 ST 22021013 PR 22021014 An	DTHER TRANSPORT EQUIPMENT FUEL COST	59,914,850.00	63,245,250.00	2,777,800.00	9,306,655.00	14.7%	53,938,595.00
220209 FII 22020901 BA 22020902 INV 22020903 LO 2202100 M1 22021001 RE 22021002 HC 22021003 PU 22021004 ME 22021005 AC 22021006 PO 22021007 SC 22021008 SU 22021009 SP 22021010 ST 22021010 ST 22021010 ST 22021011 Re 22021013 PR 22021014 An	PLANT / GENERATOR FUEL COST	777,642,724.00	894,609,981.00	114,651,615.00	236,572,079.50	26.4%	658,037,901.50
22020901 BA 22020902 INN 220210903 LO 22021001 RE 22021002 HC 22021003 PU 22021003 PU 22021004 ME 22021005 AC 22021006 PC 22021008 SU 22021009 SP 22021010 ST 22021010 ST 22021011 Re 22021013 PR 22021014 An	COOKING GAS/FUEL COST	5,000,600.00	5,000,600.00	-	18,000.00	0.4%	4,982,600.00
22020902 IN: 22020903 LO 220210 M1 22021001 RE 22021002 HC 22021003 PU 22021004 ME 22021005 AC 22021005 AC 22021006 PC 22021007 SC 22021008 SU 22021009 SP 22021010 ST 22021012 DT 22021013 PR 22021014 An	INANCIAL CHARGES - GENERAL	705,523,450.00	462,396,686.00	17,493,330.57	28,261,350.73	6.1%	434,135,335.27
22020903 LO 220210 MI 22021001 RE 22021002 HC 22021003 PU 22021005 AC 22021005 AC 22021006 PO 22021007 SC 22021008 SU 22021009 SP 22021010 ST 22021010 ST 22021010 ST 22021011 Re 22021012 DI 22021013 PR 22021014 An	BANK CHARGES (OTHER THAN INTEREST)	668,428,245.00	430,301,481.00	17,493,330.57	28,261,350.73	6.6%	402,040,130.27
220210 MI 22021001 RE 22021002 HC 22021003 PU 22021004 ME 22021005 AC 22021006 PO 22021007 SC 22021008 SU 22021009 SP 22021010 ST 22021010 ST 22021010 ST 22021011 Re 22021013 PR 22021014 An	NSURANCE PREMIUM	36,095,205.00	31,095,205.00	-	-	0.0%	31,095,205.00
22021001 RE 22021002 HC 22021003 PU 22021004 ME 22021005 AC 22021006 PC 22021007 SC 22021008 SU 22021009 SP 22021010 ST 22021010 ST 22021010 ST 22021011 Re 22021013 PR 22021014 An	OSS ON FOREIGN EXCHANGE	1,000,000.00	1,000,000.00	-	-	0.0%	1,000,000.00
22021002 HC 22021003 PU 22021004 ME 22021005 AC 22021006 PC 22021007 SC 22021008 SU 22021009 SP 22021010 ST 22021010 ST 22021010 ST 22021011 Re 22021012 DT 22021013 PR 22021014 An	AISCELLA NEOUS EXPENSES GENERAL	6,483,234,395.00	6,297,499,545.00	167,802,266.50	1,598,506,493.13	25.4%	4,698,993,051.87
22021003 PU 22021004 ME 22021005 AC 22021006 PO 22021007 SC 22021008 SU 22021009 SP 22021010 ST 22021010 ST 22021010 ST 22021010 ST 22021011 Re 22021012 DI 22021013 PR 22021014 An	REFRESHMENT & MEALS	695,998,016.00	405,075,417.00	7,577,322.40	178,421,703.40	44.0%	226,653,713.60
22021004 ME 22021005 AC 22021006 PC 22021007 SC 22021008 SU 22021009 SP 22021010 ST 22021010 ST 22021010 ST 22021011 Re 22021013 PR 22021014 An	IONORARIUM & SITTING ALLOWANCE	1,203,160,466.00	1,609,460,466.00	32,031,986.00	287,194,146.00	17.8%	1,322,266,320.00
22021005 AC 22021006 PO 22021007 SC 22021008 SU 22021009 SP 22021010 ST 22021010 ST 2202101 Re 2202101 DI 22021013 PR 22021014 An	UBLICITY & ADVERTISEMENTS	464,715,304.00	482,623,798.00	8,533,453.10	146,332,726.10	30.3%	336,291,071.90
22021006 PC 22021007 SC 22021008 SU 22021009 SP 22021010 ST 22021011 Re 22021012 DII 22021013 PR 22021014 An	IEDICAL EXPENSES-LOCAL	189,265,761.00	182,402,561.00	5,595,600.00	27,086,938.76	14.9%	155,315,622.24
22021007 SC 22021008 SU 22021009 SP 22021010 ST 22021011 Re 22021012 DI 22021013 PR 22021014 An	ACCREDITATION EXERCISES	17,720,300.00	5,520,300.00	-	1,241,590.00	22.5%	4,278,710.00
22021008 SU 22021009 SP 22021010 ST 22021011 Re 22021012 DIS 22021013 PR 22021014 An	POSTAGES & COURIER SERVICES	22,849,401.00	21,142,156.00	304,225.00	839,725.00	4.0%	20,302,431.00
22021009 SP 22021010 ST 22021011 Re 22021012 DB 22021013 PR 22021014 An	SOCIAL RESPONSIBILITY AND WELFARE PACKAGES	2,501,353,290.00	2,159,802,690.00	12,238,255.00	452,205,691.45	20.9%	1,707,596,998.55
22021010 ST 22021011 Re 22021012 DIS 22021013 PR 22021014 An	SUBSCRIPTION TO PROFESSIONAL BODIES	9,355,516.00	9,355,516.00	-	-	0.0%	9,355,516.00
22021011 Re 22021012 DIS 22021013 PR 22021014 An	SPORTING ACTIVITIES	697,356,672.00	694,356,672.00	27,175,000.00	354,358,557.42	51.0%	339,998,114.58
22021012 DI 22021013 PR 22021014 An	STATE EMERGENCY INTERVENTION EXPENSES	30,000,000.00	30,000,000.00	10,800,000.00	10,800,000.00	36.0%	19,200,000.00
22021013 PR 22021014 An	Recruitment and Appointment (Service wide)	304,600.00	304,600.00	-	-	0.0%	304,600.00
22021014 An	DISCIPLINE AND APPOINTMENT (SERVICE WIDE)	205,200.00	1,205,200.00	-	-	0.0%	1,205,200.00
	PROMOTION (SERVICE WIDE)	5,854,590.00	7,754,590.00	-	1,321,000.00	17.0%	6,433,590.00
	Annual Budget Defence Expenses & Administration	36,378,321.00	42,429,321.00	4,022,925.00	4,430,465.00	10.4%	37,998,856.00
	Servicom	23,470,782.00	24,820,082.00	236,500.00	236,500.00	1.0%	24,583,582.00
	1EDICAL EXPENSES-INTERNATIONAL	16,600,000.00	2,600,000.00	987,000.00	987,000.00	38.0%	1,613,000.00
	OREIGN SCHOLARSHIP SCHEME	2,000,000.00	1,000,000.00	-	-	0.0%	1,000,000.00
	SPECIAL DAYS/CELEBRATIONS	505,646,176.00	556,646,176.00	9,300,000.00	84,050,450.00	15.1%	472,595,726.00
	Recess Allowance	51,000,000.00	51,000,000.00	49,000,000.00	49,000,000.00	96.1%	2,000,000.00
	Public Relations	10,000,000.00	10,000,000.00	-	-	0.0%	10,000,000.00
	PUBLIC DEBT CHARGES	19,330,000,000.00	17,330,000,000.00	6,073,816,869.21	10,906,298,050.90	62.9%	6,423,701,949.10
	OREIGN INTEREST / DISCOUNT	599,172,402.00	2,099,172,402.00	1,445,522,895.97	2,044,695,297.97	97.4%	54,477,104.03
	OREIGN LOAN REPAYMENT	599,172,402.00	2,099,172,402.00	1,445,522,895.97	2,044,695,297.97	97.4%	54,477,104.03
	DOMESTIC INTEREST / DISCOUNT	14,460,400,900.00	10,960,400,900.00	4,608,541,173.24	7,410,651,630.50	67.6%	3,549,749,269.50
	DOMESTIC LOAN REPAYMENT	13,000,000,000.00	9,500,000,000.00	4,608,541,173.24	7,404,201,630.50	77.9%	2,095,798,369.50
	DOMESTIC INTEREST / DISCOUNT - LONG TERM BORROWINGS	1,460,400,900.00	1,460,400,900.00		6,450,000.00	0.4%	1,453,950,900.00
		703,376,298.00	703,376,298.00	-	-	0.0%	703,376,298.00
	OREIGN PRINCIPAL - SHORT TERM BORROWINGS DOMESTIC PRINCIPAL DOMESTIC PRINCIPAL	703,376,298.00 3,567,050,400.00	703,376,298.00 3,567,050,400.00	- 19,752,800.00	-	0.0% 40.7%	703,376,298.00 2,116,099,277.57
	REPAYMENT OF DOMESTIC ARREARS			19,752,800.00	1,450,951,122.43	40.7% 91.1%	
		1,515,000,000.00	1,515,000,000.00	-	1,380,584,079.31	3.4%	134,415,920.69
	Recurrent debt Transfers-payment	2,052,050,400.00 670,000,000.00	2,052,050,400.00	19,752,800.00 65,338,840.14	70,367,043.12 312,735,955.39	3.4% 35.8%	1,981,683,356.88 560,764,044.61
	RANSFERS-PAYMENT RANSFER TO FUND RECURRENT EXPENDITURE-PAYMENT	670,000,000.00	<i>873,500,000.00</i> 873,500,000.00	65,338,840.14	312,735,955.39	35.8%	
	CONTRACTORS/OTHER MISCELLANEOUS DEBTS	530,000,000.00		21,680,501.60	221,494,512.60	41.8%	560,764,044.61 308,505,487.40
		140,000,000.00	530,000,000.00 343,500,000.00	43,658,338.54		26.6%	252,258,557.21
	Payment for Cost of Collection IGR	475.741.548.393.00	<u>475.571.548.393.00</u>	45,798,252,111.70	91,241,442.79	26.0%	<u>347.424.199.325.69</u>
	TXED ASSETS PURCHASED	<u> </u>	<u>4/5,5/1,548,393.00</u> 51,754,811,386.60	9,310,264,989.17	<u>128,147,349,067.31</u> 10,974,407,025.29	20.9%	<u>347,424,199,323,89</u> 40,780,404,361.31
	IXED ASSETS PORCHASED PURCHASE OF FIXED ASSETS - GENERAL	30,280,789,927.00	51,754,811,386.60	9,310,264,989.17	10,974,407,025.29	21.2%	40,780,404,361.31
	UNUTAGE OF FIALD AGGEIG - GENERAL	5,066,400,000.00	22,774,622,000.00	6,647,442,642.44	6,656,430,142.44	29.2%	16,118,191,857.56
							84,652,387.76
			111 000 000 00				
	PURCHASE OF OFFICE BUILDINGS	111,000,000.00	111,000,000.00	10,000,000.00	26,347,612.24	23.7%	
	PURCHASE OF OFFICE BUILDINGS PURCHASE MOTOR CYCLES/BIKES	111,000,000.00 105,000,600.00	105,000,600.00	10,000,000.00	20,000,000.00	19.0%	85,000,600.00
23010106 PU 23010107 PU	PURCHASE OF OFFICE BUILDINGS	111,000,000.00					

Code	Economic	2024 Original Budget	2024 Revised Budget	2024 Q3 Performance	2024 Performance Year to Date (Q1-Q3)	% Performance Year to Date against 2024 Revised Budget	Balance (against Revised Budget)
220208	FUEL & LUBRICANTS - GENERAL	1,680,062,469.00	2,068,584,143.78	234,881,339.10	500,286,018.38	24.2%	1,568,298,125.40
23010108	PURCHASE OF BUSES	3,011,804,906.00	1,965,225,984.00	-	-	0.0%	1,965,225,984.00
23010112	PURCHASE OF OFFICE FURNITURE AND FITTINGS	2,578,242,741.00	3,286,665,230.70	58,330,845.00	137,617,899.00	4.2%	3,149,047,331.70
23010113	PURCHASE OF COMPUTERS	179,565,172.00	195,065,172.00	-	3,616,000.00	1.9%	191,449,172.00
23010114	PURCHASE OF COMPUTER PRINTERS	39,500,000.00	18,000,000.00	-	-	0.0%	18,000,000.00
23010115	PURCHASE OF PHOTOCOPYING MACHINES	305,141,351.00	396,591,351.00	2,950,000.00	8,210,000.00	2.1%	388,381,351.00
23010117	PURCHASE OF SHREDDING MACHINES	400,000.00	400,000.00	-	-	0.0%	400,000.00
23010119	PURCHASE OF POWER GENERATING SET	874,065,860.00	1,248,514,654.00	88,482,800.00	156,361,294.00	12.5%	1,092,153,360.00
23010120	PURCHASE OFCANTEEN / KITCHEN EQUIPMENT	42,000,000.00	42,000,000.00	-	-	0.0%	42,000,000.00
23010121	PURCHASE OF RESIDENTIAL FURNITURE	3,037,503.00	3,037,503.00	-	-	0.0%	3,037,503.00
23010122	PURCHASE OF HEALTH / MEDICAL EQUIPMENT	2,905,203,518.00	6,827,761,989.00	476,927,930.98	796,134,554.48	11.7%	6,031,627,434.52
23010123	PURCHASE OF FIRE FIGHTING EQUIPMENT	74,760,000.00	134,746,200.00	-	40,039,360.00	29.7%	94,706,840.00
23010124	PURCHASE OF TEACHING / LEARNING AID EQUIPMENT	191,062,775.00	361,062,775.00	-	27,846,307.38	7.7%	333,216,467.62
23010125	PURCHASE OF LIBRARY BOOKS & EQUIPMENT	103,000,000.00	103,000,000.00	9,136,000.00	11,095,000.00	10.8%	91,905,000.00
23010126	PURCHASE OF SPORTING / GAMING EQUIPMENT	120,862,497.00	85,862,497.00	-	-	0.0%	85,862,497.00
23010127	PURCHASE OF AGRICULTURAL EQUIPMENT	1,328,039,100.00	1,234,039,100.00	44,990,811.81	170,889,896.81	13.8%	1,063,149,203.19
23010128	PURCHASE OF SECURITY EQUIPMENT	404,000,000.00	402,000,000.00	-	-	0.0%	402,000,000.00
23010129	PURCHASE OF INDUSTRIAL EQUIPMENT	1,391,106,500.00	1,246,231,506.00	82,032,000.00	134,062,000.00	10.8%	1,112,169,506.00
23010130	PURCHASE OF RECREATIONAL FACILITIES	2,077,242.00	2,077,242.00	-	-	0.0%	2,077,242.00
23010132	Purch. & Installation of Secuirty Equp.(CCTV and Intercom)	90,350,000.00	1,587,650,000.00	973,000.00	43,614,500.00	2.7%	1,544,035,500.00
23010139	PURCHASE OF INFORMATION & COMMUNICATION EQUIPMENTS	1,753,433,125.00	1,764,247,094.90	33,086,458.94	73,086,458.94	4.1%	1,691,160,635.96
2302	CONSTRUCTION / PROVISION	261,205,052,438.27	196,375,300,233.56	22,791,307,106.31	83,639,320,490.62	42.6%	112,735,979,742.94
230201	CONSTRUCTION / PROVISION OF FIXED ASSETS - GENERAL	261,205,052,438.27	196,375,300,233.56	22,791,307,106.31	83,639,320,490.62	42.6%	112,735,979,742.94
23020101	CONSTRUCTION / PROVISION OF OFFICE BUILDINGS	32,496,326,206.00	9,082,955,609.29	55,014,000.00	2,424,112,582.29	26.7%	6,658,843,027.00
23020102	CONSTRUCTION / PROVISION OF RESIDENTIAL BUILDINGS	350,837,503.00	292,337,503.00	-	-	0.0%	292,337,503.00
23020103	CONSTRUCTION / PROVISION OF ELECTRICITY	5,652,461,311.00	5,198,586,964.00	500,308,650.00	840,163,057.08	16.2%	4,358,423,906.92
23020104	CONSTRUCTION / PROVISION OF HOUSING	310,500,600.00	296,500,600.00	-	56,180,300.00	18.9%	240,320,300.00
23020105	CONSTRUCTION / PROVISION OF WATER FACILITIES	156,504,794.00	3,035,504,794.00	-	14,073,000.00	0.5%	3,021,431,794.00
23020106	CONSTRUCTION / PROVISION OF HOSPITALS / HEALTH CENTRES	69,071,042,509.00	33,252,250,260.00	-	1,060,000,000.00	3.2%	32,192,250,260.00
23020107	CONSTRUCTION / PROVISION OF PUBLIC SCHOOLS	5,168,615,500.00	5,393,615,500.00	-	2,602,737,312.90	48.3%	2,790,878,187.10
23020111	CONSTRUCTION / PROVISION OF LIBRARIES	137,500,000.00	137,500,000.00	-	-	0.0%	137,500,000.00
23020112	CONSTRUCTION / PROVISION OF SPORTING FACILITIES	5,880,000,000.00	2,380,000,000.00	117,699,000.00	153,858,450.00	6.5%	2,226,141,550.00
23020113	CONSTRUCTION / PROVISION OF AGRICULTURAL FACILITIES	25,201,300,600.00	5,295,300,600.00	-	102,283,582.31	1.9%	5,193,017,017.69
23020114	CONSTRUCTION / PROVISION OF ROADS	75,510,828,146.27	113,045,752,146.27	21,942,038,206.31	68,517,133,231.20	60.6%	44,528,618,915.07
23020118	CONSTRUCTION / PROVISION OF INFRASTRUCTURE	10,920,086,677.00	10,086,272,848.00	127,830,000.00	5,390,609,559.84	53.4%	4,695,663,288.16
23020119	CONSTRUCTION / PROVISION OF RECREATIONAL FACILITIES	10,422,116,806.00	1,402,116,806.00	-	-	0.0%	1,402,116,806.00
23020122	CONSTRUCTION OF BOUNDARY PILLARS/ RIGHT OF WAYS	150,000,000.00	150,000,000.00	6,250,000.00	6,250,000.00	4.2%	143,750,000.00
23020124	CONSTRUCTION OF MARKETS/PARKS	1,443,199,400.00	797,809,000.00	-	15,000,000.00	1.9%	782,809,000.00
23020127	CONSTRUCTION OF ICT INFRASTRUCTURES	18,333,732,386.00	6,528,797,603.00	42,167,250.00	2,456,919,415.00	37.6%	4,071,878,188.00
2303	REHABILITATION / REPAIRS	117,517,463,034.73	145,384,276,442.73	10,151,708,699.14	25,268,153,649.15	17.4%	120,116,122,793.58
230301	REHABILITATION / REPAIRS OF FIXED ASSETS - GENERAL	117,517,463,034.73	145,384,276,442.73	10,151,708,699.14	25,268,153,649.15	17.4%	120,116,122,793.58
23030101	REHABILITATION / REPAIRS OF RESIDENTIAL BUILDING	828,615,500.00	609,414,700.00	-	-	0.0%	609,414,700.00
23030102	REHABILITATION / REPAIRS - ELECTRICITY	10,000,000.00	10,000,000.00	-	7,917,500.00	79.2%	2,082,500.00
23030103	REHABILITATION / REPAIRS - HOUSING	90,000,000.00	320,000,000.00	-	-	0.0%	320,000,000.00
23030104	REHABILITATION / REPAIRS - WATER FACILITIES	1,048,948,753.00	2,474,000,000.00	8,640,000.00	12,268,400.00	0.5%	2,461,731,600.00
23030105	REHABILITATION / REPAIRS - HOSPITAL / HEALTH CENTRES	894,920,600.00	20,383,091,840.00	47,682,450.00	317,587,388.50	1.6%	20,065,504,451.50
23030106	REHABILITATION / REPAIRS - PUBLIC SCHOOLS	67,415,401,200.00	67,225,401,200.00	299,811,949.66	4,257,072,609.17	6.3%	62,968,328,590.83
23030110	REHABILITATION / REPAIRS - LIBRARIES	29,125,006.00	29,125,006.00	-	-	0.0%	29,125,006.00
23030111	REHABILITATION / REPAIRS - SPORTING FACILITIES	2,000,000,000.00	500,000,000.00	13,900,000.00	64,925,000.00	13.0%	435,075,000.00
23030112	REHABILITATION / REPAIRS - AGRICICULTURAL FACILITIES	812,500,000.00	812,500,000.00	-	-	0.0%	812,500,000.00
23030113	REHABILITATION / REPAIRS - ROADS	28,143,761,796.73	43,593,761,796.73	9,702,878,680.88	20,156,885,497.88	46.2%	23,436,876,298.85
23030121	REHABILITATION / REPAIRS OF OFFICE BUILDINGS	14,782,147,679.00	9,132,686,100.00	78,795,618.60	451,497,253.60	4.9%	8,681,188,846.40
23030122	REHABILITATION/REPAIRS OF BOUNDARIES	35,000,000.00	42,253,300.00	-	-	0.0%	42,253,300.00
23030123	REHABILITATION/REPAIRS- TRAFFIC /STREET LIGHTS	210,000,000.00	20,000,000.00	-	-	0.0%	20,000,000.00
23030124	REHABILITATION/REPAIRS- MARKETS/PARKS	1,186,042,500.00	186,042,500.00	-	-	0.0%	186,042,500.00
23030127	REHABILITATION/REPAIRS- ICT INFRASTRUCTURES	31,000,000.00	46,000,000.00	-	-	0.0%	46,000,000.00

Code	Economic	2024 Original Budget	2024 Revised Budget	2024 Q3 Performance	2024 Performance Year to Date (Q1-Q3)	% Performance Year to Date against 2024 Revised Budget	Balance (against Revised Budget)
2304	PRESERVATION OF THE ENVIRONMENT	3,577,480,100.00	4,445,406,890.30	608,121,928.00	1,148,592,897.40	25.8%	3,296,813,992.90
230401	PRESERVATION OF THE ENVIRONMENT - GENERAL	3,577,480,100.00	4,445,406,890.30	608,121,928.00	1,148,592,897.40	25.8%	3,296,813,992.90
23040101	TREE PLANTING	1,192,000,000.00	612,000,000.00	-	15,000,000.00	2.5%	597,000,000.00
23040102	EROSION & FLOOD CONTROL	2,339,120,000.00	3,792,046,790.30	608,121,928.00	1,133,592,897.40	29.9%	2,658,453,892.90
23040104	INDUSTRIAL POLLUTION PREVENTION & CONTROL	6,360,100.00	1,360,100.00	-	-	0.0%	1,360,100.00
23040105	WATER POLLUTION PREVENTION & CONTROL	40,000,000.00	40,000,000.00	-	-	0.0%	40,000,000.00
2305	OTHER CAPITAL PROJECTS	63,160,762,893.00	77,611,753,439.81	2,936,849,389.08	7,116,875,004.85	<i>9.2%</i>	70,494,878,434.96
230501	A CQUISITION OF NON TANGIBLE ASSETS	63,160,762,893.00	77,611,753,439.81	2,936,849,389.08	7,116,875,004.85	9.2%	70,494,878,434.96
23050101	RESEARCH AND DEVELOPMENT	6,983,384,889.00	7,243,082,492.00	390,422,313.71	656,950,329.41	9.1%	6,586,132,162.59
23050102	COMPUTER SOFTWARE ACQUISITION	247,450,500.00	1,186,450,500.00	350,000.00	8,835,017.00	0.7%	1,177,615,483.00
23050103	MONITORING AND EVALUATION	7,938,008,100.00	14,272,473,100.00	99,136,664.00	112,109,564.00	0.8%	14,160,363,536.00
23050104	ANNIVERSARIES/CELEBRATIONS	1,183,125,006.00	1,213,125,006.00	93,281,800.00	106,851,000.00	8.8%	1,106,274,006.00
23050106	5% Geometric Power Aba LTD Investment Sybsgiption Shares	1,000,000,000.00	1,000,000,000.00	-	-	0.0%	1,000,000,000.00
23050108	SPECIAL INTERVENTION/CAPACITY BUILDING PROGRAMME	25,806,300,970.00	23,064,926,623.00	229,064,000.00	3,229,064,000.00	14.0%	19,835,862,623.00
23050109	e-Learning	10,000,000.00	10,000,000.00	-	-	0.0%	10,000,000.00
23050110	Value Orientation/Sensistization	1,509,842,503.00	1,711,842,503.00	116,905,250.00	162,990,250.00	9.5%	1,548,852,253.00
23050111	Publications/Publicity	1,196,280,000.00	1,556,524,783.00	4,709,061.19	379,688,061.19	24.4%	1,176,836,721.81
23050112	Social Responsibility and Welfare Activities	9,707,511,068.00	15,210,447,458.10	2,002,980,300.18	2,460,386,783.25	16.2%	12,750,060,674.85
23050113	Contingency Reserve	7,578,859,857.00	11,142,880,974.71	-	-	0.0%	11,142,880,974.71

2.F Expenditure by Function

Table 10: Total Expenditure by Function

Abia State Government Budget Performance Report 2024 Q3 - Total Expenditure by Functional Classification

Code	Function	2024 Original Budget	2024 Revised Budget	2024 Q3 Performance	2024 Performance Year to Date (Q1-Q3)	% Performance Year to Date against 2024 Revised Budget	Balance (against Revised Budget)
	<u>Total Expenditure</u>	567,240,095,972.00	567,240,095,972.00	63,037,755,619.53	171,815,050,728.19	<u>30.3%</u>	395,425,045,243.81
701	GENERAL PUBLIC SERVICES	87,646,925,613.62	77,541,450,803.33	11,704,878,426.67	24,455,935,445.95	31.5%	53,085,515,357.38
7011	EXECUTIVE AND LEGISLATIVE ORGANS, FINANCIAL AND FISCAL AFFAIRS, EXTERNAL AFFA	37,532,450,627.87	29,002,723,374.87	3,263,048,946.73	9,698,936,168.35	33.4%	19,303,787,206.52
70111	EXECUTIVE AND LEGISLATIVE ORGANS	27,245,578,054.89	21,888,944,201.89	2,680,453,913.17	8,360,243,138.84	38.2%	13,528,701,063.05
70112	FINANCIAL AND FISCAL AFFAIRS	10,286,872,572.98	7,113,779,172.98	582,595,033.56	1,338,693,029.51	18.8%	5,775,086,143.47
7013	GENERAL SERVICES	30,114,474,985.75	30,538,727,428.46	2,302,673,770.59	3,537,965,271.31	11.6%	27,000,762,157.15
70131	GENERAL PERSONNEL SERVICES	2,889,921,583.91	3,149,166,148.91	172,730,226.92	478,820,582.47	15.2%	2,670,345,566.44
70132	OVERALL PLANNING AND STATISTICAL SERVICES	14,671,685,055.00	20,465,858,198.71	1,834,481,974.00	2,098,556,086.44	10.3%	18,367,302,112.27
70133	OTHER GENERAL SERVICES	12,552,868,346.84	6,923,703,080.84	295,461,569.67	960,588,602.40	13.9%	5,963,114,478.44
7017	PUBLIC DEBT TRANSACTIONS	20,000,000,000.00	18,000,000,000.00	6,139,155,709.35	11,219,034,006.29	62.3%	6,780,965,993.71
70171	PUBLIC DEBT TRANSACTIONS	20,000,000,000.00	18,000,000,000.00	6,139,155,709.35	11,219,034,006.29	62.3%	6,780,965,993.71
703	PUBLIC ORDER AND SAFETY	16,407,099,639.08	14,195,637,029.08	1,525,173,783.04	5,606,231,740.64	39.5%	8,589,405,288.44
7031	POLICE SERVICES	1,595,918,779.00	1,782,856,169.00	67,952,336.00	332,947,702.20	18.7%	1,449,908,466.80
70311	POLICE SERVICES	1,595,918,779.00	1,782,856,169.00	67,952,336.00	332,947,702.20	18.7%	1,449,908,466.80
7032	FIRE PROTECTION SERVICES	232,596,851.00	282,596,851.00	17,606,123.80	54,676,446.80	19.3%	227,920,404.20
70321	FIRE PROTECTION SERVICES	232,596,851.00	282,596,851.00	17,606,123.80	54,676,446.80	19.3%	227,920,404.20
7033	LAW COURTS	14,578,584,009.08	12,130,184,009.08	1,439,615,323.24	5,218,607,591.64	43.0%	6,911,576,417.44
70331	LAW COURTS	14,578,584,009.08	12,130,184,009.08	1,439,615,323.24	5,218,607,591.64	43.0%	6,911,576,417.44
704	ECONOMIC AFFAIRS	154,732,199,059.09	190,230,402,786.09	33,161,328,209.96	96,540,750,951.98	50.7%	93,689,651,834.11
7041	GENERAL ECONOMIC, COMMERCIAL, AND LABOUR AFFAIRS	5,621,136,228.84	4,708,079,928.84	143,282,933.90	365,886,996.59	7.8%	4,342,192,932.25
70411	GENERAL ECONOMIC AND COMMERCIALAFFAIRS	5,621,136,228.84	4,708,079,928.84	143,282,933.90	365,886,996.59	7.8%	4,342,192,932.25
7042	A GRICULTURE, FORESTRY, FISHING, A ND HUNTING	28,913,906,065.40	8,928,906,065.40	336,951,718.09	1,026,713,591.12	11.5%	7,902,192,474.28
70421	AGRICULTURE	28,913,906,065.40	8,928,906,065.40	336,951,718.09	1,026,713,591.12	11.5%	7,902,192,474.28
7043	FUEL AND ENERGY	6,314,015,753.00	6,218,841,406.00	718,346,335.81	1,172,076,749.80	18.8%	5,046,764,656.20
70435	ELECTRICITY	6,314,015,753.00	6,218,841,406.00	718,346,335.81	1,172,076,749.80	18.8%	5,046,764,656.20
7044	MINING, MANUFACTURING, AND CONSTRUCTION	100,555,676,040.45	161,644,676,040.45	31,798,680,854.67	88,995,598,561.36	55.1%	72,649,077,479.09
70441	MINING OF MINERAL RESOURCES OTHER THAN MINERAL FUELS	843,950,744.20	873,950,744.20	83,330,101.16	157,404,909.76	18.0%	716,545,834.44
70443	CONSTRUCTION	99,711,725,296.25	160,770,725,296.25	31,715,350,753.51	88,838,193,651.60	55.3%	71,932,531,644.65
7045	TRANSPORT	12,144,391,822.40	7,512,826,196.40	134,106,464.76	4,890,365,818.67	65.1%	2,622,460,377.73
70451	ROAD TRANSPORT	12,144,391,822.40	7,512,826,196.40	134,106,464.76	4,890,365,818.67	65.1%	2,622,460,377.73
7047	OTHER INDUSTRIES	1,183,073,149.00	1,217,073,149.00	29,959,902.73	90,109,234.44	7.4%	1,126,963,914.56
70473	TOURISM	115,074,292.00	115,074,292.00	2,739,437.00	7,498,151.00	6.5%	107,576,141.00
70474	MULTIPURPOSE DEVELOPMENT PROJECTS	1,067,998,857.00	1,101,998,857.00	27,220,465.73	82,611,083.44	7.5%	1,019,387,773.56
705	ENVIRONMENTAL PROTECTION	4,271,920,653.00	6,464,291,526.30	981,978,241.78	1,849,378,341.94	28.6%	4,614,913,184.36
7051	WASTE MANAGEMENT	1,196,375,644.00	2,389,820,154.30	595,469,053.55	1,250,586,504.97	52.3%	1,139,233,649.33
70511	WASTE MANAGEMENT	1,196,375,644.00	2,389,820,154.30	595,469,053.55	1,250,586,504.97	52.3%	1,139,233,649.33
7054	PROTECTION OF BIODIVERSITYAND LANDSCAPE	163,496,809.00	163,496,809.00	4,754,646.00	10,874,031.00	6.7%	152,622,778.00
70541	PROTECTION OF BIODIVERSITY AND LANDSCAPE	163,496,809.00	163,496,809.00	4,754,646.00	10,874,031.00	6.7%	152,622,778.00
7056	ENVIRONMENTAL PROTECTION N.E.C.	2,912,048,200.00	3,910,974,563.00	381,754,542.23	587,917,805.97	15.0%	3,323,056,757.03
70561	ENVIRONMENTAL PROTECTION N.E.C.	2,912,048,200.00	3,910,974,563.00	381,754,542.23	587,917,805.97	15.0%	3,323,056,757.03
706	HOUSING A ND COMMUNITY A MMENITIES	57,825,544,867.16	55,374,347,223.45	7,196,114,878.99	11,028,953,409.51	19.9%	44,345,393,813.94
7061	HOUSING DEVELOPMENT	50,359,091,486.22	45,232,722,105.51	7,053,741,974.41	10,069,888,737.11	22.3%	35,162,833,368.40
70611	HOUSING DEVELOPMENT	50,359,091,486.22	45,232,722,105.51	7,053,741,974.41	10,069,888,737.11	22.3%	35,162,833,368.40
7062	COMMUNITY DEVELOPMENT	5,859,612,461.34	8,724,784,198.34	100,788,088.32	865,670,951.15	9.9%	7,859,113,247.19
70621	COMMUNITY DEVELOPMENT	5,859,612,461.34	8,724,784,198.34	100,788,088.32	865,670,951.15	9.9%	7,859,113,247.19
7063	WATER SUPPLY	1,606,840,919.60	1,416,840,919.60	41,584,816.26	93,393,721.25	6.6%	1,323,447,198.35
70631	WATER SUPPLY	1,606,840,919.60	1,416,840,919.60	41,584,816.26	93,393,721.25	6.6%	1,323,447,198.35

Code	Function	2024 Original Budget	2024 Revised Budget	2024 Q3 Performance	2024 Performance Year to Date (Q1-Q3)	% Performance Year to Date against 2024 Revised Budget	Balance (against Revised Budget)
707	HEALTH	81,302,404,021.63	71,604,449,504.63	1,640,729,442.77	4,943,593,449.39	6.9%	66,660,856,055.24
7072	OUTPATIENT SERVICES	694,716,998.00	631,921,998.00	8,728,500.00	32,090,991.56	5.1%	599,831,006.44
70721	GENERAL MEDICAL SERVICES	60,810,000.00	60,810,000.00	-	500,000.00	0.8%	60,310,000.00
70722	SPECIALIZED MEDICAL SERVICES	633,906,998.00	571,111,998.00	8,728,500.00	31,590,991.56	5.5%	539,521,006.44
7073	HOSPITAL SERVICES	2,266,492,998.00	2,266,492,998.00	313,386,502.42	752,177,857.93	33.2%	1,514,315,140.07
70731	GENERAL HOSPITAL SERVICES	2,066,977,298.00	2,066,977,298.00	270,005,374.04	640,991,625.84	31.0%	1,425,985,672.16
70732	SPECIALIZED HOSPITAL SERVICES	199,515,700.00	199,515,700.00	43,381,128.38	111,186,232.09	55.7%	88,329,467.91
7074	PUBLIC HEALTH SERVICES	3,358,331,544.63	3,968,172,027.63	195,327,857.00	249,238,126.00	6.3%	3,718,933,901.63
70741	PUBLIC HEALTH SERVICES	3,358,331,544.63	3,968,172,027.63	195,327,857.00	249,238,126.00	6.3%	3,718,933,901.63
7076	HEALTH N.E.C.	74,982,862,481.00	64,737,862,481.00	1,123,286,583.35	3,910,086,473.90	6.0%	60,827,776,007.10
70761	HEALTH N.E.C.	74,982,862,481.00	64,737,862,481.00	1,123,286,583.35	3,910,086,473.90	6.0%	60,827,776,007.10
708	RECREATION, CULTURE AND RELIGION	30,965,208,261.30	12,468,696,147.30	957,173,426.19	2,811,977,153.30	22.6%	9,656,718,994.00
7081	RECREATIONAL AND SPORTING SERVICES	17,753,342,409.00	8,398,474,153.00	645,228,674.17	2,086,845,902.78	24.8%	6,311,628,250.22
70811	RECREATIONAL AND SPORTING SERVICES	17,753,342,409.00	8,398,474,153.00	645,228,674.17	2,086,845,902.78	24.8%	6,311,628,250.22
7082	CULTURAL SERVICES	53,490,915.00	43,365,909.00	-	-	0.0%	43,365,909.00
70821	CULTURAL SERVICES	53,490,915.00	43,365,909.00	-	-	0.0%	43,365,909.00
7083	BROA DCA STING A ND PUBLISHING SERVICES	12,928,714,937.30	3,807,196,085.30	311,544,752.02	724,731,250.52	19.0%	3,082,464,834.78
70831	BROADCASTING AND PUBLISHING SERVICES	12,928,714,937.30	3,807,196,085.30	311,544,752.02	724,731,250.52	19.0%	3,082,464,834.78
7084	RELIGIOUS AND OTHER COMMUNITY SERVICES	177,000,000.00	177,000,000.00	400,000.00	400,000.00	0.2%	176,600,000.00
70841	RELIGIOUS AND OTHER COMMUNITY SERVICES	177,000,000.00	177,000,000.00	400,000.00	400,000.00	0.2%	176,600,000.00
7086	RECREATION, CULTURE AND RELIGION N.E.C.	52,660,000.00	42,660,000.00	-	-	0.0%	42,660,000.00
70861	RECREATION, CULTURE AND RELIGION N.E.C.	52,660,000.00	42,660,000.00	-	-	0.0%	42,660,000.00
709	EDUCATION	117,563,654,543.60	116,807,702,632.60	3,453,294,264.57	15,752,167,772.39	13.5%	101,055,534,860.21
7091	PRE-PRIMARY AND PRIMARY EDUCATION	9,395,398,456.00	8,940,146,545.00	5,000,000.00	3,360,389,006.48	37.6%	5,579,757,538.52
70912	PRIMARY EDUCATION	9,395,398,456.00	8,940,146,545.00	5,000,000.00	3,360,389,006.48	37.6%	5,579,757,538.52
7092	SECONDARY EDUCATION	3,820,401,792.00	3,820,401,792.00	699,378,256.51	1,521,273,607.45	39.8%	2,299,128,184.55
70922	UPPER-SECONDARY EDUCATION	3,820,401,792.00	3,820,401,792.00	699,378,256.51	1,521,273,607.45	39.8%	2,299,128,184.55
7094	TERTIARY EDUCATION	15,089,878,227.00	14,774,178,227.00	2,009,592,010.75	3,087,576,920.97	20.9%	11,686,601,306.03
70941	FIRST STAGE OF TERTIARY EDUCATION	7,827,233,562.00	7,511,533,562.00	969,903,109.37	1,921,603,290.26	25.6%	5,589,930,271.74
70942	SECOND STAGE OF TERTIARY EDUCATION	7,262,644,665.00	7,262,644,665.00	1,039,688,901.38	1,165,973,630.71	16.1%	6,096,671,034.29
7095	EDUCATION NOT DEFINABLE BY LEVEL	56,593,395.00	56,593,395.00	-	10,099,800.00	17.8%	46,493,595.00
70951	EDUCATION NOT DEFINABLE BY LEVEL	56,593,395.00	56,593,395.00	-	10,099,800.00	17.8%	46,493,595.00
7097	R & D EDUCATION	201,632,255.20	201,632,255.20	23,745,858.00	65,775,224.00	32.6%	135,857,031.20
70971	R & D EDUCATION	201,632,255.20	201,632,255.20	23,745,858.00	65,775,224.00	32.6%	135,857,031.20
7098	EDUCATION N.E.C.	88,999,750,418.40	89,014,750,418.40	715,578,139.31	7,707,053,213.49	8.7%	81,307,697,204.91
70981	EDUCATION N.E.C	88,999,750,418.40	89,014,750,418.40	715,578,139.31	7,707,053,213.49	8.7%	81,307,697,204.91
710	SOCIAL PROTECTION	16,525,139,313.52	22,553,118,319.22	2,417,084,945.56	8,826,062,463.09	39.1%	13,727,055,856.13
7102	OLD AGE	9,183,323,421.52	13,943,903,720.52	2,008,332,024.93	7,961,939,992.51	57.1%	5,981,963,728.01
71021	OLD AGE	9,183,323,421.52	13,943,903,720.52	2,008,332,024.93	7,961,939,992.51	57.1%	5,981,963,728.01
7103	SURVIVORS	90,700,600.00	90,700,600.00	-	-	0.0%	90,700,600.00
71031	SURVIVORS	90,700,600.00	90,700,600.00	-	-	0.0%	90,700,600.00
7104	FAMILY AND CHILDREN	6,042,551,786.00	7,161,551,786.00	407,054,920.63	846,194,470.58	11.8%	6,315,357,315.42
71041	FAMILY AND CHILDREN	6,042,551,786.00	7,161,551,786.00	407,054,920.63	846,194,470.58	11.8%	6,315,357,315.42
7105	UNEMPLOYMENT	250,208,319.00	277,609,808.70	698,000.00	698,000.00	0.3%	276,911,808.70
71051	UNEMPLOYMENT	250,208,319.00	277,609,808.70	698,000.00	698,000.00	0.3%	276,911,808.70
7109	SOCIAL PROTECTION N.E.C.	958,355,187.00	1,079,352,404.00	1,000,000.00	17,230,000.00	1.6%	1,062,122,404.00
71091	SOCIAL PROTECTION N.E.C.	958,355,187.00	1,079,352,404.00	1,000,000.00	17,230,000.00	1.6%	1,062,122,404.00

Table 11: Personnel Expenditure by Function

Abia State Government Budget Performance Report 2024 Q3 - Personnel Expenditure by Functional Classification

Code	Function	2024 Original Budget	2024 Revised Budget	2024 Q3 Performance	2024 Performance Year to Date (Q1-Q3)	% Performance Year to Date against 2024 Revised Budget	Balance (against Revised Budget)
	Total Personnel Expenditure	47,836,327,244.46	52,164,894,050.46	9,550,601,336.67	25,753,002,892.64		26,411,891,157.82
701	GENERAL PUBLIC SERVICES	6,304,894,817.62	6,064,894,817.62	889,751,296.02	2,644,393,633.07	43.6%	3,420,501,184.55
7011	EXECUTIVE AND LEGISLATIVE ORGANS, FINANCIAL AND FISCAL AFFAIRS, EXTERNAL AFFAI	2,840,104,415.87	2,800,104,415.87	509,556,567.73	1,703,828,314.81	60.8%	1,096,276,101.06
70111	EXECUTIVE AND LEGISLATIVE ORGANS	1,788,015,714.89	1,748,015,714.89	271,403,195.84	1,018,749,497.19	58.3%	729,266,217.70
70112	FINANCIAL AND FISCAL AFFAIRS	1,052,088,700.98	1,052,088,700.98	238,153,371.89	685,078,817.62	65.1%	367,009,883.36
7013	GENERAL SERVICES	3,464,790,401.75	3,264,790,401.75	380,194,728.29	940,565,318.26	28.8%	2,324,225,083.49
70131	GENERAL PERSONNEL SERVICES	1,968,366,538.91	1,968,366,538.91	156,412,026.92	400,738,222.97	20.4%	1,567,628,315.94
70132	OVERALL PLANNING AND STATISTICAL SERVICES	447,071,680.00	447,071,680.00	99,793,963.70	227,292,444.39	50.8%	219,779,235.61
70133	OTHER GENERAL SERVICES	1,049,352,182.84	849,352,182.84	123,988,737.67	312,534,650.90	36.8%	536,817,531.94
703	PUBLIC ORDER AND SAFETY	5,033,516,844.08	4,963,516,844.08	1,233,315,636.04	2,811,861,252.64	56.7%	2,151,655,591.44
7031	POLICE SERVICES	16,357,079.00	16,357,079.00	4,134,546.00	11,616,912.20	71.0%	4,740,166.80
70311	POLICE SERVICES	16,357,079.00	16,357,079.00	4,134,546.00	11,616,912.20	71.0%	4,740,166.80
7032	FIRE PROTECTION SERVICES	99,566,851.00	99,566,851.00	14,489,903.80	35,287,111.80	35.4%	64,279,739.20
70321	FIRE PROTECTION SERVICES	99,566,851.00	99,566,851.00	14,489,903.80	35,287,111.80	35.4%	64,279,739.20
7033	LAW COURTS	4,917,592,914.08	4,847,592,914.08	1,214,691,186.24	2,764,957,228.64	57.0%	2,082,635,685.44
70331	LAW COURTS	4,917,592,914.08	4,847,592,914.08	1,214,691,186.24	2,764,957,228.64	57.0%	2,082,635,685.44
704	ECONOMIC AFFAIRS	3,477,611,479.89	3,627,298,153.89	712,556,835.96	1,771,666,570.83	48.8%	1,855,631,583.06
7041	GENERAL ECONOMIC, COMMERCIAL, AND LABOUR AFFAIRS	718,608,428.84	698,608,428.84	130,986,733.90	325,237,272.18	46.6%	373,371,156.66
70411	GENERAL ECONOMIC AND COMMERCIALAFFAIRS	718,608,428.84	698,608,428.84	130,986,733.90	325,237,272.18	46.6%	373,371,156.66
7042	A GRICULTURE, FORESTRY, FISHING, A ND HUNTING	1,280,512,325.40	1,280,512,325.40	291,960,906.28	750,753,240.00	58.6%	529,759,085.40
70421	AGRICULTURE	1,280,512,325.40	1,280,512,325.40	291,960,906.28	750,753,240.00	58.6%	529,759,085.40
7043	FUEL AND ENERGY	105,504,442.00	256,704,442.00	53,947,385.81	125,907,222.72	49.0%	130,797,219.28
70435	ELECTRICITY	105,504,442.00	256,704,442.00	53,947,385.81	125,907,222.72	49.0%	130,797,219.28
7044	MINING, MANUFACTURING, AND CONSTRUCTION	387,970,568.25	387,970,568.25	91,593,342.48	215,917,275.28	55.7%	172,053,292.97
70441	MINING OF MINERAL RESOURCES OTHER THAN MINERAL FUELS	126,072,273.20	126,072,273.20	31,459,176.16	72,681,284.76	57.7%	53,390,988.44
70443	CONSTRUCTION	261,898,295.05	261,898,295.05	60,134,166.32	143,235,990.52	54.7%	118,662,304.53
7045	TRANSPORT	719,495,866.40	737,982,540.40	116,106,464.76	276,690,356.21	37.5%	461,292,184.19
70451	ROAD TRANSPORT	719,495,866.40	737,982,540.40	116,106,464.76	276,690,356.21	37.5%	461,292,184.19
7047	OTHER INDUSTRIES	265,519,849.00	265,519,849.00	27,962,002.73	77,161,204.44	29.1%	188,358,644.56
70473	TOURISM	115,074,292.00	115,074,292.00	2,739,437.00	7,498,151.00	6.5%	107,576,141.00
70474	MULTIPURPOSE DEVELOPMENT PROJECTS	150,445,557.00	150,445,557.00	25,222,565.73	69,663,053.44	46.3%	80,782,503.56
705	ENVIRONMENTAL PROTECTION	498,274,771.00	498,274,771.00	146,291,113.78	400,585,604.54	80.4%	97,689,166.46
7051	WASTE MANAGEMENT	218,555,144.00	218,555,144.00	39,009,573.55	173,943,344.97	79.6%	44,611,799.03
70511	WASTE MANAGEMENT	218,555,144.00	218,555,144.00	39,009,573.55	173,943,344.97	79.6%	44,611,799.03
7054	PROTECTION OF BIODIVERSITY AND LANDSCAPE	25,296,809.00	25,296,809.00	4,754,646.00	10,874,031.00	43.0%	14,422,778.00
70541	PROTECTION OF BIODIVERSITY AND LANDSCAPE	25,296,809.00	25,296,809.00	4,754,646.00	10,874,031.00	43.0%	14,422,778.00
7056	ENVIRONMENTAL PROTECTION N.E.C.	254,422,818.00	254,422,818.00	102,526,894.23	215,768,228.57	84.8%	38,654,589.43
70561	ENVIRONMENTAL PROTECTION N.E.C.	254,422,818.00	254,422,818.00	102,526,894.23	215,768,228.57	84.8%	38,654,589.43
706	HOUSING AND COMMUNITY AMMENITIES	1,634,664,482.82	1,634,664,482.82	233,320,913.95	701,001,782.30	42.9%	933,662,700.52
7061	HOUSING DEVELOPMENT	752,142,747.22	752,142,747.22	118,712,709.37	346,103,784.23	46.0%	406,038,962.99
70611	HOUSING DEVELOPMENT	752,142,747.22	752,142,747.22	118,712,709.37	346,103,784.23	46.0%	406,038,962.99
7062	Community development	723,060,210.00	723,060,210.00	77,288,088.32	269,910,176.82	37.3%	453,150,033.18
70621	COMMUNITY DEVELOPMENT	723,060,210.00	723,060,210.00	77,288,088.32	269,910,176.82	37.3%	453,150,033.18
7063	WATER SUPPLY	159,461,525.60	159,461,525.60	37,320,116.26	84,987,821.25	53.3%	74,473,704.35
70631	WATER SUPPLY	159,461,525.60	159,461,525.60	37,320,116.26	84,987,821.25	53.3%	74,473,704.35
707	HEALTH	5,344,161,883.63	5,369,161,883.63	876,439,761.79	2,606,679,283.35	48.5%	2,762,482,600.28
7073	HOSPITAL SERVICES	1,944,412,998.00	1,944,412,998.00	313,386,502.42	752,177,857.93	38.7%	1,192,235,140.07
70731	GENERAL HOSPITAL SERVICES	1,752,977,298.00	1,752,977,298.00	270,005,374.04	640,991,625.84	36.6%	1,111,985,672.16
70732	SPECIALIZED HOSPITAL SERVICES	191,435,700.00	191,435,700.00	43,381,128.38	111,186,232.09	58.1%	80,249,467.91
7074	PUBLIC HEALTH SERVICES	6,672,278.63	31,672,278.63	1,817,907.00	4,553,721.00	14.4%	27,118,557.63
70741	PUBLIC HEALTH SERVICES	6,672,278.63	31,672,278.63	1,817,907.00	4,553,721.00	14.4%	27,118,557.63

Abia State Government

Code	Function	2024 Original Budget	2024 Revised Budget	2024 Q3 Performance	2024 Performance Year to Date (Q1-Q3)	% Performance Year to Date against 2024 Revised Budget	Balance (against Revised Budget)
7076	HEALTH N.E.C.	3,393,076,607.00	3,393,076,607.00	561,235,352.37	1,849,947,704.42	54.5%	1,543,128,902.58
70761	HEALTH N.E.C.	3,393,076,607.00	3,393,076,607.00	561,235,352.37	1,849,947,704.42	54.5%	1,543,128,902.58
708	RECREATION, CULTURE AND RELIGION	2,613,025,695.30	2,791,577,439.30	709,386,712.25	1,804,399,070.68	64.6%	987,178,368.62
7081	RECREATIONAL AND SPORTING SERVICES	1,704,834,413.00	1,883,386,157.00	427,879,419.17	1,146,429,479.10	60.9%	736,956,677.90
70811	RECREATIONAL AND SPORTING SERVICES	1,704,834,413.00	1,883,386,157.00	427,879,419.17	1,146,429,479.10	60.9%	736,956,677.90
7083	BROA DCA STING AND PUBLISHING SERVICES	908,191,282.30	908,191,282.30	281,507,293.08	657,969,591.58	72.4%	250,221,690.72
70831	BROADCASTING AND PUBLISHING SERVICES	908,191,282.30	908,191,282.30	281,507,293.08	657,969,591.58	72.4%	250,221,690.72
709	EDUCATION	13,115,186,743.60	12,659,934,832.60	2,692,022,764.91	4,897,347,694.05	38.7%	7,762,587,138.55
7091	PRE-PRIMARY AND PRIMARY EDUCATION	455,251,911.00	-	-	-		-
70912	PRIMARY EDUCATION	455,251,911.00	-	-	-		-
7092	SECONDARY EDUCATION	2,768,401,792.00	2,768,401,792.00	699,378,256.51	1,521,273,607.45	55.0%	1,247,128,184.55
70922	UPPER-SECONDARY EDUCATION	2,768,401,792.00	2,768,401,792.00	699,378,256.51	1,521,273,607.45	55.0%	1,247,128,184.55
7094	TERTIARY EDUCATION	8,734,709,283.00	8,734,709,283.00	1,797,396,460.75	2,380,330,251.03	27.3%	6,354,379,031.97
70941	FIRST STAGE OF TERTIARY EDUCATION	4,327,417,840.00	4,327,417,840.00	943,453,109.37	1,526,386,899.65	35.3%	2,801,030,940.35
70942	SECOND STAGE OF TERTIARY EDUCATION	4,407,291,443.00	4,407,291,443.00	853,943,351.38	853,943,351.38	19.4%	3,553,348,091.62
7095	EDUCATION NOT DEFINABLE BY LEVEL	2,191,395.00	2,191,395.00	-	-	0.0%	2,191,395.00
70951	EDUCATION NOT DEFINABLE BY LEVEL	2,191,395.00	2,191,395.00	-	-	0.0%	2,191,395.00
7097	R & D EDUCATION	131,472,855.20	131,472,855.20	21,995,858.00	61,031,444.00	46.4%	70,441,411.20
70971	R & D EDUCATION	131,472,855.20	131,472,855.20	21,995,858.00	61,031,444.00	46.4%	70,441,411.20
7098	EDUCATION N.E.C.	1,023,159,507.40	1,023,159,507.40	173,252,189.65	934,712,391.57	91.4%	88,447,115.83
70981	EDUCATION N.E.C	1,023,159,507.40	1,023,159,507.40	173,252,189.65	934,712,391.57	91.4%	88,447,115.83
710	SOCIAL PROTECTION	9,814,990,526.52	14,555,570,825.52	2,057,516,301.97	8,115,068,001.18	55.8%	6,440,502,824.34
7102	OLD AGE	9,144,443,021.52	13,905,023,320.52	2,007,832,024.93	7,960,659,992.51	57.3%	5,944,363,328.01
71021	OLD AGE	9,144,443,021.52	13,905,023,320.52	2,007,832,024.93	7,960,659,992.51	57.3%	5,944,363,328.01
7103	SURVIVORS	90,700,600.00	90,700,600.00	-	-	0.0%	90,700,600.00
71031	SURVIVORS	90,700,600.00	90,700,600.00	-	-	0.0%	90,700,600.00
7104	FAMILY AND CHILDREN	548,848,186.00	528,848,186.00	49,684,277.04	154,408,008.67	29.2%	374,440,177.33
71041	FAMILY AND CHILDREN	548,848,186.00	528,848,186.00	49,684,277.04	154,408,008.67	29.2%	374,440,177.33
7105	UNEMPLOYMENT	30,998,719.00	30,998,719.00	-	-	0.0%	30,998,719.00
71051	UNEMPLOYMENT	30,998,719.00	30,998,719.00	-	-	0.0%	30,998,719.00

Table 12: Overhead Expenditure by Function

Abia State Government Budget Performance Report 2024 Q3 - Overhead Expenditure by Functional Classification

					2024 Performance	% Performance Year to	Balance (against
Code	Function	2024 Original Budget	2024 Revised Budget	2024 Q3 Performance	Year to Date (Q1-Q3)	Date against 2024	Revised Budget)
	Total Overhead Expenditure	23,662,220,334.54	21,300,153,528.54	1,549,746,461.81	6,695,664,761.95	Revised Budget 31.4%	14,604,488,766.59
701	GENERAL PUBLIC SERVICES	16,718,250,405.00	13,641,468,699.00	688,268,344.81	4,243,944,373.65	<u>31.4%</u> 31.1%	9,397,524,325.35
7011	EXECUTIVE AND LEGISLATIVE ORGANS, FINANCIAL AND FISCAL AFFAIRS, EXTERNAL AFFAI	15,719,325,612.00	12,310,825,012.00	593,139,272.81	3,972,618,407.65	32.3%	8,338,206,604.35
70111	EXECUTIVE AND LEGISLATIVE ORGANS	14,243,173,140.00	11,113,173,140.00	502,429,156.14	3,735,785,386.46	33.6%	7,377,387,753.54
70112	FINANCIAL AND FISCAL AFFAIRS	1,476,152,472.00	1,197,651,872.00	90,710,116.67	236,833,021,19	19.8%	960,818,850,81
7013	GENERAL SERVICES	998,924,793.00	1,330,643,687.00	95,129,072.00	271,325,966.00	20.4%	1,059,317,721.00
70131	GENERAL PERSONNEL SERVICES	193,482,845.00	289,032,845.00	15,448,200.00	69,221,359.50	23.9%	219,811,485.50
70132	OVERALL PLANNING AND STATISTICAL SERVICES	115,626,118.00	130,626,118.00	13,751,040.00	31,083,620.00	23.8%	99,542,498.00
70133	OTHER GENERAL SERVICES	689,815,830.00	910,984,724.00	65,929,832.00	171,020,986.50	18.8%	739,963,737.50
703	PUBLIC ORDER AND SAFETY	1,653,490,396.00	1,775,090,396.00	267,722,147.00	738,663,128.00	41.6%	1,036,427,268.00
7031	POLICE SERVICES	510,000,000.00	510,000,000.00	63,817,790.00	321,330,790.00	63.0%	188,669,210.00
70311	POLICE SERVICES	510,000,000.00	510,000,000.00	63,817,790.00	321,330,790.00	63.0%	188,669,210.00
7032	FIRE PROTECTION SERVICES	29,030,000.00	29,030,000.00	3,116,220.00	13,817,975.00	47.6%	15,212,025.00
70321	FIRE PROTECTION SERVICES	29,030,000.00	29,030,000.00	3,116,220.00	13,817,975.00	47.6%	15,212,025.00
7033	LAW COURTS	1,114,460,396.00	1,236,060,396.00	200,788,137.00	403,514,363.00	32.6%	832,546,033.00
70331	LAW COURTS	1,114,460,396.00	1,236,060,396.00	200,788,137.00	403,514,363.00	32.6%	832,546,033.00
704	ECONOMIC AFFAIRS	429,309,454.20	651,809,254.20	42,794,725.00	118,943,651.66	18.2%	532,865,602.54
7041	GENERAL ECONOMIC, COMMERCIAL, AND LABOUR AFFAIRS	114,105,500.00	150,157,600.00	9,296,200.00	18,510,024.41	12.3%	131,647,575.59
70411	GENERAL ECONOMIC AND COMMERCIALAFFAIRS	114,105,500.00	150,157,600.00	9,296,200.00	18,510,024.41	12.3%	131,647,575.59
7042	A GRICULTURE, FORESTRY, FISHING, AND HUNTING	31,053,740.00	46,053,740.00	-	2,786,872.00	6.1%	43,266,868.00
70421	AGRICULTURE	31,053,740.00	46,053,740.00	-	2,786,872.00	6.1%	43,266,868.00
7043	FUEL AND ENERGY	82,550,000.00	97,550,000.00	5,700,000.00	23,107,170.00	23.7%	74,442,830.00
70435	ELECTRICITY	82,550,000.00	97,550,000.00	5,700,000.00	23,107,170.00	23.7%	74,442,830.00
7044	MINING, MANUFACTURING, AND CONSTRUCTION	71,252,758.20	160,252,758.20	17,800,625.00	43,208,265.00	27.0%	117,044,493.20
70441	MINING OF MINERAL RESOURCES OTHER THAN MINERAL FUELS	17,878,471.00	47,878,471.00	7,500,925.00	15,388,625.00	32.1%	32,489,846.00
70443	CONSTRUCTION	53,374,287.20	112,374,287.20	10,299,700.00	27,819,640.00	24.8%	84,554,647.20
7045	TRANSPORT	119,295,956.00	181,743,656.00	8,000,000.00	24,090,790.25	13.3%	157,652,865.75
70451	ROAD TRANSPORT	119,295,956.00	181,743,656.00	8,000,000.00	24,090,790.25	13.3%	157,652,865.75
7047	OTHER INDUSTRIES	11,051,500.00	16,051,500.00	1,997,900.00	7,240,530.00	45.1%	8,810,970.00
70474	MULTIPURPOSE DEVELOPMENT PROJECTS	11,051,500.00	16,051,500.00	1,997,900.00	7,240,530.00	45.1%	8,810,970.00
705	ENVIRONMENTAL PROTECTION	84,720,882.00	118,820,882.00	13,519,900.00	54,621,640.00	46.0%	64,199,242.00
7051	WASTE MANAGEMENT	20,295,500.00	40,295,500.00	4,000,000.00	17,120,780.00	42.5%	23,174,720.00
70511	WASTE MANAGEMENT	20,295,500.00	40,295,500.00	4,000,000.00	17,120,780.00	42.5%	23,174,720.00
7054	PROTECTION OF BIODIVERSITY AND LANDSCAPE	10,800,000.00	10,800,000.00	-	-	0.0%	10,800,000.00
70541	PROTECTION OF BIODIVERSITY AND LANDSCAPE	10,800,000.00	10,800,000.00	-	-	0.0%	10,800,000.00
7056	ENVIRONMENTAL PROTECTION N.E.C.	53,625,382.00	67,725,382.00	9,519,900.00	37,500,860.00	55.4%	30,224,522.00
70561	ENVIRONMENTAL PROTECTION N.E.C.	53,625,382.00	67,725,382.00	9,519,900.00	37,500,860.00	55.4%	30,224,522.00
706	HOUSING AND COMMUNITY AMMENITIES	738,350,675.34	777,350,675.34	219,480,704.00	356,473,341.01	45.9%	420,877,334.33
7061	HOUSING DEVELOPMENT	469,964,195.00	493,964,195.00	196,266,004.00	266,318,259.55	53.9%	227,645,935.45
70611	HOUSING DEVELOPMENT	469,964,195.00	493,964,195.00	196,266,004.00	266,318,259.55	53.9%	227,645,935.45
7062	Community development	205,782,080.34	220,782,080.34	18,950,000.00	81,749,181.46	37.0%	139,032,898.88
70621	COMMUNITY DEVELOPMENT	205,782,080.34	220,782,080.34	18,950,000.00	81,749,181.46	37.0%	139,032,898.88
7063	WATER SUPPLY	62,604,400.00	62,604,400.00	4,264,700.00	8,405,900.00	13.4%	54,198,500.00
70631	WATER SUPPLY	62,604,400.00	62,604,400.00	4,264,700.00	8,405,900.00	13.4%	54,198,500.00
707	HEALTH	179,354,598.00	277,549,698.00	24,958,500.00	71,145,446.56	25.6%	206,404,251.44
7072	OUTPATIENT SERVICES	40,986,998.00	82,086,998.00	8,728,500.00	31,590,991.56	38.5%	50,496,006.44
70722	SPECIALIZED MEDICAL SERVICES	40,986,998.00	82,086,998.00	8,728,500.00	31,590,991.56	38.5%	50,496,006.44
7074	PUBLIC HEALTH SERVICES	105,212,300.00	147,307,400.00	10,785,000.00	24,959,455.00	16.9%	122,347,945.00
70741	PUBLIC HEALTH SERVICES	105,212,300.00	147,307,400.00	10,785,000.00	24,959,455.00	16.9%	122,347,945.00
7076	HEALTH N.E.C.	33,155,300.00	48,155,300.00	5,445,000.00	14,595,000.00	30.3%	33,560,300.00
70761	HEALTH N.E.C.	33,155,300.00	48,155,300.00	5,445,000.00	14,595,000.00	30.3%	33,560,300.00
708	RECREATION, CULTURE AND RELIGION	1,422,937,326.00	1,502,957,326.00	56,270,255.00	471,802,673.68	31.4%	1,031,154,652.32
7081	RECREATIONAL AND SPORTING SERVICES	910,761,996.00	975,781,996.00	49,419,255.00	453,781,973.68	46.5%	522,000,022.32
70811	RECREATIONAL AND SPORTING SERVICES	910,761,996.00	975,781,996.00	49,419,255.00	453,781,973.68	46.5%	522,000,022.32

Abia State Government

Code	Function	2024 Original Budget	2024 Revised Budget	2024 Q3 Performance	2024 Performance Year to Date (Q1-Q3)	% Performance Year to Date against 2024 Revised Budget	Balance (against Revised Budget)
7082	CULTURAL SERVICES	8,026,432.00	8,026,432.00	_	-	0.0%	8,026,432.00
70821	CULTURAL SERVICES	8,026,432.00	8,026,432.00	-	-	0.0%	8,026,432.00
7083	BROA DCA STING AND PUBLISHING SERVICES	316,688,898.00	331,688,898.00	6,451,000.00	17,620,700.00	5.3%	314,068,198.00
70831	BROADCASTING AND PUBLISHING SERVICES	316,688,898.00	331,688,898.00	6,451,000.00	17,620,700.00	5.3%	314,068,198.00
7084	RELIGIOUS AND OTHER COMMUNITY SERVICES	177,000,000.00	177,000,000.00	400,000.00	400,000.00	0.2%	176,600,000.00
70841	RELIGIOUS AND OTHER COMMUNITY SERVICES	177,000,000.00	177,000,000.00	400,000.00	400,000.00	0.2%	176,600,000.00
7086	RECREATION, CULTURE AND RELIGION N.E.C.	10,460,000.00	10,460,000.00	-	-	0.0%	10,460,000.00
70861	RECREATION, CULTURE AND RELIGION N.E.C.	10,460,000.00	10,460,000.00	-	-	0.0%	10,460,000.00
709	EDUCATION	2,222,784,198.00	2,292,084,198.00	217,233,886.00	579,233,507.39	25.3%	1,712,850,690.61
7091	PRE-PRIMARY AND PRIMARY EDUCATION	119,181,045.00	119,181,045.00	5,000,000.00	5,000,000.00	4.2%	114,181,045.00
70912	PRIMARY EDUCATION	119,181,045.00	119,181,045.00	5,000,000.00	5,000,000.00	4.2%	114,181,045.00
7094	TERTIARY EDUCATION	1,914,623,617.00	1,968,923,617.00	197,033,886.00	537,180,685.54	27.3%	1,431,742,931.46
70941	FIRST STAGE OF TERTIARY EDUCATION	695,772,195.00	750,072,195.00	23,500,000.00	237,362,070.21	31.6%	512,710,124.79
70942	SECOND STAGE OF TERTIARY EDUCATION	1,218,851,422.00	1,218,851,422.00	173,533,886.00	299,818,615.33	24.6%	919,032,806.67
7095	EDUCATION NOT DEFINABLE BY LEVEL	25,902,000.00	25,902,000.00	-	10,099,800.00	39.0%	15,802,200.00
70951	EDUCATION NOT DEFINABLE BY LEVEL	25,902,000.00	25,902,000.00	-	10,099,800.00	39.0%	15,802,200.00
7097	R & D EDUCATION	11,159,400.00	11,159,400.00	1,750,000.00	4,743,780.00	42.5%	6,415,620.00
70971	R & D EDUCATION	11,159,400.00	11,159,400.00	1,750,000.00	4,743,780.00	42.5%	6,415,620.00
7098	EDUCATION N.E.C.	151,918,136.00	166,918,136.00	13,450,000.00	22,209,241.85	13.3%	144,708,894.15
70981	EDUCATION N.E.C	151,918,136.00	166,918,136.00	13,450,000.00	22,209,241.85	13.3%	144,708,894.15
710	SOCIAL PROTECTION	213,022,400.00	263,022,400.00	19,498,000.00	60,837,000.00	23.1%	202,185,400.00
7102	OLD AGE	3,809,200.00	3,809,200.00	500,000.00	1,000,000.00	26.3%	2,809,200.00
71021	OLD AGE	3,809,200.00	3,809,200.00	500,000.00	1,000,000.00	26.3%	2,809,200.00
7104	FAMILY AND CHILDREN	163,203,600.00	198,203,600.00	17,300,000.00	55,909,000.00	28.2%	142,294,600.00
71041	FAMILY AND CHILDREN	163,203,600.00	198,203,600.00	17,300,000.00	55,909,000.00	28.2%	142,294,600.00
7105	UNEMPLOYMENT	14,209,600.00	14,209,600.00	698,000.00	698,000.00	4.9%	13,511,600.00
71051	UNEMPLOYMENT	14,209,600.00	14,209,600.00	698,000.00	698,000.00	4.9%	13,511,600.00
7109	SOCIAL PROTECTION N.E.C.	31,800,000.00	46,800,000.00	1,000,000.00	3,230,000.00	6.9%	43,570,000.00
71091	SOCIAL PROTECTION N.E.C.	31,800,000.00	46,800,000.00	1,000,000.00	3,230,000.00	6.9%	43,570,000.00

Table 13: Capital Expenditure by Function

Abia State Government Budget Performance Report 2024 Q3 - Capital Expenditure by Functional Classification

Code	Function	2024 Original Budget	2024 Revised Budget	2024 Q3 Performance	2024 Performance Year to Date (Q1-Q3)	% Performance Year to Date against 2024 Revised Budget	Balance (against Revised Budget)
	Total Capital Expenditure	475,741,548,393.00	475,571,548,393.00	45,798,252,111.70	128,147,349,067.31	26.9%	347,424,199,325.69
701	GENERAL PUBLIC SERVICES	44,623,780,391.00	39,631,587,286.71	3,987,703,076.49	6,348,563,432.94	16.0%	33,283,023,853.77
7011	EXECUTIVE AND LEGISLATIVE ORGANS, FINANCIAL AND FISCAL AFFAIRS, EXTERNAL AFFAI	18,973,020,600.00	13,688,293,947.00	2,160,353,106.19	4,022,489,445.89	29.4%	9,665,804,501.11
70111	EXECUTIVE AND LEGISLATIVE ORGANS	11,214,389,200.00	9,027,755,347.00	1,906,621,561.19	3,605,708,255.19	39.9%	5,422,047,091.81
70112	FINANCIAL AND FISCAL AFFAIRS	7,758,631,400.00	4,660,538,600.00	253,731,545.00	416,781,190.70	8.9%	4,243,757,409.30
7013	GENERAL SERVICES	25,650,759,791.00	25,943,293,339.71	1,827,349,970.30	2,326,073,987.05	9.0%	23,617,219,352.66
70131	GENERAL PERSONNEL SERVICES	728,072,200.00	891,766,765.00	870,000.00	8,861,000.00	1.0%	882,905,765.00
70132	OVERALL PLANNING AND STATISTICAL SERVICES	14,108,987,257.00	19,888,160,400.71	1,720,936,970.30	1,840,180,022.05	9.3%	18,047,980,378.66
70133	OTHER GENERAL SERVICES	10,813,700,334.00	5,163,366,174.00	105,543,000.00	477,032,965.00	9.2%	4,686,333,209.00
703	PUBLIC ORDER AND SAFETY	9,720,092,399.00	7,457,029,789.00	24,136,000.00	2,055,707,360.00	27.6%	5,401,322,429.00
7031	POLICE SERVICES	1,069,561,700.00		-	-	0.0%	1,256,499,090.00
70311	POLICE SERVICES	1,069,561,700.00	1,256,499,090.00	-	-	0.0%	1,256,499,090.00
7032	FIRE PROTECTION SERVICES	104,000,000.00	154,000,000.00	-	5,571,360.00	3.6%	148,428,640.00
70321	FIRE PROTECTION SERVICES	104,000,000.00	154,000,000.00	-	5,571,360.00	3.6%	148,428,640.00
7033	LAW COURTS	8,546,530,699.00	6,046,530,699.00	24,136,000.00	2,050,136,000.00	33.9%	3,996,394,699.00
70331	LAW COURTS	8,546,530,699.00	6,046,530,699.00	24,136,000.00	2.050.136.000.00	33.9%	3,996,394,699.00
704	ECONOMIC AFFAIRS	150,825,278,125.00		32,405,976,649.00	94,650,140,729.49	50.9%	91,301,154,648.51
7041	GENERAL ECONOMIC, COMMERCIAL, AND LABOUR AFFAIRS	4,788,422,300.00		3,000,000.00	22,139,700.00	0.6%	3,837,174,200.00
70411	GENERAL ECONOMIC AND COMMERCIALAFFAIRS	4,788,422,300.00	3,859,313,900.00	3,000,000.00	22,139,700.00	0.6%	3,837,174,200.00
7042	A GRICULTURE, FORESTRY, FISHING, AND HUNTING	27,602,340,000.00	7,602,340,000.00	44,990,811.81	273,173,479.12	3.6%	7,329,166,520.88
70421	AGRICULTURE	27.602.340.000.00	7,602,340,000.00	44.990.811.81	273.173.479.12	3.6%	7,329,166,520.88
7043	FUEL A ND ENERGY	6,125,961,311.00		658,698,950.00	1,023,062,357.08	17.4%	4,841,524,606.92
70435	ELECTRICITY	6,125,961,311.00	5,864,586,964.00	658,698,950.00	1,023,062,357.08	17.4%	4,841,524,606.92
7044	MINING, MANUFACTURING, AND CONSTRUCTION	100,096,452,714.00		31,689,286,887.19	88,736,473,021.08	55.1%	72,359,979,692.92
70441	MINING OF MINERAL RESOURCES OTHER THAN MINERAL FUELS	700.000.000.00	700.000.000.00	44.370.000.00	69.335.000.00	9.9%	630,665,000.00
70443	CONSTRUCTION	99.396.452.714.00	160,396,452,714.00	31,644,916,887.19	88,667,138,021.08	55.3%	71,729,314,692.92
7045	TRANSPORT	11,305,600,000.00		10,000,000.00	4,589,584,672.21	69.6%	2,003,515,327.79
70451	ROAD TRANSPORT	11,305,600,000.00	6,593,100,000.00	10.000.000.00	4,589,584,672.21	69.6%	2,003,515,327.79
7047	OTHER INDUSTRIES	906,501,800.00		-	5,707,500.00	0.6%	929,794,300.00
70474	MULTIPURPOSE DEVELOPMENT PROJECTS	906.501.800.00	935,501,800.00	-	5,707,500.00	0.6%	929,794,300.00
705	ENVIRONMENTAL PROTECTION	3,688,925,000.00	5,847,195,873.30	822,167,228.00	1,394,171,097.40	23.8%	4,453,024,775.90
7051	WASTE MANAGEMENT	957,525,000.00		552,459,480.00	1,059,522,380.00	49.7%	1,071,447,130.30
70511	WASTE MANAGEMENT	957,525,000.00	2,130,969,510.30	552,459,480.00	1,059,522,380.00	49.7%	1,071,447,130.30
7054	PROTECTION OF BIODIVERSITYAND LANDSCAPE	127,400,000.00	127,400,000.00	-	-	0.0%	127,400,000.00
70541	PROTECTION OF BIODIVERSITY AND LANDSCAPE	127,400,000.00	127,400,000.00	-	-	0.0%	127,400,000.00
7056	ENVIRONMENTAL PROTECTION N.E.C.	2,604,000,000.00	3,588,826,363.00	269,707,748.00	334,648,717.40	9.3%	3,254,177,645.60
70561	ENVIRONMENTAL PROTECTION N.E.C.	2,604,000,000.00	3,588,826,363.00	269,707,748.00	334,648,717.40	9.3%	3,254,177,645.60
706	HOUSING AND COMMUNITY A MMENITIES	55,452,529,709.00		6,743,313,261.04	9,971,478,286.20	18.8%	42,990,853,779.09
7061	HOUSING DEVELOPMENT	49,136,984,544.00		6,738,763,261.04	9,457,466,693,33	21.5%	34,529,148,469,96
70611	HOUSING DEVELOPMENT	49,136,984,544.00	43,986,615,163.29	6,738,763,261.04	9,457,466,693.33	21.5%	34,529,148,469.96
7062	COMMUNITY DEVELOPMENT	4,930,770,171.00	7,780,941,908.00	4,550,000.00	514,011,592.87	6.6%	7,266,930,315.13
70621	COMMUNITY DEVELOPMENT	4,930,770,171.00	7,780,941,908.00	4,550,000.00	514,011,592.87	6.6%	7,266,930,315.13
7063	WATER SUPPLY	1,384,774,994.00		1,350,000.00	511,011,552.07	0.0%	1,194,774,994.00
70631	WATER SUPPLY	1,384,774,994.00	1,194,774,994.00			0.0%	1,194,774,994.00
707	HEALTH	75,778,887,540.00		739,331,180.98	2,265,768,719.48	3.4%	63,691,969,203.52
7072	OUTPATIENT SERVICES	653,730,000.00		/35/331/100.90	500,000.00	0.1%	549,335,000.00
70721	GENERAL MEDICAL SERVICES	60,810,000.00	60,810,000.00	-	500,000.00	0.1%	60,310,000.00
70722	SPECIALIZED MEDICAL SERVICES	592,920,000.00	489,025,000.00			0.0%	489,025,000.00

Code	Function	2024 Original Budget	2024 Revised Budget	2024 Q3 Performance	2024 Performance Year to Date (Q1-Q3)	% Performance Year to Date against 2024 Revised Budget	Balance (against Revised Budget)
7073	HOSPITAL SERVICES	322,080,000.00	322,080,000.00	-	-	0.0%	322,080,000.00
70731	GENERAL HOSPITAL SERVICES	314,000,000.00	314,000,000.00	-		0.0%	314,000,000.00
70732	SPECIALIZED HOSPITAL SERVICES	8,080,000.00	8,080,000.00	-	-	0.0%	8,080,000.00
7074	PUBLIC HEALTH SERVICES	3,246,446,966.00	3,789,192,349.00	182,724,950.00	219,724,950.00	5.8%	3,569,467,399.00
70741	PUBLIC HEALTH SERVICES	3,246,446,966.00	3,789,192,349.00	182,724,950.00	219,724,950.00	5.8%	3,569,467,399.00
7076	HEALTH N.E.C.	71,556,630,574.00	61,296,630,574.00	556,606,230.98	2,045,543,769.48	3.3%	59,251,086,804.52
70761	HEALTH N.E.C.	71,556,630,574.00	61,296,630,574.00	556,606,230.98	2,045,543,769.48	3 3.3%	59,251,086,804.52
708	RECREATION, CULTURE AND RELIGION	26,929,245,240.00	8,174,161,382.00	191,516,458.94	535,775,408.94	6.6%	7,638,385,973.06
7081	RECREATIONAL AND SPORTING SERVICES	15,137,746,000.00	5,539,306,000.00	167,930,000.00	486,634,450.00	8.8%	5,052,671,550.00
70811	RECREATIONAL AND SPORTING SERVICES	15,137,746,000.00	5,539,306,000.00	167,930,000.00	486,634,450.00	8.8%	5,052,671,550.00
7082	CULTURAL SERVICES	45,464,483.00	35,339,477.00	-		0.0%	35,339,477.00
70821	CULTURAL SERVICES	45,464,483.00	35,339,477.00	-	-	0.0%	35,339,477.00
7083	BROADCASTING AND PUBLISHING SERVICES	11,703,834,757.00	2,567,315,905.00	23,586,458.94	49,140,958.94	1.9%	2,518,174,946.06
70831	BROADCASTING AND PUBLISHING SERVICES	11,703,834,757.00	2,567,315,905.00	23,586,458.94	49,140,958.94	1.9%	2,518,174,946.06
7086	RECREATION, CULTURE AND RELIGION N.E.C.	42,200,000.00	32,200,000.00	-		0.0%	32,200,000.00
70861	RECREATION, CULTURE AND RELIGION N.E.C.	42,200,000.00	32,200,000.00	-	-	0.0%	32,200,000.00
709	EDUCATION	102,225,683,602.00	101,855,683,602.00	544,037,613.66	10,275,586,570.95		91,580,097,031.05
7091	PRE-PRIMARY AND PRIMARY EDUCATION	8,820,965,500.00	8,820,965,500.00	-	3,355,389,006.48	38.0%	5,465,576,493.52
70912	PRIMARY EDUCATION	8,820,965,500.00	8,820,965,500.00	-	3,355,389,006.48	3 38.0%	5,465,576,493.52
7092	SECONDARY EDUCATION	1,052,000,000.00	1,052,000,000.00	-		0.0%	1,052,000,000.00
70922	UPPER-SECONDARY EDUCATION	1,052,000,000.00	1,052,000,000.00	-	-	0.0%	1,052,000,000.00
7094	TERTIARY EDUCATION	4,440,545,327.00	4,070,545,327.00	15,161,664.00	170,065,984.40	4.2%	3,900,479,342.60
70941	FIRST STAGE OF TERTIARY EDUCATION	2,804,043,527.00	2,434,043,527.00	2,950,000.00	157,854,320.40	6.5%	2,276,189,206.60
70942	SECOND STAGE OF TERTIARY EDUCATION	1,636,501,800.00	1,636,501,800.00	12,211,664.00	12,211,664.00	0.7%	1,624,290,136.00
7095	EDUCATION NOT DEFINABLE BY LEVEL	28,500,000.00	28,500,000.00	-		0.0%	28,500,000.00
70951	EDUCATION NOT DEFINABLE BY LEVEL	28,500,000.00	28,500,000.00	-	-	0.0%	28,500,000.00
7097	R & D EDUCATION	59,000,000.00	59,000,000.00	-		0.0%	59,000,000.00
70971	R & D EDUCATION	59,000,000.00	59,000,000.00	-	-	0.0%	59,000,000.00
7098	EDUCATION N.E.C.	87,824,672,775.00	87,824,672,775.00	528,875,949.66	6,750,131,580.07	7.7%	81,074,541,194.93
70981	EDUCATION N.E.C	87,824,672,775.00	87,824,672,775.00	528,875,949.66	6,750,131,580.07	7.7%	81,074,541,194.93
710	SOCIAL PROTECTION	6,497,126,387.00	7,734,525,093.70	340,070,643.59	650,157,461.91	8.4%	7,084,367,631.79
7102	OLD AGE	35,071,200.00	35,071,200.00	-	280,000.00	0.8%	34,791,200.00
71021	OLD AGE	35,071,200.00	35,071,200.00	-	280,000.00	0.8%	34,791,200.00
7104	FAMILY AND CHILDREN	5,330,500,000.00	6,434,500,000.00	340,070,643.59	635,877,461.91	9.9%	5,798,622,538.09
71041	FAMILY AND CHILDREN	5,330,500,000.00	6,434,500,000.00	340,070,643.59	635,877,461.91	9.9%	5,798,622,538.09
7105	UNEMPLOYMENT	205,000,000.00	232,401,489.70	-	-	0.0%	232,401,489.70
71051	UNEMPLOYMENT	205,000,000.00	232,401,489.70	-		0.0%	232,401,489.70
7109	SOCIAL PROTECTION N.E.C.	926,555,187.00	1,032,552,404.00	-	14,000,000.00	1.4%	1,018,552,404.00
71091	SOCIAL PROTECTION N.E.C.	926,555,187.00		-	14,000,000.00		1,018,552,404.00

Table 14: Other Expenditure by Function

Abia State Government Budget Performance Report 2024 Q3 - Other Expenditure by Functional Classification

Code	Function	2024 Original Budget	2024 Revised Budget	2024 Q3 Performance	2024 Performance Year to Date (Q1-Q3)	% Performance Year to Date against 2024 Revised Budget	Balance (against Revised Budget)
	Total Other Expenditure	20,000,000,000.00	18,203,500,000.00	6,139,155,709.35	11,219,034,006.29	<u>61.6%</u>	6,984,465,993.71
701	GENERAL PUBLIC SERVICES	20,000,000,000.00	18,203,500,000.00	6,139,155,709.35	11,219,034,006.29	61.6%	6,984,465,993.71
7011	EXECUTIVE AND LEGISLATIVE ORGANS, FINANCIAL AND FISCAL AFFAIRS, EXTERNAL AFFAI	-	203,500,000.00	-	-	0.0%	203,500,000.00
70112	FINANCIAL AND FISCAL AFFAIRS	-	203,500,000.00	-	-	0.0%	203,500,000.00
7017	PUBLIC DEBT TRANSACTIONS	20,000,000,000.00	18,000,000,000.00	6,139,155,709.35	11,219,034,006.29	62.3%	6,780,965,993.71
70171	PUBLIC DEBT TRANSACTIONS	20,000,000,000.00	18,000,000,000.00	6,139,155,709.35	11,219,034,006.29	62.3%	6,780,965,993.71

2.G Expenditure by Programme

Table 15: Total Expenditure by Programme

Abia State Government Budget Performance Report 2024 Q3 - Total Expenditure by Programme Classification

Code	Programme (Sector and Objective)	2024 Original Budget	2024 Revised Budget	2024 Q3 Performance	2024 Performance Year to Date (Q1-Q3)	% Performance Year to Date against 2024 Revised Budget	Balance (against Revised Budget)
	Total Expenditure	567,240,095,972.00	567,240,095,972.00	63,037,755,619.53	171,815,050,728.19	<u>30.3%</u>	395,425,045,243.81
01	Agriculture	28,936,667,089.40	8,951,667,089.40	336,951,718.09	1,025,513,591.12	11.5%	7,926,153,498.28
0101	Effective governance of the Agriculture Sector	1,345,612,389.40	1,360,612,389.40	291,960,906.28	752,340,112.00	55.3%	608,272,277.40
0102	Development of the livestock value chain	465,715,000.00	465,715,000.00	-	-	0.0%	465,715,000.00
0103	Enhancement of food production and productivity	26,633,739,100.00	6,633,739,100.00	44,990,811.81	270,173,479.12	4.1%	6,363,565,620.88
0104	Reduction of post-harvest losses	93,000,600.00	93,000,600.00	-	2,000,000.00	2.2%	91,000,600.00
0107	Promotion of enabling environment for increased agricultural development	390,100,000.00	390,100,000.00	-	1,000,000.00	0.3%	389,100,000.00
0110	Agriculture Sector Expenditures Not Elsewhere Classified	8,500,000.00	8,500,000.00	-	-	0.0%	8,500,000.00
02	Societal Re-orientation	17,702,561,382.22	13,483,865,270.22	1,473,777,497.24	5,292,175,579.64	39.2%	8,191,689,690.58
0210	Societal Re-orientation - General	17,702,561,382.22	13,483,865,270.22	1,473,777,497.24	5,292,175,579.64	39.2%	8,191,689,690.58
03	Poverty Alleviation	1,278,917,239.00	666,917,239.00	18,289,784.67	104,546,467.44	15.7%	562,370,771.56
0310	Poverty Alleviation - General	1,278,917,239.00	666,917,239.00	18,289,784.67	104,546,467.44	15.7%	562,370,771.56
04	Health	84,648,150,720.63	74,608,543,209.63	2,021,976,788.29	5,873,841,826.16	7.9%	68,734,701,383.47
0401	Effective governance of the health system	7,349,917,192.63	7,470,074,789.63	1,280,263,607.31	3,487,713,518.18	46.7%	3,982,361,271.45
0402	Community engagement and participation in health	517,681,861.00	17,124,878,107.00	6,132,000.00	276,036,938.50	1.6%	16,848,841,168.50
0403	Enhancement of the delivery of Essential Package of Health Services (EPHS) to all citizens	45,604,990,000.00	23,451,818,760.00	-	1,000,000,000.00	4.3%	22,451,818,760.00
0405	Provision of adequate and modern health infrastructure for health services delivery	27,835,136,580.00	22,228,941,083.00	540,607,880.98	866,068,869.48	3.9%	21,362,872,213.52
0406	Provision of quality, affordable, available, and safe medicines, vaccines, and other health commodi	2,883,695,081.00	3,905,555,464.00	104,000,000.00	115,000,000.00	2.9%	3,790,555,464.00
0407	Evidence generation and utilisation	192,275,006.00	192,275,006.00	90,973,300.00	104,022,500.00	54.1%	88,252,506.00
0410	Health Sector Expenditures Not Elsewhere Classified	264,455,000.00	235,000,000.00	-	25,000,000.00	10.6%	210,000,000.00
05	Education	115,549,349,683.60	115,386,997,772.60	3,115,613,384.78	14,944,788,329.01	13.0%	100,442,209,443.59
0501	Effective governance of the education system	78.606.537.312.60	78.225.585.401.60	2,864,523,720.78	8,294,282,926.63	10.6%	69,931,302,474.97
0502	Increase in access, retention, and completion rate at all levels	125,425,306.00	140,425,306.00	-	-	0.0%	140,425,306.00
0504	Improved quality of teaching and learning outcomes	70,000,000.00	70,000,000.00	-	-	0.0%	70,000,000.00
0505	Adequate infrastructure at all levels	32,973,179,576.00	33,607,305,229.00	238,878,000.00	6,610,230,431.00	19.7%	26,997,074,798.00
0506	Improved education information management system (EIMS)	1,851,343,786.00	1,269,443,786.00		4,457,000.00	0.4%	1,264,986,786.00
0510	Education Sector Expenditures Not Elsewhere Classified	1,922,863,703.00	2,074,238,050.00	12,211,664.00	35,817,971.38	1.7%	2,038,420,078,62
06	Housing and Urban Development	52,209,599,257,22	50,043,956,830.51	7,054,611,674.41	10,055,116,857.11	20.1%	39,988,839,973.40
0610	Housing and Urban Development - General	52,209,599,257.22	50,043,956,830.51	7,054,611,674.41	10,055,116,857.11	20.1%	39,988,839,973.40
07	Gender	20,929,711,775.00	22,353,724,403.00	1,062,143,300.63	2,095,259,105.58	9.4%	20,258,465,297.42
0710	Gender - General	20,929,711,775.00	22,353,724,403.00	1,062,143,300.63	2,095,259,105.58	9.4%	20,258,465,297.42
08	Youth	12,641,369,008.00	6,409,940,752.00	526,198,674,17	1,871,656,452.78	29.2%	4,538,284,299.22
0810	Youth - General	12,641,369,008.00	6,409,940,752.00	526,198,674.17	1,871,656,452.78	29.2%	4,538,284,299.22
09	Environmental Improvement	4,117,150,344.00	6,036,922,707.00	624,519,115.78	1,044,346,128.68	17.3%	4,992,576,578.32
0910	Environmental Improvement - General	4,117,150,344.00	6,036,922,707.00	624,519,115.78	1,044,346,128.68	17.3%	4,992,576,578.32
10	Water Resources and Rural Development	7,814,581,678.60	7,746,808,821.30	759,931,152.07	1,265,470,471.05	16.3%	6,481,338,350.25
1010	Water Resources and Rural Deve - General	7.814.581.678.60	7.746.808.821.30	759.931.152.07	1.265.470.471.05	16.3%	6,481,338,350.25
11	Information Communication and Technology	13,299,434,363.30	4,268,915,511.30	325,614,752.02	743,306,761.91	17.4%	3,525,608,749.39
1110	Information Communication and Technology - General	13,299,434,363.30	4,268,915,511.30	325.614.752.02	743.306.761.91	17.4%	3,525,608,749.39
12	Growing the Private Sector	3,665,086,347.84	1,737,947,247,84	121,793,149,23	311,198,329,15	17.9%	1,426,748,918.69
1210	Growing the Private Sector - General	3,665,086,347.84	1,737,947,247.84	121,793,149.23	311,198,329.15	17.9%	1,426,748,918.69
13	Reform of Government and Governance	107,909,672,573.34	101,187,130,150.35	14,200,976,388.72	38,385,552,316.89	37.9%	62,801,577,833.46
1310	Reform of Government and Governance - General	107,909,672,573.34	101,187,130,150.35	14,200,976,388.72	38,385,552,316.89	37.9%	62,801,577,833.46
14	Power	2,485,240,745.00	101,107,130,130.33			57.570	02,001, <i>377</i> ,033.40
1410	Power - General	2,485,240,745.00	-	-	-		
1410 16	Water Ways	311,274,994.00	121,274,994.00	-	-	0.0%	121,274,994.00
1610	Water Ways - General	311,274,994.00	121,274,994.00	-	•	0.0%	121,274,994.00
1010	Road	89,493,801,455.65	150,297,735,829.65	31,346,398,138.27	88,172,055,273.06	58.7%	62,125,680,556.59
1710	Road - General	89,493,801,455.65	150,297,735,829.65	31,346,398,138.27	88,172,055,273.06	58.7%	62,125,680,556.59
21	Oil and Gas Infrastructure	4,247,527,315.20	3.937.748.144.20	48.960.101.16	630,223,238.61	58.7% 16.0%	3,307,524,905.59
21	Oil and Gas Infrastructure - General		-11 -1 -			16.0% 16.0%	
2110		4,247,527,315.20	3,937,748,144.20	48,960,101.16	630,223,238.61	10.0%	3,307,524,905.59

Table 16: Personnel Expenditure by Programme

Abia State Government Budget Performance Report 2024 Q3 - Personnel Expenditure by Programme Classification

Code	Programme (Sector and Objective)	2024 Original Budget	2024 Revised Budget	2024 Q3 Performance	2024 Performance Year to Date (Q1-Q3)	% Performance Year to Date against 2024 Revised Budget	Balance (against Revised Budget)
	Total Personnel Expenditure	47,836,327,244.46	52,164,894,050.46	9,550,601,336.67	25,753,002,892.64	<u>49.4%</u>	26,411,891,157.82
01	Agriculture	1,282,058,649.40	1,282,058,649.40	291,960,906.28	749,553,240.00	58.5%	532,505,409.40
0101	Effective governance of the Agriculture Sector	1,282,058,649.40	1,282,058,649.40	291,960,906.28	749,553,240.00	58.5%	532,505,409.40
02	Societal Re-orientation	5,061,077,831.88	4,991,077,831.88	1,223,514,360.24	2,782,019,116.64	55.7%	2,209,058,715.24
0210	Societal Re-orientation - General	5,061,077,831.88	4,991,077,831.88	1,223,514,360.24	2,782,019,116.64	55.7%	2,209,058,715.24
03	Poverty Alleviation	88,988,639.00	88,988,639.00	15,164,884.67	42,189,067.44	47.4%	46,799,571.56
0310	Poverty Alleviation - General	88,988,639.00	88,988,639.00	15,164,884.67	42,189,067.44	47.4%	46,799,571.56
04	Health	7,172,864,694.63	7,197,864,694.63	1,258,305,107.31	3,421,588,071.62	47.5%	3,776,276,623.01
0401	Effective governance of the health system	7,172,864,694.63	7,197,864,694.63	1,258,305,107.31	3,421,588,071.62	47.5%	3,776,276,623.01
05	Education	11,493,197,723.60	11,037,945,812.60	2,335,379,985.12	4,164,223,454.67	37.7%	6,873,722,357.93
0501	Effective governance of the education system	11,493,197,723.60	11,037,945,812.60	2,335,379,985.12	4,164,223,454.67	37.7%	6,873,722,357.93
06	Housing and Urban Development	895,145,131.22	895,145,131.22	118,712,709.37	350,193,784.23	39.1%	544,951,346.99
0610	Housing and Urban Development - General	895,145,131.22	895,145,131.22	118,712,709.37	350,193,784.23	39.1%	544,951,346.99
07	Gender	579,846,905.00	559,846,905.00	49,684,277.04	154,408,008.67	27.6%	405,438,896.33
0710	Gender - General	579,846,905.00	559,846,905.00	49,684,277.04	154,408,008.67	27.6%	405,438,896.33
08	Youth	1,704,834,413.00	1,883,386,157.00	427,879,419.17	1,146,429,479.10	60.9%	736,956,677.90
0810	Youth - General	1,704,834,413.00	1,883,386,157.00	427,879,419.17	1,146,429,479.10	60.9%	736,956,677.90
09	Environmental Improvement	488,404,462.00	488,404,462.00	144,561,467.78	396,632,871.28	81.2%	91,771,590.72
0910	Environmental Improvement - General	488,404,462.00	488,404,462.00	144,561,467.78	396,632,871.28	81.2%	91,771,590.72
10	Water Resources and Rural Development	264,965,967.60	416,165,967.60	91,267,502.07	210,895,043.97	50.7%	205,270,923.63
1010	Water Resources and Rural Deve - General	264,965,967.60	416,165,967.60	91,267,502.07	210,895,043.97	50.7%	205,270,923.63
11	Information Communication and Technology	1,024,539,430.30	1,024,539,430.30	281,507,293.08	660,475,102.97	64.5%	364,064,327.33
1110	Information Communication and Technology - General	1,024,539,430.30	1,024,539,430.30	281,507,293.08	660,475,102.97	64.5%	364,064,327.33
12	Growing the Private Sector	602,089,447.84	602,089,447.84	115,821,849.23	283,048,204.74	47.0%	319,041,243.10
1210	Growing the Private Sector - General	602,089,447.84	602,089,447.84	115,821,849.23	283,048,204.74	47.0%	319,041,243.10
13	Reform of Government and Governance	15,689,184,762.34	20,189,765,061.34	2,989,141,768.07	10,745,505,692.08	53.2%	9,444,259,369.26
1310	Reform of Government and Governance - General	15,689,184,762.34	20,189,765,061.34	2,989,141,768.07	10,745,505,692.08	53.2%	9,444,259,369.26
17	Road	952,851,713.45	971,338,387.45	176,240,631.08	417,816,346.73	43.0%	553,522,040.72
1710	Road - General	952,851,713.45	971,338,387.45	176,240,631.08	417,816,346.73	43.0%	553,522,040.72
21	Oil and Gas Infrastructure	536,277,473.20	536,277,473.20	31,459,176.16	228,025,408.50	42.5%	308,252,064.70
2110	Oil and Gas Infrastructure - General	536,277,473.20	536,277,473.20	31,459,176.16	228,025,408.50	42.5%	308,252,064.70

Table 17: Overhead Expenditure by Programme

Abia State Government Budget Performance Report 2024 Q3 - Overhead Expenditure by Programme Classification

Code	Programme (Sector and Objective)	2024 Original Budget	2024 Revised Budget	2024 Q3 Performance	2024 Performance Year to Date (Q1-Q3)	% Performance Year to Date against 2024 Revised Budget	Balance (against Revised Budget)
	Total Overhead Expenditure	23,662,220,334.54		1,549,746,461.81	6,695,664,761.95	<u>31.4%</u>	14,604,488,766.59
01	Agriculture	31,053,740.00	46,053,740.00	-	2,786,872.00	6.1%	43,266,868.00
0101	Effective governance of the Agriculture Sector	31,053,740.00	46,053,740.00	-	2,786,872.00	6.1%	43,266,868.00
02	Societal Re-orientation	1,395,014,967.34	1,563,783,861.34	215,627,137.00	441,320,463.00	28.2%	1,122,463,398.34
0210	Societal Re-orientation - General	1,395,014,967.34	1,563,783,861.34	215,627,137.00	441,320,463.00	28.2%	1,122,463,398.34
03	Poverty Alleviation	23,828,000.00	38,828,000.00	3,124,900.00	4,574,900.00	11.8%	34,253,100.00
0310	Poverty Alleviation - General	23,828,000.00	38,828,000.00	3,124,900.00	4,574,900.00	11.8%	34,253,100.00
04	Health	168,952,498.00	267,147,598.00	21,958,500.00	66,125,446.56	24.8%	201,022,151.44
0401	Effective governance of the health system	168,952,498.00	267,147,598.00	21,958,500.00	66,125,446.56	24.8%	201,022,151.44
05	Education	2,325,523,958.00	2,399,823,958.00	229,331,786.00	614,491,891.89	25.6%	1,785,332,066.11
0501	Effective governance of the education system	2,325,523,958.00	2,399,823,958.00	229,331,786.00	614,491,891.89	25.6%	1,785,332,066.11
06	Housing and Urban Development	524,949,995.00	587,949,995.00	209,630,704.00	306,801,179.55	52.2%	281,148,815.45
0610	Housing and Urban Development - General	524,949,995.00	587,949,995.00	209,630,704.00	306,801,179.55	52.2%	281,148,815.45
07	Gender	197,413,200.00	232,413,200.00	18,998,000.00	57,607,000.00	24.8%	174,806,200.00
0710	Gender - General	197,413,200.00	232,413,200.00	18,998,000.00	57,607,000.00	24.8%	174,806,200.00
08	Youth	910,761,996.00	975,781,996.00	49,419,255.00	453,781,973.68	46.5%	522,000,022.32
0810	Youth - General	910,761,996.00	975,781,996.00	49,419,255.00	453,781,973.68	46.5%	522,000,022.32
09	Environmental Improvement	85,720,882.00	134,820,882.00	13,519,900.00	56,851,640.00	42.2%	77,969,242.00
0910	Environmental Improvement - General	85,720,882.00	134,820,882.00	13,519,900.00	56,851,640.00	42.2%	77,969,242.00
10	Water Resources and Rural Development	145,154,400.00	160,154,400.00	9,964,700.00	31,513,070.00	19.7%	128,641,330.00
1010	Water Resources and Rural Deve - General	145,154,400.00	160,154,400.00	9,964,700.00	31,513,070.00	19.7%	128,641,330.00
11	Information Communication and Technology	316,688,898.00	331,688,898.00	6,451,000.00	17,620,700.00	5.3%	314,068,198.00
1110	Information Communication and Technology - General	316,688,898.00	331,688,898.00	6,451,000.00	17,620,700.00	5.3%	314,068,198.00
12	Growing the Private Sector	29,574,200.00	62,626,300.00	5,971,300.00	12,835,124.41	20.5%	49,791,175.59
1210	Growing the Private Sector - General	29,574,200.00	62,626,300.00	5,971,300.00	12,835,124.41	20.5%	49,791,175.59
13	Reform of Government and Governance	17,337,084,886.00	14,221,134,286.00	750,248,354.81	4,577,755,145.61	32.2%	9,643,379,140.39
1310	Reform of Government and Governance - General	17,337,084,886.00	14,221,134,286.00	750,248,354.81	4,577,755,145.61	32.2%	9,643,379,140.39
17	Road	152,620,243.20	230,067,943.20	8,000,000.00	36,210,730.25	15.7%	193,857,212.95
1710	Road - General	152,620,243.20	230,067,943.20	8,000,000.00	36,210,730.25	15.7%	193,857,212.95
21	Oil and Gas Infrastructure	17,878,471.00	47,878,471.00	7,500,925.00	15,388,625.00	32.1%	32,489,846.00
2110	Oil and Gas Infrastructure - General	17,878,471.00	47,878,471.00	7,500,925.00	15,388,625.00	32.1%	32,489,846.00

Table 18: Capital Expenditure by Programme

Abia State Government Budget Performance Report 2024 Q3 - Capital Expenditure by Programme Classification

Code	Programme (Sector and Objective)	2024 Original Budget	2024 Revised Budget	2024 Q3 Performance	2024 Performance Year to Date (Q1-Q3)	% Performance Year to Date against 2024 Revised Budget	Balance (against Revised Budget)
	Total Capital Expenditure	475,741,548,393.00	475,571,548,393.00	45,798,252,111.70	128,147,349,067.31	<u>26.9%</u>	347,424,199,325.69
01	Agriculture	27,623,554,700.00	7,623,554,700.00	44,990,811.81	273,173,479.12	3.6%	7,350,381,220.88
0101	Effective governance of the Agriculture Sector	32,500,000.00	32,500,000.00	-	-	0.0%	32,500,000.00
0102	Development of the livestock value chain	465,715,000.00	465,715,000.00	-	-	0.0%	465,715,000.00
0103	Enhancement of food production and productivity	26,633,739,100.00	6,633,739,100.00	44,990,811.81	270,173,479.12	4.1%	6,363,565,620.88
0104	Reduction of post-harvest losses	93,000,600.00	93,000,600.00	-	2,000,000.00	2.2%	91,000,600.00
0107	Promotion of enabling environment for increased agricultural development	390,100,000.00	390,100,000.00	-	1,000,000.00	0.3%	389,100,000.00
0110	Agriculture Sector Expenditures Not Elsewhere Classified	8,500,000.00	8,500,000.00	-	-	0.0%	8,500,000.00
02	Societal Re-orientation	11,246,468,583.00	6,929,003,577.00	34,636,000.00	2,068,836,000.00	29.9%	4,860,167,577.00
0210	Societal Re-orientation - General	11,246,468,583.00	6,929,003,577.00	34,636,000.00	2,068,836,000.00	29.9%	4,860,167,577.00
03	Poverty Alleviation	1,166,100,600.00	539,100,600.00	-	57,782,500.00	10.7%	481,318,100.00
0310	Poverty Alleviation - General	1,166,100,600.00	539,100,600.00	-	57,782,500.00	10.7%	481,318,100.00
04	Health	77,306,333,528.00	67,143,530,917.00	741,713,180.98	2,386,128,307.98	3.6%	64,757,402,609.02
0401	Effective governance of the health system	8,100,000.00	5,062,497.00	-	-	0.0%	5,062,497.00
0402	Community engagement and participation in health	517,681,861.00	17,124,878,107.00	6,132,000.00	276,036,938.50	1.6%	16,848,841,168.50
0403	Enhancement of the delivery of Essential Package of Health Services (EPHS) to all citizens	45,604,990,000.00	23,451,818,760.00	-	1,000,000,000.00	4.3%	22,451,818,760.00
0405	Provision of adequate and modern health infrastructure for health services delivery	27,835,136,580.00	22,228,941,083.00	540,607,880.98	866,068,869.48	3.9%	21,362,872,213.52
0406	Provision of quality, affordable, available, and safe medicines, vaccines, and other health commodi	2,883,695,081.00	3,905,555,464.00	104,000,000.00	115,000,000.00	2.9%	3,790,555,464.00
0407	Evidence generation and utilisation	192,275,006.00	192,275,006.00	90,973,300.00	104,022,500.00	54.1%	88,252,506.00
0410	Health Sector Expenditures Not Elsewhere Classified	264,455,000.00	235,000,000.00	-	25,000,000.00	10.6%	210,000,000.00
05	Education	101,730,628,002.00	101,949,228,002.00	550,901,613.66	10,166,072,982.45	10.0%	91,783,155,019.55
0501	Effective governance of the education system	64,787,815,631.00	64,787,815,631.00	299,811,949.66	3,515,567,580.07	5.4%	61,272,248,050.93
0502	Increase in access, retention, and completion rate at all levels	125,425,306.00	140,425,306.00	-	-	0.0%	140,425,306.00
0504	Improved quality of teaching and learning outcomes	70,000,000.00	70,000,000.00	-	-	0.0%	70,000,000.00
0505	Adequate infrastructure at all levels	32,973,179,576.00	33,607,305,229.00	238,878,000.00	6,610,230,431.00	19.7%	26,997,074,798.00
0506	Improved education information management system (EIMS)	1,851,343,786.00	1,269,443,786.00	-	4,457,000.00	0.4%	1,264,986,786.00
0510	Education Sector Expenditures Not Elsewhere Classified	1,922,863,703.00	2,074,238,050.00	12,211,664.00	35,817,971.38	1.7%	2,038,420,078.62
06	Housing and Urban Development	50,789,504,131.00	48,560,861,704.29	6,726,268,261.04	9,398,121,893.33	19.4%	39,162,739,810.96
0610	Housing and Urban Development - General	50,789,504,131.00	48,560,861,704.29	6,726,268,261.04	9,398,121,893.33	19.4%	39,162,739,810.96
07	Gender	20,152,451,670.00	21,561,464,298.00	993,461,023.59	1,883,244,096.91	8.7%	19,678,220,201.09
0710	Gender - General	20,152,451,670.00	21,561,464,298.00	993,461,023.59	1,883,244,096.91	8.7%	19,678,220,201.09
08	Youth	10,025,772,599.00	3,550,772,599.00	48,900,000.00	271,445,000.00	7.6%	3,279,327,599.00
0810	Youth - General	10,025,772,599.00	3,550,772,599.00	48,900,000.00	271,445,000.00	7.6%	3,279,327,599.00
09	Environmental Improvement	3,543,025,000.00	5,413,697,363.00	466,437,748.00	590,861,617.40	10.9%	4,822,835,745.60
0910	Environmental Improvement - General	3,543,025,000.00	5,413,697,363.00	466,437,748.00	590,861,617.40	10.9%	4,822,835,745.60
10	Water Resources and Rural Development	7,404,461,311.00	7,170,488,453.70	658,698,950.00	1,023,062,357.08	14.3%	6,147,426,096.62
1010	Water Resources and Rural Deve - General	7,404,461,311.00	7,170,488,453.70	658,698,950.00	1,023,062,357.08	14.3%	6,147,426,096.62
11	Information Communication and Technology	11,958,206,035.00	2,912,687,183.00	37,656,458.94	65,210,958.94	2.2%	2,847,476,224.06
1110	Information Communication and Technology - General	11,958,206,035.00	2,912,687,183.00	37,656,458.94	65,210,958.94	2.2%	2,847,476,224.06
12	Growing the Private Sector	3,033,422,700.00	1,073,231,500.00	-	15,315,000.00	1.4%	1,057,916,500.00
1210	Growing the Private Sector - General	3,033,422,700.00	1,073,231,500.00	-	15,315,000.00	1.4%	1,057,916,500.00
13	Reform of Government and Governance	54,883,402,925.00	48,572,730,803.01	4,322,430,556.49	11,843,257,472.91	24.4%	36,729,473,330.10
1310	Reform of Government and Governance - General	54,883,402,925.00	48,572,730,803.01	4,322,430,556.49	11,843,257,472.91	24.4%	36,729,473,330.10
14	Power	2,485,240,745.00	-	-	-		-
1410	Power - General	2,485,240,745.00	-	-	-		-
16	Water Ways	311,274,994.00	121,274,994.00	-	-	0.0%	121,274,994.00
1610	Water Ways - General	311,274,994.00	121,274,994.00	-	-	0.0%	121,274,994.00
17	Road	88,388,329,499.00	149,096,329,499.00	31,162,157,507.19	87,718,028,196.08	58.8%	61,378,301,302.92
1710	Road - General	88,388,329,499.00	149.096.329.499.00	31,162,157,507,19	87.718.028.196.08	58.8%	61.378.301.302.92
21	Oil and Gas Infrastructure	3,693,371,371.00	3,353,592,200.00	10,000,000.00	386,809,205.11	11.5%	2,966,782,994.89
2110	Oil and Gas Infrastructure - General	3,693,371,371.00	3,353,592,200.00	10,000,000.00	386,809,205.11	11.5%	2,966,782,994.89

Table 19: Other Expenditure by Programme

Abia State Government Budget Performance Report 2024 Q3 - Other Expenditure by Programme Classification

Code	Programme (Sector and Objective)	2024 Original Budget	2024 Revised Budget	2024 Q3 Performance	2024 Porformanco	% Performance Year to Date against 2024 Revised Budget	Balance (against Revised Budget)
	Total Other Expenditure	20,000,000,000.00	18,203,500,000.00	6,139,155,709.35	11,219,034,006.29	<u>61.6%</u>	6,984,465,993.71
13	Reform of Government and Governance	20,000,000,000.00	18,203,500,000.00	6,139,155,709.35	11,219,034,006.29	61.6%	6,984,465,993.71
1310	Reform of Government and Governance - General	20,000,000,000.00	18,203,500,000.00	6,139,155,709.35	11,219,034,006.29	61.6%	6,984,465,993.71

2024 Quarter 3 Budget Performance Report

Appendix

1. Administrative Classification

Table 4, Total expenditure by administrative classification is a sum of the following Subheads of MDAs:

- A. Table 5 Personnel Expenditure
- B. Table 6 Overhead Expenditure
- C. Table 7 Capital Expenditure
- D. Table 8 Other Expenditure

2. Economic Classification

This section provides explanations to key expenditure items.

i. Consulting and Professional Services – General N44,038,428

This is the total payment in connection with the provision of various professional services to the State Government such as audit fees incurred and paid across various MDAs.

N49,000,000 ii. Recess Allowance The above cost line related to Abia State House of Assembly expenses

iii. Purchase of Motor Vehicles

This represents the total cost of official vehicles purchased for the members of Abia State Legislators and Abia State Task Force Operation.

iv. Purchase of Industrial Equipment

Cost of purchasing waste disposal assets for Abia State Environmental Protection Agency (ASEPA).

v. Provision of Electricity

This relates to various costs incurred on the ongoing power transformation in the state. For instance; stepping down of Power to 33.3KV in the State with the installation of 2x16 MVA.

vi. Provision of Infrastructure

Establishment of refuse dumpsite and landfill across Umuahia and Aba.

vii. Rehabilitation/Repairs – Public Schools

Ongoing rehabilitation of 51 public schools across the state. The project constitutes a rehabilitation of 3 public schools per Local Government.

viii. Research and Development

N82,032,000

N127,830,000

N299,811,950

N390,422,314

N1,845,912,500

N500,308,650

Development of master plan for Abia State including surveys, etc, oil and gas technical and operations data capture and management systems as well as revenue mobilization expenses.

ix. Monitoring and Evaluation

The above sum was spent as follows: Energy Audit of the State - N50 million, cost of logistics support and auxiliary expenses for the accreditation of Abia State University (ABSU) - N12.2 million, rapid response to environmental intervention and emergency - N14million.

x. Value Orientation/Sensitisation

N68 million was incurred on sensitization activities for basic health care provision fund, N20 million relates to multidisciplinary advocacies across all MDAs in the State, etc.

xi. Social Responsibility and Welfare Activities

This bucket covers for various social intervention projects/program of the State Government during the period. It also includes the provision for all the State's Performance for reward programs:

Abia State Economic Empowerment programme for the Vulnerable -Nigeria CARES- N1,564,963,656.59

Nigeria For Women -Abia State Women Economic empowerment Project (NFW)-N192,106,643.59

Special Project Activities for Indigent Women- N134,950,000.00

Purchase of Health Services for Vulnerable Population- N104,000,000.00 Poverty Alleviation (basic services and livelihood support) Project- N4,550,000.00

etc.

3. Programme Segment Classification:

- i.Societal Re-orientation: Total sum of N1,473,777,497.24 includes the personnel cost for the following Ministries, Department and Agencies: Judiciary, Abia State Orientation Agency, Abia State law Review and Reform Commission and Abia State Tourism Board, including payment of arrears to the Judicial Staff.
- ii.Education: N 2.86 Billion captured on the Effective Governance of the Education System includes N 2.33Billion personnel cost and N 229 Million Overhead. The balance is capital expense. The sum of N229,064,000 (Special intervention and capacity program) was incurred to provide tablets for special intervention and capacity building program for primary schools.
- iii.N 624 Million captured under Environmental Improvement General includes: N 144 million personnel cost, Capital of N 466 million and N13million overhead.
- iv.N 14.29Billion Captured under Reform of Governance includes: N2.99bn is the combined personnel cost for the entire MDAs, N 838 million Overhead cost, N6.13bn for servicing of public debts and N 4.32bn capital expenses for all Ministries, Departments and Agencies in the State.

N99,136,664

N2,002,980,300

N116,905,650

v.**Oil and Gas Infrastructure – General:** 48Million incurred under ASOPADEC captures cost incurred for the provision and maintenance of infrastructure in the oil producing community, (Personnel cost is N 31Million and Overhead cost is N7Million and N10 Million for Capital expenditure).