

EBONYI STATE GOVERNMENT, NIGERIA

BUDGET PERFORMANCE REPORT 2023, QUARTER 2 (APRIL. – JUNE)

28TH APRIL 2023

Contents

1	Summary of Performance	
1.A	Introduction	
1.B	Revenue Performance	
1.C	Recurrent Expenditure Performance	3
1.D	Capital Expenditure Performance	3
1.E	Conclusions	
2	Summary Fiscal Performance Graphs	5
3	Budget Reports	11
3.A	Summary	
3.B	Revenue by Administrative Classification	12
3.C	Revenue by Economic Classification	
3.D	Expenditure by Administrative Classification	17
3.E	Expenditure by Economic Classification	
3.F	Expenditure by Function	
3.G	Capital Expenditure by Project	45
	Reports : Budget Summary	11
	2: Total Revenue by Administrative Classification	
	3: Total Revenue by Economic Classification	
	l: Total Expenditure by Administrative Classification	
	5: Personnel Expenditure by Administrative Classification	
	5: Overhead Expenditure by Administrative Classification	
	7: Capital Expenditure by Administrative Classification	
	3: Other Expenditure by Administrative Classification	
	0: Total Expenditure by Economic Classification	
	1: Personnel Expenditure by Function	
	12: Overhead Expenditure by Function	
	13: Capital Expenditure by Function	
	4: Other Expenditure by Function	
I ault l	т. Ошы варышшы бут инспон	······ 44

1 Summary of Performance

1.A Introduction

This Budget Performance Report for Ebonyi State is prepared quarterly and issued within 4 weeks from the end of each quarter.

This report includes the approved budget appropriation for the year 2023 against each organizational unit for each of the core economic classification of expenditures (Personnel, Overheads, Capital, and Others); the actual expenditures for the 2nd Quarter (Q2), attributed to each organizational unit, as well as the cumulative expenditures for year to date, and balances against each of the revenue and expenditure appropriations. Quarter 2 performance is assessed against the 2023 Original Budget.

The core economic classifications refer to:

- Personnel Economic Sub-Account Type 21
- Overheads Economic Account Class 2202
- Capital Economic Sub-Account Type 23
- Others Economic Account Classes 2203-2209

This Budget Performance Report is produced by the Budget Department of the State Ministry of Finance and Economic Development and published on Ebonyi State Government website.

1.B Revenue Performance

For the 2nd Quarter of 2023, Ebonyi State Government had a decent performance across most categories. At aggregate level, a performance of 47.8% of budgeted revenue as at the end of the 2nd Quarter implies that the expected performance was down by 2.2% by the end of the 2nd Quarter. With a performance of 56% of projected revenue as at the end of the 2nd Quarter, the State's actual recurrent revenue is above its revenue projection by 6%. FAAC receipts at the end of the 2nd Quarter stood at 56.4%; this is above its projection by 6.4%.

The State's actual IGR collection as at the end of 2nd quarter of 2023 was 54.9% of the Final Budgetary figure. This is above the budgetary mark by 4.9%. This positive performance was expected as residents returned to their states of residence following the conclusion of the 2023 election leading to improved collections for the quarter. There was also an increased rush to pay for Land Use Fees and Complete payments for market stalls at the Ebonyi State International Market. This rush was due to people trying to complete their payments before the end of the last administration in May 2023.

Under Capital Receipts, Aids and Grants had a performance of 14% which is a shortfall of 36% from its projections. Implementation of programs such as the NG Cares and SABER programs are ongoing and following review by the World Bank which is expected in the 3rd Quarter, we expect to receive the grants as budgeted.

At the sectoral level, the Economic Sector led other sectors in terms of the share of its annual budgeted revenue realised at the end of the 2nd Quarter of the year. The sector realised 39.4% of it budgeted revenue for the year. The Social Sector followed Economic Sector, having generated up to 36.6% of the annual budgeted revenue of the sector. The Regional Sector followed the Social Sector by realising 29.1% of its sectoral budgeted revenue for the year, while the Law and Justice Sector realised up to 23.8% of the sector's budgeted revenue. The Administration Sector realised the least

proportion by performing up to 15.9% of the sector's annual budgeted revenue as at the end of 2^{nd} Quarter of 2023 fiscal year. At MDA level, only the Ministry of Lands and Survey met or exceeded its budgeted revenue figures as at the end of the 2^{nd} Quarter of the 2023 fiscal year with a performance of 261.8.% which is a surplus of 211.8% over the expected budgetary figure over the same period.

On aggregate Ebonyi State though enjoying a healthy performance through the 2nd Quarter did not fully meet expectations. We expect that to change in the 3rd Quarter as we expect increased inflows from FAAC due to removal of the fuel subsidy by the Federal Government.

1.C Recurrent Expenditure Performance

The actual recurrent expenditure of Ebonyi State within the 2nd Quarter of 2023 represents 24.7% of the annual aggregate budgeted recurrent expenditure. This performance is less than the 25% performance that is expected within each quarter (Assuming recurrent expenditure is spread out evenly over the 4 quarters). Payment of Gratuity which was expected to be paid in the 2nd Quarter of 2023 has been moved to the 3rd Quarter of 2023.

Disaggregating the recurrent expenditures of the State, in the 2nd Quarter, Personnel cost took up 18.6% of the budgeted personnel cost for the year based on the Budget. This level of performance is lower than the 25% mark for quarterly budget execution. At sectoral level, Administrative Sector led other sectors in the 2nd Quarter with 47.0% of the sector's annual budgeted personnel cost spent within the 2nd Quarter. The Law and Justice Sector followed with 26.5% performance in the 2nd Quarter, while the Regional Sector got the third position with 21.48% performance of its annual budgeted personnel cost within the 2nd Quarter. The Social and Economic Sector recorded the least performances of 20.52% and 6.89% respectively in the 2nd Quarter of 2023 fiscal year.

The State Government's performance in terms of overhead costs within the 2nd Quarter of the 2023 fiscal year stood at 32.97% of the budgeted total overhead cost for the year. At sectoral level, Administrative Sector led other sectors in the 2nd Quarter with 34.84% of the sector's budgeted annual overhead cost spent within the Quarter. Regional Sector followed with 23.08% of its budgeted annual overhead cost spent in the 2nd Quarter, while the Social Sector recorded a performance 16.96% of its budgeted annual overhead cost within the 2nd Quarter. The Economic and the Law and Justice Sector recorded the least performances with 11.30% and 10.46% respectively in the 2nd Quarter.

1.D Capital Expenditure Performance

Out of the Final budgeted Capital expenditure of N80,860,921,871.00 for the whole year of 2023, the sum of N12,297,631,926.63 billion was spent on Capital projects in the 2nd Quarter of the year. This amount spent represents 15.21% of the budgeted capital expenditures for the year, which is lower than the expected 25% performance per quarter for full implementation of the capital expenditure budget.

Unfortunately, major funds expected such as the SEBAR funds, and Airport Concession did not make it into the 2nd Quarter of 2023 affecting our Capital Expenditure performance for the period.

1.E Conclusions

Ebonyi State Government Plans to review its 2023 Budget to address issues concerning over and underbudgeting of different MDA line items. The State Government also expects increased inflows from FAAC with the removal of subsidy and the floating of the foreign exchange rate (which will lead to increased Exchange Rate Difference revenues) to help drive the Budget Performance of Ebonyi State Government for the rest of the 2023 calendar year.

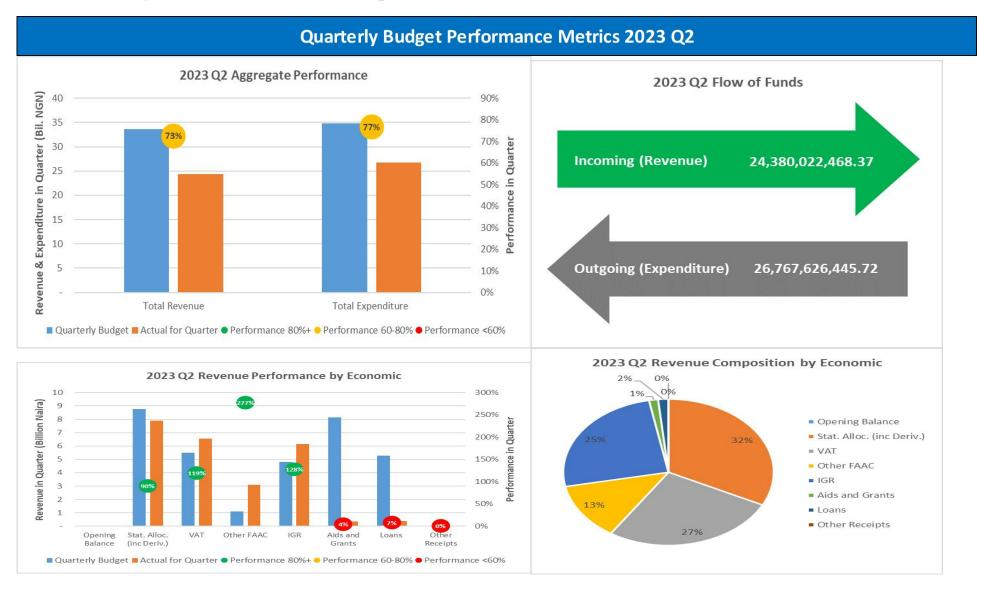
Chilles

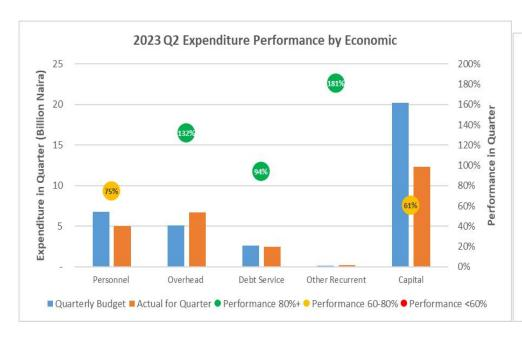
Quarter 2 Page | 3

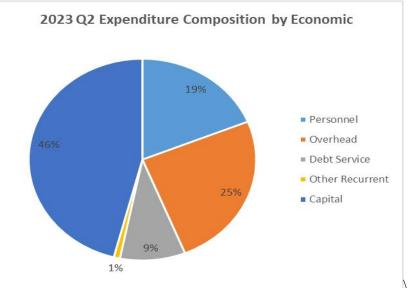
Chief Mrs. Chinwe Okah

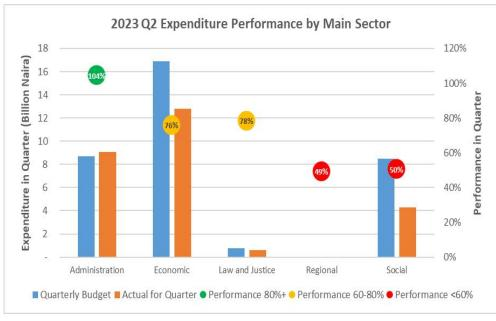
Honourable Commissioner for Budget, Planning, Research & Monitoring

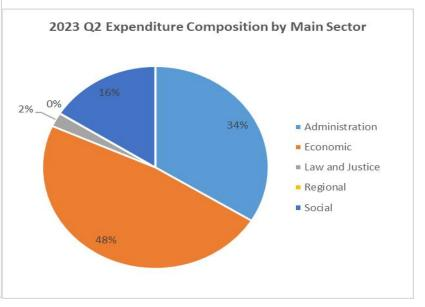
2 Summary Fiscal Performance Graphs

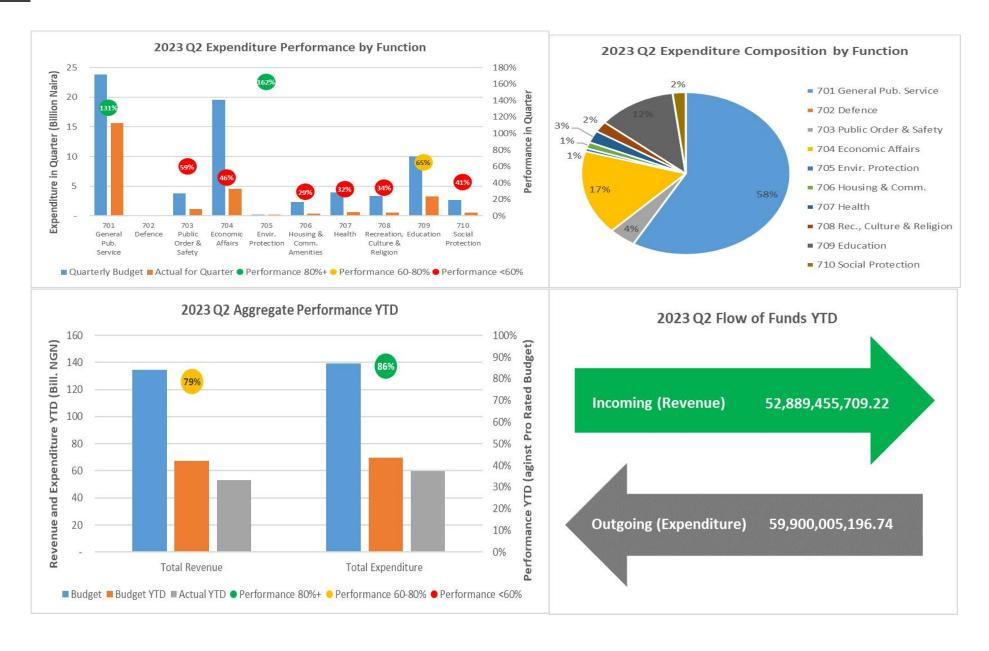


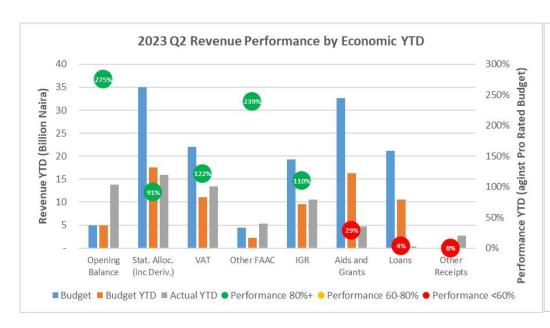


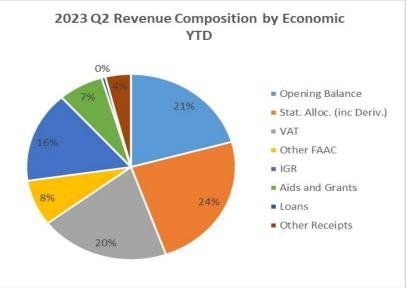


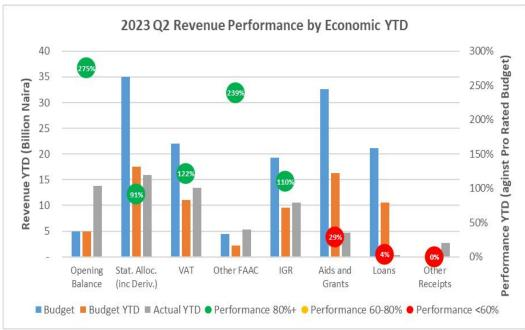


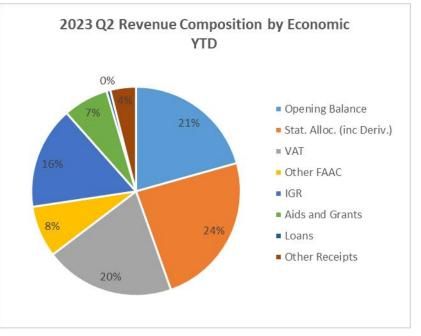




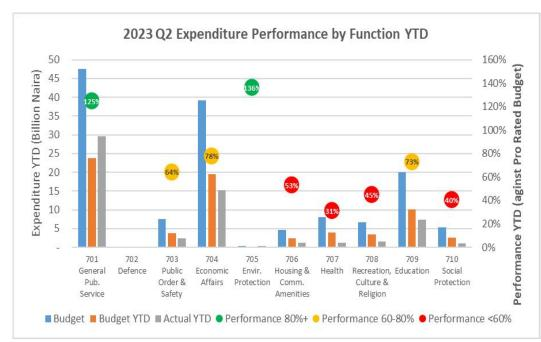


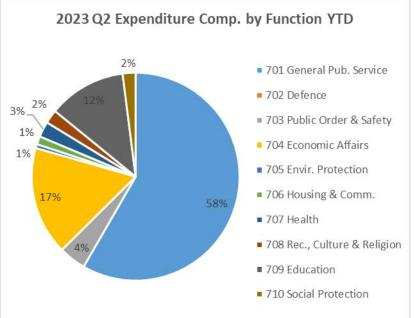












3 Budget Reports

3.A Summary

Table 1: Budget Summary

Ebonyi State Government 2023 Q2 Budget Performance Report - Summary

Item	2023 Original Budget	2023 Q2 Performance	2023 Performance Year to Date (Q1-Q2)	% Performance Year to Date against 2023 Original Budget	Balance (against Original Budget)
Opening Balance	5,000,000,000.00	-	13,761,610,211.97	275.2% -	8,761,610,211.97
Recurrent Revenue	80,668,945,640.00	23,655,970,968.37	45,202,600,174.94	56.0%	35,466,345,465.06
11 - GOVERNMENT SHARE OF FAAC	61,450,000,000.00	17,522,469,160.75	34,647,852,811.10	56.4%	26,802,147,188.90
12 - INDEPENDENT REVENUE	19,218,945,640.00	6,133,501,807.62	10,554,747,363.84	54.9%	8,664,198,276.16
Recurrent Expenditure	58,537,358,769.00	14,469,994,519.09	27,532,531,065.79	47.0%	31,004,827,703.21
21 - PERSONNEL COST (INCLUDING 2201 WHERE APPROPRIATE)	27,101,968,769.00	5,049,984,920.88	8,731,053,195.26	32.2%	18,370,915,573.74
22 - OTHER RECURRENT COSTS (EXCLUDING 2201)	31,435,390,000.00	9,420,009,598.21	18,801,477,870.53	59.8%	12,633,912,129.47
Breakdown of Other Recurrent Costs					
2202 - OVERHEAD COST	20,322,550,000.00	6,699,355,259.81	12,967,919,330.88	63.8%	7,354,630,669.12
OTHER RECURRENT (2203-2209)	11,112,840,000.00	2,720,654,338.40	5,833,558,539.65	52.5%	5,279,281,460.35
Transfer to Capital Account	27,131,586,871.00	9,185,976,449.28	31,431,679,321.12	115.8% -	4,300,092,450.12
Other Receipts	53,729,335,000.00	724,051,500.00	7,686,855,534.28	14.3%	46,042,479,465.72
13 - AID AND GRANTS	32,602,170,000.00	338,861,500.00	4,664,639,300.00	14.3%	27,937,530,700.00
14 - CAPITAL DEVELOPMENTFUND (CDF) RECEIPTS	21,127,165,000.00	385,190,000.00	3,022,216,234.28	14.3%	18,104,948,765.72
Capital Expenditure	80,860,921,871.00	12,297,631,926.63	32,367,474,130.95	40.0%	48,493,447,740.05
23 - CAPITAL EXPENDITURE	80,860,921,871.00	12,297,631,926.63	32,367,474,130.95	40.0%	48,493,447,740.05
Total Revenue (including OB)	139,398,280,640.00	24,380,022,468.37	66,651,065,921.19	47.8%	72,747,214,718.81
Total Expenditure	139,398,280,640.00	26,767,626,445.72	59,900,005,196.74	43.0%	79,498,275,443.26

3.B Revenue by Administrative Classification

Table 2: Total Revenue by Administrative Classification

Ebonyi State Government Budget Performance Report 2023 Q2 - Total Revenue by Administrative Classification

11,003,000,000 13,444,741,00 15,9% 97,5	Code	Adminstrative Unit	2023 Original Budget	2023 Q2 Performance	2023 Performance Year to Date (Q1-Q2)	% Performance Year to Date against 2023 Original Budget	Balance (against Original Budget)
101100000000 Commor's Office State State Government State State State Government Stat		<u>Total Revenue</u>	<u>134,398,280,640.00</u>	24,380,022,468.37	52,889,455,709.22		81,508,824,930.78
101119901010 Office of SA to Covernor on ICT 91,171,7734,10 6,300,000,00 6,300,000,00 6,9% 99							97,588,285.10
10.000.000 Department of Atthudhal Change 1.000.00 36,000.00 73,000.00 37,000.							84,883,734.10
015100000000 Office of Secretary the Stafe Government 196,800.00 36,000.00 73,000.00 37,19% 101500100100 Office of Secretary the Stafe Government 196,800.00 36,000.00 73,000.00 37,19% 1015000000000 Office of the Head of Service 24,600,492.00 9,392,506.00 12,091,741.00 49,29% 12,5 1025001010 Office of the Head of Service 24,600,492.00 9,392,506.00 12,091,741.00 49,29% 12,5 104000000000 Office of the Head of Service 24,600,492.00 3,392,506.00 12,091,741.00 49,29% 12,0 104000000000 Office of Auditor General 72,000.00 -	011106900100	Office of SA to Governor on ICT	91,171,734.10	6,300,000.00	6,300,000.00	6.9%	84,871,734.10
015101010100 Office of Secretry the State Government 196,800.00 36,000.00 73,000.00 37,1% 012500101000 Office of the Head of Service 24,600,492.00 9,302,506.00 12,091,741.00 49,2% 12,011400000000 Office of Published of Service 27,000.00 7,300.00 12,091,741.00 49,2% 12,0114000000000 Office of Auditor General 7,000.00 7,300.00 7,300.00 12,091,741.00 49,2% 12,0114000000000 Office of Auditor General 7,000.00 7,300.00 7,300.00 12,091,741.00 49,2% 12,0114000000000 Office of Auditor General 7,000.00 7,300.00 7,	011118800100	Department of Attitudinal Change	12,000.00	-	-	0.0%	12,000.00
012500000000 Office of the Head of Service 24,600,492.00 9,392,506.00 12,091,741.00 49.2% 12,001,000000000 24,600,492.00 9,392,506.00 12,091,741.00 49.2% 12,001,0000000000 24,0000000000 24,00000000000 24,000000000000 24,000000000000 24,0000000000000 24,000000000000000000000000000000000000	016100000000						123,800.00
012500100100 Office of he Head of Service 24,60,492.00 3,932,306.00 12,091,741.00 49.2% 12,010000000 07,000000000 07,000000000 07,000000000 07,0000000000	016100100100	Office of Secretary the State Government	196,800.00	36,000.00	73,000.00	37.1%	123,800.00
0.14000000000 Office of Auditor General 72,000.00 - - 0.0%	012500000000	Office of the Head of Service	24,600,492.00	9,392,506.00	12,091,741.00	49.2%	12,508,751.00
Display	012500100100	Office of the Head of Service	24,600,492.00	9,392,506.00	12,091,741.00	49.2%	12,508,751.00
133,668,858,139.19 24,296,472,531.56 52,669,752,603.64 39.4% 80,999.1	014000000000	Office of Auditor General	72,000.00	-	-	0.0%	72,000.00
D21500000000 Ministry of Agriculture and Natural Resources 193,162,272.00 329,389.77 1,222,689.77 0.6% 191,9 D2150100100 Ministry of Agriculture and Natural Resources 1,162,272.00 329,389.77 1,222,689.77 1,00% D2150100100 Eboryl State Fertilizer and Orientical Co. Ltd. 192,000,000.00 - 0.0% 192,000,000.00 D22000000000 Ministry of Finance and Economic Development 130,176,536,916.42 23,711,557,164.44 51,488,183,303.90 39.6% 78,688,3 D22000000000 Ministry of Gromence and Economic Development 123,019,869,450.01 22,356,439,364.15 48,470,569,594.33 39.4% 47,549,000,000 D2200000000 Ministry of Commerce and Industry 17,56,686,466.41 1,355,117,900.29 3,017,486,348.97 42.2% 4,139 D2220001000 Ministry of Commerce and Industry 42,440,007.00 9,809,250.00 12,543,150.00 29.6% 29,800,000 D22200100100 Ministry of Commerce and Industry 42,440,007.00 9,809,250.00 12,543,150.00 29.6% 29,800,000 D22400100100 Ministry of Works and Transport 45,862,440.00 9,027,200.00 20,889,400.00 45.5% 24,000,000 D23400100100 Ministry of Works and Transport 45,862,440.00 9,027,200.00 20,889,400.00 45.5% 24,000,000,000 D2360010010 Ministry of Works and Transport 45,660,000.00 - 160,000.00 3,9% 3,800,000 D23600100100 Ministry of Culture and Tourism 4,056,000.00 - 160,000.00 3,9% 3,800,000 D23600100100 Ministry of Lands and Survey 147,773,562.55 215,566,870.21 386,941,714.33 261,89% 299,1000,000 D2300000000 Ministry of Lands and Survey 13,171,200.00 143,000.00 261,000.00 2.0% 12,900,000 D2200000000 Ministry of Solid Mineral Development Communities 3,045,855,741.22 350,040,657.14 759,551,345.64 24.9% 2,286,000,000 D2200000000 Ministry of Solid Mineral Development Communities 3,045,855,741.22 350,040,657.14 759,551,345.64 24.9% 2,286,000,000 2.000,000 2.000000000 2.0000000000 2.0000000000	014000100100	Office of Auditor General - State	72,000.00	•		0.0%	72,000.00
02150010010 Ministry of Agriculture and Natural Resources 1,162,272.00 329,389.77 1,222,669.77 105.2%	020000000000	Economic Sector	133,668,858,139.19	24,296,473,531.56	52,669,752,603.64	39.4%	80,999,105,535.55
021511000100 Ebonyl State Fertilizer and Chemical Co. Ltd. 192,000,000.00 Ministry of Finance and Economic Development 130,176,536,916.42 23,711,557,164.44 51,488,183,303.90 39,6% 78,688,7 78,688,7 02200070010 Office of the Accountant General 123,019,850,450.01 22,356,439,264.15 48,470,696,954.93 39,4% 74,549 02200080010 Internal Reverue Board 7,156,686,466.41 1,355,117,900.29 3,017,486,348.97 42.2% 4,139 022200000000 Ministry of Commerce and Industry 42,440,007.00 9,809,250.00 12,543,150.00 29,6% 29,8 023400000000 Ministry of Works and Transport 45,862,440.00 9,027,200.00 20,889,400.00 45,5% 24,023400000000 Ministry of Works and Transport 45,862,440.00 9,027,200.00 20,889,400.00 45,5% 24,023600000000 Ministry of Culture and Tourism 4,056,000.00 Ministry of Culture and Tourism 4,056,000.00 Ministry of Culture and Tourism 4,056,000.00 Ministry of Lords and Survey 147,773,562.55 215,566,870.21 386,941,714.33 261,8% 239,1200000000 Ministry of Lords and Survey 147,773,562.55 215,566,870.21 386,941,714.33 261,8% 239,1200000000 Ministry of Power and Energy 13,171,200.00 143,000.00 261,000.00 2.0% 12,9200000000 12,9200000000 Ministry of Power and Energy 13,171,200.00 143,000.00 261,000.00 2.0% 12,9200000000 12	021500000000	Ministry of Agriculture and Natural Resources	193,162,272.00	329,389.77	1,222,689.77	0.6%	191,939,582.23
1022000000000 Ministry of Finance and Economic Development 130,176,536,916.42 23,711,557,164.44 51,488,183,303.90 39,696 78,688,30 20200000000 Tirernal Reveruse Board 123,019,856,945.01 22,356,439,264.15 48,470,696,954.93 39,4% 74,549 42,296 42,296 42,296 42,296 42,296 42,296 42,296 42,440,007.00 9,809,250.00 12,543,150.00 29,696 29,800,2200000000 Ministry of Commerce and Industry 42,440,007.00 9,809,250.00 12,543,150.00 29,696 29,800,2200,0000000 Ministry of Works and Transport 45,862,440.00 9,027,200.00 20,889,400.00 45,596 24,900,23600000000 Ministry of Works and Transport 45,862,440.00 9,027,200.00 20,889,400.00 45,596 24,900,23600000000 Ministry of Culture and Tourism 4,056,000.00 - 160,000.00 3,996 3,800,2500,000 4,000,000 - 160,000.00 3,996 3,800,2500,000 4,000,000 - 160,000.00 3,996 3,800,2500,000 4,000,000 - 160,000.00 3,996 3,800,2500,000 4,000,000 - 160,000.00 3,996 3,800,000 - 160,000.00 3,996 3,800,000 - 160,000.00 3,996 3,800,000 - 160,000.00 3,996 3,800,000 - 160,000.00 3,996 3,800,000 - 160,000.00 3,996 3,800,000 - 160,000.00 3,996 3,800,000 - 160,000.00 3,996 3,800,000 - 160,000.00 3,996 3,800,000 - 160,000.00 3,996 3,800,000 - 160,000.00 3,996 3,800,000 - 160,000.00 3,996 3,800,000,000 - 160,000.00 3,996 3,800,000,000 - 160,000.00 3,996 3,800,000,000 3,996 3,800,000,000 3,996 3,896 3,996,000,000 3,996 3,800,000,000 3,996 3,896,000,000 3,996 3,896,000,000 3,996 3,896,000,000 3,996 3,896,000,000 3,996 3,896,000,000 3,996 3,896,000,000 3,996 3,896,000,000 3,996 3,896,000,000 3,996 3,896,000,000 3,996 3,896,000,000 3,996 3,896,000,000 3,996 3,996,000 3,996,000 3,996,000 3,996,000 3,996,000 3,996,000 3,996,000 3,996,000 3,996,000 3,996,000 3,996,000 3,996,000 3,996,000 3,996,000 3,996,000 3,996,000 3,9	021500100100	Ministry of Agriculture and Natural Resources	1,162,272.00	329,389.77	1,222,689.77	105.2%	- 60,417.77
022000700100 Office of the Accountant General 123,019,850,450.01 22,356,439,264.15 48,470,696,954.93 39.4% 74,549 02200000000 Internal Reveruse Board 7,155,665,466.41 1,355,117,900.29 3,017,486,348.97 42.2% 42,440,007.00 9,809,250.00 12,543,150.00 29.6% 29.8% 022200100100 Ministry of Commerce and Industry 42,440,007.00 9,809,250.00 12,543,150.00 29.6% 29.8% 0220100100 Ministry of Works and Transport 45,862,440.00 9,027,200.00 20,889,400.00 45.5% 224,002340000000 Ministry of Works and Transport 45,862,440.00 9,027,200.00 20,889,400.00 45.5% 224,0023400000000 Ministry of Culture and Tourism 4,056,000.00 - 160,000.00 3.9% 3.8 022600000000 Ministry of Culture and Tourism 4,056,000.00 - 160,000.00 3.9% 3.8 022600000000 Ministry of Lands and Survey 147,773,562.35 215,566,870.21 386,941,714.33 261.8% - 239,10260000000 Ministry of Lands and Survey 147,773,562.35 215,566,870.21 386,941,714.33 261.8% - 239,10260000000 Ministry of Power and Energy 13,171,200.00 143,000.00 261,000.00 2.0% 12,00220000000 12,00000000 12,000000000 12,000000000 12,000000000 12,0000000000 12,000000000000000000000000000000000000	021511000100	Ebonyi State Fertilizer and Chemical Co. Ltd.	192,000,000.00		-	0.0%	192,000,000.00
122,007001010 Office of the Accountant General 123,019,850,450.01 22,356,439,264.15 48,470,965,954.93 39,4% 74,549 02200000000 Internal Revenue Board 7,156,686,466.41 1,355,117,900.29 3,017,466,348.97 42.2% 44,139 022200000000 Ministry of Commerce and Industry 42,440,007.00 9,809,250.00 12,543,150.00 29,6% 29,800 022200100100 Ministry of Commerce and Industry 42,440,007.00 9,809,250.00 12,543,150.00 29,6% 29,800 20,800	022000000000	Ministry of Finance and Economic Development	130,176,536,916.42	23,711,557,164.44	51,488,183,303.90	39.6%	78,688,353,612.52
022000800100 Internal Revenue Board 7,156,686,466.41 1,355,117,000.29 3,017,486,348.97 42.2% 4,139 022200100100 Ministry of Commerce and Industry 42,440,007.00 9,809,250.00 12,543,150.00 29.6% 29.8 02340000000 Ministry of Works and Transport 45,862,440.00 9,027,200.00 20,889,400.00 45.5% 24.9 02340101010 Ministry of Works and Transport 45,862,440.00 9,027,200.00 20,889,400.00 45.5% 24.9 02340000000 Ministry of Works and Transport 45,862,440.00 9,027,200.00 20,889,400.00 45.5% 24.9 02340010100 Ministry of Works and Tourism 4,056,000.00 - 160,000.00 3.9% 3.8 023600100100 Ministry of Lands and Survey 41,7773,562.55 215,566,870.21 386,941,714.33 261.8% 239,1 023100000000 Ministry of Power and Energy 13,171,200.00 143,000.00 261,000.00 2.0% 12,0021001010 Ministry of Power and Energy 13,171,200.00 143,000.00 261,000.00 2.0% 12,0027200000000 Ministry of Solid Mineral Development Communities 3,045,855,741.22 350,040,657.14 759,551,345.64 24.9% 2,286,0000000000 2,000000000 2,0000000000	022000700100	Office of the Accountant General				39.4%	74,549,153,495.08
022200100100 Ministry of Commerce and Inclustry 42,440,007.00 9,809,250.00 12,543,150.00 29,6% 29,023,40000000 Ministry of Works and Transport 45,862,440.00 9,027,200.00 20,889,400.00 45,5% 24,9 02360000000 Ministry of Works and Transport 45,662,440.00 9,027,200.00 20,889,400.00 45,5% 24,00 02360000000 Ministry of Culture and Tourism 4,056,000.00 - 160,000.00 3.9% 3,8 023600100100 Ministry of Lands and Survey 147,773,562.55 215,566,870.21 386,941,714.33 261.8% - 239,100,000 023100100100 Ministry of Lands and Survey 147,773,562.55 215,566,870.21 386,941,714.33 261.8% - 239,202,310,000,000 023100100100 Ministry of Power and Energy 13,171,200.00 143,000.00 261,000.00 2.0% 12,9 02720000000 Ministry of Solid Mineral Development Communities 3,045,855,741.22 350,040,657.14 759,551,345.64 24,9% 2,286,300000000 031800000000 Law and Justice Sector 69,379,715.98 8,138,717.67 16,51,108.	022000800100	Internal Revenue Board				42.2%	4,139,200,117.44
022200100100 Ministry of Commerce and Inclustry 42,440,007.00 9,809,250.00 12,543,150.00 29,6% 29,00240000000 Ministry of Works and Transport 45,862,440.00 9,027,200.00 20,889,400.00 45,5% 24,9 02360000000 Ministry of Vorks and Transport 45,662,440.00 9,027,200.00 20,889,400.00 45,5% 24,002,000 20,889,400.00 45,5% 24,002,000 20,000,000 45,5% 24,002,000 20,000,000 45,5% 24,002,000 20,000,000 45,5% 24,000,000 20,000,000 45,5% 24,000,000 20,000,000 45,5% 24,000,000 20,000,000 3,9% 3,8 3,8 26,000,000 3,9% 3,8 26,000,000 3,9% 3,8 26,000,000 3,9% 3,8 26,000,000 3,9% 3,8 26,000,000 3,9% 3,8 26,000,000 3,9% 3,8 26,000,000 3,9% 3,8 23,000,000 3,9% 3,0 25,000,000 3,000,000 20,000,000 3,000,000 20,000,000 20,000,000 20,000,000 20,000,000 20,000,00	022200000000	Ministry of Commerce and Industry	42,440,007.00	9,809,250.00	12,543,150.00	29.6%	29,896,857.00
02340000000 Ministry of Works and Transport 45,862,440.00 9,027,200.00 20,889,400.00 45.5% 24,9 023400100100 Ministry of Works and Transport 45,862,440.00 9,027,200.00 20,889,400.00 45.5% 24,0 02360000000 Ministry of Culture and Tourism 4,056,000.00 - 160,000.00 3.9% 3,8 02600000000 Ministry of Lands and Survey 147,773,562.55 215,566,870.21 386,941,714.33 261.8% - 239,1 02310000000 Ministry of Lands and Survey 147,773,562.55 215,566,870.21 386,941,714.33 261.8% - 239,1 02310000000 Ministry of Power and Energy 13,171,200.00 143,000.00 261,000.00 2.0% 12,9 02720000000 Ministry of Solid Mineral Development Communities 3,045,855,741.22 350,040,657.14 759,551,345.64 24.9% 2,286,3 027200100100 Ministry of Solid Mineral Development Communities 3,045,855,741.22 350,040,657.14 759,551,345.64 24.9% 2,286,3 027200100100 Ministry of Solid Mineral Development Communiti							29,896,857.00
023400100100 Ministry of Works and Transport 45,862,440.00 9,027,200.00 20,889,400.00 45.5% 24,026,000.00 02360000000 Ministry of Culture and Tourism 4,056,000.00 - 160,000.00 3.9% 3,8 02600000000 Ministry of Lands and Survey 147,773,562.55 215,566,870.21 386,941,714.33 261.8% - 239,1 023100000000 Ministry of Lands and Survey 147,773,562.55 215,566,870.21 386,941,714.33 261.8% - 239,1 023100000000 Ministry of Power and Energy 13,171,200.00 143,000.00 261,000.00 2.0% 12,9 027200000000 Ministry of Solid Mineral Development Communities 3,045,855,741.22 350,040,657.14 759,551,345.64 24.9% 2,286,3 0270010010 Ministry of Solid Mineral Development Communities 3,045,855,741.22 350,040,657.14 759,551,345.64 24.9% 2,286,3 031800000000 Law and Justice Sector 69,379,715.98 8,138,717.67 16,515,08.22 23.8% 52,8 031805100100 The State Judiciary 27,695,76	023400000000	Ministry of Works and Transport	45.862,440.00	9,027,200,00	20,889,400.00	45.5%	24,973,040.00
02360000000 Ministry of Culture and Tourism 4,056,000.00 - 160,000.00 3.9% 3,8 02360100100 Ministry of Culture and Tourism 4,056,000.00 - 160,000.00 3.9% 3,8 02600000000 Ministry of Lands and Survey 147,773,562.55 215,566,870.21 386,941,714.33 261.8% - 239,1 02310000000 Ministry of Lands and Survey 147,773,562.55 215,566,870.21 386,941,714.33 261.8% - 239,2 02310000000 Ministry of Power and Energy 13,171,200.00 143,000.00 261,000.00 2.0% 12,9 027200000000 Ministry of Solid Mineral Development Communities 3,045,855,741.22 350,040,657.14 759,551,345.64 24.9% 2,286,000.00 027200100100 Ministry of Solid Mineral Development Communities 3,045,855,741.22 350,040,657.14 759,551,345.64 24.9% 2,286,000.00 031800000000 Law and Justice Sector 69,379,715.98 8,138,717.67 16,515,146.22 23.8% 52,8 031805100100 State High Court 27,695,760.00 <	023400100100					45,5%	24,973,040.00
023600100100 Ministry of Culture and Tourism 4,056,000.00 - 160,000.00 3.9% 3. 026000000000 Ministry of Lands and Survey 147,773,562.55 215,566,870.21 386,941,714.33 261.8% - 239,1 023100000000 Ministry of Lands and Survey 147,773,562.55 215,566,870.21 386,941,714.33 261.8% - 239,1 023100000000 Ministry of Power and Energy 13,171,200.00 143,000.00 261,000.00 2.0% 12,9 027200000000 Ministry of Solid Mineral Development Communities 3,045,855,741.22 350,040,657.14 759,551,345.64 24.9% 2,286,3 027200100100 Ministry of Solid Mineral Development Communities 3,045,855,741.22 350,040,657.14 759,551,345.64 24.9% 2,286,3 03000000000 Law and Justice Sector 69,379,715.98 8,138,717.67 16,515,108.22 23.8% 52,8 031800000000 The State Judiciary 27,695,760.00 5,477,432.22 10,798,472.77 39.0% 16,8 032600000000 Ministry of Justice 41,683,955.98	023600000000					3.9%	3,896,000.00
026000100100 Ministry of Lands and Survey 147,773,562.55 215,566,870.21 386,941,714.33 261.8% 239,00000000 023100000000 Ministry of Power and Energy 13,171,200.00 143,000.00 261,000.00 2.0% 12,9 027200000000 Ministry of Solid Mineral Development Communities 3,045,855,741.22 350,040,657.14 759,551,345.64 24.9% 2,286,3 027200100100 Ministry of Solid Mineral Development Communities 3,045,855,741.22 350,040,657.14 759,551,345.64 24.9% 2,286,3 03000000000 Law and Justice Sector 69,379,715.98 8,138,717.67 16,515,108.22 23.8% 52,8 03180000000 The State Judiciary 27,695,760.00 5,477,432.22 10,798,472.77 39.0% 16,8 032600000000 Ministry of Justice 27,695,760.00 5,477,432.22 10,798,472.77 39.0% 16,8 032600100100 Ministry of Justice 41,683,955.98 2,661,285.45 5,716,635.45 13.7% 35,9 040000000000 Regional Sector 190,559,197.01 23,001,101.54 55,511,165	023600100100	Ministry of Culture and Tourism				3.9%	3,896,000,00
026000100100 Ministry of Lands and Survey 147,773,562.55 215,566,870.21 386,941,714.33 261.8% 239 023100000000 Ministry of Power and Energy 13,171,200.00 143,000.00 261,000.00 2.0% 12,9 027200000000 Ministry of Solid Mineral Development Communities 3,045,855,741.22 350,040,657.14 759,551,345.64 24.9% 2,286,3 02720100100 Ministry of Solid Mineral Development Communities 3,045,855,741.22 350,040,657.14 759,551,345.64 24.9% 2,286,3 03000000000 Law and Justice Sector 69,379,715.98 8,138,717.67 16,515,108.22 23.8% 52,8 03180000000 The State Judiciary 27,695,760.00 5,477,432.22 10,798,472.77 39.0% 16,8 032600000000 Ministry of Justice 41,683,955.98 2,661,285.45 5,716,635.45 13.7% 35,9 04000000000 Regional Sector 190,559,197.01 23,001,101.54 55,511,165.96 29.1% 135,0	026000000000	Ministry of Lands and Survey	147,773,562,55	215,566,870,21	386,941,714,33	261.8%	239,168,151.78
023100000000 Ministry of Power and Energy 13,171,200.00 143,000.00 261,000.00 2.0% 12,9 023100100100 Ministry of Power and Energy 13,171,200.00 143,000.00 261,000.00 2.0% 12,000.00 027200000000 Ministry of Solid Mineral Development Communities 3,045,855,741.22 350,040,657.14 759,551,345.64 24.9% 2,286,3 027200100100 Ministry of Solid Mineral Development Communities 3,045,855,741.22 350,040,657.14 759,551,345.64 24.9% 2,286,3 03000000000 Law and Justice Sector 69,379,715.98 8,138,717.67 16,515,108.22 23.8% 52,8 031800000000 The State Judiciary 27,695,760.00 5,477,432.22 10,798,472.77 39.0% 16,8 032600000000 State High Court 27,695,760.00 5,477,432.22 10,798,472.77 39.0% 16,8 032600100100 Ministry of Justice 41,683,955.98 2,661,285.45 5,716,635.45 13.7% 35,9 04000000000 Regional Sector 190,559,197.01 23,001,101.54 55,511,165.96	026000100100					261.8%	- 239,168,151,78
023100100100 Ministry of Power and Energy 13,171,200.00 143,000.00 261,000.00 2.0% 12,00720000000 027200000000 Ministry of Solid Mineral Development Communities 3,045,855,741.22 350,040,657.14 759,551,345.64 24.9% 2,286,3 027200100100 Ministry of Solid Mineral Development Communities 3,045,855,741.22 350,040,657.14 759,551,345.64 24.9% 2,286,3 030000000000 Law and Justice Sector 69,379,715.98 8,138,717.67 16,515,108.22 23.8% 52,8 031800000000 The State Judiciary 27,695,760.00 5,477,432.22 10,798,472.77 39.0% 16,8 032600000000 Ministry of Justice 27,695,760.00 5,477,432.22 10,798,472.77 39.0% 16,8 032600100100 Ministry of Justice 41,683,955.98 2,661,285.45 5,716,635.45 13.7% 35,0 040000000000 Regional Sector 190,559,197.01 23,001,101.54 55,511,165.96 29.1% 135,0							12,910,200.00
027200000000 Ministry of Solid Mineral Development Communities 3,045,855,741.22 350,040,657.14 759,551,345.64 24.9% 2,286,3 027200100100 Ministry of Solid Mineral Development Communities 3,045,855,741.22 350,040,657.14 759,551,345.64 24.9% 2,286,3 03000000000 Law and Justice Sector 69,379,715.98 8,138,717.67 16,515,108.22 23.8% 52,8 0318001000 The State Judiciary 27,695,760.00 5,477,432.22 10,798,472.77 39.0% 16,8 03260000000 Ministry of Justice 27,695,760.00 5,477,432.22 10,798,472.77 39.0% 16,9 032600100100 Ministry of Justice 41,683,955.98 2,661,285.45 5,716,635.45 13.7% 35,9 04000000000 Regional Sector 190,559,197.01 23,001,101.54 55,511,165.96 29.1% 135,0							12,910,200.00
027200100100 Ministry of Solid Mineral Development Communities 3,045,855,741.22 350,040,657.14 759,551,345.64 24.9% 2,286, 03000000000 Law and Justice Sector 69,379,715.98 8,138,717.67 16,515,108.22 23.8% 52,8 031800000000 The State Judiciary 27,695,760.00 5,477,432.22 10,798,472.77 39.0% 16,8 032600000000 Ministry of Justice 27,695,760.00 5,477,432.22 10,798,472.77 39.0% 16,8 032600000000 Ministry of Justice 41,683,955.98 2,661,285.45 5,716,635.45 13.7% 35,9 04000000000 Regional Sector 190,559,197.01 23,001,101.54 55,511,165.96 29.1% 135,0							2,286,304,395.58
03000000000 Law and Justice Sector 69,379,715.98 8,138,717.67 16,515,108.22 23.8% 52,8 031800000000 The State Judiciary 27,695,760.00 5,477,432.22 10,798,472.77 39.0% 16,8 03180010010 State High Court 27,695,760.00 5,477,432.22 10,798,472.77 39.0% 16 032600000000 Ministry of Justice 41,683,955.98 2,661,285.45 5,716,635.45 13.7% 35,9 04000000000 Regional Sector 190,559,197.01 23,001,101.54 55,511,165.96 29.1% 135,0							2,286,304,395.58
031800000000 The State Judiciary 27,695,760.00 5,477,432.22 10,798,472.77 39.0% 16,8 031805100100 State High Court 27,695,760.00 5,477,432.22 10,798,472.77 39.0% 16,8 032600000000 Ministry of Justice 41,683,955.98 2,661,285.45 5,716,635.45 13.7% 35,9 032600100100 Ministry of Justice 41,683,955.98 2,661,285.45 5,716,635.45 13.7% 35,0 040000000000 Regional Sector 190,559,197.01 23,001,101.54 55,511,165.96 29.1% 135,0							52,864,607.76
031805100100 Statle High Court 27,695,760.00 5,477,432.22 10,798,472.77 39.0% 16,032600000000 Ministry of Justice 41,683,955.98 2,661,285.45 5,716,635.45 13.7% 35,000,0000000 Ministry of Justice 41,683,955.98 2,661,285.45 5,716,635.45 13.7% 35,000,000,000 Modern Sector 190,559,197.01 23,001,101.54 55,511,165.96 29.1% 135,00		Control of the Contro					16,897,287.23
032600000000 Ministry of Justice 41,683,955.98 2,661,285.45 5,716,635.45 13.7% 35,9 032600100100 Ministry of Justice 41,683,955.98 2,661,285.45 5,716,635.45 13.7% 35,000,000,000 040000000000 Regional Sector 190,559,197.01 23,001,101.54 55,511,165.96 29.1% 135,00		,					16,897,287.23
032600100100 Ministry of Astice 41,683,955.98 2,661,285.45 5,716,635.45 13.7% 35,040000000000 040000000000 Regional Sector 190,559,197.01 23,001,101.54 55,511,165.96 29.1% 135,0							35,967,320.53
04000000000 Regional Sector 190,559,197.01 23,001,101.54 55,511,165.96 29.1% 135,0							35,967,320,53
							135,048,031.05
						S. C.	135,048,031.05
							135,048,031.05

Code	Adminstrative Unit	2023 Original Budget	2023 Q2 Performance	2023 Performance Year to Date (Q1-Q2)	% Performance Year to Date against 2023 Original Budget	Balance (against Original Budget)
050000000000	Social Sector	353,430,561.72	36,680,611.60	129,212,090.40	36.6%	224,218,471.32
053900000000	Ministry of Youth Development and Sports	5,487,600.00	465,000.00	502,000.00	9.1%	4,985,600.00
053900100100	Ministry of Youth Development and Sports	5,487,600.00	465,000.00	502,000.00	9.1%	4,985,600.00
051400000000	Ministry of Women Affairs and Social Development	780,960.00	293,471.82	347,671.82	44.5%	433,288.18
051400100100	Ministry of Women Affairs and Social Development	780,960.00	293,471.82	347,671.82	44.5%	433,288.18
051700000000	Ministry of Education	296,041,134.72	26,812,324.97	115,726,013.77	39.1%	180,315,120.95
051700100100	Ministry of Education	134,298,639.00	26,755,324.97	57,183,871.82	42.6%	77,114,767.18
051700800100	Ebonyi State Library Board	321,600.00	22,000.00	48,000.00	14.9%	273,600.00
051700900100	Examinations Development Centre	149,939,295.72	10,000.00	58,469,141.95	39.0%	91,470,153.77
051705100000	Secondary Education Board	11,481,600.00	25,000.00	25,000.00	0.2%	11,456,600.00
052100000000	Ministry of Health	19,294,227.00	7,760,814.81	9,054,604.81	46.9%	10,239,622.19
052100100100	Ministry of Health	11,496,327.00	686,887.50	686,887.50	6.0%	10,809,439.50
052110200100	Ebonyi Hospital Management Board	7,797,900.00	7,073,927.31	8,367,717.31	107.3%	- 569,817.31
053500000000	Ministry of Environment, Grants and Donors	31,826,640.00	1,349,000.00	3,581,800.00	11.3%	28,244,840.00
053500100100	Ministry of Environment, Grants and Donors	31,826,640.00	1,349,000.00	3,581,800.00	11.3%	28,244,840.00

3.C Revenue by Economic Classification

Table 3: Total Revenue by Economic Classification

Ebonyi State Government Budget Performance Report 2023 Q2 - Total Revenue by Economic Classification

Code	Economic	2023 Original Budget	2023 Q2 Performance	2023 Performance Year to Date (Q1-Q2)	Date against 2023 Original Budget	Balance (against Original Budget)
1	REVENUE	<u>134,398,280,640.00</u>	24,380,022,468.37		<u>39.4%</u>	81,508,824,930.78
11	GOVERNMENT SHARE OF FAAC	<u>61,450,000,000.00</u>	<u>17,522,469,160.75</u>	<u>34,647,852,811.10</u>	<u>56.4%</u>	26,802,147,188.90
1101	GOVERNMENT SHARE OF FAAC	61,450,000,000.00	<i>17,522,469,160.75</i>	34,647,852,811.10	56.4%	26,802,147,188.90
110101	STATE GOVERNMENT SHARE OF STATUTORY REVENUES	35,000,000,000.00	7,897,708,665.11	15,949,927,363.88	45.6%	19,050,072,636.12
11010101	STATUTORY ALLOCATION	35,000,000,000.00	7,897,708,665.11	15,949,927,363.88	45.6%	19,050,072,636.12
110102	STATE GOVERNMENT SHARE OF VAT	22,000,000,000.00	6,544,859,606.88	13,380,169,854.14	60.8%	8,619,830,145.86
11010201	SHARE OF VAT	22,000,000,000.00	6,544,859,606.88	13,380,169,854.14	60.8%	8,619,830,145.86
110103	STATE GOVERNMENT SHARE OF OTHER FAAC REVENUES	4,450,000,000.00	3,079,900,888.76	5,317,755,593.08	119.5%	867,755,593.08
11010301	EXCESS CRUDE	100,000,000.00	-	-	0.0%	100,000,000.00
11010303	EX CHANGE GAIN NON-MINERAL	150,000,000.00	-	134,623,581.56	89.7%	15,376,418.44
11010304	NNPC REFUND	50,000,000.00	-	-	0.0%	50,000,000.00
11010305	AUGMENTATION	1,500,000,000.00	623,785,485.66	1,969,598,810.06	131.3%	469,598,810.06
11010307	FAAC Excess Bank Charges Refund	150,000,000.00	3,669,904.77	3,669,904.77	2.4%	146,330,095.23
11010316	OTHER NON-MINERAL	2,500,000,000.00	2,452,445,498.33	3,209,863,296.69	128.4%	709,863,296.69
12	INDEPENDENT REVENUE	<u>19,218,945,640.00</u>	6,133,501,807.62	10,554,747,363.84	<u>54.9%</u>	8,664,198,276.16
1201	TAX REVENUE	6,471,469,978.66	1,600,800,752.91	3,477,413,463.25	53.7%	2,994,056,515.41
120101	PERSONAL TAXES	5,236,889,471.27	1,238,933,130.00	2,649,102,350.02	50.6%	2,587,787,121.25
12010101	PERSONAL TAXES	4,926,715,205.69	1,196,189,413.41	2,588,851,366.26	52.5%	2,337,863,839.43
12010104	Direct Assessment Tax (Current)	310,174,265.58	42,743,716.59	60,250,983.76	19.4%	249,923,281.82
120103	OTHER TAXES	1,234,580,507.39	361,867,622.91	828,311,113.23	67.1%	406,269,394.16
12010303	Pools Betting Tax	83,908,450.51	-	-	0.0%	83,908,450.51
12010304	5% Withholding Tax on Contractors	471,391,153.31	217,289,490.52	555,546,976.89	117.9%	84,155,823.58
12010306	10% Withholding Tax on Dividends	6,831,500.23	-	690,844.85	10.1%	6,140,655.38
12010307	10% Withholding Tax on Bank Interests	132,159,696.05	36,148,815.27	81,280,259.50	61.5%	50,879,436.55
12010310	Withholding Tax on Consultancies	26,637,028.01	-	20,204,618.14	75.9%	6,432,409.87
12010313	Stamp Duty Tax	4,800.00	-	-	0.0%	4,800.00
12010314	Educational Levy	513,647,879.28	108,429,317.12	170,588,413.85	33.2%	343,059,465.43
1202	NON-TAX REVENUE	12,747,475,661.34	4,532,701,054.71	7,077,333,900.59	55.5%	5,670,141,760.75
120201	LICENCES - GENERAL	218,957,301.61	29,376,848.25	29,376,848.25	13.4%	189,580,453.36
12020131	MOT OR VEHICLE LICENSES	148,957,301.61	-	-	0.0%	148,957,301.61
12020138	HACKNEY PERMIT	50,000,000.00	22,918,146.75	22,918,146.75	45.8%	27,081,853.25
12020139	LEARNER'S PERMIT	20,000,000.00	6,458,701.50	6,458,701.50	32.3%	13,541,298.50
120204	FEES - GENERAL	5,413,637,652.98	695,702,469.70	1,586,517,537.49	29.3%	3,827,120,115.49
12020401	COURT FEES	61,339,679.98	5,873,297.67	14,244,628.22	23.2%	47,095,051.76
12020417	CONTRACTOR REGISTRATION FEES	9,120,000.00	3,791,600.00	8,596,600.00	94.3%	523,400.00
12020418	MARRIAGE/ DIVORCE FEES	1,737,600.00	-	5,060.00	0.3%	1,732,540.00
12020424	ACCREDITATION FEES	96,000.00	-	-	0.0%	96,000.00
12020426	COURT SUMMONS FEES	84,552.00	-	-	0.0%	84,552.00

Code	Economic	2023 Original Budget	2023 Q2 Performance	2023 Performance Year	% Performance Year to Date against 2023	Balance (against
Code	Economic	2023 Original Budget	2025 QZ Ferrormance	to Date (Q1-Q2)	Original Budget	Original Budget)
12020427	TENDER FEES	4,560,000.00	-	-	0.0%	4,560,000.00
12020430	PROFESSIONAL REGISTRATION FEES	86,960,478.97	315,471.82	4,840,871.82	5.6%	82,119,607.15
12020432	EFFULENT DIS CHARGE FEES	700,000,000.00		-	0.0%	700,000,000.00
12020433	VEHICLE TEST FEES	50,000,000.00	12,032,456.61	13,946,256.61	27.9%	36,053,743,39
12020434	NUMBER PLATE FEES	600,000,000.00	25,938,903.29	31,928,903.29	5.3%	568,071,096.71
12020436	BILL BOARD ADVERTISEMENT FEES	1,202,400.00	-	-	0.0%	1,202,400.00
12020438	SURVEY/ PLANNING/ BUILDING FEES	6,698,736.00	17,329,380.37	20,455,880.37	305,4%	- 13,757,144.37
12020441	LABORATORY FEES	1,669,800.00	-	1,293,790.00	77.5%	376,010.00
12020445	CHANGE OF OWNERSHIP FEES	25,187,000.00	_	-	0.0%	25,187,000.00
12020446	AGRICULTURAL/VETINARY SERVICES FEES	192,082,272.00	27,600.00	47,600.00	0.0%	192,034,672.00
12020447	LAND USE FEES	1,734,000.00	158,241,997.05	273,761,997.05	15787.9%	- 272,027,997.05
12020448	DEVELOPMENT LEVIES	1,104,450,094.01	263,875,372.39	667,969,505.74	60.5%	436,480,588.27
12020450	INSPECTION FEES	33,440,155.68	2,599,627.11	2,599,627.11	7.8%	30,840,528.57
12020451	TIMBER & FOREST FEES	2,440,800.00	120,000.00	620,000.00	25.4%	1,820,800.00
12020452	SCHOOL/ TUITION/ EXAMINATION FEES	172,593,255.72	2,373,150.00	64,847,798.80	37.6%	107,745,456.92
12020453	APPLICATIONS FEES	11,920,992.00	2,373,130.00	947,346.70	7.9%	10,973,645.30
12020454	PARKING FEES	26,741,160.00	2,301,450.00	9,358,650.00	35.0%	17,382,510.00
12020455	PROBATE FEES	1,698,300.00	578,760.00	578,760.00	34.1%	1,119,540.00
12020466	Registration of SMEs	972,000.00	3/6,/60.00	160,000.00	16.5%	812,000.00
12020467	Admission Fee	214,320.00	_	180,000.00	0.0%	214,320.00
12020468	Fire Service Fee	9,204,000.00	143,000.00	261,000.00	2.8%	8,943,000.00
12020468	SSCE (WAEC & NECO) Fees	58,429,527.00	13,990,631.00	27,487,531.00	47.0%	30,941,996.00
12020469	Land Allocation Fee		216,789.77		101.2%	
12020471		708,000.00	216,789.77	716,789.77	9.7%	- 8,789.77 650,000.00
12020472	Street Naming Fees Mast Location Fee	720,000.00 87,091,734.10	6,300,000.00	70,000.00 6,300,000.00	7.2%	80,791,734.10
12020475	Annual Renewal Fees	92,859,527.00	4,453,848.97	26,153,683.05	28.2%	66,705,843.95
12020478	PROPERTY RATE	1,000,000,000.00	82,300,000.00	82,300,000.00	8.2%	917,700,000.00
12020478	WASTE MANAGEMENT FEES	50,000,000,00	12,528,846.87	12,528,846.87	25.1%	37,471,153.13
12020479	Others Fees	1,017,681,268.52	80,370,286.78		30.9%	703,184,857.43
120205			50,370,266.76	314,496,411.09	0.0%	
	FINES - GENERAL	81,844,515.32				81,844,515.32
12020501	FINES/PENALTIES	81,732,675.32	-	-	0.0%	81,732,675.32
12020502	Traffic Offence	111,840.00	45.000.00	-	0.0%	111,840.00
120206	SALES - GENERAL	50,074,160.00	15,300.00	50,015,300.00	99.9%	58,860.00
12020603	SALES OF ID CARDS	74,160.00	15,300.00	15,300.00	20.6%	58,860.00
12020617	SALES OF RICE AND BY-PRODUCTS	50,000,000.00		50,000,000.00	100.0%	-
120207	EARNINGS -GENERAL	5,329,280,752.06	3,687,528,121.30	5,136,761,046.31	96.4%	192,519,705.75
12020706	EARNINGS FROM TOLLS OF EXPRESSWAY	3,689,280.00	2,934,150.00	2,934,150.00	79.5%	755,130.00
12020709	EARNINGS FROM TOURISM/CULTURE/ARTS CENTRES	1,128,000.00		-	0.0%	1,128,000.00
12020712	Earnings from sales of Mkt Stores, Lands and Others	1,000,000,000.00	1,477,715,657.30	1,980,986,055.65	198.1%	- 980,986,055.65
12020713	ReceiptS from Ebonyi State University (EBSU)	4,000,000,000.00	2,164,410,730.12	3,078,174,215.34	77.0%	921,825,784.66
12020714	Net Earnings from Ikwo College of Education	23,688,821.00	6,319,050.00	7,874,050.00	33.2%	15,814,771.00
12020715	Net Earnings from School of Health Technology, Ngbo	60,000,000.00	6,070,500.00	16,216,038.00	27.0%	43,783,962.00
12020716	Net Earnings from Ebony State College of Nursing and Midwifery Uburu	100,000,000.00	30,078,033.88	45,846,021.88	45.8%	54,153,978.12
12020717	Earnings from Rice Mills	100,000,000.00	-		0.0%	100,000,000.00
12020719	Commission	40,774,651.06	-	4,730,515.44	11.6%	36,044,135.62
120208	RENT ON GOVERNMENT BUILDINGS - GENERAL	1,026,470,812.00	20,989,206.00	44,313,941.00	4.3%	982,156,871.00
12020801	RENT ON GOVT.QUARTERS	24,514,812.00	9,377,206.00	12,076,441.00	49.3%	12,438,371.00
12020803	RENT ON GOVT BUILDINGS	1,320,000.00	-	-	0.0%	1,320,000.00
12020804	RENT ON CONFERENCE CENTRES	636,000.00	-	-	0.0%	636,000.00
12020807	Rent - Ebonyi State mall stalls and event centers	1,000,000,000.00	11,612,000.00	32,237,500.00	3.2%	967,762,500.00

Code	Economic	2023 Original Budget	2023 Q2 Performance	to Date (Q1-Q2)	Date against 2023 Original Budget	Balance (against Original Budget)
120209	RENT ON LAND & OTHERS - GENERAL	77,210,467.37	11,095,285.00	30,277,732.90	39.2%	46,932,734.47
12020901	RENT ON GOVT. LAND	6,839,827.37	-	4,143,615.70	60.6%	2,696,211.67
12020906	RENTS ON GOVT. PROPERTIES	5,487,600.00	465,000.00	502,000.00	9.1%	4,985,600.00
12020908	Tenement Rate	64,883,040.00	10,630,285.00	25,632,117.20	39.5%	39,250,922.80
120210	REPAYMENTS - GENERAL	500,000,000.00	87,993,824.46	200,071,494.64	40.0%	299,928,505.36
12021008	Recovery on Civil/Public Servants Agric Loan	400,000,000.00	58,912,396.62	145,479,872.46	36.4%	254,520,127.54
12021009	Agric and Other Empowerment Loan Recovery	100,000,000.00	29,081,427.84	54,591,622.18	54.6%	45,408,377.82
120213	RE-IMBURSEMENT GENERAL	50,000,000.00	-	-	0.0%	50,000,000.00
12021303	Bank Recovery	50,000,000.00	-	-	0.0%	50,000,000.00
13	A ID A ND GRA NTS	32,602,170,000.00	338,861,500.00	4,664,639,300.00	<u>14.3%</u>	27,937,530,700.00
1302	GRA NTS	32,602,170,000.00	338,861,500.00	4,664,639,300.00	14.3%	27,937,530,700.00
130201	DOMESTIC GRANTS	32,602,170,000.00	338,861,500.00	4,664,639,300.00	14.3%	27,937,530,700.00
13020103	Grants from FGN	32,060,850,000.00	338,861,500.00	4,529,309,300.00	14.1%	27,531,540,700.00
13020104	Grants from LGA	541,320,000.00	-	135,330,000.00	25.0%	405,990,000.00
14	CAPITAL DEVELOPMENTIFUND (CDF) RECEIPTS	21,127,165,000.00	385,190,000.00	3,022,216,234.28	14.3%	18,104,948,765.72
1402	OTHER CAPITAL RECEIPTS		. .	2,637,026,234.28		- 2,637,026,234.28
140201	OTHER CAPITAL RECEIPTS	-	-	2,637,026,234.28		- 2,637,026,234.28
1403	LOANS/ BORROWINGS RECEIPT	21,127,165,000.00	385,190,000.00	385,190,000.00	1.8%	20,741,975,000.00
140301	DOMESTIC LOANS / BORROWINGS RECEIPT	5,000,000,000.00	-	-	0.0%	5,000,000,000.00
14030101	DOMESTIC LOANS/ BORROWINGS FROM FINANCIAL INSTITUTIONS	5,000,000,000.00	-	-	0.0%	5,000,000,000.00
140302	INTERNATIONAL LOANS / BORROWINGS RECEIPT	16,127,165,000.00	385,190,000.00	385,190,000.00	2.4%	15,741,975,000.00
14030201	INTERNATIONAL LOANS/ BORROWINGS FROM FINANCIAL INSTITUTIONS	16,127,165,000.00	385,190,000.00	385,190,000.00	2.4%	15,741,975,000.00
14020104	RECOVERIES	-	-	2,637,026,234.28		- 2,637,026,234.28

3.D Expenditure by Administrative Classification

Table 4: Total Expenditure by Administrative Classification

Ebonyi State Government Budget Performance Report 2023 Q2 - Total Expenditure by Administrative Classification

Code	Adminstrative Unit	2023 Original Budget	2023 Q2 Performance	2023 Performance Year to Date (Q1-Q2)	% Performance Year to Date against 2023 Original Budget	Balance (against Original Budget)
	Total Expenditure	139,398,280,640.00	26,767,626,445.72	59,900,005,196.74	43.0%	79,498,275,443.26
01000000000	Administration Sector	34,702,149,000.00	9,055,368,950.74	19,315,121,492.89	55.7%	15,387,027,507.11
011100000000	Governor's Office	10,946,740,000.00	1,869,335,933.06	3,845,527,062.54	35.1%	7,101,212,937.46
011100100100	Office of the Executive Governor	6,600,800,000.00	1,583,722,212.52	3,252,659,868.25	49.3%	3,348,140,131.75
011100100200	Office of the Deputy Governor	460,000,000.00	97,371,286.94	221,858,001.09	48.2%	238,141,998.91
011100500100	Sustainable Development Goals (SDG's) (PSU)	30,000,000.00	-	-	0.0%	30,000,000.00
011100800100	Ebonyi State Emergency Mgt. Agency (SEMA)	68,940,000.00	4,557,433.60	11,164,193.20	16.2%	57,775,806.80
011101000100	Ebonyi State Bureau of Public Procurement	32,000,000.00	7,825,000.00	8,125,000.00	25.4%	23,875,000.00
011103200200	Department of Small and Medium Scale Enterprise	2,000,000,000.00	-	-	0.0%	2,000,000,000.00
011103300100	Ebonyi State Agency for Control of AIDS	10,000,000.00	-	-	0.0%	10,000,000.00
011106700100	Office of SSA on Higher Education	5,000,000.00	-	-	0.0%	5,000,000.00
011107100100	Office of SA on Inter Party & Labour Affairs	20,000,000.00	-	-	0.0%	20,000,000.00
011110900100	Ebonyi State Community and Social Development Agency (EB-CSDA)	1,000,000,000.00	-	-	0.0%	1,000,000,000.00
011119100100	Office of Religious and Welfare Matters	720,000,000.00	175,860,000.00	351,720,000.00	48.9%	368,280,000.00
016100000000	Office of Secretary the State Government	11,820,300,000.00	5,684,798,087.18	12,234,255,760.14	103.5%	413,955,760.14
016100100100	Office of Secretary the State Government	11,561,000,000.00	5,635,005,588.37	12,144,794,841.24	105.0%	- 583,794,841.24
016100200100	Economic Affairs Department	16,400,000.00	2,532,743.90	4,912,106.40	30.0%	11,487,893.60
016100300100	Executive Council (EXCO) Department	8,650,000.00	1,075,212.35	2,530,424.70	29.3%	6,119,575.30
016100500100	Department of General Services	42,900,000.00	9,299,303.63	18,727,369.71	43.7%	24,172,630.29
016100700100	Political and Social Services Department (PSSD)	13,300,000.00	2,061,888.05	3,375,377.40	25.4%	9,924,622.60
016102100100	Liaison Office, Lagos	37,050,000.00	3,786,760.18	8,225,310.71	22.2%	28,824,689.29
016102100200	Liaison Office, Abuja	141,000,000.00	31,036,590.70	51,690,329.98	36.7%	89,309,670.02
011200000000	Ebonyi State House of Assembly	5,255,000,000.00	724,916,312.75	1,291,379,735.14	24.6%	3,963,620,264.86
011200300100	Ebonyi State House of Assembly	4,927,991,968.00	671,763,729.72	978,874,130.50	19.9%	3,949,117,837.50
011200400100	Ebonyi State House of Assembly Service Commission	327,008,032.00	53,152,583.03	312,505,604.64	95.6%	14,502,427.36
012300000000	Ministry of Information and State Orientation	1,521,220,000.00	170,019,019.57	486,637,004.53	32.0%	1,034,582,995.47
012300100100	Ministry of Information and State Orientation	1,118,000,000.00	124,290,132.92	394,147,542.80	35.3%	723,852,457.20
012300300100	Ebonyi State Broadcasting Corporation (EBBC)	340,000,000.00	37,099,648.58	75,230,985.61	22.1%	264,769,014.39
012301300100	Government Printing and Stationery Department	22,400,000.00	1,976,700.60	4,053,401.20	18.1%	18,346,598.80
012305500100	Ebonyi State Newspaper and Publishing Corporation	40,820,000.00	6,652,537.47	13,205,074.92	32.3%	27,614,925.08
012500000000	Office of the Head of Service	82,750,000.00	17,425,897.02	30,028,842.26	36.3%	52,721,157.74
012500100100	Office of the Head of Service	36,050,000.00	9,980,463.57	15,139,360.31	42.0%	20,910,639.69
012500500100	Establishment. Pension and Management Services	15,900,000.00	2,035,630.80	4,071,261.60	25.6%	11,828,738.40
012500600100	Administration and General Services	13,200,000.00	2,175,522.30	4,429,345.20	33.6%	8,770,654.80
012500700100	Public Service Manpower	17,600,000.00	3,234,280.35	6,388,875.15	36.3%	11,211,124.85
01400000000	Office of Auditor General	338,930,000.00	28,892,404.78	58,072,730.83	17.1%	280,857,269.17
014000100100	Office of Auditor General - State	338,930,000.00	28,892,404.78	58,072,730.83	17.1%	280,857,269.17
014700000000	Civil Service Commission	59,459,000.00	7,752,051.39	15,360,960.18	25.8%	44,098,039.82
014700100100	Civil Service Commission	59,459,000.00	7,752,051.39	15,360,960.18	25.8%	44,098,039.82

S				2023 Performance	% Performance Year to	Balance (against
Code	Adminstrative Unit	2023 Original Budget	2023 Q2 Performance	Year to Date (Q1-Q2)	Date against 2023 Original Budget	Original Budget)
014900000000	Local Government Service Commission	37,400,000.00	400,000.00	8,790,283,44	23.5%	28,609,716.56
014900100100	Local Government Service Commission	37,400,000.00	400,000.00	8,790,283.44	23,5%	28,609,716.56
014800000000	Ebonyi State Independent Electoral Commission	109,650,000.00	22,310,314.63	44,125,629.28	40.2%	65,524,370.72
014800100100	Ebonyi State Independent Electoral Commission	109,650,000.00	22,310,314.63	44,125,629.28	40,2%	65,524,370.72
01240000000	Ministry of Internal Security and Border, Peace	4,530,700,000.00	529,518,930.36	1,300,943,484.55	28.7%	3,229,756,515.45
012400100100	Ministry of Internal Security and Border, Peace	4,530,700,000.00	529,518,930,36	1,300,943,484,55	28,7%	3,229,756,515,45
020000000000	Economic Sector	67,588,891,172.00	12,818,083,056.37	29,962,236,537.11	44.3%	37,626,654,634.89
021500000000	Ministry of Agriculture and Natural Resources	3,838,470,000.00	188,983,657.75	280,953,919.57	7.3%	3,557,516,080.43
021500100100	Ministry of Agriculture and Natural Resources	2,690,350,000.00	166,895,597.04	235,582,966.59	8.8%	2,454,767,033.41
021510200100	Ebonyi State Agric, Dev. Programme	126,000,000.00	17,615,298.12	35,936,330.73	28.5%	90,063,669.27
021510200100	FADAMA	1,000,000,000.00	17,013,230.12	33,330,330.73	0.0%	1,000,000,000.00
021510200200	Ebonyi State Fertilizer and Chemical Co. Ltd.	22,120,000.00	4,472,762.59	9,434,622.25	42.7%	12,685,377.75
022000000000	Ministry of Finance and Economic Development	26,723,561,172.00	7,952,351,152.49	13,496,411,803.83	50.5%	13,227,149,368.17
022000000000	Ministry of Finance and Economic Development	5,710,661,172.00	37,806,879.03	73,049,473.17	1.3%	5,637,611,698.83
022000100100	Department of Budget, Planning, Research & Monitoring		900,000.00		37,5%	2,500,000,00
022000300100	1 3 1 31	4,000,000.00		1,500,000.00	64.3%	
	Office of the Accountant General	20,772,000,000.00	7,879,544,901.85	13,347,078,962.47		7,424,921,037.53
022000800100	Internal Revenue Board	188,500,000.00	34,099,371.61	65,255,899.58	34.6%	123,244,100.42
022000800200	Revenue Appeal Commission	48,400,000.00	-	9,527,468.61	19.7%	38,872,531.39
02220000000	Ministry of Commerce and Industry	176,000,000.00	12,040,475.47	25,246,330.29	14.3%	150,753,669.71
022200100100	Ministry of Commerce and Industry	158,600,000.00	11,155,923.97	23,477,227.29	14.8%	135,122,772.71
022200200100	Ebonyi State Pipes Production Limited	10,000,000.00	-	-	0.0%	10,000,000.00
022200400100	Ebonyi Building Material Ind. Ltd	7,400,000.00	884,551.50	1,769,103.00	23.9%	5,630,897.00
022700000000	Ministry of Human Capital Dev. and Monitoring	2,257,230,000.00	6,175,145.56	10,919,701.80	0.5%	2,246,310,298.20
022700100100	Ministry of Human Capital Dev. and Monitoring	2,257,230,000.00	6,175,145.56	10,919,701.80	0.5%	2,246,310,298.20
023400000000	Ministry of Works and Transport	21,686,270,000.00	2,253,166,609.40	7,163,568,709.93	33.0%	14,522,701,290.07
023400100100	Ministry of Works and Transport	19,161,870,000.00	2,141,185,269.30	6,843,565,632.64	35.7%	12,318,304,367.36
023400400100	Ebonyi State Road Maintenance Agency (EBROMA)	2,524,400,000.00	111,981,340.10	320,003,077.29	12.7%	2,204,396,922.71
023600000000	Ministry of Culture and Tourism	132,900,000.00	16,591,459.48	33,690,449.51	25.4%	99,209,550.49
023600100100	Ministry of Culture and Tourism	92,400,000.00	7,327,198.42	15,451,964.58	16.7%	76,948,035.42
023600400100	Ebonyi State Council for Arts and Culture	40,500,000.00	9,264,261.06	18,238,484.93	45.0%	22,261,515.07
025000000000	Fiscal Responsibility Commission	46,050,000.00	1,773,837.55	3,962,865.83	8.6%	42,087,134.17
025000100100	Fiscal Responsibility Commission	46,050,000.00	1,773,837.55	3,962,865.83	8.6%	42,087,134.17
025200000000	Ministry of Water Resources	1,347,800,000.00	99,687,633.93	589,037,936.39	43.7%	758,762,063.61
025200100100	Ministry of Water Resources	1,282,400,000.00	96,194,857.23	582,052,382.99	45.4%	700,347,617.01
025210300100	EB-RUWASSA	65,400,000.00	3,492,776.70	6,985,553.40	10.7%	58,414,446.60
026000000000	Ministry of Lands and Survey	805,460,000.00	41,117,334.78	123,463,298.43	15.3%	681,996,701.57
026000100100	Ministry of Lands and Survey	691,760,000.00	33,607,179.62	104,576,271.46	15.1%	587,183,728.54
026000200100	Office of the Surveyor-General	63,700,000.00	7,510,155.16	18,887,026.97	29.6%	44,812,973.03
026000300100	Ebonyi State Land Information System (EBLIS)	50,000,000.00	-	-	0.0%	50,000,000.00
023100000000	Ministry of Power and Energy	2,598,900,000.00	631,952,355.38	2,075,775,790.99	79.9%	523,124,209.01
023100100100	Ministry of Power and Energy	2,598,900,000.00	631,952,355.38	2,075,775,790.99	79.9%	523,124,209.01
025300000000	Ministry of Housing and Urban Development	1,447,000,000.00	188,250,762.13	509,195,065.20	35.2%	937,804,934.80
025300100100	Ministry of Housing and Urban Development	1,439,300,000.00	187,314,581.47	507,154,148.43	35.2%	932,145,851.57
025302000100	Ebonyi State Housing Corporation	7,700,000.00	936,180.66	2,040,916.77	26.5%	5,659,083.23
026600000000	Ministry of Project Monitoring and Evaluation	87,800,000.00	2,829,611.51	6,432,316.70	7.3%	81,367,683.30
026600100100	Ministry of Project Monitoring and Evaluation	87,800,000.00	2,829,611.51	6,432,316.70	7.3%	81,367,683.30
026700000000	Ministry of Infrastructural Development and Concession	6,021,400,000.00	1,369,046,312.46	4,705,738,198.75	78.2%	1,315,661,801.25
026700100100	Ministry of Infrastructural Development and Concession	6,021,400,000.00	1,369,046,312.46	4,705,738,198.75	78.2%	1,315,661,801.25
026800000000	Ministry of Business Development	4,000,000.00		400,000.00	10.0%	3,600,000.00
026800100100	Ministry of Business Development	4,000,000.00	_	400,000.00	10.0%	3,600,000.00

Code	A description than	2022 Original Budget	2022 02 Parformer	2023 Performance	% Performance Year to	Balance (against
Code	A dminstrative Unit	2023 Original Budget	2023 Q2 Performance	Year to Date (Q1-Q2)	Date against 2023 Original Budget	Original Budget)
026900000000	Ministry of Market Development and Management	223,000,000.00	45,420,282.29	717,017,410.63	321.5%	- 494,017,410.63
026900100100	Ministry of Market Development and Management	223,000,000.00	45,420,282.29	717,017,410.63	321.5%	- 494,017,410.63
027200000000	Ministry of Solid Mineral Development Communities	65,100,000.00	6,496,125.59	11,742,251.18	18.0%	53,357,748.82
027200100100	Ministry of Solid Mineral Development Communities	65,100,000.00	6,496,125.59	11,742,251.18	18.0%	53,357,748.82
027300000000	Ministry of Trade and Investment	127,950,000.00	2,200,300.60	208,680,488.08	163.1%	- 80,730,488.08
027300100100	Ministry of Trade and Investment	118,750,000.00	400,000.00	205,029,886.88	172.7%	- 86,279,886.88
027300300100	Ebonyi State Investment and Property Ltd	9,200,000.00	1,800,300.60	3,650,601.20	39.7%	5,549,398.80
03000000000	Law and Justice Sector	3,061,520,000.00	599,068,172.06	1,127,298,564.28	36.8%	1,934,221,435.72
031800000000	The State Judiciary	2,458,320,000.00	549,549,572.03	933,400,535.47	38.0%	1,524,919,464.53
031801100100	Judicial Service Commission	90,600,000.00	17,303,557.10	31,707,114.20	35.0%	58,892,885.80
031805100100	State High Court	1,680,000,000.00	445,391,870.26	743,606,409.44	44.3%	936,393,590.56
031805200100	Customary Court of Appeal	687,720,000.00	86,854,144.67	158,087,011.83	23.0%	529,632,988.17
032600000000	Ministry of Justice	603,200,000.00	49,518,600.03	193,898,028.81	32.1%	409,301,971.19
032600100100	Ministry of Justice	603,200,000.00	49,518,600.03	193,898,028.81	32.1%	409,301,971.19
04000000000	Regional Sector	57,900,000.00	7,126,675.81	14,276,445.30	24.7%	43,623,554.70
04370000000	Ministry of Capital City and Urban Development	57,900,000.00	7,126,675.81	14,276,445.30	24.7%	43,623,554.70
043700100100	Ministry of Capital City and Urban Development	57,900,000.00	7,126,675.81	14,276,445.30	24.7%	43,623,554.70
050000000000	Social Sector	33,987,820,468.00	4,287,979,590.74	9,481,072,157.16	27.9%	24,506,748,310.84
05390000000	Ministry of Youth Development and Sports	4,269,700,000.00	201,379,942.61	605,248,065.91	14.2%	3,664,451,934.09
053900100100	Ministry of Youth Development and Sports	4,236,800,000.00	197,097,454.82	596,703,090.33	14.1%	3,640,096,909.67
053905100100	Ebonyi State Sports Council	32,900,000.00	4,282,487.79	8,544,975.58	26.0%	24,355,024.42
051400000000	Ministry of Women Affairs and Social Development	157,800,000.00	23,853,981.20	49,025,025,80	31.1%	108,774,974.20
051400100100	Ministry of Women Affairs and Social Development	120,400,000,00	19,794,791.17	40,649,614.63	33.8%	79,750,385,37
051400200100	Women Development Centre	37,400,000.00	4,059,190.03	8,375,411.17	22.4%	29,024,588.83
051700000000	Ministry of Education	21,425,320,468.00	3,520,396,063.06	7,738,462,486.48	36.1%	13,686,857,981.52
051700100100	Ministry of Education	2,275,100,000.00	215,918,253.11	233,577,356.50	10.3%	2,041,522,643.50
051700300100	Ebonyi State Universal Basic Education Board	4,584,760,000.00	872,661,465.41	2,851,585,157.93	62.2%	1,733,174,842.07
051700800100	Ebonyi State Library Board	40,500,000.00	12,878,707.03	20,107,414.06	49.6%	20,392,585.94
051700900100	Examinations Development Centre	5,500,000.00	368,518.50	737,037.00	13.4%	4,762,963.00
051701000100	Agency for Mass Literacy	13,000,000.00	751,850,45	1,410,978.55	10.9%	11,589,021,45
051701900100	Ebonyi State College of Education, Ikwo	1,291,000,000.00	150,000,000.00	300,000,000.00	23.2%	991,000,000.00
051702100100	Ebonyi State University	8,271,360,468.00	1,149,534,450.42	2,201,630,649.05	26.6%	6,069,729,818.95
051702100200	King David University of Medical Sciences, Uburu	530,000,000.00	321,836,550.12	514,117,238.66	97.0%	15,882,761.34
051702100300	Aeronautic University, Ezza	520,000,000.00	· · -	· · · -	0.0%	520,000,000.00
051702100400	ICT University, Ezza	520,000,000.00	-	-	0.0%	520,000,000.00
051702622400	King David Gifted Children	120,000,000.00	39,972,904.00	80,953,808.00	67.5%	39,046,192.00
051702622500	Ebonyi Vocational College	210,000,000.00	· · -	· · · -	0.0%	210,000,000.00
051705100000	Secondary Education Board	2,984,000,000.00	754,368,886.97	1,530,250,744.88	51,3%	1,453,749,255.12
051705600100	Ebonyi State Scholarship Board	60,100,000.00	2,104,477.05	4,092,101.85	6.8%	56,007,898.15
052100000000	Ministry of Health	7,669,400,000.00	368,376,719.81	792,894,879.01	10.3%	6,876,505,120.99
052100100100	Ministry of Health	3,246,000,000.00	98,339,585.31	185,778,394.00	5.7%	3,060,221,606.00
052110600100	School of Health Technology, Ngbo	128,000,000.00	26,092,340.97	52,385,263.14	40.9%	75,614,736.86
052110400100	School of Nursing and Midwifery, Uburu	17,000,000.00	-	10,805,476.14	63.6%	6,194,523.86
052110200100	Ebonyi Hospital Management Board	3,102,000,000.00	146,310,220.93	287,109,048.93	9.3%	2,814,890,951.07
052100300100	Ebonyi State Primary Health Care Development Agency	317,700,000.00			0.0%	317,700,000.00
052100200100	Ebonyi State Health Insurance Agency	470,700,000.00	1,251,072.60	2,722,561.80	0.6%	467,977,438.20
052111500100	Ebonyi State Committee on Food and Nutrition	88,000,000.00	-,,	-,,	0.0%	88,000,000.00
052111700100	King David University Hospital	300,000,000.00	96,383,500.00	254,094,135.00	84.7%	45,905,865.00
053500000000	Ministry of Environment, Grants and Donors	410,000,000.00	166,437,629.67	278,709,760.10	68.0%	131,290,239.90
053500100100	Ministry of Environment, Grants and Donors	410,000,000.00	166,437,629.67	278,709,760.10	68.0%	131,290,239.90
055100000000	Ministry of Local Government, Chieftaincy Matters and Rural Development.	55,600,000.00	7,535,254.39	16,731,939.86	30.1%	38,868,060.14
055100100100	Ministry of Local Government, Chieftaincy Matters and Rural Development.	55,600,000.00	7,535,254.39	16,731,939.86	30.1%	38,868,060.14

Table 5: Personnel Expenditure by Administrative Classification

Ebonyi State Government Budget Performance Report 2023 Q2 - Personnel Expenditure by Administrative Classification

Code	Adminstrative Unit	2023 Original Budget	2023 Q2 Performance	2023 Performance Year to Date (Q1-Q2)	% Performance Year to Date against 2023 Original Budget	Balance (against Original Budget)
	Total Personnel Expenditure	27,101,968,769.00	5,049,984,920.88	<u>8,731,053,195.26</u>		18,370,915,573.74
010000000000	Administration Sector	3,779,028,301.00	1,771,300,128.04	2,458,109,807.43	65.0%	1,320,918,493.57
011100000000	Governor's Office	865,000,000.00	153,842,829.55	298,311,198.30	34.5%	566,688,801.70
011100100100	Office of the Executive Governor	800,000,000.00	140,729,109.01	271,476,004.01	33.9%	528,523,995.99
011100100200	Office of the Deputy Governor	40,000,000.00	9,456,286.94	19,271,001.09	48.2%	20,728,998.91
011100800100	Ebonyi State Emergency Mgt. Agency (SEMA)	25,000,000.00	3,657,433.60	7,564,193.20	30.3%	17,435,806.80
016100000000	Office of Secretary the State Government	1,045,500,000.00	1,105,571,646.96	1,159,532,674.42	110.9%	114,032,674.42
016100100100	Office of Secretary the State Government	961,000,000.00	1,084,961,496.53	1,119,753,903.90	116.5%	- 158,753,903.90
016100200100	Economic Affairs Department	12,500,000.00	2,482,743.90	4,837,106.40	38.7%	7,662,893.60
016100300100	Executive Council (EXCO) Department	5,000,000.00	875,212.35	1,750,424.70	35.0%	3,249,575.30
016100500100	Department of General Services	39,000,000.00	9,249,303.63	18,652,369.71	47.8%	20,347,630.29
016100700100	Political and Social Services Department (PSSD)	5,000,000.00	1,062,688.05	2,106,377.40	42.1%	2,893,622.60
016102100100	Liaison Office, Lagos	12,000,000.00	3,186,760.18	6,025,310.71	50.2%	5,974,689.29
016102100200	Liaison Office, Abuja	11,000,000.00	3,753,442.32	6,407,181.60	58.2%	4,592,818.40
011200000000	Ebonyi State House of Assembly	1,152,584,301.00	378,166,312.78	726,713,068.52	63.1%	425,871,232.48
011200300100	Ebonyi State House of Assembly	872,576,269.00	326,263,729.76	416,707,463.90	47.8%	455,868,805.10
011200400100	Ebonyi State House of Assembly Service Commission	280,008,032.00	51,902,583.02	310,005,604.62	110.7%	29,997,572.62
012300000000	Ministry of Information and State Orientation	270,900,000.00	56,068,790.57	113,701,911.98	42.0%	157,198,088.02
012300100100	Ministry of Information and State Orientation	68,000,000.00	10,489,903.92	21,512,450.25	31.6%	46,487,549.75
012300300100	Ebonyi State Broadcasting Corporation (EBBC)	160,000,000.00	37,099,648.58	75,230,985.61	47.0%	84,769,014.39
012301300100	Government Printing and Stationery Department	11,000,000.00	1,976,700.60	3,953,401.20	35.9%	7,046,598.80
012305500100	Ebonyi State Newspaper and Publishing Corporation	31,900,000.00	6,502,537.47	13,005,074.92	40.8%	18,894,925.08
012500000000	Office of the Head of Service	72,900,000.00	16,625,897.02	29,028,842.26	39.8%	43,871,157.74
012500100100	Office of the Head of Service	26,200,000.00	9,180,463.57	14,139,360.31	54.0%	12,060,639.69
012500500100	Establishment, Pension and Management Services	15,900,000.00	2,035,630.80	4,071,261.60	25.6%	11,828,738.40
012500600100	Administration and General Services	13,200,000.00	2,175,522.30	4,429,345.20	33.6%	8,770,654.80
012500700100	Public Service Manpower	17,600,000.00	3,234,280.35	6,388,875.15	36.3%	11,211,124.85
014000000000	Office of Auditor General	184,000,000.00	28,292,404.78	57,072,730.83	31.0%	126,927,269.17
014000100100	Office of Auditor General - State	184,000,000.00	28,292,404.78	57,072,730.83	31.0%	126,927,269.17
014700000000	Civil Service Commission	43,244,000.00	7,152,051.39	14,360,960.18	33.2%	28,883,039.82
014700100100	Civil Service Commission	43,244,000,00	7,152,051.39	14,360,960.18	33,2%	28,883,039,82
014900000000	Local Government Service Commission	30,000,000.00	- , ,	8,190,283.44	27.3%	21,809,716.56
014900100100	Local Government Service Commission	30,000,000.00	-	8,190,283.44	27,3%	21,809,716.56
014800000000	Ebonyi State Independent Electoral Commission	94,200,000.00	21,567,814.63	43,135,629.28	45,8%	51,064,370.72
014800100100	Ebonyi State Independent Electoral Commission	94,200,000.00	21,567,814.63	43,135,629.28		51,064,370.72
012400000000	Ministry of Internal Security and Border, Peace	20,700,000.00	4,012,380.36	8,062,508.22	38.9%	12,637,491.78
012400100100	Ministry of Internal Security and Border, Peace	20,700,000.00	4,012,380.36	8,062,508.22	38.9%	12,637,491.78

Code	Adminstrative Unit	2023 Original Budget	2023 Q2 Performance	2023 Performance Year to Date (Q1-Q2)	% Performance Year to Date against 2023 Original Budget	Balance (against Original Budget)
020000000000	Economic Sector	11,395,420,000.00	785,498,864.91	1,577,687,641.18	13.8%	9,817,732,358.82
021500000000	Ministry of Agriculture and Natural Resources	382,820,000.00	87,933,657.75	179,303,919.57	46.8%	203,516,080.43
021500100100	Ministry of Agriculture and Natural Resources	278,700,000,00	65,995,597.04	134,082,966,59	48.1%	144,617,033,41
021510200100	Ebonyi State Agric. Dev. Programme	82,000,000.00	17,465,298.12	35,786,330.73		46,213,669.27
021511000100	Ebonyi State Fertilizer and Chemical Co. Ltd.	22,120,000.00	4,472,762.59	9,434,622.25		12,685,377,75
022000000000	Ministry of Finance and Economic Development	10,323,600,000.00	567,196,294.90	1,134,167,046.93	11.0%	9,189,432,953.07
022000100100	Ministry of Finance and Economic Development	5,057,200,000.00	14,744,479.03	29,816,573.17	0.6%	5,027,383,426.83
022000700100	Office of the Accountant General	5,072,000,000,00	524,352,444.26	1,039,567,105.57	20.5%	4,032,432,894.43
022000800100	Internal Revenue Board	150,000,000.00	28,099,371.61	55,255,899.58		94,744,100.42
022000800200	Revenue Appeal Commission	44,400,000.00	-	9,527,468.61	21,5%	34,872,531.39
022200000000	Ministry of Commerce and Industry	57,600,000.00	11,640,475.47	24,246,330.29	42.1%	33,353,669.71
022200100100	Ministry of Commerce and Industry	52,600,000.00	10,755,923.97	22,477,227.29	42.7%	30,122,772.71
022200100100	Ebonyi Building Material Ind. Ltd	5,000,000.00	884,551.50	1,769,103.00		3,230,897.00
022700000000	Ministry of Human Capital Dev. and Monitoring	21,800,000.00	3,575,145.56	8,119,701.80	37.2%	13,680,298.20
022700100100	Ministry of Human Capital Dev. and Monitoring	21,800,000.00	3,575,145.56	8,119,701.80		13,680,298.20
023400000000	Ministry of Works and Transport	94,300,000.00	19,875,034.02	39,075,766.08	41.4%	55,224,233.92
023400100100	Ministry of Works and Transport	71,300,000.00	14,828,547.62	29,150,698.28		42,149,301.72
023400100100		23,000,000.00		9,925,067.80	43.2%	<u> </u>
023400400100	Ebonyi State Road Maintenance Agency (EBROMA) Ministry of Culture and Tourism	77,900,000.00	5,046,486.40 16,041,459.48	32,490,449.51	43.2%	13,074,932.20 45,409,550.49
023600100100	Ministry of Culture and Tourism	39,400,000.00	6,927,198.42	14,451,964.58	36.7%	24,948,035,42
023600100100	,					
	Ebonyi State Council for Arts and Culture	38,500,000.00	9,114,261.06	18,038,484.93	46.9%	20,461,515.07
025000000000	Fiscal Responsibility Commission	38,500,000.00	1,673,837.55	3,562,865.83	9.3%	34,937,134.17
025000100100	Fiscal Responsibility Commission	38,500,000.00	1,673,837.55	3,562,865.83		34,937,134.17
025200000000	Ministry of Water Resources	94,400,000.00	19,687,633.93	40,439,886.94		53,960,113.06
025200100100	Ministry of Water Resources	79,000,000.00	16,194,857.23	33,454,333.54	42.3%	45,545,666.46
025210300100	EB-RUWASSA	15,400,000.00	3,492,776.70	6,985,553.40		8,414,446.60
026000000000	Ministry of Lands and Survey	68,500,000.00	14,348,259.78	28,557,629.28		39,942,370.72
026000100100	Ministry of Lands and Survey	38,300,000.00	7,288,104.62	14,621,560.31	38.2%	23,678,439.69
026000200100	Office of the Surveyor-General	30,200,000.00	7,060,155.16	13,936,068.97	46.1%	16,263,931.03
023100000000	Ministry of Power and Energy	95,500,000.00	20,490,458.37	40,136,565.95	42.0%	55,363,434.05
023100100100	Ministry of Power and Energy	95,500,000.00	20,490,458.37	40,136,565.95	42.0%	55,363,434.05
025300000000	Ministry of Housing and Urban Development	43,800,000.00	7,369,645.13	14,502,264.15	33.1%	29,297,735.85
025300100100	Ministry of Housing and Urban Development	36,100,000.00	6,433,464.47	12,461,347.38		23,638,652.62
025302000100	Ebonyi State Housing Corporation	7,700,000.00	936,180.66	2,040,916.77	26.5%	5,659,083.23
026600000000	Ministry of Project Monitoring and Evaluation	17,400,000.00	2,579,611.51	6,182,316.70	35.5%	11,217,683.30
026600100100	Ministry of Project Monitoring and Evaluation	17,400,000.00	2,579,611.51	6,182,316.70		11,217,683.30
026700000000	Ministry of Infrastructural Development and Concession	18,000,000.00	3,895,580.23	8,091,485.02		9,908,514.98
026700100100	Ministry of Infrastructural Development and Concession	18,000,000.00	3,895,580.23	8,091,485.02		9,908,514.98
026900000000	Ministry of Market Development and Management	19,600,000.00	2,145,345.04	4,718,560.75	24.1%	14,881,439.25
026900100100	Ministry of Market Development and Management	19,600,000.00	2,145,345.04	4,718,560.75		14,881,439.25
027200000000	Ministry of Solid Mineral Development Communities	20,700,000.00	5,246,125.59	10,492,251.18	50.7%	10,207,748.82
027200100100	Ministry of Solid Mineral Development Communities	20,700,000.00	5,246,125.59	10,492,251.18	50.7%	10,207,748.82
027300000000	Ministry of Trade and Investment	21,000,000.00	1,800,300.60	3,600,601.20	17.1%	17,399,398.80
027300100100	Ministry of Trade and Investment	13,000,000.00	-	-	0.0%	13,000,000.00
027300300100	Ebonyi State Investment and Property Ltd	8,000,000.00	1,800,300.60	3,600,601.20	45.0%	4,399,398.80
03000000000	Law and Justice Sector	762,200,000.00	201,987,349.10	382,730,741.30		379,469,258.70
031800000000	The State Judiciary	690,000,000.00	174,857,249.07	327,621,212.49	47.5%	362,378,787.51
031801100100	Judicial Service Commission	40,000,000.00	9,203,557.10	18,207,114.20		21,792,885.80
031805100100	State High Court	400,000,000.00	107,119,547.31	197,967,086.48	49.5%	202,032,913.52
031805200100	Customary Court of Appeal	250,000,000.00	58,534,144.66	111,447,011.81	44.6%	138,552,988.19

Code	Adminstrative Unit	2023 Original Budget	2023 Q2 Performance	2023 Performance Year to Date (Q1-Q2)	% Performance Year to Date against 2023 Original Budget	Balance (against Original Budget)
032600000000	Ministry of Justice	72,200,000.00	27,130,100.03	55,109,528.81	76.3%	17,090,471.19
032600100100	Ministry of Justice	72,200,000.00	27,130,100.03	55,109,528.81	76.3%	17,090,471.19
040000000000	Regional Sector	26,200,000.00	5,626,675.81	12,276,445.30	46.9%	13,923,554.70
043700000000	Ministry of Capital City and Urban Development	26,200,000.00	5,626,675.81	12,276,445.30	46.9%	13,923,554.70
043700100100	Ministry of Capital City and Urban Development	26,200,000.00	5,626,675.81	12,276,445.30	46.9%	13,923,554.70
050000000000	Social Sector	11,139,120,468.00	2,285,571,903.02	4,300,248,560.05	38.6%	6,838,871,907.95
053900000000	Ministry of Youth Development and Sports	51,500,000.00	11,597,269.12	23,620,300.12	45.9%	27,879,699.88
053900100100	Ministry of Youth Development and Sports	32,800,000.00	7,374,781.33	15,175,324.54	46.3%	17,624,675.46
053905100100	Ebonyi State Sports Council	18,700,000.00	4,222,487.79	8,444,975.58	45.2%	10,255,024.42
051400000000	Ministry of Women Affairs and Social Development	104,400,000.00	22,953,981.20	47,525,025.80	45.5%	56,874,974.20
051400100100	Ministry of Women Affairs and Social Development	77,000,000.00	18,894,791.17	39,149,614.63	50.8%	37,850,385.37
051400200100	Women Development Centre	27,400,000.00	4,059,190.03	8,375,411.17	30.6%	19,024,588.83
051700000000	Ministry of Education	9,958,420,468.00	2,003,195,073.83	3,733,717,328.80	37.5%	6,224,703,139.20
051700100100	Ministry of Education	69,100,000.00	14,643,253.11	31,604,356.50	45.7%	37,495,643.50
051700300100	Ebonyi State Universal Basic Education Board	210,000,000.00	42,788,811.77	88,672,687.42	42.2%	121,327,312.58
051700800100	Ebonyi State Library Board	29,700,000.00	7,228,707.03	14,457,414.06	48.7%	15,242,585.94
051700900100	Examinations Development Centre	1,760,000.00	368,518.50	737,037.00	41.9%	1,022,963.00
051701000100	Agency for Mass Literacy	2,200,000.00	701,850.45	1,310,978.55	59.6%	889,021.45
051701900100	Ebonyi State College of Education, Ikwo	700,000,000.00	150,000,000.00	300,000,000.00	42.9%	400,000,000.00
051702100100	Ebonyi State University	6,166,360,468.00	1,031,050,568.95	1,764,152,008.54	28.6%	4,402,208,459.46
051705100000	Secondary Education Board	2,770,000,000.00	754,368,886.97	1,528,750,744.88	55.2%	1,241,249,255.12
051705600100	Ebonyi State Scholarship Board	9,300,000.00	2,044,477.05	4,032,101.85	43.4%	5,267,898.15
052100000000	Ministry of Health	905,200,000.00	220,573,219.81	438,167,767.87	48.4%	467,032,232.13
052100100100	Ministry of Health	196,000,000.00	47,039,585.31	96,130,894.00	49.0%	99,869,106.00
052110600100	School of Health Technology, Ngbo	108,000,000.00	26,092,340.97	52,385,263.14	48.5%	55,614,736.86
052110200100	Ebonyi Hospital Management Board	590,000,000.00	146,190,220.93	286,929,048.93	48.6%	303,070,951.07
052100200100	Ebonyi State Health Insurance Agency	11,200,000.00	1,251,072.60	2,722,561.80	24.3%	8,477,438.20
053500000000	Ministry of Environment, Grants and Donors	78,000,000.00	19,717,104.67	40,886,197.60	52.4%	37,113,802.40
053500100100	Ministry of Environment, Grants and Donors	78,000,000.00	19,717,104.67	40,886,197.60	52.4%	37,113,802.40
055100000000	Ministry of Local Government, Chieftaincy Matters and Rural Development.	41,600,000.00	7,535,254.39	16,331,939.86	39.3%	25,268,060.14
055100100100	Ministry of Local Government, Chieftaincy Matters and Rural Development.	41,600,000.00	7,535,254.39	16,331,939.86	39.3%	25,268,060.14

Table 6: Overhead Expenditure by Administrative Classification

Ebonyi State Government Budget Performance Report 2023 Q2 - Overhead Expenditure by Administrative Classification

Code	Adminstrative Unit	2023 Original Budget	2023 Q2 Performance	2023 Performance Year to Date (Q1-Q2)	% Performance Year to Date against 2023 Original Budget	Balance (against Original Budget)
01-11-11-11-11-1	Total Overhead Expenditure	20,322,550,000.00	6,699,355,259.81	12,967,919,330.88		7,354,630,669.12
010000000000	Administration Sector	18,521,560,000.00	6,453,441,474.32	12,363,442,560.19	66.8%	6,158,117,439.81
011100000000	Governor's Office	6,786,740,000.00	1,707,968,103.51	3,434,580,456.46	50.6%	3,352,159,543.54
011100100100	Office of the Executive Governor	5,720,800,000.00	1,442,993,103.51	2,916,783,456.46		2,804,016,543.54
011100100200	Office of the Deputy Governor	360,000,000.00	87,915,000.00	164,277,000.00		195,723,000.00
011100800100	Ebonyi State Emergency Mgt. Agency (SEMA)	3,940,000.00	900,000.00	1,200,000.00	30.5%	2,740,000.00
011101000100	Ebonyi State Bureau of Public Procurement	2,000,000.00	300,000.00	600,000.00	30.0%	1,400,000.00
011119100100	Office of Religious and Welfare Matters	700,000,000.00	175,860,000.00	351,720,000.00		348,280,000.00
016100000000	Office of Secretary the State Government	7,627,300,000.00	3,856,124,091.84	6,903,175,194.56	90.5%	724,124,805.44
016100100100	Office of Secretary the State Government	7,589,800,000.00	3,837,144,091.84	6,863,925,194.56	90.4%	725,874,805.44
016100200100	Economic Affairs Department	300,000.00	50,000.00	75,000.00	25.0%	225,000.00
016100300100	Executive Council (EXCO) Department	600,000.00	200,000.00	780,000.00	130.0% -	180,000.00
016100500100	Department of General Services	300,000.00	50,000.00	75,000.00	25.0%	225,000.00
016100700100	Political and Social Services Department (PSSD)	300,000.00	80,000.00	120,000.00	40.0%	180,000.00
016102100100	Liaison Office, Lagos	6,000,000.00	600,000.00	2,200,000.00	36.7%	3,800,000.00
016102100200	Liaison Office, Abuja	30,000,000.00	18,000,000.00	36,000,000.00	120.0%	6,000,000.00
011200000000	Ebonyi State House of Assembly	1,012,000,000.00	306,749,999.97	524,666,666.62	51.8%	487,333,333.38
011200300100	Ebonyi State House of Assembly	1,000,000,000.00	305,499,999.96	522,166,666.60	52.2%	477,833,333.40
011200400100	Ebonyi State House of Assembly Service Commission	12,000,000.00	1,250,000.01	2,500,000.02	20.8%	9,499,999.98
012300000000	Ministry of Information and State Orientation	1,032,570,000.00	113,950,229.00	372,935,092.55	36.1%	659,634,907.45
012300100100	Ministry of Information and State Orientation	1,000,000,000.00	113,800,229.00	372,635,092.55	37.3%	627,364,907.45
012300300100	Ebonyi State Broadcasting Corporation (EBBC)	30,000,000.00	-	-	0.0%	30,000,000.00
012301300100	Government Printing and Stationery Department	1,400,000.00	-	100,000.00	7.1%	1,300,000.00
012305500100	Ebonyi State Newspaper and Publishing Corporation	1,170,000.00	150,000.00	200,000.00	17.1%	970,000.00
012500000000	Office of the Head of Service	3,850,000.00	800,000.00	1,000,000.00	26.0%	2,850,000.00
012500100100	Office of the Head of Service	3,850,000.00	800,000.00	1,000,000.00	26.0%	2,850,000.00
014000000000	Office of Auditor General	38,200,000.00	600,000.00	1,000,000.00	2.6%	37,200,000.00
014000100100	Office of Auditor General - State	38,200,000.00	600,000.00	1,000,000.00	2.6%	37,200,000.00
014700000000	Civil Service Commission	4,800,000.00	600,000.00	1,000,000.00	20.8%	3,800,000.00
014700100100	Civil Service Commission	4,800,000.00	600,000.00	1,000,000.00	20.8%	3,800,000.00
014900000000	Local Government Service Commission	2,400,000.00	400,000.00	600,000.00	25.0%	1,800,000.00
014900100100	Local Government Service Commission	2,400,000.00	400,000.00	600,000.00	25.0%	1,800,000.00
014800000000	Ebonyi State Independent Electoral Commission	3,700,000.00	742,500.00	990,000.00	26.8%	2,710,000.00
014800100100	Ebonyi State Independent Electoral Commission	3,700,000.00	742,500.00	990,000.00	26.8%	2,710,000.00
012400000000	Ministry of Internal Security and Border, Peace	2,010,000,000.00	465,506,550.00	1,123,495,150.00	55.9%	886,504,850.00
012400100100	Ministry of Internal Security and Border, Peace	2,010,000,000.00	465,506,550.00	1,123,495,150.00		886,504,850.00

Code	Adminstrative Unit	2023 Original Budget	2023 Q2 Performance	2023 Performance Year to Date (Q1-Q2)	% Performance Year to Date against 2023 Original Budget	Balance (against Original Budget)
020000000000	Economic Sector	209,070,000.00	23,621,329.00	77,925,079.00	37.3%	131,144,921.00
021500000000	Ministry of Agriculture and Natural Resources	15,650,000.00	1,050,000.00	1,650,000.00	10.5%	14,000,000.00
021500100100	Ministry of Agriculture and Natural Resources	11,650,000.00	900,000.00	1,500,000.00	12.9%	10,150,000.00
021510200100	Ebonyi State Agric. Dev. Programme	4,000,000.00	150,000.00	150,000.00	3.8%	3,850,000.00
022000000000	Ministry of Finance and Economic Development	124,460,000.00	15,571,329.00	65,625,079.00	52.7%	58,834,921.00
022000100100	Ministry of Finance and Economic Development	30,000,000.00	3,062,400.00	12,432,900.00	41.4%	17,567,100.00
022000300100	Department of Budget, Planning, Research & Monitoring	4,000,000.00	900,000.00	1,500,000.00	37.5%	2,500,000.00
022000700100	Office of the Accountant General	52,960,000.00	5,608,929.00	41,692,179.00	78.7%	11,267,821.00
022000800100	Internal Revenue Board	33,500,000.00	6,000,000.00	10,000,000.00	29.9%	23,500,000.00
022000800200	Revenue Appeal Commission	4,000,000,00	-	-	0.0%	4,000,000.00
022200000000	Ministry of Commerce and Industry	8,400,000.00	400,000.00	1,000,000.00	11.9%	7,400,000.00
022200100100	Ministry of Commerce and Industry	6,000,000.00	400,000.00	1,000,000.00	16.7%	5,000,000.00
022200400100	Ebonyi Building Material Ind. Ltd	2,400,000.00	-	-	0.0%	2,400,000.00
022700000000	Ministry of Human Capital Dev. and Monitoring	6,430,000.00	600,000,00	800,000,00	12.4%	5,630,000,00
022700100100	Ministry of Human Capital Dev. and Monitoring	6,430,000.00	600,000,00	800,000.00	12.4%	5,630,000.00
023400000000	Ministry of Works and Transport	6,970,000.00	600,000.00	1,000,000.00	14.3%	5,970,000.00
023400100100	Ministry of Works and Transport	5,570,000.00	600,000.00	1,000,000.00	18.0%	4,570,000.00
023400400100	Ebonyi State Road Maintenance Agency (EBROMA)	1,400,000.00	-	-	0.0%	1,400,000.00
023600000000	Ministry of Culture and Tourism	7,000,000.00	550,000.00	1,200,000.00	17.1%	5,800,000.00
023600100100	Ministry of Culture and Tourism	5,000,000,00	400,000.00	1,000,000.00	20.0%	4,000,000.00
023600400100	Ebonyi State Council for Arts and Culture	2,000,000.00	150,000.00	200,000.00	10.0%	1,800,000.00
025000000000	Fiscal Responsibility Commission	3,400,000.00	100,000.00	400,000.00	11.8%	3,000,000.00
025000100100	Fiscal Responsibility Commission	3,400,000.00	100,000.00	400,000.00	11.8%	3,000,000.00
02520000000	Ministry of Water Resources	3,400,000.00	1,000,000.00	1,000,000.00	29.4%	2,400,000,00
025200100100	Ministry of Water Resources	3,400,000,00	1,000,000.00	1,000,000.00	29.4%	2,400,000.00
026000000000	Ministry of Lands and Survey	4,960,000.00	850,000.00	1,500,000.00	30.2%	3,460,000.00
026000100100	Ministry of Lands and Survey	3,460,000,00	400,000,00	600,000.00	17.3%	2,860,000.00
026000200100	Office of the Surveyor-General	1,500,000.00	450,000.00	900,000.00	60.0%	600,000.00
023100000000	Ministry of Power and Energy	3,400,000.00	800,000.00	800,000.00	23.5%	2.600.000.00
02310000000	Ministry of Power and Energy	3,400,000.00	800,000.00	800,000.00	23.5%	2,600,000.00
025300000000	Ministry of Housing and Urban Development	3,200,000.00	-	200,000.00	6.3%	3,000,000.00
025300100100	Ministry of Housing and Urban Development	3,200,000.00	_	200,000,00	6.3%	3,000,000.00
026600000000	Ministry of Project Monitoring and Evaluation	3,400,000.00	250,000.00	250,000.00	7.4%	3,150,000.00
026600100100	Ministry of Project Monitoring and Evaluation	3,400,000.00	250,000.00	250,000.00	7.4%	3,150,000.00
026700000000	Ministry of Infrastructural Development and Concession	3,400,000.00	-	-	0.0%	3,400,000.00
026700100100	Ministry of Infrastructural Development and Concession	3,400,000,00	_	-	0.0%	3,400,000.00
026800000000	Ministry of Business Development	4,000,000.00	_	400,000.00	10.0%	3,600,000.00
026800100100	Ministry of Business Development	4,000,000.00	_	400,000.00	10.0%	3,600,000.00
026900000000	Ministry of Market Development and Management	3,400,000.00	200,000.00	200,000.00	5.9%	3,200,000.00
026900100100	Ministry of Market Development and Management	3,400,000.00	200,000.00	200,000.00	5.9%	3,200,000.00
027200000000	Ministry of Solid Mineral Development Communities	3,400,000.00	1,250,000.00	1,250,000.00	36.8%	2,150,000.00
027200100100	Ministry of Solid Mineral Development Communities	3,400,000.00	1,250,000.00	1,250,000.00	36.8%	2,150,000.00
027300000000	Ministry of Trade and Investment	4,200,000.00	400,000.00	650,000.00	15.5%	3,550,000.00
027300100100	Ministry of Trade and Investment	3,000,000.00	400,000.00	600,000,00	20.0%	2,400,000.00
027300300100	Ebonyi State Investment and Property Ltd	1,200,000.00	-	50,000.00	4.2%	1,150,000.00
03000000000	Law and Justice Sector	739,320,000.00	77,331,390.02	248,031,390.04	33,5%	491,288,609.96
031800000000	The State Judiciary	238,320,000.00	54,942,890.02	109,242,890.04	45.8%	129,077,109.96
031801100100	Judicial Service Commission	20,600,000.00	2,100,000.00	3,500,000.00	17.0%	17,100,000.00
031805100100	State High Court	180,000,000,00	43,522,890,01	87,102,890.02	48.4%	92,897,109,98
						19,079,999.98
031805200100	Customary Court of Appeal	37,720,000.00	9,320,000.01	18,640,000.02	49.4%	

Code	Adminstrative Unit	2023 Original Budget	2023 Q2 Performance	2023 Performance Year to Date (Q1-Q2)	% Performance Year to Date against 2023 Original Budget	Balance (against Original Budget)
032600000000	Ministry of Justice	501,000,000.00	22,388,500.00	138,788,500.00	27.7%	362,211,500.00
032600100100	Ministry of Justice	501,000,000.00	22,388,500.00	138,788,500.00	27.7%	362,211,500.00
040000000000	Regional Sector	6,500,000.00	1,500,000.00	2,000,000.00	30.8%	4,500,000.00
043700000000	Ministry of Capital City and Urban Development	6,500,000.00	1,500,000.00	2,000,000.00	30.8%	4,500,000.00
043700100100	Ministry of Capital City and Urban Development	6,500,000.00	1,500,000.00	2,000,000.00	30.8%	4,500,000.00
050000000000	Social Sector	846,100,000.00	143,461,066.47	276,520,301.65	32.7%	569,579,698.35
053900000000	Ministry of Youth Development and Sports	5,200,000.00	1,160,000.00	1,200,000.00	23.1%	4,000,000.00
053900100100	Ministry of Youth Development and Sports	4,000,000.00	1,100,000.00	1,100,000.00	27.5%	2,900,000.00
053905100100	Ebonyi State Sports Council	1,200,000.00	60,000.00	100,000.00	8.3%	1,100,000.00
051400000000	Ministry of Women Affairs and Social Development	4,900,000.00	900,000.00	1,500,000.00	30.6%	3,400,000.00
051400100100	Ministry of Women Affairs and Social Development	4,900,000.00	900,000.00	1,500,000.00	30.6%	3,400,000.00
051700000000	Ministry of Education	733,200,000.00	139,681,066.47	222,362,325.51	30.3%	510,837,674.49
051700100100	Ministry of Education	6,000,000.00	1,275,000.00	1,973,000.00	32.9%	4,027,000.00
051700800100	Ebonyi State Library Board	800,000.00	-	-	0.0%	800,000.00
051700900100	Examinations Development Centre	800,000.00	-	-	0.0%	800,000.00
051701000100	Agency for Mass Literacy	800,000.00	50,000.00	100,000.00	12.5%	700,000.00
051701900100	Ebonyi State College of Education, Ikwo	5,000,000.00	-	-	0.0%	5,000,000.00
051702100100	Ebonyi State University	605,000,000.00	118,483,881.47	198,917,140.51	32.9%	406,082,859.49
051702100200	King David University of Medical Sciences, Uburu	30,000,000.00	19,812,185.00	19,812,185.00	66.0%	10,187,815.00
051702100300	Aeronautic University, Ezza	20,000,000.00	-	-	0.0%	20,000,000.00
051702100400	ICT University, Ezza	20,000,000.00	-	-	0.0%	20,000,000.00
051702622400	King David Gifted Children	20,000,000.00	-	-	0.0%	20,000,000.00
051702622500	Ebonyi Vocational College	10,000,000.00	-	-	0.0%	10,000,000.00
051705100000	Secondary Education Board	14,000,000.00	-	1,500,000.00	10.7%	12,500,000.00
051705600100	Ebonyi State Scholarship Board	800,000.00	60,000.00	60,000.00	7.5%	740,000.00
052100000000	Ministry of Health	94,800,000.00	1,120,000.00	50,257,976.14	53.0%	44,542,023.86
052100100100	Ministry of Health	48,800,000.00	1,000,000.00	39,272,500.00	80.5%	9,527,500.00
052110600100	School of Health Technology, Ngbo	10,000,000.00	-	-	0.0%	10,000,000.00
052110400100	School of Nursing and Midwifery, Uburu	7,000,000.00	-	10,805,476.14	154.4%	3,805,476.14
052110200100	Ebonyi Hospital Management Board	12,000,000.00	120,000.00	180,000.00	1.5%	11,820,000.00
052100300100	Ebonyi State Primary Health Care Development Agency	7,500,000.00	-	-	0.0%	7,500,000.00
052100200100	Ebonyi State Health Insurance Agency	9,500,000.00	-	-	0.0%	9,500,000.00
053500000000	Ministry of Environment, Grants and Donors	4,000,000.00	600,000.00	800,000.00	20.0%	3,200,000.00
053500100100	Ministry of Environment, Grants and Donors	4,000,000.00	600,000.00	800,000.00	20.0%	3,200,000.00
055100000000	Ministry of Local Government, Chieftaincy Matters and Rural Development.	4,000,000.00	-	400,000.00	10.0%	3,600,000.00
055100100100	Ministry of Local Government, Chieftaincy Matters and Rural Development.	4,000,000.00	-	400,000.00	10.0%	3,600,000.00

Table 7: Capital Expenditure by Administrative Classification

Ebonyi State Government Budget Performance Report 2023 Q2 - Capital Expenditure by Administrative Classification

Code	Adminstrative Unit	2023 Original Budget	2023 Q2 Performance	2023 Performance Year to Date (Q1-Q2)	% Performance Year to Date against 2023 Original Budget	Balance (against Original Budget)
S1	Total Capital Expenditure	80,860,921,871.00	12,297,631,926.63	32,367,474,130.95		48,493,447,740.05
010000000000	Administration Sector	12,386,960,699.00	826,308,148.38	4,488,170,125.27	36.2%	7,898,790,573.73
011100000000	Governor's Office	3,295,000,000.00	7,525,000.00	112,635,407.78	3.4%	3,182,364,592.22
011100100100	Office of the Executive Governor	80,000,000.00	i	64,400,407.78	80.5%	15,599,592.22
011100100200	Office of the Deputy Governor	60,000,000.00	i	38,310,000.00	63.9%	21,690,000.00
011100500100	Sustainable Development Goals (SDG's) (PSU)	30,000,000.00	i	Ī	0.0%	30,000,000.00
011100800100	Ebonyi State Emergency Mgt. Agency (SEMA)	40,000,000.00	-	2,400,000.00	6.0%	37,600,000.00
011101000100	Ebonyi State Bureau of Public Procurement	30,000,000.00	7,525,000.00	7,525,000.00	25.1%	22,475,000.00
011103200200	Department of Small and Medium Scale Enterprise	2,000,000,000.00	i	-	0.0%	2,000,000,000.00
011103300100	Ebonyi State Agency for Control of AIDS	10,000,000.00	i	-	0.0%	10,000,000.00
011106700100	Office of SSA on Higher Education	5,000,000.00	į	i	0.0%	5,000,000.00
011107100100	Office of SA on Inter Party & Labour Affairs	20,000,000.00	-	-	0.0%	20,000,000.00
011110900100	Ebonyi State Community and Social Development Agency (EB-CSDA)	1,000,000,000.00	į	i	0.0%	1,000,000,000.00
011119100100	Office of Religious and Welfare Matters	20,000,000.00	i	-	0.0%	20,000,000.00
016100000000	Office of Secretary the State Government	3,132,900,000.00	718,783,148.38	4,166,148,891.16	133.0%	1,033,248,891.16
016100100100	Office of Secretary the State Government	3,000,000,000.00	709,500,000.00	4,156,865,742.78	138.6%	1,156,865,742.78
016100200100	Economic Affairs Department	3,600,000.00	-	-	0.0%	3,600,000.00
016100300100	Executive Council (EXCO) Department	3,050,000.00	-	-	0.0%	3,050,000.00
016100500100	Department of General Services	3,600,000.00	-	-	0.0%	3,600,000.00
016100700100	Political and Social Services Department (PSSD)	3,600,000.00	-	-	0.0%	3,600,000.00
016102100100	Liaison Office, Lagos	19,050,000.00	-	-	0.0%	19,050,000.00
016102100200	Liaison Office, Abuja	100,000,000.00	9,283,148.38	9,283,148.38	9.3%	90,716,851.62
011200000000	Ebonyi State House of Assembly	3,090,415,699.00	40,000,000.00	40,000,000.00	1.3%	3,050,415,699.00
011200300100	Ebonyi State House of Assembly	3,055,415,699.00	40,000,000.00	40,000,000.00	1.3%	3,015,415,699.00
011200400100	Ebonyi State House of Assembly Service Commission	35,000,000.00	-	-	0.0%	35,000,000.00
012300000000	Ministry of Information and State Orientation	217,750,000.00	-	-	0.0%	217,750,000.00
012300100100	Ministry of Information and State Orientation	50,000,000.00	i	-	0.0%	50,000,000.00
012300300100	Ebonyi State Broadcasting Corporation (EBBC)	150,000,000.00	-	-	0.0%	150,000,000.00
012301300100	Government Printing and Stationery Department	10,000,000.00	-	-	0.0%	10,000,000.00
012305500100	Ebonyi State Newspaper and Publishing Corporation	7,750,000.00	-	-	0.0%	7,750,000.00
012500000000	Office of the Head of Service	6,000,000.00	-	-	0.0%	6,000,000.00
012500100100	Office of the Head of Service	6,000,000.00	i	-	0.0%	6,000,000.00
014000000000	Office of Auditor General	116,730,000.00	-	-	0.0%	116,730,000.00
014000100100	Office of Auditor General - State	116,730,000.00	-	-	0.0%	116,730,000.00
014700000000	Civil Service Commission	11,415,000.00	ı	-	0.0%	11,415,000.00
014700100100	Civil Service Commission	11,415,000.00	-	-	0.0%	11,415,000.00
014900000000	Local Government Service Commission	5,000,000.00	-	=	0.0%	5,000,000.00
014900100100	Local Government Service Commission	5,000,000.00	-	-	0.0%	5,000,000.00

Code	Adminstrative Unit	2023 Original Budget	2023 Q2 Performance	2023 Performance Year to Date (Q1-Q2)	% Performance Year to Date against 2023 Original Budget	Balance (against Original Budget)
014800000000	Ebonyi State Independent Electoral Commission	11,750,000.00	-	-	0.0%	11,750,000.00
014800100100	Ebonyi State Independent Electoral Commission	11,750,000.00	-	-	0.0%	11,750,000.00
012400000000	Ministry of Internal Security and Border, Peace	2,500,000,000.00	60,000,000.00	169,385,826.33	6.8%	2,330,614,173.67
012400100100	Ministry of Internal Security and Border, Peace	2,500,000,000.00	60,000,000.00	169,385,826.33	6.8%	2,330,614,173.67
020000000000	Economic Sector	44,887,361,172.00	9,292,927,724.06	22,478,839,277.28	50.1%	22,408,521,894.72
021500000000	Ministry of Agriculture and Natural Resources	3,440,000,000.00	100,000,000.00	100,000,000.00	2.9%	3,340,000,000.00
021500100100	Ministry of Agriculture and Natural Resources	2,400,000,000.00	100,000,000.00	100,000,000.00	4.2%	2,300,000,000.00
021510200100	Ebonyi State Agric. Dev. Programme	40,000,000.00	-	-	0.0%	40,000,000.00
021510200200	FADAMA	1,000,000,000.00	-	-	0.0%	1,000,000,000.00
022000000000	Ministry of Finance and Economic Development	5,178,461,172.00	4,653,548,390.19	6,468,835,138.25	124.9%	- 1,290,373,966.25
022000100100	Ministry of Finance and Economic Development	623,461,172.00	20,000,000.00	30,800,000.00	4.9%	592,661,172.00
022000700100	Office of the Accountant General	4,550,000,000.00	4,633,548,390.19	6,438,035,138.25	141.5%	1,888,035,138.25
022000800100	Internal Revenue Board	5,000,000.00	-	-	0.0%	5,000,000.00
022200000000	Ministry of Commerce and Industry	110,000,000.00	-	-	0.0%	110,000,000.00
022200100100	Ministry of Commerce and Industry	100,000,000.00	-	-	0.0%	100,000,000.00
022200200100	Ebonyi State Pipes Production Limited	10,000,000.00	-	-	0.0%	10,000,000.00
022700000000	Ministry of Human Capital Dev. and Monitoring	2,229,000,000.00	2,000,000.00	2,000,000,00	0.1%	2,227,000,000.00
022700100100	Ministry of Human Capital Dev. and Monitoring	2,229,000,000.00	2,000,000.00	2,000,000.00	0.1%	2,227,000,000.00
023400000000	Ministry of Works and Transport	21,585,000,000.00	2,232,691,575.38	7,123,492,943.85	33.0%	14,461,507,056.15
023400100100	Ministry of Works and Transport	19,085,000,000.00	2,125,756,721.68	6,813,414,934.36	35.7%	12,271,585,065.64
023400400100	Ebonyi State Road Maintenance Agency (EBROMA)	2,500,000,000.00	106,934,853.70	310,078,009.49	12.4%	2,189,921,990.51
023600000000	Ministry of Culture and Tourism	48,000,000.00	-	-	0.0%	48,000,000.00
023600100100	Ministry of Culture and Tourism	48,000,000.00	-	-	0.0%	48,000,000.00
025000000000	Fiscal Responsibility Commission	4,150,000.00	-	-	0.0%	4,150,000.00
025000100100	Fiscal Responsibility Commission	4,150,000.00	-	_	0.0%	4,150,000.00
025200000000	Ministry of Water Resources	1,250,000,000.00	79,000,000.00	547,598,049.45	43.8%	702,401,950.55
025200100100	Ministry of Water Resources	1,200,000,000.00	79,000,000.00	547,598,049.45	45.6%	652,401,950,55
025210300100	EB-RUWASSA	50,000,000.00	· · -		0.0%	50,000,000,00
026000000000	Ministry of Lands and Survey	732,000,000.00	25,919,075.00	93,405,669.15	12.8%	638,594,330.85
026000100100	Ministry of Lands and Survey	650,000,000.00	25,919,075.00	89,354,711.15	13.7%	560,645,288.85
026000200100	Office of the Surveyor-General	32,000,000,00		4,050,958.00	12,7%	27,949,042.00
026000300100	Ebonyi State Land Information System (EBLIS)	50,000,000.00	-		0.0%	50,000,000.00
023100000000	Ministry of Power and Energy	2,500,000,000.00	610,661,897.01	2,034,839,225.04	81.4%	465,160,774.96
023100100100	Ministry of Power and Energy	2,500,000,000,00	610,661,897.01	2,034,839,225.04	81.4%	465,160,774.96
025300000000	Ministry of Housing and Urban Development	1,400,000,000.00	180,881,117.00	494,492,801.05	35.3%	905,507,198.95
025300100100	Ministry of Housing and Urban Development	1,400,000,000.00	180,881,117.00	494,492,801.05	35,3%	905,507,198,95
026600000000	Ministry of Project Monitoring and Evaluation	67,000,000.00	-	-	0.0%	67,000,000.00
026600100100	Ministry of Project Monitoring and Evaluation	67,000,000,00	_	-	0.0%	67,000,000.00
026700000000	Ministry of Infrastructural Development and Concession	6,000,000,000.00	1,365,150,732.23	4,697,646,713.73	78.3%	1,302,353,286.27
026700100100	Ministry of Infrastructural Development and Concession	6,000,000,000.00	1,365,150,732.23	4,697,646,713.73	78,3%	1,302,353,286.27
026900000000	Ministry of Market Development and Management	200,000,000.00	43,074,937.25	712,098,849.88	356.0%	- 512.098.849.88
026900100100	Ministry of Market Development and Management	200,000,000.00	43,074,937.25	712,098,849.88	356.0%	- 512,098,849.88
027200000000	Ministry of Solid Mineral Development Communities	41,000,000.00	-	-	0.0%	41,000,000.00
027200100100	Ministry of Solid Mineral Development Communities	41,000,000.00	-	-	0.0%	41,000,000.00
027300000000	Ministry of Trade and Investment	102,750,000.00	_	204,429,886.88	199.0%	- 101,679,886.88
027300100100	Ministry of Trade and Investment	102,750,000.00	-	204,429,886,88	199.0%	- 101,679,886,88
030000000000	Law and Justice Sector	1,560,000,000.00	319,749,432.94	496,536,432.94		1,063,463,567.06
031800000000	The State Judiciary	1,530,000,000.00	319,749,432.94	496,536,432.94	32.5%	1,033,463,567.06
031801100100	Judicial Service Commission	30,000,000.00	6,000,000.00	10,000,000.00		20,000,000.00
001001100100	particular of the callitional	30,000,000.00	0,000,000.00	10,000,000.00	33.375	20,000,000.00

Code	Adminstrative Unit	2023 Original Budget	2023 Q2 Performance	2023 Performance Year to Date (Q1-Q2)	% Performance Year to Date against 2023 Original Budget	Balance (against Original Budget)
031805100100	State High Court	1,100,000,000.00	294,749,432.94	458,536,432.94	41.7%	641,463,567.06
031805200100	Customary Court of Appeal	400,000,000.00	19,000,000.00	28,000,000.00	7.0%	372,000,000.00
032600000000	Ministry of Justice	30,000,000.00	=	-	0.0%	30,000,000.00
032600100100	Ministry of Justice	30,000,000.00	-	-	0.0%	30,000,000.00
04000000000	Regional Sector	25,200,000.00	=	Η	0.0%	25,200,000.00
043700000000	Ministry of Capital City and Urban Development	25,200,000.00	-	-	0.0%	25,200,000.00
043700100100	Ministry of Capital City and Urban Development	25,200,000.00	-	-	0.0%	25,200,000.00
050000000000	Social Sector	22,001,400,000.00	1,858,646,621.25	4,903,928,295.46	22.3%	17,097,471,704.54
053900000000	Ministry of Youth Development and Sports	4,213,000,000.00	188,622,673.49	580,427,765.79	13.8%	3,632,572,234.21
053900100100	Ministry of Youth Development and Sports	4,200,000,000.00	188,622,673.49	580,427,765.79	13.8%	3,619,572,234.21
053905100100	Ebonyi State Sports Council	13,000,000.00	-	-	0.0%	13,000,000.00
051400000000	Ministry of Women Affairs and Social Development	48,500,000.00	-	-	0.0%	48,500,000.00
051400100100	Ministry of Women Affairs and Social Development	38,500,000.00	-	-	0.0%	38,500,000.00
051400200100	Women Development Centre	10,000,000.00	-	-	0.0%	10,000,000.00
051700000000	Ministry of Education	10,733,700,000.00	1,377,519,922.76	3,782,382,832.17	35.2%	6,951,317,167.83
051700100100	Ministry of Education	2,200,000,000.00	200,000,000.00	200,000,000.00	9.1%	2,000,000,000.00
051700300100	Ebonyi State Universal Basic Education Board	4,374,760,000.00	829,872,653.64	2,762,912,470.51	63.2%	1,611,847,529.49
051700800100	Ebonyi State Library Board	10,000,000.00	5,650,000.00	5,650,000.00	56.5%	4,350,000.00
051700900100	Examinations Development Centre	2,940,000.00	-	-	0.0%	2,940,000.00
051701000100	Agency for Mass Literacy	10,000,000.00	-	-	0.0%	10,000,000.00
051701900100	Ebonyi State College of Education, Ikwo	586,000,000.00	-	-	0.0%	586,000,000.00
051702100100	Ebonyi State University	1,500,000,000.00	-	238,561,500,00	15.9%	1,261,438,500.00
051702100200	King David University of Medical Sciences, Uburu	500,000,000.00	302,024,365.12	494,305,053.66	98.9%	5,694,946.34
051702100300	Aeronautic University, Ezza	500,000,000.00	· · · -	· · -	0.0%	500,000,000.00
051702100400	ICT University, Ezza	500,000,000.00	-	-	0.0%	500,000,000.00
051702622400	King David Gifted Children	100,000,000.00	39,972,904.00	80,953,808,00	81.0%	19,046,192.00
051702622500	Ebonyi Vocational College	200,000,000.00	-	-	0.0%	200,000,000.00
051705100000	Secondary Education Board	200,000,000.00	-	-	0.0%	200,000,000.00
051705600100	Ebonyi State Scholarship Board	50,000,000.00	-	-	0.0%	50,000,000.00
052100000000	Ministry of Health	6,668,200,000.00	146,383,500.00	304,094,135.00	4.6%	6,364,105,865.00
052100100100	Ministry of Health	3,000,000,000.00	50,000,000,00	50,000,000,00	1.7%	2,950,000,000.00
052110600100	School of Health Technology, Ngbo	10,000,000.00	· · -		0.0%	10,000,000.00
052110400100	School of Nursing and Midwifery, Uburu	10,000,000.00	-	-	0.0%	10,000,000.00
052110200100	Ebonyi Hospital Management Board	2,500,000,000.00	-	_	0.0%	2,500,000,000.00
052100300100	Ebonyi State Primary Health Care Development Agency	310,200,000.00	-	-	0.0%	310,200,000.00
052100200100	Ebonyi State Health Insurance Agency	450,000,000,00	-	-	0.0%	450,000,000,00
052111500100	Ebonyi State Committee on Food and Nutrition	88,000,000.00	-	-	0.0%	00,000,000,88
052111700100	King David University Hospital	300,000,000.00	96,383,500.00	254,094,135.00	84.7%	45,905,865.00
053500000000	Ministry of Environment, Grants and Donors	328,000,000.00	146,120,525.00	237,023,562.50	72.3%	90,976,437.50
053500100100	Ministry of Environment, Grants and Donors	328,000,000.00	146,120,525.00	237,023,562.50	72.3%	90,976,437.50
055100000000	Ministry of Local Government, Chieftaincy Matters and Rural Development.	10,000,000.00	-	-	0.0%	10,000,000.00
			_	-		10,000,000.00
055100100100	Ministry of Local Government, Chieftaincy Matters and Rural Development.	10,000,000.00	-	-	0.0%	

Table 8: Other Expenditure by Administrative Classification

Ebonyi State Government Budget Performance Report 2023 Q2 - Other Expenditure by Administrative Classification

Code	Adminstrative Unit	2023 Original Budget	2023 Q2 Performance	2023 Performance Year to Date (Q1-Q2)	% Performance Year to Date against 2023 Original Budget	Balance (against Original Budget)
	Total Other Expenditure	11,112,840,000.00	2,720,654,338.40	5,833,558,539.65	<u>52.5%</u>	5,279,281,460.35
010000000000	Administration Sector	14,600,000.00	4,319,200.00	5,399,000.00	37.0%	9,201,000.00
016100000000	Office of Secretary the State Government	14,600,000.00	4,319,200.00	5,399,000.00	37.0%	9,201,000.00
016100100100	Office of Secretary the State Government	10,200,000.00	3,400,000.00	4,250,000.00	41.7%	5,950,000.00
016100700100	Political and Social Services Department (PSSD)	4,400,000.00	919,200.00	1,149,000.00	26.1%	3,251,000.00
020000000000	Economic Sector	11,097,040,000.00	2,716,035,138.40	5,827,784,539.65	52.5%	5,269,255,460.35
022000000000	Ministry of Finance and Economic Development	11,097,040,000.00	2,716,035,138.40	5,827,784,539.65	52.5%	5,269,255,460.35
022000700100	Office of the Accountant General	11,097,040,000.00	2,716,035,138.40	5,827,784,539.65	52.5%	5,269,255,460.35
050000000000	Social Sector	1,200,000.00	300,000.00	375,000.00	31.3%	825,000.00
052100000000	Ministry of Health	1,200,000.00	300,000.00	375,000.00	31.3%	825,000.00
052100100100	Ministry of Health	1,200,000.00	300,000.00	375,000.00	31.3%	825,000.00

3.E Expenditure by Economic Classification

Table 9: Total Expenditure by Economic Classification

Ebonyi State Government Budget Performance Report 2023 Q2 - Total Expenditure by Economic Classification

Code	Economic	2023 Original Budget	2023 Q2 Performance	2023 Performance Year to Date (Q1-Q2)	% Performance Year to Date against 2023 Original Budget	Balance (against Original Budget)
	Total Expenditure	139,398,280,640.00	26,767,626,445.72	59,900,005,196.74	43.0%	79,498,275,443.26
2	EXPENDITURES	<u>139,398,280,640.00</u>	26,767,626,445.72	<u>59,900,005,196.74</u>	<u>43.0%</u>	79,498,275,443.26
21	PERSONNEL COST	<u>27,101,968,769.00</u>	5,049,984,920.88	<u>8,731,053,195.26</u>	<u>32.2%</u>	18,370,915,573.74
2101	SALARY	19,507,939,829.49	3,040,139,124.85	6,039,745,725.46	31.0%	13,468,194,104.03
210101	SALARIES AND WAGES	19,507,939,829.49	3,040,139,124.85	6,039,745,725.46	31.0%	13,468,194,104.03
21010101	SALARY	12,318,483,414.89	2,667,249,814.31	5,229,040,562.43	42.4%	7,089,442,852.46
21010102	OVER TIME PAYMENTS	1,394,800.00	315,000.00	432,000.00	31.0%	962,800.00
21010103	CONSOLIDATED REVENUE FUND CHARGE- SALARIES	297,393,614.60	50,423,886.08	122,075,239.43	41.0%	175,318,375.17
21010104	POLITICAL OFFICE HOLDERS' SALARIES	6,882,440,000.00	322,150,424.46	686,727,923.60	10.0%	6,195,712,076.40
21010105	CASUAL WORKERS WAGES	8,228,000.00	-	1,470,000.00	17.9%	6,758,000.00
2102	ALLOWANCES AND SOCIAL CONTRIBUTION	1,527,403,182.01	277,759,735.47	466,194,942.84	30.5%	1,061,208,239.17
210201	ALLOWANCES	1,527,403,182.01	277,759,735.47	466,194,942.84	30.5%	1,061,208,239.17
21020101	NON REGULAR ALLOWANCES	600,000.00	-	•	0.0%	600,000.00
21020103	LEAVE / OTHER ALLOWANCES	735,179,638.51	75,677,067.15	160,022,553.61	21.8%	575,157,084.90
21020104	SHIFT DUTY ALLOWANCE	26,590,000.00	6,071,408.01	12,215,260.02	45.9%	14,374,739.98
21020105	HARZARD ALLOWANCE	70,800,000.00	12,149,556.00	23,798,067.91	33.6%	47,001,932.09
21020106	RURAL POSTING ALLOWANCE	50,880,000.00	12,612,982.97	25,559,455.10	50.2%	25,320,544.90
21020107	CALL DUTY ALLOWANCE	35,672,000.00	7,456,320.00	14,912,640.00	41.8%	20,759,360.00
21020108	NON-CLINICAL ALLOWANCE	48,022,000.00	12,366,992.65	24,679,099.00	51.4%	23,342,901.00
21020110	INDUCEMENT ALLOWANCE	83,100,000.00	15,917,982.45	33,244,100.67	40.0%	49,855,899.33
21020111	DUTY ALLOWANCE	5,000,000.00	1,162,233.84	2,366,485.68	47.3%	2,633,514.32
21020112	CORP MEMBERS ALLOWANCE	2,310,000.00	2,300,000.00	2,300,000.00	99.6%	10,000.00
21020114	EXTERNAL EXAMINERS' ALLOWANCE	6,643,032.00	2,164,000.00	2,894,000.00	43.6%	3,749,032.00
21020116	FURNITURE ALLOWANCE	283,950,511.50	97,514,425.08	97,514,425.08	34.3%	186,436,086.42
21020117	WARDROBE ALLOWANCE	47,100,000.00	3,787,780.34	9,469,450.85	20.1%	37,630,549.15
21020118	WEIGH-IN ALLOWANCE	9,000,000.00	2,270,004.00	4,473,768.96	49.7%	4,526,231.04
21020119	TEACHING ALLOWANCE	2,556,000.00	658,982.98	1,445,635.96	56.6%	1,110,364.04
21020120	FOUNDING FATHERS ALLOWANCE	60,000,000.00	10,650,000.00	25,650,000.00	42.8%	34,350,000.00
21020121	ELDERS COUNCIL ALLOWANCE	60,000,000.00	15,000,000.00	25,650,000.00	42.8%	34,350,000.00
2103	SOCIAL BENEFITS	6,066,625,757.50	1,732,086,060.56	2,225,112,526.96	36.7%	3,841,513,230.54
210301	SOCIAL BENEFITS	6,066,625,757.50	1,732,086,060.56	2,225,112,526.96	36.7%	3,841,513,230.54
21030101	GRATUITY	3,009,000,000.00	-	•	0.0%	3,009,000,000.00
21030102	PENSION	2,034,000,000.00	510,745,136.60	1,003,771,603.00	49.3%	1,030,228,397.00
21030107	SEVERANCE ALLOWANCE	1,023,625,757.50	1,221,340,923.96	1,221,340,923.96	119.3% -	197,715,166.46
22	OTHER RECURRENT COSTS	<u>31,435,390,000.00</u>	9,420,009,598.21	<u> 18,801,477,870.53</u>	<u>59.8%</u>	12,633,912,129.47
2202	OVERHEAD COST	20,322,550,000.00	6,699,355,259.81	12,967,919,330.88	63.8%	7,354,630,669.12
220201	TRAVEL & TRANSPORT - GENERAL	1,567,083,000.00	412,509,014.00	816,920,574.00	52.1%	750,162,426.00
22020101	LOCAL TRAVEL & TRANSPORT: TRAINING	1,130,935,000.00	281,200,914.00	548,294,264.00	48.5%	582,640,736.00

Code	Economic	2023 Original Budget	2023 Q2 Performance	2023 Performance Year to Date (Q1-Q2)	% Performance Year to Date against 2023 Original Budget	Balance (against Original Budget)
22020102	LOCAL TRAVEL & TRANSPORT: OTHERS	176,148,000.00	25,183,500.00	47,321,010.00	26.9%	128,826,990.00
22020103	INTERNATIONAL TRAVEL & TRANSPORT: TRAINING	10,000,000.00	2,908,600,00	5,836,600.00	58.4%	4,163,400.00
22020104	INTERNATIONAL TRAVEL & TRANSPORT: OTHERS	250,000,000.00	103,216,000.00	215,468,700.00	86.2%	34,531,300.00
220202	UTILITIES - GENERAL	158,588,000.00	16,285,137.99	33,175,957.49	20.9%	125,412,042.51
22020201	ELECTRICITY CHARGES	73,430,000.00	10,955,137.99	21,484,857.49	29.3%	51,945,142.51
22020202	TELEPHONE CHARGES	2,540,000.00	39,700.00	204,700.00	8.1%	2,335,300.00
22020203	INTERNET ACCESS CHARGES	36,218,000.00	3,441,500.00	7,769,000.00	21.5%	28,449,000.00
22020204	SATELLITE BROADCASTING ACCESS CHARGES	3,000,000.00	930,000.00	930,000.00	31.0%	2,070,000.00
22020205	WATER RATES	600,000.00	68,500.00	68,500.00	11.4%	531,500.00
22020206	SEWERAGE CHARGES	500,000.00	•		0.0%	500,000.00
22020208	SOFTWARE CHARGES/ LICENSE RENEWAL	42,300,000.00	850,300.00	2,718,900.00	6.4%	39,581,100.00
220203	MATERIALS & SUPPLIES - GENERAL	343,725,000.00	63,053,180.68	134,781,975.00	39.2%	208,943,025.00
22020301	OFFICE STATIONERIES / COMPUTER CONSUMABLES	139,995,000.00	29,839,570.00	48,139,630.98	34.4%	91,855,369.02
22020302	BOOKS	9,160,000.00	1,232,000.00	2,357,000.00	25.7%	6,803,000.00
22020303	NEWSPAPERS	4,110,000.00	337,400.00	740,000,00	18.0%	3,370,000.00
22020304	MAGAZINES & PERIODICALS	1,820,000.00	· -	· -	0.0%	1,820,000.00
22020305	PRINTING OF NON SECURITY DOCUMENTS	47,690,000.00	5,378,500.00	13,978,500.00	29.3%	33,711,500.00
22020306	PRINTING OF SECURITY DOCUMENTS	85,000,000.00	8,900,000.00	43,515,500.00	51.2%	41,484,500.00
22020307	DRUGS/LABORATORY/MEDICAL SUPPLIES	18,300,000.00	232,456.67	1,359,123.34	7.4%	16,940,876.66
22020308	FIELD & CAMPING MATERIALS SUPPLIES	100,000.00	· -	· · · -	0.0%	100,000.00
22020309	UNIFORMS & OTHER CLOTHING	26,920,000.00	6,498,254.01	7,532,920.68	28.0%	19,387,079.32
22020310	TEACHING AIDS / INSTRUCTION MATERIALS	1,100,000.00	355,000.00	1,043,300.00	94.8%	56,700.00
22020311	FOOD STUFF / CATERING MATERIALS SUPPLIES	9,330,000.00	10,280,000.00	16,116,000.00	172.7%	6,786,000.00
22020312	CHEMICALS AND REAGENTS	200,000.00	-	-	0.0%	200,000.00
220204	MA INTENANCE SERVICES - GENERAL	1,214,351,000.00	268,464,536.68	667,854,819.63	55.0%	546,496,180.37
22020401	MAINTENANCE OF MOTOR VEHICLE / TRANSPORT EQUIPMENT	282,086,000.00	44,119,866.17	238,411,849.12	84.5%	43,674,150.88
22020402	MAINTENANCE OF OFFICE FURNITURE	27,550,000.00	1,573,000.00	8,880,000.00	32.2%	18,670,000.00
22020403	MAINTENANCE OF OFFICE BUILDING / RESIDENTIAL QTRS	125,915,000.00	23,983,214.49	48,874,009.49	38.8%	77,040,990.51
22020404	MAINTENANCE OF OFFICE / IT EQUIPMENTS	26,755,000.00	4,600,240.00	7,471,870.00	27.9%	19,283,130.00
22020405	MAINTENANCE OF PLANTS/GENERATORS	111,125,000.00	2,297,000.00	8,435,500.00	7.6%	102,689,500.00
22020406	OTHER MAINTENANCE SERVICES	621,120,000.00	188,255,216.02	349,568,591.02	56.3%	271,551,408.98
22020411	MAINTENANCE OF COMMUNICATION EQUIPMENTS	500,000.00	25,000.00	75,000.00	15.0%	425,000.00
22020414	MAINTENANCE OF GOVT. LODGE	19,300,000.00	3,611,000.00	6,138,000.00	31.8%	13,162,000.00
220205	TRA INING - GENERAL	113,086,000.00	7,807,000.00	11,901,300.00	10.5%	101,184,700.00
22020501	LOCAL TRAINING	68,086,000.00	3,207,000.00	6,021,100.00	8.8%	62,064,900.00
22020502	INTERNATIONAL TRAINING	45,000,000.00	4,600,000.00	5,880,200.00	13.1%	39,119,800.00
220206	OTHER SERVICES - GENERAL	5,275,690,000.00	1,375,948,250.00	2,795,901,440.00	53.0%	2,479,788,560.00
22020601	SECURITY SERVICES	2,239,350,000.00	520,030,550.00	1,185,435,650.00	52.9%	1,053,914,350.00
22020602	OFFICE RENT	120,000.00	-	-	0.0%	120,000.00
22020604	SECURITY VOTE (INCLUDING OPERATIONS)	3,005,000,000.00	850,000,000.00	1,600,000,000.00	53.2%	1,405,000,000.00
22020605	CLEANING & FUMIGATION SERVICES	31,220,000.00	5,917,700.00	10,465,790.00	33.5%	20,754,210.00
220207	CONSULTING & PROFESSIONAL SERVICES - GENERAL	500,645,000.00	22,943,450.00	202,391,950.00	40.4%	298,253,050.00
22020701	FINANCIAL CONSULTING	10,500,000.00	1,245,450.00	64,995,450.00	619.0%	54,495,450.00
22020702	INFORMATION TECHNOLOGY CONSULTING	300,000.00	-	-	0.0%	300,000.00
22020703	LEGAL SERVICES	485,100,000.00	20,698,000.00	136,146,500.00	28.1%	348,953,500.00
22020704	ENGINEERING SERVICES	1,000,000.00	-	-	0.0%	1,000,000.00
22020706	SURVEYING SERVICES	45,000.00	-	-	0.0%	45,000.00
22020710	AUDIT FEES	3,500,000.00	1,000,000.00	1,250,000.00	35.7%	2,250,000.00
22020711	OTHER CONSULTING	200,000.00	-	-	0.0%	200,000.00

				2023 Performance	% Performance Year to	Balance (against
Code	Economic	2023 Original Budget	2023 Q2 Performance	Year to Date (Q1-Q2)	Date against 2023 Original Budget	Original Budget)
220208	FUEL & LUBRICANTS - GENERAL	949,930,000.00	143,133,465.81	319,726,452.46	33.7%	630,203,547.54
22020801	MOTOR VEHICLE FUEL COST	298,040,000.00	31,779,108.66	64,754,411.97	21.7%	233,285,588.03
22020802	OTHER TRANSPORT EQUIPMENT FUEL COST	15,810,000.00	9,069,095.83	15,128,245.83	95.7%	681,754.17
22020803	PLANT / GENERATOR FUEL COST	604,880,000.00	101,965,261.32	214,176,514.66	35.4%	390,703,485.34
22020806	COOKING GAS/FUEL COST	31,200,000.00	320,000.00	25,667,280.00	82.3%	5,532,720.00
220209	FINANCIAL CHARGES - GENERAL	15,020,000.00	2,306,656.03	3,004,275.04	20.0%	12,015,724.96
22020901	BANK CHARGES (OTHER THAN INTEREST)	12,920,000.00	2,306,656.03	3,004,275.04	23.3%	9,915,724.96
22020902	INSURANCE PREMIUM	2,100,000.00	· · · -	· · -	0.0%	2,100,000.00
220210	MISCELLANEOUS EXPENSES GENERAL	10,184,432,000.00	4,386,904,568.62	7,982,260,587.26	78.4%	2,202,171,412.74
22021001	REFRESHMENT & MEALS	213,430,000.00	97,108,100.00	154,292,650.00	72.3%	59,137,350.00
22021002	HONORARIUM & SITTING ALLOWANCE	71,440,000.00	43,803,000.00	46,168,000.00	64.6%	25,272,000.00
22021003	PUBLICITY & ADVERTISEMENTS	940,445,000.00	118,349,229.00	378,169,438.55	40.2%	562,275,561.45
22021004	MEDICAL EXPENSES-LOCAL	41,520,000.00	2,321,700.00	5,175,720.00	12.5%	36,344,280.00
22021006	POSTAGES & COURIER SERVICES	28,905,000.00	5,682,736.91	8,349,653.71	28.9%	20,555,346.29
22021007	WELFARE PACKAGES	5,874,390,000.00	3,721,436,717.51	4,666,923,466.68	79.4%	1,207,466,533.32
22021008	SUBSICRIPTION TO PROFESSIONAL BODIES	1,660,000.00	160,000.00	160,000.00	9.6%	1,500,000.00
22021009	SPORTING ACTIVITIES	4,430,000.00	500,000.00	920,000.00	20.8%	3,510,000.00
22021010	DIRECT TEACHING & LABORATORY COST	1,500,000.00	221,000.00	686,400.00	45.8%	813,600.00
22021011	RECRUITMENT AND APPOINTMENT (SERVICE WIDE)	1,700,000.00	6,100.00	2,083,944.90	122.6%	383,944.90
22021011	DISCIPLINE AND APPOINTMENT (SERVICE WIDE)	150,000.00	0,100.00	2,003,544.50	0.0%	150,000.00
22021012	PROMOTION (SERVICE WIDE)	1,910,000.00	-		0.0%	1,910,000.00
22021013	ANNUAL BUDGET EXPENSES & ADMINISTRATION	17,800,000.00	-	100,000.00	0.6%	17,700,000.00
22021014	SERVICOM EXPENSES	600,000,00		180,000.00	30.0%	420,000.00
22021017	ANTI-CORRUPTION PROGRAM	5,000,000.00	-	180,000.00	0.0%	5,000,000.00
22021017	MEDICAL EXPENSES-INTERNATIONAL	100,500,000.00	91,700,141.00	132,923,211.00	132,3%	32,423,211.00
22021019	SPECIAL DAYS/CELEBRATIONS	7,860,000.00	1,530,000.00	2,027,200.00	25.8%	5,832,800.00
22021021	DONATION	2,399,540,000.00		2,334,169,250.22	97.3%	65,370,749.78
22021022	CIVIL SERVICE EXAMINATIONS	100,000.00	159,738,500.00	2,334,169,230.22	0.0%	100,000.00
22021023	SEMINARS AND CONFERENCES	69,084,000.00	4,151,000.00	8,328,800.00	12.1%	60,755,200.00
22021026	COMMON SERVICES	14,000,000.00	750,000.00	8,250,000.00	58.9%	5,750,000.00
22021030 22021032	JUPEB PROGRAM MAINTENANCE OFFICIAL HOSPITALITY	11,000,000.00 4,200,000.00	3,445,000.00	3,445,000.00 2,142,000.00	31.3% 51.0%	7,555,000.00 2,058,000.00
			874,000.00		1	
22021033	HOTEL ACCOMMODATION	5,000,000.00	-	1,879,508.00	37.6%	3,120,492.00
22021034	COMMITTEE AND MANAGEMENT EXEPENSES	304,200,000.00	105,518,000.00	188,723,000.00	62.0%	115,477,000.00
22021036	NURSERY & PRIMARY SCHOOL EXPENSES	2,000,000.00	777,000.00	818,000.00	40.9%	1,182,000.00
22021040	RE-ACCREDITATION EXPENSES	10,700,000.00	1,162,000.00	5,012,000.00	46.8%	5,688,000.00
22021053	EXAMINATION EXPENSES	6,500,000.00	10,623,944.20	10,963,944.20	168.7%	4,463,944.20
22021054	NON-ACCIDENT BONUS	1,768,000.00		-	0.0%	1,768,000.00
22021055	STAFF SECONDARY SCHOOL EXPENSES	7,500,000.00	2,046,400.00	3,369,400.00	44.9%	4,130,600.00
22021056	GOVT. HOUSE UPKEEP	35,600,000.00	15,000,000.00	17,000,000.00	47.8%	18,600,000.00
2204	GRANTS AND CONTRIBUTIONS GENERAL	15,800,000.00	4,619,200.00	5,774,000.00	36.5%	10,026,000.00
220401	LOCAL GRANTS AND CONTRIBUTIONS	15,800,000.00	4,619,200.00	5,774,000.00	36.5%	10,026,000.00
22040105	GRANTS TO GOVERNMENT OWNED COMPANIES - CURRENT	14,600,000.00	4,319,200.00	5,399,000.00	37.0%	9,201,000.00
22040106	GRANT TO GOVERMENT OWNED COMPANIES - CAPITAL	1,200,000.00	300,000.00	375,000.00	31.3%	825,000.00
2206	PUBLIC DEBT CHARGES	10,597,040,000.00	2,487,528,811.28	5,414,278,212.53	51.1%	5,182,761,787.47
220601	FOREIGN INTEREST / DISCOUNT	820,000,000.00	378,955,887.15	844,339,983.70	103.0%	24,339,983.70
22060101	FOREIGN INTEREST / DISCOUNT - TREASURY BILL	820,000,000.00	378,955,887.15	844,339,983.70	103.0%	24,339,983.70
220602	DOMESTIC INTEREST / DISCOUNT	9,777,040,000.00	2,108,572,924.13	4,569,938,228.83	46.7%	5,207,101,771.17
22060201	DOMESTIC INTEREST / DISCOUNT - TREASURY BILL	1,128,000,000.00	-	66,203,555.30	5.9%	1,061,796,444.70
22060202	DOMESTIC INTEREST /DISCOUNT - SHORT TERM BORROWINGS	8,649,040,000.00	2,108,572,924.13	4,503,734,673.53	52.1%	4,145,305,326.47

Code	Economic	2023 Original Budget	2023 Q2 Performance	2023 Performance	% Performance Year to Date against 2023	Balance (against
Code	Economic	2023 Original Budget	2023 QZ Performance	Year to Date (Q1-Q2)	Original Budget	Original Budget)
2207	TRA NSFERS-PA YMENT	500,000,000.00	228,506,327.12	413,506,327.12	82.7%	86,493,672.88
220701	TRANSFER TO FUND RECURRENT EXPENDITURE-PAYMENT	500,000,000.00	228,506,327.12	413,506,327.12	82.7%	86,493,672.88
22070104	TRANSFER TO CONTINGENCY FUND	500,000,000.00	228,506,327.12	413,506,327.12	82.7%	86,493,672.88
23	CAPITAL EXPENDITURE	80,860,921,871.00	12,297,631,926.63	32,367,474,130.95	40.0%	48,493,447,740.05
2301	FIXED ASSETS PURCHASED	18,339,808,346.24	2,114,646,117.69	6,926,329,970.74	37.8%	11,413,478,375.50
230101	PURCHASE OF FIXED ASSETS - GENERAL	18,339,808,346.24	2,114,646,117.69	6,926,329,970.74	37.8%	11,413,478,375.50
23010101	PURCHASE / ACQUISITION OF LAND	385,000,000.00	25,209,575.00	50,903,811.00	13.2%	334,096,189.00
23010104	PURCHASE MOTOR CYCLES	11,350,000.00		-	0.0%	11,350,000.00
23010105	PURCHASE OF MOTOR VEHICLES	2,084,000,000.00	709,500,000.00	4,294,957,742.78	206.1%	2,210,957,742.78
23010106	PURCHASE OF VANS	682,000,000.00	83,850,000.00	135,638,286.33	19.9%	546,361,713.67
23010108	PURCHASE OF BUSES	1,991,000,000.00	-	-	0.0%	1,991,000,000.00
23010112	PURCHASE OF OFFICE FURNITURE AND FITTINGS	731,443,346.24	208,227,745.08	229,439,745.08	31.4%	502,003,601.16
23010113	PURCHASE OF COMPUTERS	129,705,000.00	,,, <u>-</u>	-	0.0%	129,705,000.00
23010114	PURCHASE OF COMPUTER PRINTERS	11,290,000.00	1,500,000.00	1,500,000.00	13.3%	9,790,000.00
23010115	PURCHASE OF PHOTOCOPYING MACHINES	31,650,000.00	-,,	-	0.0%	31,650,000.00
23010117	PURCHASE OF SHREDDING MACHINES	1,100,000.00	-		0.0%	1,100,000.00
23010118	PURCHASE OF SCANNERS	202,100,000.00	_	-	0.0%	202,100,000.00
23010119	PURCHASE OF POWER GENERATING SET	579,375,000.00	-	31,505,407,78	5.4%	547,869,592.22
23010122	PURCHASE OF HEALTH / MEDICAL EQUIPMENT	287,000,000.00	-		0.0%	287,000,000.00
23010123	PURCHASE OF FIRE FIGHTING EQUIPMENT	22,450,000.00	-	-	0.0%	22,450,000.00
23010124	PURCHASE OF TEACHING / LEARNING AID EQUIPMENT	1,410,250,000.00	58,522,900.00	113,411,479.90	8.0%	1,296,838,520.10
23010125	PURCHASE OF LIBRARY BOOKS & EQUIPMENT	176,300,000.00	-	238,561,500.00	135.3%	62,261,500.00
23010126	PURCHASE OF SPORTING / GAMING EQUIPMENT	3,067,000,000.00	173,624,032.34	549,227,122.34	17.9%	2,517,772,877.66
23010127	PURCHASE OF AGRICULTURAL EQUIPMENT	560,000,000.00	-	-	0.0%	560,000,000.00
23010128	PURCHASE OF SECURITY EQUIPMENT	2,116,000,000.00	60,000,000.00	117,597,540.00	5.6%	1,998,402,460,00
23010129	PURCHASE OF INDUSTRIAL EQUIPMENT	96,000,000.00	709,500.00	2,897,125.00	3.0%	93,102,875.00
23010130	PURCHASE OF RECREATIONAL FACILITIES	1,000,000.00	-	-	0.0%	1,000,000.00
23010131	PURCHASE OF AIR NAVIGATIONAL EQUIPMENT	2,000,000,000.00	747,529,461.27	1,071,336,402.53	53.6%	928,663,597.47
23010133	PURCHASES OF SURVEYING EQUIPMENT	22,000,000.00		-	0.0%	22,000,000.00
23010139	PURCHASE OF OTHER FIXED ASSETS	1,741,795,000.00	45,972,904.00	89,353,808.00	5.1%	1,652,441,192.00
2302	CONSTRUCTION / PROVISION	31,964,362,352.76	2,873,913,035.08	12,426,092,502.82	38.9%	19,538,269,849.94
230201	CONSTRUCTION / PROVISION OF FIXED ASSETS - GENERAL	31,964,362,352.76	2,873,913,035.08	12,426,092,502.82	38.9%	19,538,269,849.94
23020101	CONSTRUCTION / PROVISION OF OFFICE BUILDINGS	1,915,415,699.00	469,067,143.62	824,826,842.16	43.1%	1,090,588,856.84
23020102	CONSTRUCTION / PROVISION OF RESIDENTIAL BUILDINGS	1,172,376,653.76	-	-	0.0%	1,172,376,653.76
23020103	CONSTRUCTION / PROVISION OF ELECTRICITY	1,095,000,000.00	139,540,867.50	1,021,062,990.37	93.2%	73,937,009.63
23020104	CONSTRUCTION / PROVISION OF HOUSING	1,401,500,000.00	21,185,815.77	230,005,622.92	16.4%	1,171,494,377.08
23020105	CONSTRUCTION / PROVISION OF WATER FACILITIES	1,189,200,000.00	70,000,000.00	216,300,821.15	18.2%	972,899,178.85
23020106	CONSTRUCTION / PROVISION OF HOSPITALS / HEALTH CENTRES	875,000,000.00	-	-	0.0%	875,000,000.00
23020107	CONSTRUCTION / PROVISION OF PUBLIC SCHOOLS	554,000,000.00		-	0.0%	554,000,000.00
23020110	CONSTRUCTION / PROVISION OF FIRE FIGHTING STATIONS	50,000,000.00	14,743,840.00	14,743,840.00	29.5%	35,256,160.00
23020111	CONSTRUCTION / PROVISION OF LIBRARIES	4,500,000.00	-		0.0%	4,500,000.00
23020111	CONSTRUCTION / PROVISION OF AGRICULTURAL FACILITIES	57,000,000.00	-	-	0.0%	57,000,000.00
23020114	CONSTRUCTION / PROVISION OF ROADS	16,496,000,000.00	1,393,101,104.15	5,303,239,631.78	32.1%	11,192,760,368.22
23020117	CONSTRUCTION / PROVISION OF AIR-PORT / AERODROMES	3,570,000,000.00	573,411,513.69	3,332,803,695.68	93.4%	237,196,304.32
23020118	CONSTRUCTION / PROVISION OF INFRASTRUCTURE	1,404,800,000.00	95,179,965.00	374,330,027.73	26.6%	1,030,469,972.27
23020119	CONSTRUCTION / PROVISION OF RECREATIONAL FACILITIES	112,000,000.00	33,860,348.10	33,860,348.10	30.2%	78,139,651.90
23020122	CONSTRUCTION OF BOUNDARY PILLARS/ RIGHT OF WAYS	4,000,000.00	-	4,050,958.00	101.3%	- 50,958.00
23020123	CONSTRUCTION OF TRAFFIC /STREET LIGHTS	30,000,000.00	-		0.0%	30,000,000.00
23020124	CONSTRUCTION OF MARKETS/PARKS	100,570,000.00	43,074,937.25	712,098,849.88	708.1%	- 611,528,849,88
23020125	CONSTRUCTION OF POWER GENERATING PLANTS	20,000,000.00	- 10,071,207120	, 12,030,0 1 3.00	0.0%	20,000,000.00
23020127	CONSTRUCTION OF ICT INFRASTRUCTURES	1,233,000,000.00	-		0.0%	1,233,000,000.00

Code	Economic	2023 Original Budget	2023 Q2 Performance	2023 Performance Year to Date (Q1-Q2)	% Performance Year to Date against 2023 Original Budget	Balance (against Original Budget)
23020128	CONSTRUCTION/PROVISION OF FLYOVERS	680,000,000.00	20,747,500.00	358,768,875.05	52.8%	321,231,124.95
2303	REHA BILITATION / REPAIRS	8,639,660,000.00	1,432,529,105.03	3,342,412,003.53	38.7%	5,297,247,996.47
230301	REHABILITATION / REPAIRS OF FIXED ASSETS - GENERAL	8,639,660,000.00	1,432,529,105.03	3,342,412,003.53	38.7%	5,297,247,996.47
23030101	REHABILITATION / REPAIRS OF RESIDENTIAL BUILDING	43,500,000.00	-	-	0.0%	43,500,000.00
23030103	REHABILITATION / REPAIRS - HOUSING	201,800,000.00	-	28,308,319.00	14.0%	173,491,681.00
23030104	REHABILITATION / REPAIRS - WATER FACILITIES	73,000,000.00	9,000,000.00	331,297,228.30	453.8% -	258,297,228.30
23030105	REHABILITATION / REPAIRS - HOSPITAL / HEALTH CENTRES	2,170,750,000.00	50,000,000.00	50,000,000.00	2.3%	2,120,750,000.00
23030106	REHABILITATION / REPAIRS - PUBLIC SCHOOLS	17,000,000.00	-	-	0.0%	17,000,000.00
23030111	REHABILITATION / REPAIRS - SPORTING FACILITIES	41,000,000.00	14,998,641.15	64,095,643.45	156.3%	23,095,643.45
23030112	REHABILITATION / REPAIRS - AGRICICULTURAL FACILITIES	84,000,000.00	-	-	0.0%	84,000,000.00
23030113	REHABILITATION / REPAIRS - ROADS	4,010,000,000.00	784,982,623.13	1,427,624,088.92	35.6%	2,582,375,911.08
23030115	REHABILITATION / REPAIRS - WATER-WAY	12,000,000.00	-	1,728,037.50	14.4%	10,271,962.50
23030116	REHABILITATION / REPAIRS - AIR-PORT / AERODROMES	100,000,000.00	23,023,941.50	99,054,767.75	99.1%	945,232.25
23030118	REHABILITATION / REPAIRS - RECREATIONAL FACILITIES	4,500,000.00	-	-	0.0%	4,500,000.00
23030121	REHABILITATION / REPAIRS OF OFFICE BUILDINGS	315,110,000.00	93,646,709.74	332,461,523.94	105.5%	17,351,523.94
23030122	REHABILITATION/REPAIRS OF BOUNDARIES	10,500,000.00	-	8,310,000.00	79.1%	2,190,000.00
23030123	REHABILITATION/REPAIRS- TRAFFIC /STREET LIGHTS	1,350,000,000.00	456,377,189.51	999,032,394.67	74.0%	350,967,605.33
23030125	REHABILITATION/REPAIRS- POWER GENERATING PLANTS	6,500,000.00	500,000.00	500,000.00	7.7%	6,000,000.00
23030127	REHABILITATION/REPAIRS- ICT INFRASTRUCTURES	200,000,000.00	-	-	0.0%	200,000,000.00
2304	PRESERVATION OF THE ENVIRONMENT	377,000,000.00	146,120,525.00	235,295,525.00	62.4%	141,704,475.00
230401	PRESERVATION OF THE ENVIRONMENT - GENERAL	377,000,000.00	146,120,525.00	235,295,525.00	62.4%	141,704,475.00
23040101	TREE PLANTING	25,000,000.00	5,366,000.00	5,366,000.00	21.5%	19,634,000.00
23040102	EROSION & FLOOD CONTROL	2,000,000.00	-	-	0.0%	2,000,000.00
23040104	INDUSTRIAL POLLUTION PREVENTION & CONTROL	300,000,000.00	140,754,525.00	229,929,525.00	76.6%	70,070,475.00
23040105	WATER POLLUTION PREVENTION & CONTROL	50,000,000.00	-	-	0.0%	50,000,000.00
2305	OTHER CAPITAL PROJECTS	21,540,091,172.00	5,730,423,143.83	9,437,344,128.86	43.8%	12,102,747,043.14
230501	ACQUISITION OF NON TANGIBLE ASSETS	21,540,091,172.00	5,730,423,143.83	9,437,344,128.86	43.8%	12,102,747,043.14
23050101	RESEARCH AND DEVELOPMENT	21,286,806,172.00	5,722,898,143.83	9,422,336,128.86	44.3%	11,864,470,043.14
23050102	COMPUTER SOFTWARE ACQUISITION	53,935,000.00	7,525,000.00	7,525,000.00	14.0%	46,410,000.00
23050103	MONITORING AND EVALUATION	162,500,000.00	-	-	0.0%	162,500,000.00
23050104	ANNIVER SARIES/CELEBRATIONS	26,350,000.00	-	7,483,000.00	28.4%	18,867,000.00
23050107	MARGIN FOR INCREASES IN COSTS	10,500,000.00	-	-	0.0%	10,500,000.00

3.F Expenditure by Function

Table 10: Total Expenditure by Function

Ebonyi State Government Budget Performance Report 2023 Q2 - Total Expenditure by Functional Classification

Code	Function	2023 Original Budget	2023 Q2 Performance	2023 Performance Year to Date (Q1-Q2)	% Performance Year to Date against 2023 Original Budget	Balance (against Original Budget)
	Total Expenditure	139,398,280,640.00	26,767,626,445.72	59,900,005,196.74		79,498,275,443.26
701	GENERAL PUBLIC SERVICES	47,610,500,172.00	15,616,510,676.75	29,656,597,770.87	62.3%	17,953,902,401.13
7011	EXECUTIVE AND LEGISLATIVE ORGANS, FINANCIAL AND FISCAL AFFAIRS, EXTERNAL AFFAI	23,796,351,172.00	7,391,328,471.50	11,907,925,614.14	50.0%	11,888,425,557.86
70111	EXECUTIVE AND LEGISLATIVE ORGANS	12,288,350,000.00	2,407,485,024.56	4,769,028,029.18		7,519,321,970.82
70112	FINANCIAL AND FISCAL AFFAIRS	11,508,001,172.00	4,983,843,446.94	7,138,897,584.96	62.0%	4,369,103,587.04
7012	FOREIGN ECONOMIC A ID	1,000,000,000.00	1	•	0.0%	1,000,000,000.00
70121	ECONOMIC AID TO DEVELOPING COUNTRIES AND COUNTRIES IN TRANSITION	1,000,000,000.00	ı	•	0.0%	1,000,000,000.00
7013	GENERAL SERVICES	12,077,459,000.00	5,707,818,079.34	12,282,743,314.92	101.7%	205,284,314.92
70131	GENERAL PERSONNEL SERVICES	175,809,000.00	25,177,948.41	53,580,085.88		122,228,914.12
70132	OVERALL PLANNING AND STATISTICAL SERVICES	101,000,000.00	900,000.00	1,500,000.00	1.5%	99,500,000.00
70133	OTHER GENERAL SERVICES	11,800,650,000.00	5,681,740,130.93	12,227,663,229.04	103.6%	427,013,229.04
7016	GENERAL PUBLIC SERVICES N.E.C.	139,650,000.00	29,835,314.63	51,650,629.28	37.0%	87,999,370.72
70161	GENERAL PUBLIC SERVICES N.E.C.	139,650,000.00	29,835,314.63	51,650,629.28	37.0%	87,999,370.72
7017	PUBLIC DEBT TRANSACTIONS	10,597,040,000.00	2,487,528,811.28	5,414,278,212.53	51.1%	5,182,761,787.47
70171	PUBLIC DEBT TRANSACTIONS	10,597,040,000.00	2,487,528,811.28	5,414,278,212.53	51.1%	5,182,761,787.47
703	PUBLIC ORDER AND SA FETY	7,592,220,000.00	1,128,587,102.42	2,428,242,048.83	32.0%	5,163,977,951.17
7033	LAW COURTS	3,061,520,000.00	599,068,172.06	1,127,298,564.28	36.8%	1,934,221,435.72
70331	LAW COURTS	3,061,520,000.00	599,068,172.06	1,127,298,564.28	36.8%	1,934,221,435.72
7036	PUBLIC ORDER AND SAFETY N.E.C.	4,530,700,000.00	529,518,930.36	1,300,943,484.55	28.7%	3,229,756,515.45
70361	PUBLIC ORDER AND SAFETY N.E.C.	4,530,700,000.00	529,518,930.36	1,300,943,484.55	28.7%	3,229,756,515.45
704	ECONOMIC A FFA IRS	39,146,520,000.00	4,520,593,619.91	15,211,137,224.32	38.9%	23,935,382,775.68
7041	GENERAL ECONOMIC, COMMERCIAL, AND LABOUR AFFAIRS	4,716,630,000.00	67,968,947.82	762,146,150.32	16.2%	3,954,483,849.68
70411	GENERAL ECONOMIC AND COMMERCIALAFFAIRS	2,438,000,000.00	61,793,802.26	751,226,448.52	30.8%	1,686,773,551.48
70412	GENERAL LABOUR AFFAIRS	2,278,630,000.00	6,175,145.56	10,919,701.80	0.5%	2,267,710,298.20
7042	AGRICULTURE, FORESTRY, FISHING, AND HUNTING	3,926,470,000.00	188,983,657.75	280,953,919.57	7.2%	3,645,516,080.43
70421	AGRICULTURE	3,926,470,000.00	188,983,657.75	280,953,919.57	7.2%	3,645,516,080.43
7043	FUEL AND ENERGY	2,643,300,000.00	633,202,355.38	2,077,025,790.99	78.6%	566,274,209.01
70431	COAL AND OTHER SOLID MINERAL FUEL	44,400,000.00	1,250,000.00	1,250,000.00	2.8%	43,150,000.00
70435	ELECTRICITY	2,598,900,000.00	631,952,355.38	2,075,775,790.99	79.9%	523,124,209.01
7044	MINING, MANUFACTURING, AND CONSTRUCTION	25,137,100,000.00	3,500,049,159.73	11,529,645,384.29	45.9%	13,607,454,615.71
70441	MINING OF MINERAL RESOURCES OTHER THAN MINERAL FUELS	20,700,000.00	5,246,125.59	10,492,251.18	50.7%	10,207,748.82
70442	MANUFACTURING	10,000,000.00	-	-	0.0%	10,000,000.00
70443	CONSTRUCTION	25,106,400,000.00	3,494,803,034.14	11,519,153,133.11	45.9%	13,587,246,866.89
7045	TRANSPORT	2,599,870,000.00	127,409,887.72	350,153,775.57	13.5%	2,249,716,224.43
70451	ROAD TRANSPORT	2,599,870,000.00	127,409,887.72	350,153,775.57	13.5%	2,249,716,224.43
7047	OTHER INDUSTRIES	105,750,000.00	400,000.00	205,029,886.88	193.9%	99,279,886.88
70471	DISTRIBUTIVE TRADE, STORAGE AND WAREHOUSING	105,750,000.00	400,000.00	205,029,886.88	193.9%	99,279,886.88

Code	Function	2023 Original Budget	2023 Q2 Performance	2023 Performance Year to Date (Q1-Q2)	% Performance Year to Date against 2023 Original Budget	Balance (against Original Budget)
7049	ECONOMIC AFFAIRS N.E.C	17,400,000.00	2,579,611.51	6,182,316.70	35.5%	11,217,683.30
70491	ECONOMIC AFFAIRS N.E.C.	17,400,000.00	2,579,611.51	6,182,316.70	35.5%	11,217,683.30
705	ENVIRONMENTAL PROTECTION	410,000,000.00	166,437,629.67	278,709,760.10	68.0%	131,290,239.90
7056	ENVIRONMENTAL PROTECTION N.E.C.	410,000,000.00	166,437,629.67	278,709,760.10	68.0%	131,290,239.90
70561	ENVIRONMENTAL PROTECTION N.E.C.	410,000,000,00	166,437,629.67	278,709,760.10	68.0%	131,290,239.90
706	HOUSING A ND COMMUNITY A MMENITIES	4,672,160,000.00	336,182,406.65	1,236,372,745.32	26.5%	3,435,787,254.68
7061	HOUSING DEVELOPMENT	2,228,760,000.00	223,807,941.75	620,722,294.66	27.9%	1,608,037,705.34
70611	HOUSING DEVELOPMENT	2,228,760,000.00	223,807,941.75	620,722,294.66	27.9%	1,608,037,705.34
7062	COMMUNITY DEVELOPMENT	1,029,200,000.00	-	400,000.00	0.0%	1,028,800,000.00
70621	COMMUNITY DEVELOPMENT	1,029,200,000.00	-	400,000.00	0.0%	1,028,800,000.00
7063	WATER SUPPLY	1,357,800,000.00	99,687,633.93	589,037,936.39	43.4%	768,762,063.61
70631	WATER SUPPLY	1,357,800,000,00	99,687,633.93	589,037,936.39	43.4%	768,762,063,61
7066	HOUSING AND COMMUNITY AMENITIES N.E.C.	56,400,000.00	12,686,830.97	26,212,514.27	46.5%	30,187,485.73
70661	HOUSING AND COMMUNITY AMENITIES N.E.C.	56,400,000.00	12,686,830.97	26,212,514.27	46.5%	30,187,485.73
707	HEALTH	7,963,400,000.00	644,308,743.96	1,234,814,669.53	15.5%	6,728,585,330,47
7072	OUTPATIENT SERVICES	500,000,000.00	302,024,365.12	494,305,053.66	98.9%	5,694,946.34
70721	GENERAL MEDICAL SERVICES	500,000,000.00	302,024,365.12	494,305,053.66	98.9%	5,694,946.34
7073	HOSPITAL SERVICES	3,412,000,000.00	242,693,720.93	541,203,183.93	15.9%	2,870,796,816.07
70731	GENERAL HOSPITAL SERVICES	3,412,000,000.00	242,693,720.93	541,203,183.93	15.9%	2,870,796,816.07
7074	PUBLIC HEALTH SERVICES	781,400,000.00	1,251,072.60	2,722,561.80	0.3%	778,677,438.20
70741	PUBLIC HEALTH SERVICES	781,400,000.00	1,251,072.60	2,722,561.80	0.3%	778,677,438.20
7076	HEALTH NEC	3,270,000,000.00	98,339,585.31	196,583,870.14	6.0%	3,073,416,129.86
70761	HEALTH N.E.C.	3,270,000,000.00	98,339,585.31	196,583,870.14	6.0%	3,073,416,129.86
708	RECREATION, CULTURE AND RELIGION	6,685,420,000,00	571,385,676.05	1,493,627,459.81	22.3%	5.191,792,540,19
7081	RECREATIONAL AND SPORTING SERVICES	4,269,700,000.00	201,379,942.61	605,248,065.91	14.2%	3,664,451,934.09
70811	RECREATIONAL AND SPORTING SERVICES	4,269,700,000.00	201,379,942.61	605,248,065.91	14.2%	3,664,451,934.09
7082	CULTURAL SERVICES	184,500,000.00	24,126,713.87	50,022,389.37	27.1%	134,477,610.63
70821	CULTURAL SERVICES	184,500,000.00	24,126,713.87	50,022,389.37	27.1%	134,477,610.63
7083	BROADCASTING AND PUBLISHING SERVICES	1,511,220,000.00	170,019,019.57	486,637,004.53	32.2%	1,024,582,995.47
70831	BROADCASTING AND PUBLISHING SERVICES	1,511,220,000.00	170,019,019.57	486,637,004.53	32.2%	1,024,582,995.47
7084	RELIGIOUS AND OTHER COMMUNITY SERVICES	720,000,000.00	175,860,000.00	351,720,000.00	48.9%	368,280,000.00
70841	RELIGIOUS AND OTHER COMMUNITY SERVICES	720,000,000.00	175,860,000.00	351,720,000.00	48.9%	368,280,000.00
709	EDUCATION	20,048,320,468.00	3,244,464,038.91	7,296,542,695.96	36.4%	12,751,777,772.04
7091	PRE-PRIMARY AND PRIMARY EDUCATION	4,584,760,000.00	872,661,465.41	2,851,585,157.93	62.2%	1,733,174,842.07
70912	PRIMARY EDUCATION	4,584,760,000.00	872,661,465.41	2,851,585,157.93	62.2%	1,733,174,842.07
7092	SECONDARY EDUCATION	3,092,940,000.00	794,341,790.97	1,609,704,552.88	52.0%	1,483,235,447.12
70921	LOWER SECONDARY EDUCATION	122,940,000.00	39,972,904.00	80,953,808.00	65.8%	41,986,192.00
70922	UPPER-SECONDARY EDUCATION	2,970,000,000,00	754,368,886.97	1,528,750,744.88	51.5%	1,441,249,255,12
7094	TERTIARY EDUCATION	9,765,460,468.00	1,347,543,453.44	2,577,920,199.04	26.4%	7,187,540,268.96
70941	FIRST STAGE OF TERTIARY EDUCATION	1,434,000,000.00	176,092,340.97	352,385,263.14	24.6%	1,081,614,736.86
70942	SECOND STAGE OF TERTIARY EDUCATION	8,331,460,468.00	1,171,451,112.47	2,225,534,935.90	26.7%	6,105,925,532.10
7095	EDUCATION NOT DEFINABLE BY LEVEL	223,000,000.00	751,850.45	1,410,978.55	0.6%	221,589,021.45
70951	EDUCATION NOT DEFINABLE BY LEVEL	223,000,000.00	751,850.45	1,410,978.55	0.6%	221,589,021,45
70951	SUBSIDIARY SERVICES TO EDUCATION	82,260,000.00	7,597,225.53	15,194,451.06	18.5%	67,065,548.94
70961	SUBSIDIARY SERVICES TO EDUCATION	82,260,000.00	7,597,225.53	15,194,451.06	18.5%	67,065,548.94
70901	R & D EDUCATION	10,800,000.00	5,650,000.00	5,650,000.00	52.3%	5,150,000.00
70971	R & D EDUCATION	10,800,000.00	5,650,000.00	5,650,000.00	52.3%	5,150,000.00
7098	EDUCATION N.E.C.	2,289,100,000.00	215,918,253.11	235,077,356.50	10.3%	2,054,022,643.50
70981	EDUCATION N.E.C	2,289,100,000.00	215,918,253.11	235,077,356.50	10.3%	2,054,022,643.50
, 0,01	EDOCATION NIEW	2,207,100,000.00	213,710,233.11	23,077,330.30	10.576	2,054,022,045.50

Code	Function	2023 Original Budget	2023 Q2 Performance	2023 Performance Year to Date (Q1-Q2)	% Performance Year to Date against 2023 Original Budget	Balance (against Original Budget)
710	SOCIAL PROTECTION	5,269,740,000.00	539,156,551.40	1,063,960,822.00	20.2%	4,205,779,178.00
7102	OLD AGE	5,043,000,000.00	510,745,136.60	1,003,771,603.00	19.9%	4,039,228,397.00
71021	OLD AGE	5,043,000,000.00	510,745,136.60	1,003,771,603.00	19.9%	4,039,228,397.00
7104	FAMILY AND CHILDREN	157,800,000.00	23,853,981.20	49,025,025.80	31.1%	108,774,974.20
71041	FAMILY AND CHILDREN	157,800,000.00	23,853,981.20	49,025,025.80	31.1%	108,774,974.20
7109	SOCIAL PROTECTION N.E.C.	68,940,000.00	4,557,433.60	11,164,193.20	16.2%	<i>57,775,</i> 806.80
71091	SOCIAL PROTECTION N.E.C.	68,940,000.00	4,557,433.60	11,164,193.20	16.2%	57,775,806.80

Table 11: Personnel Expenditure by Function

Ebonyi State Government Budget Performance Report 2023 Q2 - Personnel Expenditure by Functional Classification

Code	Function	2023 Original Budget	2023 Q2 Performance	2023 Performance Year to Date (Q1-Q2)	% Performance Year to Date against 2023 Original Budget	Balance (against Original Budget)
	Total Personnel Expenditure	27,101,968,769.00	5,049,984,920.88	8,731,053,195.26	32.2%	18,370,915,573.74
701	GENERA L PUBLIC SERVICES	8,769,028,301.00	1,763,203,775.46	2,457,902,397.39	28.0%	6,311,125,903.61
7011	EXECUTIVE AND LEGISLATIVE ORGANS, FINANCIAL AND FISCAL AFFAIRS, EXTERNAL AFFAI	7,500,684,301.00	615,644,321.71	1,210,241,538.91	16.1%	6,290,442,762.09
70111	EXECUTIVE AND LEGISLATIVE ORGANS	1,954,584,301.00	529,226,921.08	1,019,210,498.32	52.1%	935,373,802.68
70112	FINANCIAL AND FISCAL AFFAIRS	5,546,100,000.00	86,417,400.63	191,031,040.59	3.4%	5,355,068,959.41
7013	GENERAL SERVICES	1,174,144,000.00	1,125,991,639.12	1,204,525,229.20	102.6%	30,381,229.20
70131	GENERAL PERSONNEL SERVICES	146,144,000.00	23,777,948.41	51,580,085.88	35.3%	94,563,914.12
70133	OTHER GENERAL SERVICES	1,028,000,000.00	1,102,213,690.71	1,152,945,143.32	112.2%	124,945,143.32
7016	GENERAL PUBLIC SERVICES N.E.C.	94,200,000.00	21,567,814.63	43,135,629.28	45.8%	51,064,370.72
70161	GENERAL PUBLIC SERVICES N.E.C.	94,200,000.00	21,567,814.63	43,135,629.28	45.8%	51,064,370.72
703	PUBLIC ORDER AND SAFETY	782,900,000.00	205,999,729.46	390,793,249.52	49.9%	392,106,750.48
7033	LAW COURTS	762,200,000.00	201,987,349.10	382,730,741.30	50.2%	379,469,258.70
70331	LAW COURTS	762,200,000.00	201,987,349.10	382,730,741.30	50.2%	379,469,258.70
7036	PUBLIC ORDER AND SAFETY N.E.C.	20,700,000.00	4,012,380.36	8,062,508.22	38.9%	12,637,491.78
70361	PUBLIC ORDER AND SAFETY N.E.C.	20,700,000.00	4,012,380.36	8,062,508.22	38.9%	12,637,491.78
704	ECONOMIC A FFA IRS	761,220,000.00	161,664,478.04	328,804,604.94	43.2%	432,415,395.06
7041	GENERAL ECONOMIC, COMMERCIAL, AND LABOUR AFFAIRS	132,500,000.00	21,644,010.57	45,522,300.44	34.4%	86,977,699.56
70411	GENERAL ECONOMIC AND COMMERCIALAFFAIRS	110,700,000.00	18,068,865.01	37,402,598.64	33.8%	73,297,401.36
70412	GENERAL LABOUR AFFAIRS	21,800,000.00	3,575,145.56	8,119,701.80	37.2%	13,680,298.20
7042	AGRICULTURE, FORESTRY, FISHING, AND HUNTING	382,820,000.00	87,933,657.75	179,303,919.57	46.8%	203,516,080.43
70421	AGRICULTURE	382,820,000.00	87,933,657.75	179,303,919.57	46.8%	203,516,080.43
7043	FUEL AND ENERGY	95,500,000.00	20,490,458.37	40,136,565.95	42.0%	55,363,434.05
70435	ELECTRICITY	95,500,000.00	20,490,458.37	40,136,565.95	42.0%	55,363,434.05
7044	MINING, MANUFACTURING, AND CONSTRUCTION	38,700,000.00	9,141,705.82	18,583,736.20	48.0%	20,116,263.80
70441	MINING OF MINERAL RESOURCES OTHER THAN MINERAL FUELS	20,700,000.00	5,246,125.59	10,492,251.18	50.7%	10,207,748.82
70443	CONSTRUCTION	18,000,000.00	3,895,580.23	8,091,485.02	45.0%	9,908,514.98
7045	TRANSPORT	94,300,000.00	19,875,034.02	39,075,766.08	41.4%	55,224,233.92
70451	ROAD TRANSPORT	94,300,000.00	19,875,034.02	39,075,766.08	41.4%	55,224,233.92
7049	ECONOMIC A FFA IRS N.E.C	17,400,000.00	2,579,611.51	6,182,316.70	35.5%	11,217,683.30
70491	ECONOMIC AFFAIRS N.E.C.	17,400,000.00	2,579,611.51	6,182,316.70	35.5%	11,217,683.30
705	ENVIRONMENTAL PROTECTION	78,000,000.00	19,717,104.67	40,886,197.60	52.4%	37,113,802.40
7056	ENVIRONMENTAL PROTECTION N.E.C.	78,000,000.00	19,717,104.67	40,886,197.60	52.4%	37,113,802.40
70561	ENVIRONMENTAL PROTECTION N.E.C.	78,000,000.00	19,717,104.67	40,886,197.60	52.4%	37,113,802.40
706	HOUSING A ND COMMUNITY A MMENITIES	232,900,000.00	47,032,214.65	95,776,225.67	41.1%	137,123,774.33
7061	HOUSING DEVELOPMENT	82,100,000.00	14,657,749.75	29,123,824.46	35.5%	52,976,175.54
70611	HOUSING DEVELOPMENT	82,100,000.00	14,657,749.75	29,123,824.46	35.5%	52,976,175.54
7063	WATER SUPPLY	94,400,000.00	19,687,633.93	40,439,886.94		53,960,113.06
70631	WATER SUPPLY	94,400,000.00	19,687,633.93	40,439,886.94	42.8%	53,960,113.06

Code	Function	2023 Original Budget	2023 Q2 Performance	2023 Performance Year to Date (Q1-Q2)	% Performance Year to Date against 2023 Original Budget	Balance (against Original Budget)
7066	HOUSING AND COMMUNITY AMENITIES N.E.C.	56,400,000.00	12,686,830.97	26,212,514.27	46.5%	30,187,485.73
70661	HOUSING AND COMMUNITY AMENITIES N.E.C.	56,400,000.00	12,686,830.97	26,212,514.27	46.5%	30,187,485.73
707	HEALTH	797,200,000.00	194,480,878.84	385,782,504.73	48.4%	411,417,495.27
7073	HOSPITAL SERVICES	590,000,000.00	146,190,220.93	286,929,048.93	48.6%	303,070,951.07
70731	GENERAL HOSPITAL SERVICES	590,000,000.00	146,190,220.93	286,929,048.93	48.6%	303,070,951.07
7074	PUBLIC HEALTH SERVICES	11,200,000.00	1,251,072.60	2,722,561.80	24.3%	8,477,438.20
70741	PUBLIC HEALTH SERVICES	11,200,000.00	1,251,072.60	2,722,561.80	24.3%	8,477,438.20
7076	HEALTH N.E.C.	196,000,000.00	47,039,585.31	96,130,894.00	49.0%	99,869,106.00
70761	HEALTH N.E.C.	196,000,000.00	47,039,585.31	96,130,894.00	49.0%	99,869,106.00
708	RECREATION, CULTURE AND RELIGION	441,900,000.00	91,242,773.56	186,144,601.47	42.1%	255,755,398.53
7081	RECREATIONAL AND SPORTING SERVICES	51,500,000.00	11,597,269.12	23,620,300.12	45.9%	27,879,699.88
70811	RECREATIONAL AND SPORTING SERVICES	51,500,000.00	11,597,269.12	23,620,300.12	45.9%	27,879,699.88
7082	CULTURAL SERVICES	119,500,000.00	23,576,713.87	48,822,389.37	40.9%	70,677,610.63
70821	CULTURAL SERVICES	119,500,000.00	23,576,713.87	48,822,389.37	40.9%	70,677,610.63
7083	BROADCASTING AND PUBLISHING SERVICES	270,900,000.00	56,068,790.57	113,701,911.98	42.0%	157,198,088.02
70831	BROADCASTING AND PUBLISHING SERVICES	270,900,000.00	56,068,790.57	113,701,911.98	42.0%	157,198,088.02
709	EDUCATION	10,066,420,468.00	2,029,287,414.80	3,786,102,591.94	37.6%	6,280,317,876.06
7091	PRE-PRIMARY AND PRIMARY EDUCATION	210,000,000.00	42,788,811.77	88,672,687.42	42.2%	121,327,312.58
70912	PRIMARY EDUCATION	210,000,000.00	42,788,811.77	88,672,687.42	42.2%	121,327,312.58
7092	SECONDARY EDUCATION	2,770,000,000.00	754,368,886.97	1,528,750,744.88	55.2%	1,241,249,255.12
70922	UPPER-SECONDARY EDUCATION	2,770,000,000.00	754,368,886.97	1,528,750,744.88	55.2%	1,241,249,255.12
7094	TERTIARY EDUCATION	6,983,660,468.00	1,209,187,386.97	2,120,569,373.53	30.4%	4,863,091,094.47
70941	FIRST STAGE OF TERTIARY EDUCATION	808,000,000.00	176,092,340.97	352,385,263.14	43.6%	455,614,736.86
70942	SECOND STAGE OF TERTIARY EDUCATION	6,175,660,468.00	1,033,095,046.00	1,768,184,110.39	28.6%	4,407,476,357.61
7095	EDUCATION NOT DEFINABLE BY LEVEL	2,200,000.00	701,850.45	1,310,978.55	59.6%	889,021.45
70951	EDUCATION NOT DEFINABLE BY LEVEL	2,200,000.00	701,850.45	1,310,978.55	59.6%	889,021.45
7096	SUBSIDIARY SERVICES TO EDUCATION	31,460,000.00	7,597,225.53	15,194,451.06	48.3%	16,265,548.94
70961	SUBSIDIARY SERVICES TO EDUCATION	31,460,000.00	7,597,225.53	15,194,451.06	48.3%	16,265,548.94
7098	EDUCATION N.E.C.	69,100,000.00	14,643,253.11	31,604,356.50	45.7%	37,495,643.50
70981	EDUCATION N.E.C	69,100,000.00	14,643,253.11	31,604,356.50	45.7%	37,495,643.50
710	SOCIAL PROTECTION	5,172,400,000.00	537,356,551.40	1,058,860,822.00	20.5%	4,113,539,178.00
7102	OLD AGE	5,043,000,000.00	510,745,136.60	1,003,771,603.00	19.9%	4,039,228,397.00
71021	OLD AGE	5,043,000,000.00	510,745,136.60	1,003,771,603.00	19.9%	4,039,228,397.00
7104	FAMILY AND CHILDREN	104,400,000.00	22,953,981.20	47,525,025.80	45.5%	56,874,974.20
71041	FAMILY AND CHILDREN	104,400,000.00	22,953,981.20	47,525,025.80	45.5%	56,874,974.20
7109	SOCIAL PROTECTION N.E.C.	25,000,000.00	3,657,433.60	7,564,193.20	30.3%	17,435,806.80
71091	SOCIAL PROTECTION N.E.C.	25,000,000.00	3,657,433.60	7,564,193.20	30.3%	17,435,806.80

Table 12: Overhead Expenditure by Function

Ebonyi State Government Budget Performance Report 2023 Q2 - Overhead Expenditure by Functional Classification

Code	Function	2023 Original Budget	2023 Q2 Performance	2023 Performance Year to Date (Q1-Q2)	% Performance Year to Date against 2023 Original Budget	Balance (against Original Budget)
	<u>Total Overhead Expenditure</u>	20,322,550,000.00	6,699,355,259.81	12,967,919,330.88		7,354,630,669.12
701	GENERAL PUBLIC SERVICES	14,926,010,000.00	5,713,096,024.32	10,580,292,396.64	70.9%	4,345,717,603.36
7011	EXECUTIVE AND LEGISLATIVE ORGANS, FINANCIAL AND FISCAL AFFAIRS, EXTERNAL AFFAI	7,277,860,000.00	1,853,629,432.48	3,672,632,202.08	50.5%	3,605,227,797.92
70111	EXECUTIVE AND LEGISLATIVE ORGANS	7,115,800,000.00	1,838,258,103.48	3,607,107,123.08	50.7%	3,508,692,876.92
70112	FINANCIAL AND FISCAL AFFAIRS	162,060,000.00	15,371,329.00	65,525,079.00	40.4%	96,534,921.00
7013	GENERAL SERVICES	7,644,450,000.00	3,858,724,091.84	6,906,670,194.56	90.3%	737,779,805.44
70131	GENERAL PERSONNEL SERVICES	8,650,000.00	1,400,000.00	2,000,000.00	23.1%	6,650,000.00
70132	OVERALL PLANNING AND STATISTICAL SERVICES	4,000,000.00	900,000.00	1,500,000.00	37.5%	2,500,000.00
70133	OTHER GENERAL SERVICES	7,631,800,000.00	3,856,424,091.84	6,903,170,194.56	90.5%	728,629,805.44
7016	GENERAL PUBLIC SERVICES N.E.C.	3,700,000.00	742,500.00	990,000.00	26.8%	2,710,000.00
70161	GENERAL PUBLIC SERVICES N.E.C.	3,700,000.00	742,500.00	990,000.00	26.8%	2,710,000.00
703	PUBLIC ORDER AND SAFETY	2,749,320,000.00	542,837,940.02	1,371,526,540.04	49.9%	1,377,793,459.96
7033	LAW COURTS	739,320,000.00	77,331,390.02	248,031,390.04	33.5%	491,288,609.96
70331	LAW COURTS	739,320,000.00	77,331,390.02	248,031,390.04	33.5%	491,288,609.96
7036	PUBLIC ORDER AND SAFETY N.E.C.	2,010,000,000.00	465,506,550.00	1,123,495,150.00	55.9%	886,504,850.00
70361	PUBLIC ORDER AND SAFETY N.E.C.	2,010,000,000.00	465,506,550.00	1,123,495,150.00	55.9%	886,504,850.00
704	ECONOMIC A FFA IRS	59,550,000.00	5,350,000.00	7,825,000.00	13.1%	51,725,000.00
7041	GENERAL ECONOMIC, COMMERCIAL, AND LABOUR AFFAIRS	25,130,000.00	1,250,000.00	2,525,000.00	10.0%	22,605,000.00
70411	GENERAL ECONOMIC AND COMMERCIALAFFAIRS	17,300,000.00	650,000.00	1,725,000.00	10.0%	15,575,000.00
70412	GENERAL LABOUR AFFAIRS	7,830,000.00	600,000.00	800,000.00	10.2%	7,030,000.00
7042	AGRICULTURE, FORESTRY, FISHING, AND HUNTING	15,650,000.00	1,050,000.00	1,650,000.00	10.5%	14,000,000.00
70421	AGRICULTURE	15,650,000.00	1,050,000.00	1,650,000.00	10.5%	14,000,000.00
7043	FUEL AND ENERGY	6,800,000.00	2,050,000.00	2,050,000.00	30.1%	4,750,000.00
70431	COAL AND OTHER SOLID MINERAL FUEL	3,400,000.00	1,250,000.00	1,250,000.00	36.8%	2,150,000.00
70435	ELECTRICITY	3,400,000.00	800,000.00	800,000.00	23.5%	2,600,000.00
7044	MINING, MANUFACTURING, AND CONSTRUCTION	3,400,000.00	-	-	0.0%	3,400,000.00
70443	CONSTRUCTION	3,400,000.00	-	-	0.0%	3,400,000.00
7045	TRANSPORT	5,570,000.00	600,000.00	1,000,000.00	18.0%	4,570,000.00
70451	ROAD TRANSPORT	5,570,000.00	600,000.00	1,000,000.00	18.0%	4,570,000.00
7047	OTHER INDUSTRIES	3,000,000.00	400,000.00	600,000.00	20.0%	2,400,000.00
70471	DISTRIBUTIVE TRADE, STORAGE AND WAREHOUSING	3,000,000.00	400,000.00	600,000.00	20.0%	2,400,000.00
705	ENVIRONMENTAL PROTECTION	4,000,000.00	600,000.00	800,000.00		3,200,000.00
7056	ENVIRONMENTAL PROTECTION N.E.C.	4,000,000.00	600,000.00	800,000.00		3,200,000.00
70561	ENVIRONMENTAL PROTECTION N.E.C.	4,000,000.00	600,000.00	800,000.00	20.0%	3,200,000.00
706	HOUSING AND COMMUNITY AMMENITIES	22,060,000.00	3,350,000.00	5,100,000.00	23.1%	16,960,000.00
7061	HOUSING DEVELOPMENT	14,660,000.00	2,350,000.00	3,700,000.00		10,960,000.00
70611	HOUSING DEVELOPMENT	14,660,000.00		3,700,000.00		10,960,000.00

Code	Function	2023 Original Budget	2023 Q2 Performance	2023 Performance Year to Date (Q1-Q2)	% Performance Year to Date against 2023 Original Budget	Balance (against Original Budget)
7062	COMMUNITY DEVELOPMENT	4,000,000.00	ı	400,000.00	10.0%	3,600,000.00
70621	COMMUNITY DEVELOPMENT	4,000,000.00	i	400,000.00	10.0%	3,600,000.00
7063	WATER SUPPLY	3,400,000.00	1,000,000.00	1,000,000.00	29.4%	2,400,000.00
70631	WATER SUPPLY	3,400,000.00	1,000,000.00	1,000,000.00	29.4%	2,400,000.00
707	HEALTH	84,800,000.00	1,120,000.00	50,257,976.14	59.3%	34,542,023.86
7073	HOSPITAL SERVICES	12,000,000.00	120,000.00	180,000.00		11,820,000.00
70731	GENERAL HOSPITAL SERVICES	12,000,000.00	120,000.00	180,000.00	1.5%	11,820,000.00
7076	HEALTH N.E.C.	72,800,000.00	1,000,000.00	50,077,976.14	68.8%	22,722,023.86
70761	HEALTH N.E.C.	72,800,000.00	1,000,000.00	50,077,976.14	68.8%	22,722,023.86
708	RECREATION, CULTURE AND RELIGION	1,744,770,000.00	291,520,229.00	727,055,092.55	41.7%	1,017,714,907.45
7081	RECREATIONAL AND SPORTING SERVICES	5,200,000.00	1,160,000.00	1,200,000.00	23.1%	4,000,000.00
70811	RECREATIONAL AND SPORTING SERVICES	5,200,000.00	1,160,000.00	1,200,000.00	23.1%	4,000,000.00
7082	CULTURAL SERVICES	7,000,000.00	550,000.00	1,200,000.00	17.1%	5,800,000.00
70821	CULTURAL SERVICES	7,000,000.00	550,000.00	1,200,000.00	17.1%	5,800,000.00
7083	BROADCASTING AND PUBLISHING SERVICES	1,032,570,000.00	113,950,229.00	372,935,092.55	36.1%	659,634,907.45
70831	BROADCASTING AND PUBLISHING SERVICES	1,032,570,000.00	113,950,229.00	372,935,092.55		659,634,907.45
7084	RELIGIOUS AND OTHER COMMUNITY SERVICES	700,000,000.00	175,860,000.00	351,720,000.00	50.2%	348,280,000.00
70841	RELIGIOUS AND OTHER COMMUNITY SERVICES	700,000,000.00	175,860,000.00	351,720,000.00	50.2%	348,280,000.00
709	EDUCATION	723,200,000.00	139,681,066.47	222,362,325.51	30.7%	500,837,674.49
7092	SECONDARY EDUCATION	20,000,000.00	i	ı	0.0%	20,000,000.00
70921	LOWER SECONDARY EDUCATION	20,000,000.00	-	-	0.0%	20,000,000.00
7094	TERTIARY EDUCATION	670,800,000.00	138,356,066.47	218,789,325.51	32.6%	452,010,674.49
70941	FIRST STAGE OF TERTIARY EDUCATION	15,000,000.00	i	1	0.0%	15,000,000.00
70942	SECOND STAGE OF TERTIARY EDUCATION	655,800,000.00	138,356,066.47	218,789,325.51	33.4%	437,010,674.49
7095	EDUCATION NOT DEFINABLE BY LEVEL	10,800,000.00	50,000.00	100,000.00	0.9%	10,700,000.00
70951	EDUCATION NOT DEFINABLE BY LEVEL	10,800,000.00	50,000.00	100,000.00	0.9%	10,700,000.00
7096	SUBSIDIARY SERVICES TO EDUCATION	800,000.00	i	ı	0.0%	800,000.00
70961	SUBSIDIARY SERVICES TO EDUCATION	00.000,008	-	-	0.0%	800,000.00
7097	R & D EDUCATION	800,000.00	ı	ı	0.0%	800,000.00
70971	R & D EDUCATION	00.000,008	i	-	0.0%	800,000.00
7098	EDUCATION N.E.C.	20,000,000.00	1,275,000.00	3,473,000.00	17.4%	16,527,000.00
70981	EDUCATION N.E.C	20,000,000.00	1,275,000.00	3,473,000.00	17.4%	16,527,000.00
710	SOCIAL PROTECTION	8,840,000.00	1,800,000.00	2,700,000.00	30.5%	6,140,000.00
7104	FAMILY AND CHILDREN	4,900,000.00	900,000.00	1,500,000.00	30.6%	3,400,000.00
71041	FAMILY AND CHILDREN	4,900,000.00	900,000.00	1,500,000.00	30.6%	3,400,000.00
7109	SOCIAL PROTECTION N.E.C.	3,940,000.00	900,000.00	1,200,000.00	30.5%	2,740,000.00
71091	SOCIAL PROTECTION N.E.C.	3,940,000.00	900,000.00	1,200,000.00	30.5%	2,740,000.00

Table 13: Capital Expenditure by Function

Ebonyi State Government Budget Performance Report 2023 Q2 - Capital Expenditure by Functional Classification

Code	Function	2023 Original Budget	2023 Q2 Performance	2023 Performance Year to Date (Q1-Q2)	% Performance Year to Date against 2023 Original Budget	Balance (against Original Budget)
	Total Capital Expenditure	80,860,921,871.00	12,297,631,926.63	32,367,474,130.95	40.0%	48,493,447,740.05
701	GENERAL PUBLIC SERVICES	12,803,821,871.00	5,419,856,538.57	10,785,219,437.19	84.2%	2,018,602,433.81
7011	EXECUTIVE AND LEGISLATIVE ORGANS, FINANCIAL AND FISCAL AFFAIRS, EXTERNAL AFFAI	8,517,806,871.00	4,693,548,390.19	6,611,545,546.03	77.6%	1,906,261,324.97
70111	EXECUTIVE AND LEGISLATIVE ORGANS	3,217,965,699.00	40,000,000.00	142,710,407.78	4.4%	3,075,255,291.22
70112	FINANCIAL AND FISCAL AFFAIRS	5,299,841,172.00	4,653,548,390.19	6,468,835,138.25	122.1%	- 1,168,993,966.25
7012	FOREIGN ECONOMIC A ID	1,000,000,000.00	•	-	0.0%	1,000,000,000.00
70121	ECONOMIC AID TO DEVELOPING COUNTRIES AND COUNTRIES IN TRANSITION	1,000,000,000.00	-	ļ	0.0%	1,000,000,000.00
7013	GENERAL SERVICES	3,244,265,000.00	718,783,148.38	4,166,148,891.16	128.4%	921,883,891.16
70131	GENERAL PERSONNEL SERVICES	21,015,000.00	•	Ī	0.0%	21,015,000.00
70132	OVERALL PLANNING AND STATISTICAL SERVICES	97,000,000.00	-	-	0.0%	97,000,000.00
70133	OTHER GENERAL SERVICES	3,126,250,000.00	718,783,148.38	4,166,148,891.16	133.3%	- 1,039,898,891.16
7016	GENERAL PUBLIC SERVICES N.E.C.	41,750,000.00	7,525,000.00	7,525,000.00	18.0%	34,225,000.00
70161	GENERAL PUBLIC SERVICES N.E.C.	41,750,000.00	7,525,000.00	7,525,000.00	18.0%	34,225,000.00
703	PUBLIC ORDER AND SAFETY	4,060,000,000.00	379,749,432.94	665,922,259.27	16.4%	3,394,077,740.73
7033	LAW COURTS	1,560,000,000.00	319,749,432.94	496,536,432.94	31.8%	1,063,463,567.06
70331	LAW COURTS	1,560,000,000.00	319,749,432.94	496,536,432.94	31.8%	1,063,463,567.06
7036	PUBLIC ORDER AND SAFETY N.E.C.	2,500,000,000.00	60,000,000.00	169,385,826.33	6.8%	2,330,614,173.67
70361	PUBLIC ORDER AND SAFETY N.E.C.	2,500,000,000.00	60,000,000.00	169,385,826.33	6.8%	2,330,614,173.67
704	ECONOMIC A FFA IRS	38,325,750,000.00	4,353,579,141.87	14,874,507,619.38	38.8%	23,451,242,380.62
7041	GENERA L ECONOMIC, COMMERCIA L, AND LA BOUR A FFA IRS	4,559,000,000.00	45,074,937.25	714,098,849.88	15.7%	3,844,901,150.12
70411	GENERAL ECONOMIC AND COMMERCIALAFFAIRS	2,310,000,000.00	43,074,937.25	712,098,849.88	30.8%	1,597,901,150.12
70412	GENERAL LABOUR AFFAIRS	2,249,000,000.00	2,000,000.00	2,000,000.00	0.1%	2,247,000,000.00
7042	AGRICULTURE, FORESTRY, FISHING, AND HUNTING	3,528,000,000.00	100,000,000.00	100,000,000.00	2.8%	3,428,000,000.00
70421	AGRICULTURE	3,528,000,000.00	100,000,000.00	100,000,000.00	2.8%	3,428,000,000.00
7043	FUEL AND ENERGY	2,541,000,000.00	610,661,897.01	2,034,839,225.04	80.1%	506,160,774.96
70431	COAL AND OTHER SOLID MINERAL FUEL	41,000,000.00			0.0%	41,000,000.00
70435	ELECTRICITY	2,500,000,000.00	610,661,897.01	2,034,839,225.04	81.4%	465,160,774.96
7044	MINING, MANUFACTURING, AND CONSTRUCTION	25,095,000,000.00	3,490,907,453.91	11,511,061,648.09	45.9%	13,583,938,351.91
70442	MANUFACTURING	10,000,000.00			0.0%	10,000,000.00
70443	CONSTRUCTION	25,085,000,000.00	3,490,907,453.91	11,511,061,648.09	45.9%	13,573,938,351.91
7045	TRANSPORT	2,500,000,000.00	106,934,853.70	310,078,009.49		2,189,921,990.51
70451	ROAD TRANSPORT	2,500,000,000.00	106,934,853.70	310,078,009.49		2,189,921,990.51
7047	OTHER INDUSTRIES	102,750,000.00	-	204,429,886,88		- 101,679,886,88
70471	DISTRIBUTIVE TRADE, STORAGE AND WAREHOUSING	102,750,000.00	-	204,429,886.88		- 101,679,886.88
705	ENVIRONMENTAL PROTECTION	328,000,000.00	146,120,525.00	237,023,562.50		90,976,437.50
7056	ENVIRONMENTAL PROTECTION N.E.C.	328,000,000.00	146,120,525.00	237,023,562.50		90,976,437.50
70561	ENVIRONMENTAL PROTECTION N.E.C.	328,000,000,00	146,120,525.00	237,023,562.50		90,976,437.50

Code	Function	2023 Original Budget	2023 Q2 Performance	2023 Performance Year to Date (Q1-Q2)	% Performance Year to Date against 2023 Original Budget	Balance (against Original Budget)
706	HOUSING A NO COMMUNITY A MMENITIES	4,417,200,000.00	285,800,192.00	1,135,496,519.65		3,281,703,480.35
7061	HOUSING DEVELOPMENT	2,132,000,000.00	206,800,192.00	587,898,470.20		1,544,101,529.80
70611	HOUSING DEVELOPMENT	2,132,000,000.00	206,800,192.00	587,898,470.20		1,544,101,529.80
7062	COMMUNITY DEVELOPMENT	1,025,200,000.00	-	-	0.0%	1,025,200,000.00
70621	COMMUNITY DEVELOPMENT	1,025,200,000.00	-	-	0.0%	1,025,200,000.00
7063	WATER SUPPLY	1,260,000,000.00	79,000,000.00	547,598,049.45		712,401,950.55
70631	WATER SUPPLY	1,260,000,000.00	79,000,000.00	547,598,049.45		712,401,950.55
707	HEALTH	7,080,200,000.00	448,407,865.12	798,399,188.66		6,281,800,811.34
7072	OUTPATIENT SERVICES	500,000,000.00	302,024,365.12	494,305,053.66		5,694,946.34
70721	GENERAL MEDICAL SERVICES	500,000,000.00	302,024,365.12	494,305,053.66		5,694,946.34
7073	HOSPITAL SERVICES	2,810,000,000.00	96,383,500.00	254,094,135.00		2,555,905,865.00
70731	GENERAL HOSPITAL SERVICES	2,810,000,000.00	96,383,500.00	254,094,135.00		2,555,905,865.00
7074	PUBLIC HEALTH SERVICES	770,200,000.00	-	-	0.0%	770,200,000.00
70741	PUBLIC HEALTH SERVICES	770,200,000.00	-	·-	0.0%	770,200,000.00
7076	HEALTH N.E.C.	3,000,000,000.00	50,000,000.00	50,000,000.00	1.7%	2,950,000,000.00
70761	HEALTH N.E.C.	3,000,000,000.00	50,000,000.00	50,000,000.00	1.7%	2,950,000,000.00
708	RECREATION, CULTURE A ND RELIGION	4,498,750,000.00	188,622,673.49	580,427,765.79	12.9%	3,918,322,234.21
7081	RECREATIONAL AND SPORTING SERVICES	4,213,000,000.00	188,622,673.49	580,427,765.79	13.8%	3,632,572,234.21
70811	RECREATIONAL AND SPORTING SERVICES	4,213,000,000.00	188,622,673.49	580,427,765.79	13.8%	3,632,572,234.21
7082	CULTURAL SERVICES	58,000,000.00	-	_	0.0%	58,000,000.00
70821	CULTURAL SERVICES	58,000,000.00	-	-	0.0%	58,000,000.00
7083	BROADCASTING AND PUBLISHING SERVICES	207,750,000.00	-	-	0.0%	207,750,000.00
70831	BROADCASTING AND PUBLISHING SERVICES	207,750,000.00	-	-	0.0%	207,750,000.00
7084	RELIGIOUS AND OTHER COMMUNITY SERVICES	20,000,000.00	-	-	0.0%	20,000,000.00
70841	RELIGIOUS AND OTHER COMMUNITY SERVICES	20,000,000.00	-	-	0.0%	20,000,000.00
709	EDUCATION	9,258,700,000.00	1,075,495,557.64	3,288,077,778.51	35.5%	5,970,622,221.49
7091	PRE-PRIMARY AND PRIMARY EDUCATION	4,374,760,000.00	829,872,653.64	2,762,912,470.51	63.2%	1,611,847,529.49
70912	PRIMARY EDUCATION	4,374,760,000.00	829,872,653.64	2,762,912,470.51	63.2%	1,611,847,529.49
7092	SECONDARY EDUCATION	302,940,000.00	39,972,904.00	80,953,808.00	26.7%	221,986,192.00
70921	LOWER SECONDARY EDUCATION	102,940,000.00	39,972,904.00	80,953,808.00	78.6%	21,986,192.00
70922	UPPER-SECONDARY EDUCATION	200,000,000.00	-	-	0.0%	200,000,000.00
7094	TERTIARY EDUCATION	2,111,000,000.00	-	238,561,500.00	11.3%	1,872,438,500.00
70941	FIRST STAGE OF TERTIARY EDUCATION	611,000,000.00	-	-	0.0%	611,000,000.00
70942	SECOND STAGE OF TERTIARY EDUCATION	1,500,000,000.00		238,561,500.00	15.9%	1,261,438,500.00
7095	EDUCATION NOT DEFINABLE BY LEVEL	210,000,000.00	-	-	0.0%	210,000,000.00
70951	EDUCATION NOT DEFINABLE BY LEVEL	210,000,000.00	-	-	0.0%	210,000,000.00
7096	SUBSIDIARY SERVICES TO EDUCATION	50,000,000.00	-	-	0.0%	50,000,000.00
70961	SUBSIDIARY SERVICES TO EDUCATION	50,000,000.00	-	-	0.0%	50,000,000.00
7097	R & D EDUCATION	10,000,000.00	5,650,000.00	5,650,000.00	56.5%	4,350,000.00
70971	R & D EDUCATION	10,000,000.00	5,650,000.00	5,650,000.00	56.5%	4,350,000.00
7098	EDUCATION N.E.C.	2,200,000,000.00	200,000,000.00	200,000,000.00		2,000,000,000.00
70981	EDUCATION N.E.C	2,200,000,000.00	200,000,000.00	200,000,000.00	9.1%	2,000,000,000.00
710	SOCIAL PROTECTION	88,500,000.00		2,400,000.00		86,100,000.00
7104	FAMILY AND CHILDREN	48,500,000.00	-	_	0.0%	48,500,000.00
71041	FAMILY AND CHILDREN	48,500,000.00	-	-	0.0%	48,500,000.00
7109	SOCIAL PROTECTION N.E.C.	40,000,000.00	-	2,400,000.00	6.0%	37,600,000.00
71091	SOCIAL PROTECTION N.E.C.	40,000,000.00	-	2,400,000.00	6.0%	37,600,000.00

Table 14: Other Expenditure by Function

Ebonyi State Government Budget Performance Report 2023 Q2 - Other Expenditure by Functional Classification

Code	Function	2023 Original Budget	2023 Q2 Performance	2023 Performance Year to Date (Q1-Q2)	% Performance Year to Date against 2023 Original Budget	Balance (against Original Budget)
	Total Other Expenditure	11,112,840,000.00	2,720,654,338.40	5,833,558,539.65	<u>52.5%</u>	5,279,281,460.35
701	GENERAL PUBLIC SERVICES	11,111,640,000.00	2,720,354,338.40	5,833,183,539.65	52.5%	5,278,456,460.35
7011	EXECUTIVE AND LEGISLATIVE ORGANS, FINANCIAL AND FISCAL AFFAIRS, EXTERNAL AFFAI	500,000,000.00	228,506,327.12	413,506,327.12	82.7%	86,493,672.88
70112	FINANCIAL AND FISCAL AFFAIRS	500,000,000.00	228,506,327.12	413,506,327.12	82.7%	86,493,672.88
7013	GENERAL SERVICES	14,600,000.00	4,319,200.00	5,399,000.00	37.0%	9,201,000.00
70133	OTHER GENERAL SERVICES	14,600,000.00	4,319,200.00	5,399,000.00	37.0%	9,201,000.00
7017	PUBLIC DEBT TRANSACTIONS	10,597,040,000.00	2,487,528,811.28	5,414,278,212.53	51.1%	5,182,761,787.47
70171	PUBLIC DEBT TRANSACTIONS	10,597,040,000.00	2,487,528,811.28	5,414,278,212.53	51.1%	5,182,761,787.47
707	HEALTH	1,200,000.00	300,000.00	375,000.00	31.3%	825,000.00
7076	HEALTH N.E.C.	1,200,000.00	300,000.00	375,000.00	31.3%	825,000.00
70761	HEALTH N.E.C.	1,200,000.00	300,000.00	375,000.00	31.3%	825,000.00

3.G Capital Expenditure by Project

Table 15: Capital Expenditure by Project

Ebonyi State Government Budget Performance Report 2023 Q2 - Capital Expenditure by Project

Administrative Code and Description	Project Description	2023 Original Budget	2023 Q2 Performance	2023 Performance Year to Date (Q1-Q2)	% Performance Year to Date against 2023 Original Budget	Balance (against Original Budget)
Total Capital Expenditure		80,860,921,871.00	12,297,631,926.63	32,367,474,130.95	40.0%	48,493,447,740.05
011100100100 - Office of the Executive Governor	Purchase and installation of security equipment: Purchase and installation (3,000,000.00	-	-	0.0%	3,000,000.00
011100100100 - Office of the Executive Governor	Purchase of Diagnostic equipment for Government House Clinic	10,000,000.00	-	-	0.0%	10,000,000.00
011100100100 - Office of the Executive Governor	Construction of 3No motorize borehole with overhead tanks at Presidentia	10,000,000.00	-	-	0.0%	10,000,000.00
011100100100 - Office of the Executive Governor	Purchase of Communication equipment for communication department.	5,000,000.00	-	-	0.0%	5,000,000.00
011100100100 - Office of the Executive Governor	Purchase of Office Equipment: Refrigerator	5,000,000.00	-	-	0.0%	5,000,000.00
011100100100 - Office of the Executive Governor	Purchase of Office Photocopying Machines for office use	5,000,000.00	-	-	0.0%	5,000,000.00
011100100100 - Office of the Executive Governor	Purchase of Office Television Sets and DSTV Installation	5,000,000.00	-	-	0.0%	5,000,000.00
011100100100 - Office of the Executive Governor	Purchase of Power Generating set 220KVA for Lodge	12,000,000.00	-	31,505,407.78	262.5% -	19,505,407.78
011100100100 - Office of the Executive Governor	Purchase of Furniture and Fittings for office and lodge.	10,000,000.00	-	-	0.0%	10,000,000.00
011100100100 - Office of the Executive Governor	Purchase of sporting/games equipment: complete set of gym equipment a	10,000,000.00	-	32,895,000.00	329.0% -	22,895,000.00
011100100100 - Office of the Executive Governor	Rehabilitation of Office Building at Centenary City	5,000,000.00	-	-	0.0%	5,000,000.00
011100100200 - Office of the Deputy Governor	Purchase of Power Generating set 200KVA for Lodge	23,000,000.00	-	-	0.0%	23,000,000.00
011100100200 - Office of the Deputy Governor	Establishment of inter-state boundary	10,000,000.00	-	8,310,000.00	83.1%	1,690,000.00
011100100200 - Office of the Deputy Governor	Rehabilitation of Office Building	15,000,000.00	-	30,000,000,00	200.0%	15,000,000,00
011100100200 - Office of the Deputy Governor	Computerization of the Deputy Governor's Office/Boundary Secretariat.	7,000,000.00	-	-	0.0%	7,000,000.00
011100100200 - Office of the Deputy Governor	Purchase of sporting/ Games Equipment complete set of Gym equipment of	2,000,000.00	-	-	0.0%	2,000,000.00
011100100200 - Office of the Deputy Governor	Purchase of Office /Lodge Equipment: -Upholstery Set	1,000,000,00	-	-	0.0%	1,000,000,00
011100100200 - Office of the Deputy Governor	Purchase of Refrigerator for office use	1,000,000.00	-	-	0.0%	1,000,000.00
011100100200 - Office of the Deputy Governor	Purchase of Television set DSTV Installation	1,000,000,00	-	-	0.0%	1,000,000.00
011100500100 - Sustainable Development Goals		10,000,000.00	-	-	0.0%	10,000,000.00
011100500100 - Sustainable Development Goals		10,000,000.00	-	-	0.0%	10,000,000.00
	Monitoring and evaluation of SDGs/CGs projects/ Rehabilitation of existing	5,000,000,00	_	-	0.0%	5,000,000.00
	Procurement of Office equipment: i. 6 GPRS active phones for baseline su	5,000,000,00	_	-	0.0%	5,000,000.00
	Provision and stock piling of relief materials for victims of various disaster	15,000,000,00	_	2,400,000,00	16.0%	12,600,000.00
	Rehabilitation materials for victims of windstorm, fire and flood disasters i	15,000,000.00	_		0.0%	15,000,000.00
	Procurement of 1No Photocopying Machine for office of the Executive Secr	1,000,000.00	-	-	0.0%	1,000,000.00
011100800100 - Boonyi State Emergency Mgt. Ad		5,000,000.00	_	-	0.0%	5,000,000.00
011100800100 - Ebonyi State Emergency Mgt. Ad		3,000,000.00	_	-	0.0%	3,000,000.00
	Procurement of 2No. Desktop Computers for office of the PRS and Admin	500,000,00	-	-	0.0%	500,000.00
	Procurement of 2No. Printers for office of the Executive Secretatry and Ac	500,000.00	-	-	0.0%	500,000.00
	Computerization of public procurement office: i. Functional office Web sit	10,000,000.00	7,525,000.00	7,525,000.00	75.3%	2,475,000.00
	Production of Ebonyi State Bureau of Public Procurement Journal featuring	1,200,000.00	-	-	0.0%	1,200,000.00
	Purchase of 1No. Computer and other Computer Accessories	200,000.00	_	-	0.0%	200,000.00
011101000100 - Ebonyi State Bureau of Public Pr		350,000.00	_	_	0.0%	350,000.00
011101000100 - Ebonyi State Bureau of Public Pr		100,000.00	_	-	0.0%	100,000.00
	Preparation, production and printing of contract documents biddings, laws	5,000,000.00	-	-	0.0%	5,000,000.00
	Purchase of: 1No.Public Address system 1No. Projector with complete set	1,000,000.00	_	-	0.0%	1,000,000.00
	i. Production of 500 copies of Ebonyi State Public Procurement and related	1,000,000.00		-	0.0%	1,000,000.00
	Procurement of 2Nos 30inches Plasma Televisons	400,000.00	<u> </u>	-	0.0%	400,000.00
011101000100 - Ebonyi State Bureau of Public Pr		500,000.00	_	-	0.0%	500,000.00
011101000100 - Ebonyi State Bureau of Public Pr		1,000,000.00	-	-	0.0%	1,000,000.00
011101000100 - Ebonyi State Bureau of Public Pr		1,000,000.00	<u> </u>	-	0.0%	100,000.00
011101000100 - Ebonyi State Bureau of Public Pr		1,500,000.00	-	-	0.0%	1,500,000.00
011101000100 - Ebonyi State Bureau of Public Pr		1,500,000.00	<u>-</u>	-	0.0%	1,500,000.00
	Purchase of 1No. Typewriter machine Purchase of 3No. 5kg Fire extinguisher for the state procurement Office	50,000.00	-	-	0.0%	50,000.00
011101000100 - Ebonyi State Bureau of Public Pr		500,000.00	-	-	0.0%	500,000.00
	Consultancy Service: Government Property Valuation	5,000,000.00	-	-	0.0%	5,000,000.00
OTTTOTOGOTOU - EDOTHI State Bureau of Public Pr	(consultancy behalter Government Property Valuation	5,000,000.00	<u> </u>	<u>-</u>	1 0.0%	5,000,000.00

011101000100 - Ebonyi State Bureau of Public ProInternet Connectivity/Computer Software acquistion	2,000,000,00		. 1	0.00/	2,000,000,00
		-		0.0%	
011103200200 - Department of Small and Mediur Soft loans to assist small and medium scale farmers in the state	2,000,000,000.00	-	-		2,000,000,000.00
011103300100 - Ebonyi State Agency for Control Counterpart Funds contribution to World Bank Global Fund, USAID and oth	10,000,000.00		-	0.0%	10,000,000.00
011106700100 - Office of SSA on Higher Educatid Organisation of inter-schools debate/quiz championship	5,000,000.00	-		0.0%	5,000,000.00
011107100100 - Office of SA on Inter Party & Lat Purchase of Office Furniture 2 sets of uphostry.	1,000,000.00	-	-	0.0%	1,000,000.00
011107100100 - Office of SA on Inter Party & Lat Purchase of 2No Photocopying Machine	200,000.00	-	-	0.0%	200,000.00
011107100100 - Office of SA on Inter Party & Lat Purchase of office equipment 1. 2 Nos. Desktop with UPS ii. 2 Nos. Refrido	800,000.00	-	-	0.0%	800,000.00
011107100100 - Office of SA on Inter Party & Lat Purchase of 2No. Laminating machine	1,000,000.00	-		0.0%	1,000,000.00
011107100100 - Office of SA on Inter Party & Lat Grants and support to political parties	10,000,000.00	-	-	0.0%	10,000,000.00
011107100100 - Office of SA on Inter Party & Lat Biometric attendance for Civil/Public servants	4,000,000.00	-	-	0.0%	4,000,000.00
011107100100 - Office of SA on Inter Party & Lat Establishment of computer data base for civil/ public Servants	3,000,000.00	-	-	0.0%	3,000,000.00
011110900100 - Ebonyi State Community and So Counterpart Funding to Development Partners (USAID, UNICEF, UNFPA)	1,000,000,000.00	-	-	0.0%	1,000,000,000.00
011119100100 - Office of Religious and Welfare Support Programme for Indigents & Groups	20,000,000.00	-	-	0.0%	20,000,000.00
011200300100 - Ebonyi State House of Assembly Provision of Law Books and Office Equipment	3,000,000.00	-	-	0.0%	3,000,000.00
011200300100 - Ebonyi State House of Assembly Purchase of office furniture and fitting for the RT. Hon Speaker	10,000,000.00	-	-	0.0%	10,000,000.00
011200300100 - Ebonyi State House of Assembly Procurement of 15 additional seats for Hon. Members at the legislative ch	10,000,000.00	-	-	0.0%	10,000,000.00
011200300100 - Ebonyi State House of Assembly Renovation of Speaker's Quarters	30,000,000.00	-	-	0.0%	30,000,000.00
011200300100 - Ebonyi State House of Assembly Renovation of EBHA Guest House	10,000,000.00	-	-	0.0%	10,000,000.00
011200300100 - Ebonyi State House of Assembly Furnishing of the Rt. Hon. Speaker's Quarters	10,000,000.00	-	-	0.0%	10,000,000.00
011200300100 - Ebonyi State House of Assembly Construction of selected community Project of Government in some state	620,000,000.00	-	-	0.0%	620,000,000.00
011200300100 - Ebonyi State House of Assembly Housing Loans to House of Assembly Members	100,000,000.00	-	-	0.0%	100,000,000.00
011200300100 - Ebonyi State House of Assembly Construction of New Legislative Chambers for Hon. Members	468,415,699.00	40,000,000.00	40,000,000.00	8.5%	428,415,699.00
011200300100 - Ebonyi State House of Assembly Disinfection of Speaker's Quarters Guest House	3,000,000.00	-	-	0.0%	3,000,000.00
011200300100 - Ebonyi State House of Assembly Reticulation of water to newly constructed Admin/Clinic Block	3,000,000.00	-	-	0.0%	3,000,000.00
011200300100 - Ebonyi State House of Assembly Equipping and furnishing of 3 Deputy Clerks' Office	5,000,000.00	-	-	0.0%	5,000,000.00
011200300100 - Ebonyi State House of Assembly Purchase of Official Vehicle for 3 Deputy Clerks	70,000,000.00	-	-	0.0%	70,000,000.00
011200300100 - Ebonyi State House of Assembly Completion of Public conveniences in EBHA	10,000,000.00	-	-	0.0%	10,000,000.00
011200300100 - Ebonyi State House of Assembly Reactivation and installation of Intercom Facilities	3,000,000.00	-	-	0.0%	3,000,000.00
011200300100 - Ebonyi State House of Assembly Purchase of Coaster Bus for Hon. Members and other Official Vehicles	1,700,000,000.00	-	-	0.0%	1,700,000,000.00
011200400100 - Ebonyi State House of Assembly Rehabilitation, repair and furnishing of EBHASC building	5,000,000.00	-	-	0.0%	5,000,000.00
011200400100 - Ebonyi State House of Assembly Purchase of 5No Desktop computer sets for office use	1,000,000.00	-	-	0.0%	1,000,000.00
011200400100 - Ebonyi State House of Assembly Purchase of 10No Computer Printers for office use	1,000,000.00	-	-	0.0%	1,000,000.00
011200400100 - Ebonyi State House of Assembly Purchase of 5No. Photocopying machines	2,000,000.00	-	-	0.0%	2,000,000.00
011200400100 - Ebonyi State House of Assembly Purchase of 5No. Monetized vehicles of Toyota Prado tx V6 Camry 2.5 for	10,000,000.00	-	-	0.0%	10,000,000.00
011200400100 - Ebonyi State House of Assembly Rehabilitation of Bore holes in the Commission	1,000,000.00	-	-	0.0%	1,000,000.00
011200400100 - Ebonyi State House of Assembly Purchase of furnitures and fittings such as cushions, chairs, tables, curtian	3,000,000.00	-	-	0.0%	3,000,000.00
011200400100 - Ebonyi State House of Assembly Establishment of EBHSC website/Multimedia facility	1,957,830.00	-	-	0.0%	1,957,830.00
011200400100 - Ebonyi State House of Assembly Purchase of 3No. Manual Typewriter for office use	542,170.00	-	-	0.0%	542,170.00
011200400100 - Ebonyi State House of Assembly Purchase of 5No. Steel Cabinets for the storage of files in the Commission	2,000,000.00	-	-	0.0%	2,000,000.00
011200400100 - Ebonyi State House of Assembly Purchase of 15No. Fire Extinguishers for emergency case at EBHASC	1,000,000.00	-	-	0.0%	1,000,000.00
011200400100 - Ebonyi State House of Assembly Reticulation of Water to the Commission's Building	1,000,000.00	-	-	0.0%	1,000,000.00
011200400100 - Ebonyi State House of Assembly Purchase of 10No. AC Split Unit for the Chairman and Other Members Offi	5,000,000.00	-	-	0.0%	5,000,000.00
011200400100 - Ebonyi State House of Assembly Purchase of Quarterly Operational Manual for the Commission	500,000.00	-	-	0.0%	500,000.00
012300100100 - Ministry of Information and State Construction of Electronic Bill Boards at strategic points in the State Capita	30,500,000.00	-	-	0.0%	30,500,000.00
012300100100 - Ministry of Information and State Establishment of Library Non-Linear Editing Suite.	1,500,000.00	-	-	0.0%	1,500,000.00
012300100100 - Ministry of Information and State Establishment of Information Technology and Archive units.	2,000,000.00	-	-	0.0%	2,000,000.00
012300100100 - Ministry of Information and State i. Purchase of 1No. Mini & SNo. Large Public Address equipment ii. 2No. V	7,000,000.00	-	-	0.0%	7,000,000.00
012300100100 - Ministry of Information and State Communication equipment for 13 LGA Information officers	4,500,000.00	- 1	-	0.0%	4,500,000.00
012300100100 - Ministry of Information and State Creation of website for the Ministry.	3,000,000.00	-	-	0.0%	3,000,000.00
012300100100 - Ministry of Information and State Purchase of 2No Desktop computer sets @ 250,000 each	500,000.00	-	-	0.0%	500,000.00
	555/555.55		I	5.575	1 333/300/00

	1	T	Т		
012300100100 - Ministry of Information and State Purchase of 3No. Computer Printers	500,000.00	-	-	0.0%	500,000.00
012300100100 - Ministry of Information and State Purchase of 1No. Photocopying Machine for office use	500,000.00	-	-	0.0%	500,000.00
012300300100 - Ebonyi State Broadcasting Corpo Construction of underground Diesel dump 33,000 litres Tank, for the two	10,000,000.00	-	-	0.0%	10,000,000.00
012300300100 - Ebonyi State Broadcasting Corpo Statutory payment to NBC for yearly renewal of license 2019 - 2020.	8,000,000.00	-	-	0.0%	8,000,000.00
012300300100 - Ebonyi State Broadcasting Corpo Construction of new building to accommodate additional EBBC Digital Stud		-	-	0.0%	15,000,000.00
012300300100 - Ebonyi State Broadcasting Corpd Purchase of Industrial (Broad casting) Equipment for the Digital Transition	50,000,000.00	-	-	0.0%	50,000,000.00
012300300100 - Ebonyi State Broadcasting Corpd EBBC Migration to DSTV	14,000,000.00	-	-	0.0%	14,000,000.00
012300300100 - Ebonyi State Broadcasting Corpo Erosion and Flood control at the premises of EBBC	2,000,000.00	-	-	0.0%	2,000,000.00
012300300100 - Ebonyi State Broadcasting Corpo Procurement of parts as contained in the agreement with Klosa and Staas	10,000,000.00	-	-	0.0%	10,000,000.00
012300300100 - Ebonyi State Broadcasting Corpo Installation of Thunder protection device for the office.	10,000,000.00	-	-	0.0%	10,000,000.00
012300300100 - Ebonyi State Broadcasting Corpo Purchase of 3N0 Toyota corolla for Directors	5,000,000.00	-	-	0.0%	5,000,000.00
012300300100 - Ebonyi State Broadcasting Corpo Purchase and installation of UPS back up for Radio and Television stations	18,000,000.00	-	-	0.0%	18,000,000.00
012300300100 - Ebonyi State Broadcasting Corpo Purchase and installation of 4Nos tons standing air conditioners	8,000,000.00	-	-	0.0%	8,000,000.00
012301300100 - Government Printing and Station Fencing of the office premises (Barbed - wire fencing)	5,500,000.00	-	-	0.0%	5,500,000.00
012301300100 - Government Printing and Station Purchase of 1KVA Generator for office use	2,000,000.00	-	- 1	0.0%	2,000,000.00
012301300100 - Government Printing and Station Purchase of 1No. Direct Image Machine	2,500,000.00	-	-	0.0%	2,500,000.00
012305500100 - Ebonyi State Newspaper and Put Purchase of 1No.Computer set.	250,000.00	-	-	0.0%	250,000.00
012305500100 - Ebonyi State Newspaper and Put Purchase of Power Generating Set 60KVA for office use	1,500,000.00	-	-	0.0%	1,500,000.00
012305500100 - Ebonyi State Newspaper and Put Renovation of Office Building.	5,200,000.00	-	-	0.0%	5,200,000.00
012305500100 - Ebonyi State Newspaper and Pul Purchase of 2No. Printer.	300,000.00	_	- 1	0.0%	300,000.00
012305500100 - Boonyi State Newspaper and Put Construction of Security Fence at the office premises.	500,000.00	-	-	0.0%	500,000.00
012400100100 - Ministry of Internal Security and Procurement/ Installation of Traffic lights in designated areas of the Capita	30,000,000.00	_	-	0.0%	30,000,000.00
012400100100 - Ministry of Internal Security and Procurement and installation of security surveillance camera	60,000,000.00	-	57,597,540.00	96.0%	2,402,460.00
012400100100 - Ministry of Internal Security and Provision & installation of ten (10) electronic bill Boards targetted on peac	3,000,000,00	_	-	0.0%	3,000,000.00
012400100100 - Ministry of Internal Security and Purchase of (1) Utility Bus for the Ministry use during outside mediation &	36,000,000,00	-	_	0.0%	36,000,000.00
012400100100 - Ministry of Internal Security and Purchase of INo. Digital photocopying machine for the office of the Perma	1,200,000,00	_	_	0.0%	1,200,000,00
012400100100 - Ministry of Internal Security and Purchase of office furniture & fittings (i) A set of 6, three seater upholster	9,800,000.00	-		0.0%	9,800,000.00
012400100100 - Ministry of Internal Security and Construction of soak away for residential Buildings for Security Officers at	30,000,000.00	-	_	0.0%	30,000,000.00
012400100100 - Ministry of Internal Security and Purchase of Armoured Personnel Carriers for Army and Police (1 No for P	2,000,000,000.00	60,000,000.00	60,000,000.00	3.0%	1,940,000,000.00
012400100100 - Ministry of Internal Security and Purchase of Security Vehicles 10 NO Hillux Van	300,000,000,00	-	51,788,286,33	17.3%	248,211,713.67
012400100100 - Ministry of Internal Security and Construction of Security Posts/Gross Bars at 160 Locations and repairs of	30,000,000.00	-	31,700,200.33	0.0%	30,000,000.00
012500100100 - Office of the Head of Service Purchase of 1 Nos lamination machine for the office of the Head of Service	150,000.00	_		0.0%	150,000.00
012500100100 - Office of the Head of Service Printing of Establishment documents e.g Gen. 35, 69 etc	2,500,000.00	-	-	0.0%	2,500,000.00
012500100100 - Office of the Head of Service Purchase of 4Nos 9kg fire extinguishers @ N25,000 each for office of Head	100,000.00	-		0.0%	100,000.00
012500100100 - Office of the Head of Service Purchase of 1No. Photocopying machines for office of the HOS	650,000.00	-	-	0.0%	650,000.00
012500100100 - Office of the Head of Service Purchase of 2No. Computer Printer	300,000.00		-	0.0%	300,000.00
012500100100 - Office of the Head of Service Purchase of 10No. Office Tables	2,000,000.00			0.0%	2,000,000.00
012500100100 - Office of the Head of Service Purchase of Desktop Computer	300,000.00			0.0%	300,000.00
014000100100 - Office of Auditor General - State Purchase of 1No Hilux Vans.	25,000,000.00	-		0.0%	25,000,000.00
014000100100 - Office of Auditor General - State Purchase of 1No Toyota Hiace Bus	20,000,000.00	-		0.0%	
014000100100 - Office of Auditor General - State Production of curriculum for the Audit Research and Training Institute.			-	0.0%	20,000,000.00
	2,000,000.00	_			2,000,000.00
014000100100 - Office of Auditor General - State Production of Library Books & equipment	600,000.00	-	-	0.0%	600,000.00
014000100100 - Office of Auditor General - State Construction of perimeter fence & office building at the Audit training and	10,000,000.00			0.0%	10,000,000.00
014000100100 - Office of Auditor General - State Construction of office building at Onueke, Afikpo and Onuebonyi Zonal Offi	20,000,000.00	-	-	0.0%	20,000,000.00
014000100100 - Office of Auditor General - State Rehabilitation and asphalting of Audit head quarters roads and premises	10,000,000.00	-	-	0.0%	10,000,000.00
014000100100 - Office of Auditor General - State Purchase of 1No. Hyundai Tucson Car	21,000,000.00	-	-	0.0%	21,000,000.00
014000100100 - Office of Auditor General - State Purchase of 10No. Laptop computers	3,000,000.00	-	-	0.0%	3,000,000.00
014000100100 - Office of Auditor General - State Purchase of 10No. Airconditioners	1,000,000.00	-	-	0.0%	1,000,000.00
014000100100 - Office of Auditor General - State Purchase of 1No. Plasma TV	1,200,000.00	-	-	0.0%	1,200,000.00
014000100100 - Office of Auditor General - State Purchase of Office Tables	2,300,000.00	-	-	0.0%	2,300,000.00

014000100100 - Office of Auditor General - State Purchase of Office Chairs	630,000.00		. 1	0.0%	630,000,00
014700100100 - Civil Service Commission Purchase of Office furniture & fittings	4,000,000.00			0.0%	4,000,000.00
014700100100 - Civil Service Commission Renovation of Office Building.	4,000,000.00	-		0.0%	4,000,000.00
014700100100 - Civil Service Commission Renovation of Office Building. 014700100100 - Civil Service Commission Purchase of 5No. Air Conditioners at N325,000 each Office of the Chairma	1,625,000.00			0.0%	1,625,000.00
014700100100 - Civil Service Commission Purchase of SNo. Air Conditioners at N325,000 each Office of the Chairman's office	755,000.00			0.0%	755,000.00
				0.0%	
014700100100 - Civil Service Commission Purchase of 1No. Stabilizer for office of the Chairman	960,000.00				960,000.00
014700100100 - Civil Service Commission Creation of Website/Automation of Ebonyi State Civil Servant' records for	75,000.00	-	-	0.0%	75,000.00
014800100100 - Ebonyi State Independent Elector Purchase of 20No Motorcycles for Assistant Electoral Officers.	6,000,000.00			0.0%	6,000,000.00
014800100100 - Ebonyi State Independent Electo Purchase of 3No. Laptop Computers for Chairman's office	600,000.00	-	-	0.0%	600,000.00
014800100100 - Ebonyi State Independent Elector Purchase and supply of 3Nos photocopy machines with accessories for the	2,250,000.00	-	-	0.0%	2,250,000.00
014800100100 - Ebonyi State Independent Electo Procurement of 14Nos. 5KVA & 8KVA Power Generating Set for 13 LGAs a	2,900,000.00	-	-	0.0%	2,900,000.00
014900100100 - Local Government Service Comp Construction of 3Nos ICT Centres at Zonal Headquarters of the 3 Zones of	2,000,000.00	-	-	0.0%	2,000,000.00
014900100100 - Local Government Service Comm Construction of 3 in 1 VIP toilet at the Commission	800,000.00	-	-	0.0%	800,000.00
014900100100 - Local Government Service ComnInformation Communication and Technology; digitalization of all sections of	1,000,000.00	-	-	0.0%	1,000,000.00
014900100100 - Local Government Service Comm Reform of Government and Governance through office furnishing of Chairr	1,200,000.00	-	-	0.0%	1,200,000.00
016100100100 - Office of Secretary the State GovPurchase of SNos Computers for office use.	1,000,000.00	-	-	0.0%	1,000,000.00
016100100100 - Office of Secretary the State Go Purchase monetised vehicles for government officers to enable them pay l	600,000,000.00	709,500,000.00	709,500,000.00	118.3%	- 109,500,000.00
016100100100 - Office of Secretary the State Gol Lagos State Government Land use charge on EBSG property	2,000,000.00	-	-	0.0%	2,000,000.00
016100100100 - Office of Secretary the State Go Purchase of 2 Nos multipurpose Printers	200,000.00	-	-	0.0%	200,000.00
016100100100 - Office of Secretary the State Gov Purchase of i. 2 Nos 18 Seater Bus (CVU)	60,000,000.00	-	-	0.0%	60,000,000.00
016100100100 - Office of Secretary the State Gol Purchase of 1No. Hilux Van for EXCO Department	30,000,000.00	-	-	0.0%	30,000,000.00
016100100100 - Office of Secretary the State Gol Purchase of 2No. Van for Security Support	58,000,000.00	-	-	0.0%	58,000,000.00
016100100100 - Office of Secretary the State Gol Consultancy on Capital Projects Ebonyi State Assets Inventory Control man	15,000,000.00	-	6,000,000.00	40.0%	9,000,000.00
016100100100 - Office of Secretary the State Gov Purchase of office furniture & fitting	15,000,000.00	-	-	0.0%	15,000,000.00
016100100100 - Office of Secretary the State Go Purchase of 2No. Photocopying machine	2,800,000.00	-	-	0.0%	2,800,000.00
016100100100 - Office of Secretary the State Gov Armed Forces Anniversary	6,000,000.00	-	7,483,000.00	124.7%	- 1,483,000.00
016100100100 - Office of Secretary the State Go Construction of Residential Houses for Government Officials (Housing Loans	1,000,000,000.00	-	-	0.0%	1,000,000,000.00
016100100100 - Office of Secretary the State GovPurchase of Official Vehicle for Present and Incoming administrastion	1,210,000,000.00	-	3,433,882,742.78	283.8%	- 2,223,882,742.78
016100200100 - Economic Affairs Department Purchase of 1No. HP Computer	400,000.00	-	-	0.0%	400,000.00
016100200100 - Economic Affairs Department Purchase of photocopying digital machine	750,000.00	-	-	0.0%	750,000.00
016100200100 - Economic Affairs Department purchase of 5 Executive Table and chairs	500,000.00	-	-	0.0%	500,000.00
016100200100 - Economic Affairs Department Purchase of 2Nos.Refrigerator and 8Nos. Stablizers	500,000.00	-	-	0.0%	500,000.00
016100200100 - Economic Affairs Department Purchase of 2Nos.Air ConditionSplit Units	400,000.00	-	-	0.0%	400,000.00
016100200100 - Economic Affairs Department Purchase of 2Nos PlasmaTelevision and accessoris for ECA Department	300,000.00	-	-	0.0%	300,000.00
016100200100 - Economic Affairs Department	400,000.00	-	-	0.0%	400,000.00
016100200100 - Economic Affairs Department Purchase of 1No shreddingMachine	150,000.00	-	-	0.0%	150,000.00
016100200100 - Economic Affairs Department Purchase of 2Nos Scanners	200,000.00	-	-	0.0%	200,000.00
016100300100 - Executive Council (EXCO) Depart Purchase of 1No. HP Computer for office use	400,000.00	-	-	0.0%	400,000.00
016100300100 - Executive Council (EXCO) Depart Purchase of Executive Table and Chairs	500,000.00	-	-	0.0%	500,000.00
016100300100 - Executive Council (EXCO) Depart Purchase of 15Nos Laptop Computers	400,000.00	-	-	0.0%	400,000.00
016100300100 - Executive Council (EXCO) Depart Purchase of 1Nos Refrigirator and@Nos Stabilizers	500,000.00	-	-	0.0%	500,000.00
016100300100 - Executive Council (EXCO) Depart Purchase of 6Nos Air ConditionSplit Units	400,000.00	-	-	0.0%	400,000.00
016100300100 - Executive Council (EXCO) Depart Purchase of 1No 10,000KVA Generator Set (Thermocool) for EXCO Depart	300,000.00	-	-	0.0%	300,000.00
016100300100 - Executive Council (EXCO) Depart Purchase of 2Nos ShreddingMachines	150,000.00	-	-	0.0%	150,000.00
016100300100 - Executive Council (EXCO) Depart Purchase of 2Nos Scanners for office use	200,000.00	-	-	0.0%	200,000.00
016100300100 - Executive Council (EXCO) Depart Purchase of 1Nos Computer for office use Printers	200,000.00	-		0.0%	200,000.00
016100500100 - Department of General Services Purchase of 1No. HPD Computer	400,000.00	-	-	0.0%	400,000.00
016100500100 - Department of General Services Purchase of 1No Delgital photocopying machine	750,000,00	-	-	0.0%	750,000.00
016100500100 - Department of General Services purchase of 10 Executive Tableand chairs	500,000.00	_	-	0.0%	500,000.00
016100500100 - Department of General Services purchase of 2Nos Refregiretors and 2Nos Stabilizers	500,000.00	-	-	0.0%	500,000.00
separation of the parameter of the param	500,000.00			VIV /0	300,000.00

016100500100 - Department of General Services Purchase of 2Nos LaptopComputers	400,000,00	-	. 1	0.0%	400,000,00
016100500100 - Department of General Services Purchase of 2Nos Air Condition for the officeSplit Units	400,000.00		-	0.0%	400,000.00
016100500100 - Department of General Services Purchase of 2Nos Plasma Televion for General ServicesDepartment	300,000,00			0.0%	300,000.00
016100500100 - Department of General Services Purchase of 2Nos Plasma Televion for General ServicsDepartment 016100500100 - Department of General Services Purchase of 2Nos Scanners for office use	200,000.00	-		0.0%	200,000.00
016100500100 - Department of General Services Purchase of 1No shreddingMachine	150,000.00		-	0.0%	150,000.00
016100700100 - Department of General Services Procritise of this shifeduling flacting acting the Computer for office use	400,000.00			0.0%	400,000.00
016100700100 - Political and Social Services Depirurchase of 1No. AP Computer for office use	500,000.00	-	-	0.0%	500,000.00
016100700100 - Political and Social Services Deplacthase of 3 Executive Table and Chairs for office use	750,000.00	-		0.0%	750,000.00
016100700100 - Political and Social Services Depl-Purchase of 1Nos. Bigital protocopying machine for office use	500,000.00		-	0.0%	500,000.00
016100700100 - Political and Social Services Deplaced lase of 200s. Reinlugeration and 2 Nos. Stabilizer for office use	400,000.00			0.0%	400,000.00
016100700100 - Political and Social Services Deplacthase of 10tos Laptop Computers for office use	400,000.00		-	0.0%	400,000.00
016100700100 - Political and Social Services Deplacthase of 10Nos Plasma Television PSSD Department for the office	300,000.00		-	0.0%	300,000.00
016100700100 - Political and Social Services Deplace chase of 10tos Plasma Television PSSD Department for the office	200,000.00	-	-	0.0%	200,000.00
016100700100 - Political and Social Services Depleterchase of 1Nos shredding Machines for the office	150,000.00		-	0.0%	150,000.00
016102100100 - Liaison Office, Lagos Purchase of Fire fighting equipments (fire Extinghishers)	1,000,000.00		-	0.0%	1,000,000.00
016102100100 - Liaison Office, Lagos Purchase of Lawn mower and Trimming machines	1,000,000.00	-		0.0%	1,000,000.00
016102100100 - Liaison Office, Lagos Purchase of 1No. Photocopying Machine	750,000.00	-		0.0%	750,000.00
016102100100 - Liaison Office, Lagos Purchase of 5No. Computer sets for the office	1,000,000.00	-	-	0.0%	1,000,000.00
016102100100 - Liaison Office, Lagos Purchase of office furniture and fittings	10,000,000.00		-	0.0%	10,000,000.00
016102100100 - Liaison Office, Lagos Purchase of 2Nos Printers for office use	300,000.00	-		0.0%	300,000.00
016102100100 - Liaison Office, Lagos Construction/ Provision of water facilities	5,000,000.00	-	-	0.0%	5,000,000.00
016102100200 - Liaison Office, Abuja Purchase of Office Equipment(i)8 sets of TV sets(ii)5 units of Refridgerato	15,000,000.00	-	-	0.0%	15,000,000.00
016102100200 - Liaison Office, Abuja Purchase of 1No. Power Generating set 100KVA and its installationg for the	2,000,000.00	-	-	0.0%	2,000,000.00
016102100200 - Liaison Office, Abuja Building of Abuja Liaison office and development of Abuja Lodge	22,000,000.00	8,134,376.50	8,134,376.50	37.0%	13,865,623.50
016102100200 - Liaison Office, Abuja Complete Renovation of Liaison Office and old Governor's Lodge at Mississ	50,000,000.00	1,148,771.88	1,148,771.88	2.3%	48,851,228.12
016102100200 - Liaison Office, Abuja Puchase of Office furniture and fittings	10,000,000.00	-	-	0.0%	10,000,000.00
016102100200 - Liaison Office, Abuja Purchase of 2 units of Desktop computers, one laptop, one printer	1,000,000.00	-	-	0.0%	1,000,000.00
021500100100 - Ministry of Agriculture and Natur Construction of Perimeter fence of Market Garden Chatekwe Ebonyi LGA	10,000,000.00	-	-	0.0%	10,000,000.00
021500100100 - Ministry of Agriculture and Natur Credit facility to Ebonyi State farmers	50,000,000.00	-	-	0.0%	50,000,000.00
021500100100 - Ministry of Agriculture and Natur Purchase of 2No. new tractors with implement plough, harrow, tyre	50,000,000.00	-	-	0.0%	50,000,000.00
021500100100 - Ministry of Agriculture and Natur Installation of some complete set of Parboiling Rice Plant at Ikwo, Iboko at	20,000,000.00	-	-	0.0%	20,000,000.00
021500100100 - Ministry of Agriculture and Natur Rehabilitation of zonal veternary clinic at onueke and afikpo north	10,000,000.00	-	-	0.0%	10,000,000.00
021500100100 - Ministry of Agriculture and Natur Purchase of 2Nos set of Computers for Honourable Commissioner and Per	1,000,000.00	-	-	0.0%	1,000,000.00
021500100100 - Ministry of Agriculture and Natur Purchase of 1Nos Photocopying machine for the Honorable Commissioner	1,000,000.00	-	-	0.0%	1,000,000.00
021500100100 - Ministry of Agriculture and Natur Purchase of Agro inputs for 13,000 rural farmers	8,400,000.00	-	-	0.0%	8,400,000.00
021500100100 - Ministry of Agriculture and Natur Establishment of 13 agric Estate with 500 farmers per estate 6,500 farmer	5,000,000.00	-	-	0.0%	5,000,000.00
021500100100 - Ministry of Agriculture and Natur Purchase of veternary drugs and vaccines	5,000,000.00	-	-	0.0%	5,000,000.00
021500100100 - Ministry of Agriculture and Natur Purchase of Vet. Clinical and surgical equipment	5,000,000.00	-	-	0.0%	5,000,000.00
021500100100 - Ministry of Agriculture and Natur Construction of state fish farm at the two senatorial zones (central & sout	10,000,000.00	-	-	0.0%	10,000,000.00
021500100100 - Ministry of Agriculture and Natur Rehabilitation of the pig multiplication units at Ezzamgbo and Afikpo	5,000,000.00	-	-	0.0%	5,000,000.00
021500100100 - Ministry of Agriculture and Natur Rehabilitation of veterinary school and veterinary investigation Centre at E	10,000,000.00	-	-	0.0%	10,000,000.00
021500100100 - Ministry of Agriculture and Natur Establishment of Dairy farm	2,000,000.00	-	-	0.0%	2,000,000.00
021500100100 - Ministry of Agriculture and Natur Establishment of 3 market gardens in the 3 senatorial zones vis: Afikpo No	5,000,000.00	-	-	0.0%	5,000,000.00
021500100100 - Ministry of Agriculture and Natur Acquisition of Statutory vet documents certificate	500,000.00	-	-	0.0%	500,000.00
021500100100 - Ministry of Agriculture and Natur Construction of Irrigation facilities at Ndieruphu Dam Site Iboko (50 hectar	2,000,000.00	-	-	0.0%	2,000,000.00
021500100100 - Ministry of Agriculture and Natur Rehabilitation of Item Amagu Irrigation Site (2,500 hectares)	2,000,000.00	-	-	0.0%	2,000,000.00
021500100100 - Ministry of Agriculture and Natur Construction of Irrigation facilities at Ivo Dam site (2000 hectares) and other	2,000,000.00	-	-	0.0%	2,000,000.00
021500100100 - Ministry of Agriculture and Natur Rehabilitation of Ezillo Farm Irrigation Scheme (500 hectares)	2,000,000.00	-	-	0.0%	2,000,000.00
021500100100 - Ministry of Agriculture and Natur School Agric Programme for 28 additional schools	5,000,000.00	-	-	0.0%	5,000,000.00
021500100100 - Ministry of Agriculture and Natur Soil Nutrient survey/ analysis	2,000,000.00	_ 1		0.0%	2,000,000.00

	I				
021500100100 - Ministry of Agriculture and Natur Rehabilitation of Rice Mills across the State	5,000,000.00	-		0.0%	5,000,000.00
021500100100 - Ministry of Agriculture and Natur IFAD VCDP counterpart fund other partnership contributions	87,100,000.00	100,000,000.00	100,000,000.00	114.8%	- 12,900,000.00
021500100100 - Ministry of Agriculture and Natur Purchase of Cassava Starch & Flour Plants.	5,000,000.00	-	-	0.0%	5,000,000.00
021500100100 - Ministry of Agriculture and Natur Purchase and distribution of Agro-inputs such as fertilizer, improved rice s	5,000,000.00	-	-	0.0%	5,000,000.00
021500100100 - Ministry of Agriculture and Natur Capacity building for women and youths in Agriculture	5,000,000.00	-		0.0%	5,000,000.00
021500100100 - Ministry of Agriculture and Natur Climate Resilient Sustainability Agriculture CRSA/Agric ecology	10,000,000.00	-	-	0.0%	10,000,000.00
021500100100 - Ministry of Agriculture and Natur Agricultural Mechanization (Appropriate Labour Saving Technology)	10,000,000.00	-	-	0.0%	10,000,000.00
021500100100 - Ministry of Agriculture and Natur Rehabilitation of Nkalilki Hatchery	30,000,000.00	-	-	0.0%	30,000,000.00
021500100100 - Ministry of Agriculture and Natur L-PRES Livestock Productivity and Resilience support programme Counterp	20,000,000.00	-	-	0.0%	20,000,000.00
021500100100 - Ministry of Agriculture and Natur Raising of oil palm seedlings	10,000,000.00	-	-	0.0%	10,000,000.00
021500100100 - Ministry of Agriculture and Natur Irrigation development for Rice farming and crops development	300,000,000.00	-	-	0.0%	300,000,000.00
021500100100 - Ministry of Agriculture and Natur Research and Development of improved rice seedlings	200,000,000.00	-	-	0.0%	200,000,000.00
021500100100 - Ministry of Agriculture and Natur Implementation of RAAMP Programme	1,000,000,000.00	-	-	0.0%	1,000,000,000.00
021500100100 - Ministry of Agriculture and Natur Purchase of land development Equipment	500,000,000.00	-	-	0.0%	500,000,000.00
021510200100 - Ebonyi State Agric. Dev. Progran Cost of acquiring Extension Technologies from Research Institutes and Un	20,000,000.00	-	-	0.0%	20,000,000.00
021510200100 - Ebonyi State Agric. Dev. Progran Establishment of 30 hectares of certified rice seed farm (10 hectares per	2,000,000.00	-	-	0.0%	2,000,000.00
021510200100 - Ebonyi State Agric. Dev. Program Cultivation of 30 hectares of improved cassava seed farm (10 hectares pe	10,000,000.00	-	-	0.0%	10,000,000.00
021510200100 - Ebonyi State Agric. Dev. Progran Rehabilitation/ Repair of EBADEP Hor Office building and South Zonal office	500,000.00	-	-	0.0%	500,000.00
021510200100 - Ebonyi State Agric. Dev. Program Conduct of Agricultural Production Survey (APS)	500,000.00	-	-	0.0%	500,000.00
021510200100 - Ebonyi State Agric. Dev. Progran Counterpart fund for JAPAN Int. Cooperation Agency Vegetable Project.	7,000,000.00	-	-	0.0%	7,000,000.00
021510200200 - FADAMA Land development for small holders' farmers (EB-CARES)	100,000,000.00	-	-	0.0%	100,000,000.00
021510200200 - FADAMA Land development for mechanised Agriculture (EB-CARES)	100,000,000.00	-	-	0.0%	100,000,000.00
021510200200 - FADAMA Financial assistance to Farmers (EB-CARES)	200,000,000.00	-	-	0.0%	200,000,000.00
021510200200 - FADAMA Seeds, Fertilizers and Herbicides to farmers (EB-CARES)	500,000,000.00	-	- 1	0.0%	500,000,000.00
021510200200 - FADAMA NG - CARE RA2, DLI 2.4 Upgrading Wet Markets to function safely.	100,000,000.00	-	-	0.0%	100,000,000.00
022000100100 - Ministry of Finance and Economi Procurement of 1No. 250KVA Gen. Sets for office use	5,000,000.00	-	-	0.0%	5,000,000.00
022000100100 - Ministry of Finance and Economi Provision of 25No. Fire Extinguishers for office use	200,000.00	-	-	0.0%	200,000.00
022000100100 - Ministry of Finance and Economi Landscaping and asphalting of the entire premises of Ministry of Finance	10,000,000.00	-	-	0.0%	10,000,000.00
022000100100 - Ministry of Finance and Economi Installation of Multimedia System for Data Room	600,000.00	-	-	0.0%	600,000.00
022000100100 - Ministry of Finance and Economi Comprehensive quaterly monitoring and evaluation of State, LGA and DCs	1,000,000.00	-	-	0.0%	1,000,000.00
022000100100 - Ministry of Finance and Economi Preparation, production and printing of plan document. MTEF and capital	5,000,000.00	-	2,800,000.00	56.0%	2,200,000.00
022000100100 - Ministry of Finance and Economi Procurement of 2No. Photocoping Machine for office use	1,500,000.00	-		0.0%	1,500,000.00
022000100100 - Ministry of Finance and Economi Publication/Library development Printing and publication of statistical year	3,500,000.00	-	-	0.0%	3,500,000.00
022000100100 - Ministry of Finance and Economi Procurement of 10Nos Computer sets for office use	2,500,000.00	-	-	0.0%	2,500,000.00
022000100100 - Ministry of Finance and Economi Procurement of 1Nos Coloured Printer 3-in-one for the Office of the Hoour	640,000.00	-	- 1	0.0%	640,000.00
022000100100 - Ministry of Finance and Economi Payment of GCCC for UNICEF & UNFPA & Other International Agency Prog	20,000,000,00	-	-	0.0%	20,000,000,00
022000100100 - Ministry of Finance and Economi Purchase of office furniture and fittings: i, 3No, set of Executive upholstry.	1,000,000,00	- 1	- 1	0.0%	1,000,000,00
022000100100 - Ministry of Finance and Economi Development of electronic Web-based dashboard for data collection and n	1,000,000.00	-	-	0.0%	1,000,000.00
022000100100 - Ministry of Finance and Economii Statistical Survey and GDP Determination	2,000,000,00		- 1	0.0%	2,000,000,00
022000100100 - Ministry of Finance and Economii Purchase of 7No. Laptop computers for Data Centre	1,400,000.00	-	-	0.0%	1,400,000.00
022000100100 - Ministry of Finance and Economii Purchase of 3No. Spiral Binding Machine for budget Department	240,000.00	-	-	0.0%	240,000.00
022000100100 - Ministry of Finance and Economi Setting up of a conference room @ MFED Building	5,750,000.00	-	-	0.0%	5,750,000.00
022000100100 - Ministry of Finance and Economii NG-CARES SOCU Operational Fund	422,666,172.00	16,000,000.00	24,000,000.00	5.7%	398,666,172.00
022000100100 - Ministry of Finance and Economil Procurement of 7No. TV set for office use.	2,450,000,00	-	-	0.0%	2,450,000.00
022000100100 - Ministry of Finance and Economii Purchase of 1No. Hillux Van for office of the Honourable Commissioner	30,000,000.00	-	-	0.0%	30,000,000.00
02200100100 - Ministry of Finance and Economi Purchase of 10No. UPS for office use	200,000,00	-	-	0.0%	200,000,00
022000100100 - Ministry of Finance and Economil Purchase of 1No. 2HP Air conditioner for office of the Honourable Commis	300,000.00	_		0.0%	300,000.00
022000100100 - Ministry of Finance and Economil Purchase of 2No. Standing fan for Budget Hall	100,000,00	-	-	0.0%	100,000,00
022000100100 - Ministry of Finance and Economil Purchase of 1No. Solar Power Inverter for Data Centre	4,000,000.00	_	-	0.0%	4,000,000.00
022000100100 - Ministry of Finance and Economil Purchase of 2No. Steel Cabinet for office use.	240,000.00	_	-	0.0%	240,000.00
emergence	210,000.00		_	V1V / 0	210,000.00

	Procurement and Installation of Internet facilities for the Database	2,000,000.00	-	-	0.0%	2,000,000.00
,	Purchase of 1No. Wireless Speaker for PRO Department	55,000.00	-	-	0.0%	55,000.00
	Purchase of 2No. Wireless Microphones for PRO Department	120,000.00	-	-	0.0%	120,000.00
	Completion of the Ministry's Office Building at Centenary City	60,000,000.00	-	-	0.0%	60,000,000.00
	Equiping of the Ministry's Office at Centenary City	40,000,000.00	4,000,000.00	4,000,000.00	10.0%	36,000,000.00
022000700100 - Office of the Accountant General	1 1	5,000,000.00	-	-	0.0%	5,000,000.00
	Construction of suitable archives for vouchers for ease of auditing/referer	3,000,000.00	-	-	0.0%	3,000,000.00
	Provision of Inverta in Final Accounts & AG's Office.	3,000,000.00	-	-	0.0%	3,000,000.00
	Provision of office equipment for AG's Office (AG's steel Cabinet, ceiling &	5,000,000.00	-	-	0.0%	5,000,000.00
	Provision of Published Annual financial Statement	3,000,000.00	-	-	0.0%	3,000,000.00
	Provision of Libraries for state accounting documents	3,000,000.00	-	-	0.0%	3,000,000.00
	Provision of security and adequate storage of security documents in Ags (3,000,000.00	-	-	0.0%	3,000,000.00
	Procurement of Furniture for AG's Office at the Centenary City.	5,000,000.00	-	-	0.0%	5,000,000.00
022000700100 - Office of the Accountant General		1,500,000,000.00	3,662,232,612.87	4,644,577,827.01	309.6%	- 3,144,577,827.01
	Financial consulting and expected further consultancy services payment fo	20,000,000.00	-	-	0.0%	20,000,000.00
022000700100 - Office of the Accountant General		3,000,000,000.00	971,315,777.32	1,793,457,311.24	59.8%	1,206,542,688.76
022000800100 - Internal Revenue Board	Purchase of 5Nos Desktop omputer for IRS Headquarters	2,250,000.00	-	-	0.0%	2,250,000.00
022000800100 - Internal Revenue Board	Purchase of 1No. Photocopying machine for IRS Headquarter	750,000.00	-	-	0.0%	750,000.00
022000800100 - Internal Revenue Board	Purchase of 15No. Printers for the headquarters and for automation of Sta	1,500,000.00	-	-	0.0%	1,500,000.00
022000800100 - Internal Revenue Board	Purchase of 1No. Motorcyle for use in the Headquarter	500,000.00	-	-	0.0%	500,000.00
022200100100 - Ministry of Commerce and Indus	Purchase of 60KVA Power Generating Set	3,200,000.00	-	-	0.0%	3,200,000.00
022200100100 - Ministry of Commerce and Indus		900,000.00	-	-	0.0%	900,000.00
022200100100 - Ministry of Commerce and Indus	Purchaase of 2No. Printers	200,000.00	-	-	0.0%	200,000.00
022200100100 - Ministry of Commerce and Indus	Purchase of 1No. Photocopying machine	750,000.00	-	-	0.0%	750,000.00
022200100100 - Ministry of Commerce and Indus	Purchase and installation of Website and subcription	100,000.00	-	-	0.0%	100,000.00
022200100100 - Ministry of Commerce and Indus	Purchase and installation of 1No. DSTV Explorer Decorder in Perm. Sec. C	1,000,000.00	-	-	0.0%	1,000,000.00
022200100100 - Ministry of Commerce and Indus	Procurement of 1No. Split Air conditioner for Permanent Secretary	30,000.00	-	-	0.0%	30,000.00
022200100100 - Ministry of Commerce and Indus	Procurement of 1No. Projector	250,000.00	-	-	0.0%	250,000.00
022200100100 - Ministry of Commerce and Indus	Procurement of 1No. Tripos 96 by 96 Screen for use by the ministry	130,000.00	-	-	0.0%	130,000.00
022200100100 - Ministry of Commerce and Indus	Procurement of a set of Public Address System for use in the Ministry	30,000.00	-	-	0.0%	30,000.00
022200100100 - Ministry of Commerce and Indus	Establishing and equipping of MSME Dev. Centre with Zoom facility	140,000.00	-	-	0.0%	140,000.00
022200100100 - Ministry of Commerce and Indus	Development of Industries and payment of partnership of Donor Agencies	6,000,000.00	-	-	0.0%	6,000,000.00
022200100100 - Ministry of Commerce and Indus	Development of Ebonyi State Industrial Layout along timber market, Abaka	5,000,000.00	-	-	0.0%	5,000,000.00
022200100100 - Ministry of Commerce and Indus	Procurement/installation of machines for production of soap and detergen	300,000.00	-	-	0.0%	300,000.00
022200100100 - Ministry of Commerce and Indus	Purchase of video camera for meetings, project/programme coverages in	20,000,000.00	-	-	0.0%	20,000,000.00
	Organization of sensitization/workshops for Cooperative Societies in the S	500,000.00	-		0.0%	500,000.00
	Enforcement of Trade regulation and consumer protection in the State	1,000,000.00	-	-	0.0%	1,000,000.00
	Provision of counterpart funding for Trade & Export Promotion, in Ebonyi	500,000.00	-	-	0.0%	500,000.00
	Provision of Funds for 250 Nos. of Small Scale Industries/Credit Scheme in	5,000,000.00	-	-	0.0%	5,000,000.00
	Rehabilitation/Expansion of other infrastructure at Pipes Production Facto	51,970,000.00	-	-	0.0%	51,970,000.00
,	Capacity building and Empowernment of 130 youth on production of Clean	3,000,000.00	-	-	0.0%	3,000,000.00
	Procurement & Installation of machines for production of PVC pipes	9,000,000.00	-	-	0.0%	9,000,000.00
	Procurement of Raw materials for production of HDPE/Conduit PVC Pipes	500,000.00	-	-	0.0%	500,000.00
	Procurement of raw materials for production of PVC Plumbing Pipes	500,000.00	-	-	0.0%	500,000.00
	Empowerment scheme for 100,000 to 200,000 Ebonyians to alleviate pove	2,000,000,000.00	-	-	0.0%	2,000,000,000.00
022700100100 - Ministry of Human Capital Dev. a	Empowerment scheme for Ebonyi Youths, women, widows and street haw	100,000,000.00	-	-	0.0%	100,000,000.00
022700100100 - Ministry of Human Capital Dev. a		25,000,000.00	-	-	0.0%	25,000,000.00
	Purchase of 1 Hilux Van for operational vehicle for the surpervision of BOI	30,000,000.00	-		0.0%	30,000,000.00
022700100100 - Ministry of Human Capital Dev. a	Monitoring and Evaluation of Economic Empowerment programme/project	2,000,000.00	-	-	0.0%	2,000,000.00
022700100100 - Ministry of Human Capital Dev. a	Provision of Grants to women (including widows) and youth of Ebonyi Stat	39,000,000.00	2,000,000.00	2,000,000.00	5.1%	37,000,000.00

022700100100 - Ministry of Human Capital Dev. a Entrepreneurship and investment training of Public and Civil Servants, skill	10,000,000.00	-	-	0.0%	10,000,000.00
022700100100 - Ministry of Human Capital Dev. a Collection of baseline data and Documentation of all artisans, craftsmen, t	2,000,000.00	-	-	0.0%	2,000,000.00
022700100100 - Ministry of Human Capital Dev. a State contribution for NSIP (cash transfer, Npower, GEEP, etc.) and trackin	12,000,000.00	-		0.0%	12,000,000.00
022700100100 - Ministry of Human Capital Dev. a Development of programmes on nutrition and Health Check	4,000,000.00	-	-	0.0%	4,000,000.00
022700100100 - Ministry of Human Capital Dev. a Establishment of Local Government Human Capital Development and Empo	5,000,000.00	-	•	0.0%	5,000,000.00
023100100100 - Ministry of Power and Energy Transformers and RURAL ELECTRIFICATION PROJECTS IN EBONYI NORTH	200,000,000.00	-	240,978,880.00	120.5%	- 40,978,880.00
023100100100 - Ministry of Power and Energy Extension of street light/Replacement of conventional streetlight in Ebonyi	100,000,000.00	139,540,867.50	147,329,242.50	147.3%	- 47,329,242.50
023100100100 - Ministry of Power and Energy Renewable Energy Supply:, Construction of solar Street light across the S	700,000,000.00	-	602,989,213.00	86.1%	97,010,787.00
023100100100 - Ministry of Power and Energy Rehabilitation of fire service stations at (Afikpo, Uburu, Onueke Internation	50,000,000.00	14,743,840.00	14,743,840.00	29.5%	35,256,160.00
023100100100 - Ministry of Power and Energy Installation and reactivation of six fire hydrant in strategic places in the Ca	20,000,000.00	-	-	0.0%	20,000,000.00
023100100100 - Ministry of Power and Energy Provision of electricity in Abakaliki metropolis	30,000,000.00	-	29,765,654.87	99.2%	234,345.13
023100100100 - Ministry of Power and Energy Rehabilitation of street Light Network and Equipment/Payment of Ahoc ope	1,200,000,000.00	456,377,189.51	853,937,624.67	71.2%	346,062,375.33
023100100100 - Ministry of Power and Energy Electricity works at the Proposed Stadium at Aakaliki	50,000,000.00	-	-	0.0%	50,000,000.00
023100100100 - Ministry of Power and Energy New Street Light Project	100,000,000.00	-	91,947,415.00	91.9%	8,052,585.00
023100100100 - Ministry of Power and Energy Streetlight Intervention	50,000,000.00	-	53,147,355.00	106.3%	- 3,147,355.00
023400100100 - Ministry of Works and Transport Construction of Okposi Umuoghara (New quarry)- Ebiaji road in Ezza Nort	50,000,000.00	-	-	0.0%	50,000,000.00
023400100100 - Ministry of Works and Transport Constrcution of Enyibichiri Ojon Nwida Agricultural Road (12.4km) in Ikwo	20,000,000.00	-	-	0.0%	20,000,000.00
023400100100 - Ministry of Works and Transport Construction of Ukwuachi-Oshiegbe road (11.2km) in Ezza North LGA	100,000,000.00	-	-	0.0%	100,000,000.00
023400100100 - Ministry of Works and Transport Construction of Oferekpe Ovuduechi road (15km) in Izzi L.G.A (Agricultura	500,000,000.00	-	-	0.0%	500,000,000.00
023400100100 - Ministry of Works and Transport Construction of Abaomege-Ukawu-Ugwulangwu- Okposi Road (25km) in C	50,000,000.00	-	-	0.0%	50,000,000.00
023400100100 - Ministry of Works and Transport Reconstruction of Amasiri- Okposi Uburu road (23.5km)	200,000,000.00	-	-	0.0%	200,000,000.00
023400100100 - Ministry of Works and Transport Reconstruction of Ntezi Agba-Isu Road (15km)	200,000,000.00	-	-	0.0%	200,000,000.00
023400100100 - Ministry of Works and Transport Construction of Amakporo-Isu road (3.5km)	50,000,000.00	-	-	0.0%	50,000,000.00
023400100100 - Ministry of Works and Transport Asphalting of Abakalki township staduim	30,000,000.00	-	-	0.0%	30,000,000.00
023400100100 - Ministry of Works and Transport Construction of Eworoshade- Nduegu-Amegu Agricultural Road (5km) for	600,000,000.00	-	-	0.0%	600,000,000.00
023400100100 - Ministry of Works and Transport Filling and covering of Median and Walkway along Enugu Abakaliki Express	20,000,000.00	-	-	0.0%	20,000,000.00
023400100100 - Ministry of Works and Transport Construction of Abakaliki Ring Road	100,000,000.00	-	-	0.0%	100,000,000.00
023400100100 - Ministry of Works and Transport Dualization of Abakaliki-Afikpo road	300,000,000.00	180,000,000.00	236,831,572.45	78.9%	63,168,427.55
023400100100 - Ministry of Works and Transport Dualization of Abakaliki-Enugu road to Ebonyi State Boundary	300,000,000.00	-	-	0.0%	300,000,000.00
023400100100 - Ministry of Works and Transport Construction of Ukwuachi-Onunweke- Nkomoro road	200,000,000.00	-	-	0.0%	200,000,000.00
023400100100 - Ministry of Works and Transport Construction of Onueke internal roads phase 2 Ezza South L.G.A (15km)	200,000,000.00	-	-	0.0%	200,000,000.00
023400100100 - Ministry of Works and Transport Construction of Ishieke Odomoke road phase 2 (16km)	500,000,000.00	-	-	0.0%	500,000,000.00
023400100100 - Ministry of Works and Transport Construction of Uburu-Okpanku road to Akaeze	150,000,000.00	-	-	0.0%	150,000,000.00
023400100100 - Ministry of Works and Transport Construction of Okposi Internal road	20,000,000.00	-	-	0.0%	20,000,000.00
023400100100 - Ministry of Works and Transport Southern Ring Road construction	500,000,000.00	-	-	0.0%	500,000,000.00
023400100100 - Ministry of Works and Transport Construction of Nkaliki Oriuzor road (16.7km)	450,000,000.00	-	- 1	0.0%	450,000,000.00
023400100100 - Ministry of Works and Transport Construction of Amozu Ameka road (12km)	500,000,000.00	-	-	0.0%	500,000,000.00
023400100100 - Ministry of Works and Transport (iii) Construction of Esu-Eweze Bridge & 2No Relief Box Culvert along Mpu	20,000,000.00	-	-	0.0%	20,000,000.00
023400100100 - Ministry of Works and Transport (iv) Construction of Ebunwona-Ekoli-Nguzu Road	150,000,000.00	-	-	0.0%	150,000,000.00
023400100100 - Ministry of Works and Transport (vi) Construction of Internal Roads at Ochudo Centenary City	200,000,000.00	4,919,208.20	47,804,956.20	23.9%	152,195,043.80
023400100100 - Ministry of Works and Transport (vii) Construction of New Jersey Barrier on the Government House Periphe	5,000,000.00	-	-	0.0%	5,000,000.00
023400100100 - Ministry of Works and Transport Construction of a section of Umuoghara Achiegu Road (1.6km)	200,000,000.00	-	-	0.0%	200,000,000.00
023400100100 - Ministry of Works and Transport Construction of Offerekpe Obvuduechi Oyege Nduofutu Road (9.3km)	200,000,000.00	-	-	0.0%	200,000,000.00
023400100100 - Ministry of Works and Transport Construction of Sharon Iboko road (7.3km)	150,000,000.00	-	-	0.0%	150,000,000.00
023400100100 - Ministry of Works and Transport Construction of drainage facilities along Ukwuachi Oshiegbe road.	20,000,000.00	-	-	0.0%	20,000,000.00
023400100100 - Ministry of Works and Transport Construction of 6 span bridge along Okwue Nzerem- Akaeze-Ishiagu road	20,000,000.00	-	-	0.0%	20,000,000.00
023400100100 - Ministry of Works and Transport Dualization of Mou Obiozara Road	10,000,000.00	-	-	0.0%	10,000,000.00
023400100100 - Ministry of Works and Transport Construction of 3span bridge at Nkalagu- Ehamufu Road to the Government	20,000,000.00	-	-	0.0%	20,000,000.00
023400100100 - Ministry of Works and Transport Construction of 4 span Bridge across Esu River along the proposed Uburu-	20,000,000.00	-	-	0.0%	20,000,000.00
023400100100 - Ministry of Works and Transport Construction of 2No 2span Bridge along Ishieke- Odumoke road in Ebonyi	200,000,000.00	-	-	0.0%	200,000,000.00
, , , , , , , , , , , , , , , , , , , ,		· ·	-		

023400100100 - Ministry of Works and Transport Umuchima-Enuebor road (6km)	50,000,000.00	-	_ 1	0.0%	50,000,000,00
023400100100 - Ministry of Works and Transport Revival of Pontoon at Oziza Afikpo North L.G.A	200,000,000.00	-	_	0.0%	200,000,000.00
023400100100 - Ministry of Works and Transport Installation of 20 nos. Solar Power Bus Stop Shelter at designated areas of	200,000,000.00			0.0%	200,000,000.00
023400100100 - Ministry of Works and Transport Construction of Iyere Flyover Bridge in Afilippo South LGA	100,000,000.00	20,747,500.00	261,813,280.35	261.8%	- 161,813,280.35
023400100100 - Ministry of Works and Transport Uburu-Okposi Drains and Median	50,000,000.00	12,099,680.00	12,099,680.00	24.2%	37,900,320.00
023400100100 - Ministry of Works and Transport Construction of Ehimehi River Bridge	30,000,000.00	12,099,660.00	12,099,660.00	0.0%	30,000,000.00
023400100100 - Ministry of Works and Transport Game House at Camp David Estate	50,000,000.00	28,247,988.10	28,247,988.10	56.5%	21,752,011.90
023400100100 - Ministry of Works and Transport Game House at Medical College	50,000,000.00	5,612,360.00	5,612,360,00	11.2%	44,387,640.00
023400100100 - Ministry of Works and Transport Construction of Timber Shade flyover Afikpo	300,000,000.00	3,612,360.00	3,012,300.00	0.0%	300,000,000.00
023400100100 - Ministry of Works and Transport Abakaliki Internal Roads	500,000,000.00	385,451,200.00	432,099,700,00	86.4%	67,900,300.00
023400100100 - Ministry of Works and Transport Other Roads Interventions in Ebonyi State	2,000,000,000.00	686,018,752.34	1,991,359,994.77	99.6%	8,640,005.23
023400100100 - Ministry of Works and Transport Construction of Bridges across the state	300,000,000.00	36,320,000.00	299,180,631.05	99.7%	819,368.95
023400100100 - Ministry of Works and Transport Construction of Roundabouts across the state	100,000,000.00	36,320,000.00	128,711,200.45	128.7%	- 28,711,200,45
023400100100 - Ministry of Works and Transport Acceliary concrete works at Tyere Flyover	50,000,000.00	-	120,/11,200.43	0.0%	50,000,000.00
023400100100 - Ministry of Works and Transport Accellary concrete works at Tyere Privoter	500,000,000.00	-	-	0.0%	500,000,000.00
023400100100 - Ministry of Works and Transport Construction of Nobo Road (5km)	200,000,000.00			0.0%	200,000,000.00
023400100100 - Ministry of Works and Transport Construction of Ngoo Road (Skrif) 023400100100 - Ministry of Works and Transport Amasiri-Owutu-Ebunwuna-Nguzu Road	150,000,000.00	-	-	0.0%	150,000,000.00
023400100100 - Ministry of Works and Transport Construction of Hause quarters flyover, Abakaliki	200,000,000.00		96,955,594.70	48.5%	103,044,405.30
023400100100 - Ministry of Works and Transport Ogwuma Edda Retaining wall, Earthwork Mini Estate, Roads, drains and U	1,000,000,000.00	292,596,569,43	685,446,379,43	68.5%	314,553,620.57
023400100100 - Ministry of Works and Transport Dualization of Agba to Uburu Road	500,000,000.00	292,390,309.43	- 003/440/3/9.43	0.0%	500,000,000.00
023400100100 - Ministry of Works and Transport Dualization of Amasiri to Uturu boundary	500,000,000.00	-	-	0.0%	500,000,000.00
023400100100 - Ministry of Works and Transport Contruction of Ndiochimba street/Road, Abakaliki	300,000,000.00	-	-	0.0%	300,000,000.00
023400100100 - Ministry of Works and Transport Construction of Akpoha Bridge	400,000,000.00	-	-	0.0%	400,000,000.00
023400100100 - Ministry of Works and Transport Construction of Ezillo Bridge	400,000,000.00	-	_	0.0%	400,000,000.00
023400100100 - Ministry of Works and Transport Construction of Internal roads in Uburu	800,000,000.00	276,945,126.53	878,765,367.28	109.8%	- 78,765,367.28
023400100100 - Ministry of Works and Transport Construction of Mgbom road	100,000,000.00	2/0,943,120.33	42,449,567.50	42.4%	57,550,432.50
023400100100 - Ministry of Works and Transport Construction of Eke road, Ugwulangwu	100,000,000.00	30,000,000.00	30,000,000,00	30.0%	70,000,000,00
023400100100 - Ministry of Works and Transport Construction of Mmebeowa road Okposi	100,000,000.00	50,000,000.00	159,511,117.50	159.5%	- 59,511,117,50
023400100100 - Ministry of Works and Transport Construction of Eke road, Okposi Okwu	100,000,000.00	-	139,311,117.30	0.0%	100,000,000.00
023400100100 - Ministry of Works and Transport Construction of Ukwuinyima Agalegu-Nwakpu-Chankwu road, Ikwo	500,000,000.00	-	_	0.0%	500,000,000.00
023400100100 - Ministry of Works and Transport Completion of New Stadium at Centenary CityThird phase to completion of	3,000,000,000.00	166,798,337.08	1,476,525,544.58	49.2%	1,523,474,455.42
023400400100 - Ebonyi State Road Maintenance Rehabilitation of state Roads/Streets within the State	200,000,000.00	62,771,763.75	185,702,608.14	92.9%	14,297,391,86
023400400100 - Ebonyi State Road Maintenance Reaphalting of major roads in Abakaliki and other parts of the State	2,300,000,000.00	44,163,089.95	124,375,401.35	5.4%	2,175,624,598.65
023600100100 - Ministry of Culture and Tourism Construction of Children's park at Centenary City	20,000,000.00	- 11,103,003.33	-	0.0%	20,000,000.00
023600100100 - Ministry of Culture and Tourism Completion of 1No. On-going cultural centre in Onicha.	2,000,000.00	-	_	0.0%	2,000,000.00
023600100100 - Ministry of Culture and Tourism Purchase of 1No Computer for office of the Ho. Commissioer	200,000.00			0.0%	200,000,00
023600100100 - Ministry of Culture and Tourism Purchase of 1No Printers and Accessories for Commissioer's office	100,000.00	-	_	0.0%	100,000,00
023600100100 - Ministry of Culture and Tourism Purchase of 1No Photocopying Machine for office use	700,000.00	-		0.0%	700,000.00
023600100100 - Ministry of Culture and Tourism Purchase of 27HP KVA Generator in Centenary City, Abakaliki	3,000,000.00	-	_	0.0%	3,000,000,00
023600100100 - Ministry of Culture and Tourism Rehabilitation and reconstruction of the following sites: Palace of Ezeogo II	2,000,000.00	-		0.0%	2,000,000.00
023600100100 - Ministry of Culture and Tourism Construction of Archival Complex, Administrative Office, Repair workshop	1,000,000.00	-		0.0%	1,000,000,00
023600100100 - Ministry of Culture and Tourism Renovation of Amusement and Fatilami Abubakar Parks to a befiting stand	4,000,000.00	-	_	0.0%	4,000,000.00
023600100100 - Ministry of Culture and Tourism Construction of Pedestrian bridge to link Amusement and Fatilami Abubaka	5,000,000.00	_		0.0%	5,000,000.00
023600100100 - Ministry of Culture and Tourism Construction of Recreation Park beside Tyere flyover bridge in Edda, Afligo	10,000,000.00	-		0.0%	10,000,000.00
025000100100 - Fiscal Responsibility Commission Purchase of 1No. 10KVA Gen. Set (power) for office use	1,150,000.00	-	_	0.0%	1,150,000.00
025000100100 - Fiscal Responsibility Commission Purchase of 2 sets of computers for office use.	550,000.00	-	_	0.0%	550,000.00
025000100100 - Fiscal Responsibility Commission Procurement of office tables and chairs for Commission's use	1,500,000.00	-	_	0.0%	1,500,000.00
025000100100 - Fiscal Responsibility Commission Installation of ICT, web based application/data base interactive site, for Di	500,000.00	-	-	0.0%	500,000.00
025000100100 - Fiscal Responsibility Commission Purchase of 2No. Computer Printer for office of the Executive Secretary	200,000.00	-	_	0.0%	200,000.00
02500100100 - Fiscal Responsibility Commission Purchase of 1No. Photocopier for office of the Executive Secretary	250,000,00	-	_	0.0%	250,000.00
		I		*.*,*	

025200100100 - Ministry of Water Resources	Construction of Ivo Water Scheme project.	1,000,000,000.00	70,000,000.00	203,895,321.15	20.4%	796,104,678.85
025200100100 - Ministry of Water Resources	Procurement of water treatment chemicals, laboratory equipments and re	5,000,000.00	-	-	0.0%	5,000,000.00
025200100100 - Ministry of Water Resources	Relaying of water pipelines in Abakaliki metropolis.	25,000,000.00	-	-	0.0%	25,000,000.00
025200100100 - Ministry of Water Resources	Rehabilitation/ maintenance of Water Schemes: Ogberehi, Uburu, Akaeze	10,000,000.00	-	307,634,560.80	3076.3%	- 297,634,560.80
025200100100 - Ministry of Water Resources	Further works on Oferekpe to Abakaliki Main transmission pipeline.	5,000,000.00	-	-	0.0%	5,000,000.00
025200100100 - Ministry of Water Resources	Further works on Oferekpe Water Treatment plant Provision of tower, lab	5,000,000.00	-	-	0.0%	5,000,000.00
025200100100 - Ministry of Water Resources	Water supply to International Market and Centenary City.	5,000,000.00	-	-	0.0%	5,000,000.00
025200100100 - Ministry of Water Resources	State wide Water Reticulation Pipeline network	6,000,000.00	-	-	0.0%	6,000,000.00
025200100100 - Ministry of Water Resources	Construction of water Reservoir in Idda (Isicha Area) Community.	2,000,000.00	-	-	0.0%	2,000,000.00
025200100100 - Ministry of Water Resources	Reticulation of water in Idda (Isicha	2,000,000.00	-	-	0.0%	2,000,000.00
025200100100 - Ministry of Water Resources	Drilling of water Boreholes in each Community in the 13 LGAs (Solar Powe	10,000,000.00	-	12,405,500.00	124.1%	- 2,405,500.00
025200100100 - Ministry of Water Resources	Water Consumer enumeration survey and metering of houses	1,000,000.00	-	-	0.0%	1,000,000.00
025200100100 - Ministry of Water Resources	Building of water Laboratory and Equipment	5,000,000.00	-	-	0.0%	5,000,000.00
025200100100 - Ministry of Water Resources	Water analysis test of Boreholes	1,000,000.00	-	-	0.0%	1,000,000.00
025200100100 - Ministry of Water Resources	Rehabilitation/ maintenance of Ezillo water scheme including the fencing d	5,000,000.00	-	-	0.0%	5,000,000.00
025200100100 - Ministry of Water Resources	Construction of water Treatment Chemicals warehouse at Ezillo Water Sc	5,000,000.00	-	-	0.0%	5,000,000.00
025200100100 - Ministry of Water Resources	Construction of 5000m3 reinforced concrete Tank at Ugwulangwu	5,000,000.00	-	-	0.0%	5,000,000.00
025200100100 - Ministry of Water Resources	Construction of the 800mm Ukawu to Ugwulangwu, water pipeline	10,000,000.00	-	-	0.0%	10,000,000.00
025200100100 - Ministry of Water Resources	Water pipeline reticulation in parts of Ohaozara LGA	5,000,000.00	-	-	0.0%	5,000,000.00
025200100100 - Ministry of Water Resources	Construction of water Reservoir at Centinary City.	5,000,000.00	-	-	0.0%	5,000,000.00
025200100100 - Ministry of Water Resources	Purchase of water Equipment	5,000,000.00	-	-	0.0%	5,000,000.00
025200100100 - Ministry of Water Resources	Rehabilitation of Sakamori Line	5,000,000.00	-	-	0.0%	5,000,000.00
025200100100 - Ministry of Water Resources	Rehabilitation/maintenance of Uburu water scheme	5,000,000.00	-	14,662,667.50	293.3%	- 9,662,667.50
025200100100 - Ministry of Water Resources	Rehabilitation/maintenance of old Abakaliki water scheme	2,000,000.00	-	-	0.0%	2,000,000.00
025200100100 - Ministry of Water Resources	Ukawu Water Project Scheme	10,000,000,00	-	-	0.0%	10,000,000.00
025200100100 - Ministry of Water Resources	Procurement of 3nos global positioning system equipment for water surve	2,000,000.00	-	-	0.0%	2,000,000.00
025200100100 - Ministry of Water Resources	Rehabilitation of 100nos non-functional boreholes across the state	10,000,000,00	9,000,000,00	9,000,000,00	90.0%	1,000,000,00
025200100100 - Ministry of Water Resources	Partnership for expanded water supply sanitation and hygiene (PE)	5,000,000.00		· · -	0.0%	5,000,000.00
025200100100 - Ministry of Water Resources	Procurement of boreholes spare parts and components	5,000,000.00	-	-	0.0%	5,000,000.00
025200100100 - Ministry of Water Resources	Rehabilitation of Drilling equipment including all field vehicles	10,000,000.00	-	-	0.0%	10,000,000.00
025200100100 - Ministry of Water Resources	Drilling of 5nos hand pump boreholes(water supply) in Agalegu Communit	6,000,000.00		-	0.0%	6,000,000.00
025200100100 - Ministry of Water Resources	Provision of 3nos motorized boreholes in Amuzu Community in Ezza South	6,000,000,00	-	-	0.0%	00,000,000,0
025200100100 - Ministry of Water Resources	Drilling of 5nos hand pump borehole in Igbara Community Ebunwana Afik	6,000,000.00	-	-	0.0%	6,000,000.00
025200100100 - Ministry of Water Resources	Purchase of 1No. Cash tank	1,000,000.00			0.0%	1,000,000.00
025200100100 - Ministry of Water Resources	Purchase of 7No. Steel Cabinet for office use	700,000.00	_	_	0.0%	700,000,00
025200100100 - Ministry of Water Resources	Purchase of 10No. Standing fan for office use	300,000.00			0.0%	300,000.00
025200100100 - Ministry of Water Resources	Purchase 6No. Air Conditioner for office use	1,350,000.00	_	-	0.0%	1,350,000.00
025200100100 - Ministry of Water Resources	Purchase of 5No. Radio Set for office use	500,000,00	-		0.0%	500,000,00
025200100100 - Ministry of Water Resources	Purchase of Office furniture and fittings for office of the Commissioner and	700,000.00	_	- 1	0.0%	700,000.00
025200100100 - Ministry of Water Resources	Purchase of 7No. Stabilizer for office use	300,000.00	-	- 1	0.0%	300,000,00
025200100100 - Ministry of Water Resources	Purchase of 2No. Computer sets for Office of the Commissioner and Perm	400,000.00	_	_	0.0%	400,000.00
025200100100 - Ministry of Water Resources	Purchase of 1No. Photocopying Machine for Commissioer's Office	750,000.00	_	_	0.0%	750,000.00
025210300100 - EB-RUWASSA	Implementation of Water, Sanitation and Hygiene (WASH) in the 13 LGAs	50,000,000.00			0.0%	50,000,000.00
	DCOMPLETION OF CENTENARY CITY SECRETARIAT	50,000,000.00	22,024,902.00	22,024,902.00	44.0%	27,975,098.00
, ,	DiFurnishing of Offices for Ministry of Housing and Urban Development	5,000,000.00	22,024,902.00	22,024,902.00	0.0%	5,000,000.00
	Di Rehabilitation of new Government House Building, Governor's (Lodge & Of	50,000,000.00		207,710,214.20	415.4%	- 157,710,214,20
	Differnational or new Government House Building, Governor stabling a Cil	20,000,000.00	12,429,650.00	12,429,650.00	62.1%	7,570,350.00
025300100100 - Ministry of Housing and Urban I		20,000,000.00	12,429,630.00	28,308,319.00	141.5%	- 8,308,319.00
025300100100 - Ministry of Housing and Urban I		5,000,000.00		28,308,319.00	0.0%	5,000,000.00
025300100100 - Ministry of Housing and Urban I		5,000,000.00		-	0.0%	5,000,000.00
022300100100 - Pilling y of roughly and Orban I	Deficition Countries and State	5,000,000.00	-	-	0.090	3,000,000.00

025300100100 - Ministry of Housing and Urban Di Rehabilitation of New Exco Chambers Building	5,000,000.00	51,246,600.00	52,351,200.00	1047.0%	- 47,351,200,00
025300100100 - Ministry of Housing and Urban D. Her Excellency's New office	5,000,000.00	31,246,600.00	1,768,375.00	35.4%	3,231,625.00
025300100100 - Ministry of Housing and Orban DiInternal and External fencing of the New Government House	10,000,000,00		1,766,373.00	0.0%	10.000.000.00
025300100100 - Ministry of Housing and Urban Di Rehabilitation of New Government House Chapel & Banquet Hall	5,000,000.00	<u> </u>	-	0.0%	5,000,000.00
025300100100 - Ministry of Housing and Orban Di Construction of one Storey Building at new Prison extension Block A1 2No.	20,000,000.00	-	-	0.0%	20,000,000,00
025300100100 - Ministry of Housing and Orban Di Construction of one storey building at new Prison extension Block C 2Nos.	20,000,000.00	<u>-</u>		0.0%	20,000,000.00
025300100100 - Ministry of Housing and Orban Di Construction of Concrete Line Drain at Abakaliki Prison	20,000,000.00		-	0.0%	20,000,000.00
025300100100 - Ministry of Housing and Orban DiRehabilitation of Shopping Mall	10,000,000.00		17,985,353,64	179.9%	- 7,985,353,64
025300100100 - Ministry of Housing and Urban Di Agugwu Church, Uburu	100,000,000.00	95,179,965.00	151,914,787.21	151.9%	- 51,914,787.21
025300100100 - Ministry of Housing and Urban Di Construction of new Buildings, in new Government House, Abakaliki	50,000,000.00	-	-	0.0%	50,000,000,00
025300100100 - Ministry of Housing and Orban Di Development of new Housing units for Civil and Public Servants at Centena	1,000,000,000.00	-	-	0.0%	1,000,000,000.00
026000100100 - Ministry of Lands and Survey Acquisition of lands for: i. Federal Government Assisted New National Hou	85,000,000.00	-		0.0%	85,000,000.00
026000100100 - Ministry of Lands and Survey Payment of compensation: i. Outstanding, ii. New Acquisition	300,000,000.00	25,209,575.00	50,903,811.00	17.0%	249,096,189.00
026000100100 - Ministry of Lands and Survey Installation of Automation machine for office use	40,000,000.00	709,500.00	2,897,125.00	7.2%	37,102,875.00
026000100100 - Ministry of Lands and Survey Demolition and Clearing of site for Government projects	10,000,000.00	709,300.00	35,553,775.15	355.5%	- 25,553,775.15
026000100100 - Ministry of Lands and Survey System Upgrading of Automation	200,000,000.00	-	55,555,775.15	0.0%	200,000,000,00
026000100100 - Ministry of Lands and Survey System opgrating of Addonation System opgrating opgr	10,000,000,00		-	0.0%	10,000,000,00
026000100100 - Ministry of Lands and Survey Purchase of Catographic and printing machine for Town Planning	5,000,000.00			0.0%	5,000,000.00
026000200100 - Office of the Surveyor-General Procurement of 1No. digital survey equipment.	6,000,000.00	-	-	0.0%	6,000,000.00
026000200100 - Office of the Surveyor-General Digitalization and upgrading of Analogue Maps/plans in Abakaliki.	6,000,000.00	-	-	0.0%	0,000,000,00
026000200100 - Office of the Surveyor-General Densification/ establishment of control in Abakaliki urban	4,000,000.00	-	-	0.0%	4,000,000.00
026000200100 - Office of the Surveyor-General Perimeter/Percellation/ survey of newly acquired areas in Abakaliki.	2,000,000.00			0.0%	2,000,000.00
026000200100 - Office of the Surveyor-General Mapping out of Ezillo & Ezza Ezillo; creating Roads & Other Services	1,000,000.00		_	0.0%	1,000,000.00
026000200100 - Office of the Surveyor-General Support programme for the Ezillo, Ezza ezillo Resettlement Via; Residentia	1,000,000.00		-	0.0%	1,000,000.00
026000200100 - Office of the Surveyor-General Digitalization of all Government Layout with Geographical Information Syst	4,000,000.00		_	0.0%	4,000,000.00
026000200100 - Office of the Surveyor-General Re-establishment of beacon in Zone 16 & 17 at Ochudo City removed by the	1,000,000.00		4,050,958.00	405.1%	- 3,050,958.00
026000200100 - Office of the Surveyor-General Parcellation Survey of Ndjofutu Community Layout at Idoeacu Izzi L. G. A.	1,000,000.00	_	- 170507550:00	0.0%	1,000,000,00
026000200100 - Office of the Surveyor-General Re - establishment of Juju Hill at Adoaja Community, Abakaliki,	500,000.00	_	- 1	0.0%	500,000.00
026000200100 - Office of the Surveyor-General Re - establishment of damaged beacons at Zone 23 at Centenary City	500,000.00	_	_	0.0%	500,000.00
026000200100 - Office of the Surveyor-General Boundary demarcation at Isu Achara Okika Ntiabo in Onicha LGA.	500,000.00	_	-	0.0%	500,000.00
026000200100 - Office of the Surveyor-General Processing of files of City- Center Estate and Salt City Estate for C of O.	1,000,000.00	_		0.0%	1,000,000.00
026000200100 - Office of the Surveyor-General Perimeter Survey of Family Homes Funds' Lands at Airport Onueke and Ur	500,000,00	-		0.0%	500,000,00
026000200100 - Office of the Surveyor-General Production of digital administrative map of Ebonyi State	3,000,000.00	-	-	0.0%	3,000,000.00
026000300100 - Ebonyi State Land Information S Sensitization and enumeration (Operational Cost)	50,000,000.00	-		0.0%	50,000,000.00
026600100100 - Ministry of Project Monitoring an Project intervention in MDAs	20,000,000.00	_	- 1	0.0%	20,000,000.00
026600100100 - Ministry of Project Monitoring an Purchase of 1No.Toyota Hilux for the Hon. Commissioner	30,000,000.00	-		0.0%	30,000,000.00
026600100100 - Ministry of Project Monitoring an Purchase of 2No. Desktop Computer sets for office use	500,000,00	-	-	0.0%	500,000,00
026600100100 - Ministry of Project Monitoring an Rehabilitation of Water fountains	10,000,000.00	_	-	0.0%	10,000,000.00
026600100100 - Ministry of Project Monitoring an Purchase of Office Furniture	1,500,000,00	-		0.0%	1,500,000,00
026600100100 - Ministry of Project Monitoring an Project Consultancy Fees	5,000,000.00	-	-	0.0%	5,000,000.00
026700100100 - Ministry of Infrastructural Develo Construction of Airport Tarmac, Earthwork and Pavement	1,000,000,000.00	43,217,600.44	996,261,968.42	99.6%	3,738,031.58
026700100100 - Ministry of Infrastructural Develo Construction of Airport Terminal Building	1,000,000,000.00	259,543,204.19	957,983,653.59	95.8%	42,016,346.41
026700100100 - Ministry of Infrastructural Develo Procurement of Airport Equipment	2,000,000,000.00	747,529,461.27	1,071,336,402.53	53.6%	928,663,597.47
026700100100 - Ministry of Infrastructural Develo Construction of Airport Runway and Taxi way	500,000,000.00	155,938,631.50	494,154,856.97	98.8%	5,845,143.03
026700100100 - Ministry of Infrastructural Develo Construction of other Ancillary works at the Airport	500,000,000.00	104,689,102.88	486,450,551.13	97.3%	13,549,448.87
026700100100 - Ministry of Infrastructural Develo Airport Terminal Air conditioners	50,000,000.00	,	,	0.0%	50,000,000.00
026700100100 - Ministry of Infrastructural Develo Airport Fence	100,000,000.00	-	1,500,000.00	1.5%	98,500,000.00
026700100100 - Ministry of Infrastructural Develo Other Buildings	200,000,000.00	21,185,815.77	194,451,847.77	97.2%	5,548,152.23
026700100100 - Ministry of Infrastructural Develor Repair of Plants & Heavy Equipment	100,000,000.00	23,023,941.50	99,054,767.75	99.1%	945,232.25
026700100100 - Ministry of Infrastructural Develo Airport Power	200,000,000.00	10,022,974.68	38,022,974.68	19.0%	161,977,025.32
	,,	,,	,,		,,

026700100100 - Ministry of Infrastructural Develo Airport CCTV	100,000,000.00			0.0%	100,000,000.00
026700100100 - Ministry of Infrastructural Develor Roads, Drians and Canals at Airport	250,000,000.00	_	358,429,690.89	143.4%	- 108,429,690.89
026900100100 - Ministry of Market Development Establishment of one Ultra-Modern Regional Market per Senatoral Zone in	20,000,000.00		667,738,912,63	3338.7%	- 647,738,912,63
026900100100 - Ministry of Market Development Development of Koirikpiri and Ekeaba Market, 18Nos, Block each with 3Nos	10,000,000.00		007,730,912.03	0.0%	10,000,000.00
026900100100 - Ministry of Market Development Completation of Shops @ Lot One & Open spaces for sales @ St. Margret	10,000,000.00	9.021,545,42	9,021,545.42	90,2%	978,454.58
026900100100 - Ministry of Market Development (Water Supply, drilling and renovation of existing borehole	10,000,000.00	9,021,343.42	9,021,343.42	0.0%	10,000,000,00
026900100100 - Ministry of Market Development Extention of electricity into the shops at lo1, 1,2,3,4, & 5 in Margret Umah	5,000,000.00	-	-	0.0%	5,000,000.00
026900100100 - Ministry of Market Development Purchase of 2Nos desktop Computers for office use	400,000.00	-	-	0.0%	400,000.00
026900100100 - Ministry of Market Development Purchase of 1No. Scanner for the Permanent Secretary	100,000.00	-	-	0.0%	100,000.00
026900100100 - Ministry of Market Development, Purchase of 1No. Scanner for the Permanent Secretary	200,000.00	-	-	0.0%	200,000.00
	· · · · · · · · · · · · · · · · · · ·		-		
026900100100 - Ministry of Market Development Purchase of 2Nos. Photocopying Machines	750,000.00		-	0.0%	750,000.00
026900100100 - Ministry of Market Development Purchase & Installation of Electronics Product Line Description at the Main	1,000,000.00	-	-	0.0%	1,000,000.00
026900100100 - Ministry of Market Development Purchase of 3Nos. Steel Cabinet @ N200,000 for office use	600,000.00			0.0%	600,000.00
026900100100 - Ministry of Market Development Purchase of 1No. Steel Security Safe	150,000.00	-	-	0.0%	150,000.00
026900100100 - Ministry of Market Development Purchase of 2Nos. Radio sets	20,000.00	-	-	0.0%	20,000.00
026900100100 - Ministry of Market Development Purchase of 2Nos. walkie-takie @ N25,000	50,000.00	-	-	0.0%	50,000.00
026900100100 - Ministry of Market Development Purchase of 5Nos. Ceiling Fan @ N20,000 for office use	100,000.00	-	-	0.0%	100,000.00
026900100100 - Ministry of Market Development Purchase of 5Nos 1.5watts, Air conditioner Split Unit @ N250,000 for office	1,500,000.00	-	-	0.0%	1,500,000.00
026900100100 - Ministry of Market Development Purchase of Window blindings (Lump Sum)	200,000.00	-	-	0.0%	200,000.00
026900100100 - Ministry of Market Development Purchase of 3Nos. UPS @ N30,000 for the office	60,000.00	-	-	0.0%	60,000.00
026900100100 - Ministry of Market Development Purchase of 2Nos. Plasma Television Sets for office use	300,000.00	-	-	0.0%	300,000.00
026900100100 - Ministry of Market Development Completion of International Market for over 20,000 Traders to have Shop	40,570,000.00	34,053,391.83	35,338,391.83	87.1%	5,231,608.17
026900100100 - Ministry of Market Development Asphalting of Lot i , ii & iii road networks @ St. Margret Umahi Internation	30,000,000.00	-	-	0.0%	30,000,000.00
026900100100 - Ministry of Market Development Renovation of drainages across the 5Lots in Margaret Umahi Int'l market	9,000,000.00	-	-	0.0%	9,000,000.00
026900100100 - Ministry of Market Development Completion of fencing of Abakaliki Integrated Building Materials Market	10,000,000.00	-	-	0.0%	10,000,000.00
026900100100 - Ministry of Market Development SDG State Counterpart Fund (GCCC) for 2023	50,000,000.00	-	-	0.0%	50,000,000.00
027200100100 - Ministry of Solid Mineral Develop Investigation and Development of the Coal, and other mineral deposits	5,000,000.00	-	-	0.0%	5,000,000.00
027200100100 - Ministry of Solid Mineral Develop Purchase of office furniture and fitting: i. Office tables & Chairs	2,000,000.00	-	-	0.0%	2,000,000.00
027200100100 - Ministry of Solid Mineral Develop Acquisition of Exploration, Licence/ Annual Service Charges	10,000,000.00	-	-	0.0%	10,000,000.00
027200100100 - Ministry of Solid Mineral Develop Reconnaissance Surveys of identified Mineral sets for more minerals disco	5,000,000.00	-	-	0.0%	5,000,000.00
027200100100 - Ministry of Solid Mineral Develop Domestication of Integrated Automated Interactive Solid Mineral portal (IA	1,000,000.00	-	-	0.0%	1,000,000.00
027200100100 - Ministry of Solid Mineral Develop Procurement of exploration equipment GPS, ABEM terameter, IP solution,	8,000,000.00	-	-	0.0%	8,000,000.00
027200100100 - Ministry of Solid Mineral Develop Geological study for the salt deposit and other mineral resources.	5,000,000.00	-	-	0.0%	5,000,000.00
027200100100 - Ministry of Solid Mineral Develop Establishment of plant for production of limestone granules for further pro	5,000,000.00	-	-	0.0%	5,000,000.00
027300100100 - Ministry of Trade and Investmen Purchase of 1No. Generator Set	250,000.00	-	-	0.0%	250,000.00
027300100100 - Ministry of Trade and Investmen Purchase of Furniture for the office	500,000.00	-	-	0.0%	500,000.00
027300100100 - Ministry of Trade and Investmen Rehabilitation of office building	2,000,000.00	-	-	0.0%	2,000,000.00
027300100100 - Ministry of Trade and Investmen Completion of Estates and Parks	100,000,000.00	-	204,429,886.88	204.4%	- 104,429,886.88
031801100100 - Judicial Service Commission Purchase of office furniture and Fittings	5,000,000.00	-	-	0.0%	5,000,000.00
031801100100 - Judicial Service Commission Purchase of 4No. Refrigerators for office use	1,000,000.00	-	-	0.0%	1,000,000.00
031801100100 - Judicial Service Commission Construction of our uncompleted Office Building	10,000,000.00	500,000.00	4,500,000.00	45.0%	5,500,000.00
031801100100 - Judicial Service Commission Rehabilitation/Renovation of office buildings	4,300,000.00	-	-	0.0%	4,300,000.00
031801100100 - Judicial Service Commission Rehabilitation of Power Generating Plants	500,000.00	500,000.00	500,000.00	100.0%	-
031801100100 - Judicial Service Commission Purchase of 2Nos Double Turkey Doors (Iron)	350,000.00			0.0%	350,000.00
031801100100 - Judicial Service Commission Purchase of 3No. Computer Printers	1,500,000.00	1,500,000.00	1,500,000.00	100.0%	-
031801100100 - Judicial Service Commission Purchase of 8Nos, Air Conditioners for office use	2,500,000.00			0.0%	2,500,000.00
031801100100 - Judicial Service Commission Purchase of 8No.Tv Sets for office use	2,000,000.00	2,000,000.00	2,000,000.00	100.0%	-
031801100100 - Judicial Service Commission Purchase of 3No. Motorcyles	1,350,000.00			0.0%	1,350,000.00
031801100100 - Judicial Service Commission Purchase of 10No, Steel Cabinets for office use	1,500,000.00	1,500,000.00	1,500,000.00	100.0%	-
031805100100 - State High Court Construction and furnishing of Staff Canteen	50,000,000.00		-	0.0%	50,000,000.00
		I			

03100F100100 Cht I lint Cot	Construction of Exhibit Halls	60,000,000.00			0.0%	60,000,000,00
031805100100 - State High Court 031805100100 - State High Court			25 (01 227 00	25 (01 227 00	118.7%	
	Rehabilitation of the entire Administrative Block at the Judiciary Headquar	30,000,000.00 12,500,000,00	35,601,337.86	35,601,337.86	0.0%	- 5,601,337.86 12,500,000,00
031805100100 - State High Court 031805100100 - State High Court	Procurement of 25 No Gen. Sets for Out Station Courts Procurement of 20No. Gen Sets for Judges Residence	12,000,000.00		-	0.0%	12,000,000.00
			-	-		
031805100100 - State High Court	Procurement of 2 No Workshop Projectors	2,000,000.00	-	-	0.0%	2,000,000.00
031805100100 - State High Court	Completion/Rehabilitation of: i. Magistrate's quarters at Afikpo and Onuek	20,000,000.00			0.0%	20,000,000.00
031805100100 - State High Court	Procurement of 60 Nos UPS and Stabilizer for office use	5,000,000.00	-	-	0.0%	5,000,000.00
031805100100 - State High Court	Sinking of 7No. Motorized water boreholes at the 7 Divions at Abakaliki, A	10,000,000.00	-	-	0.0%	10,000,000.00
031805100100 - State High Court	Purchase of court room furniture and fittings for 8 High Courts at Abakalik	40,000,000.00	-	-	0.0%	40,000,000.00
031805100100 - State High Court	Procurement of 60 Nos Laptop computers with e-law reports for Judges, N	20,000,000.00	-		0.0%	20,000,000.00
031805100100 - State High Court	Purchase of office furniture and fittings for Judges' and Magistrates' cham	50,000,000.00	-	12,212,000.00	24.4%	37,788,000.00
031805100100 - State High Court	Publication of Laws of Ebonyi State and selected Landmark judgements of	20,000,000.00	-	-	0.0%	20,000,000.00
031805100100 - State High Court	Procurement of 25 Nos Desktop Computers for office use	5,000,000.00	-	-	0.0%	5,000,000.00
031805100100 - State High Court	Construction of Residential Houses for Judges (Housing Loans)	100,000,000.00	-	-	0.0%	100,000,000.00
031805100100 - State High Court	Construction of Residential Houses for Magistrates (Housing Loans)	71,376,653.76	-	-	0.0%	71,376,653.76
031805100100 - State High Court	Procurement of 13 Prado Jeeps for Judges	60,000,000.00	-	151,575,000.00	252.6%	- 91,575,000.00
031805100100 - State High Court	Furnishing of Judiciary Clinic	50,000,000.00	-	-	0.0%	50,000,000.00
031805100100 - State High Court	Furnishing of the New Office Complex of Judiciary at the Centenary City	165,123,346.24	175,298,095.08	175,298,095.08	106.2%	- 10,174,748.84
031805100100 - State High Court	Furnishing/Full Automation of the Judiciary Library	15,000,000.00	-	-	0.0%	15,000,000.00
031805100100 - State High Court	Equiping and Furnishing of a Befitting and Functional ICT	10,000,000.00	-	-	0.0%	10,000,000.00
031805100100 - State High Court	Procurement of 1 Hilux Bus	80,000,000.00	83,850,000.00	83,850,000.00	104.8%	- 3,850,000.00
031805100100 - State High Court	Procurement and Installation of Public Address System for Hon. CJ's Court	10,000,000.00	-	-	0.0%	10,000,000.00
031805100100 - State High Court	Construction/Furnishing of the Multi-Door Court House of the Judiciary	100,000,000.00	-	-	0.0%	100,000,000.00
031805100100 - State High Court	Procurement/Installation of CCTV Security Camera Services in all High Co	50,000,000.00	-	-	0.0%	50,000,000.00
031805100100 - State High Court	Procurement/Installation of Solar Power at High Court Complex	25,000,000.00	-	-	0.0%	25,000,000.00
031805100100 - State High Court	Procurement/Installation of Solar Power at CJ's Official Residence	12,000,000.00	-	-	0.0%	12,000,000.00
031805100100 - State High Court	Equiping of Affidavit Centre at Judiciary Headquarters	15,000,000.00	-	-	0.0%	15,000,000.00
031805200100 - Customary Court of Appeal	Construction of 8Nos Court Halls in Ivo, Ebonyi, Afikpo South, Afikpo North	144,000,000.00	-	-	0.0%	144,000,000.00
031805200100 - Customary Court of Appeal	Rehabilitation of 8No.court halls in Iboko, Isu, Ishingbo, Amaezekwe Ezillo	40,000,000.00	-	-	0.0%	40,000,000.00
031805200100 - Customary Court of Appeal	Purchase of Office Furniture and Fittings, tables, seats and cabinet shelves	10,000,000.00	-	3,000,000.00	30.0%	7,000,000.00
031805200100 - Customary Court of Appeal	Construction of Staff/Visitors convenience house.	3,000,000.00	-	-	0.0%	3,000,000.00
031805200100 - Customary Court of Appeal	Renovation of Mgbo, Oshiri, Isu,Onicha and Abakaliki Customary Court Hal	20,000,000.00	-	-	0.0%	20,000,000.00
031805200100 - Customary Court of Appeal	Purchase of current Law reports and Law books for the CCA Law Library	1,500,000.00	-	-	0.0%	1,500,000.00
031805200100 - Customary Court of Appeal	Purchase of 10No. Computer Printer for office use	2,500,000.00	-	-	0.0%	2,500,000.00
031805200100 - Customary Court of Appeal	Purchase of 10No. Laptop Computers for Judges and Directors	10,000,000.00	-	-	0.0%	10,000,000.00
031805200100 - Customary Court of Appeal	Rehabilitation/Repairs of Office Buildingsat the CCA Headquarters, Abakali	2,000,000.00	-	-	0.0%	2,000,000.00
031805200100 - Customary Court of Appeal	Pruchase of 1No. Toyota Hilux Van for Inspectorate	37,000,000.00	-	-	0.0%	37,000,000.00
031805200100 - Customary Court of Appeal	Furnishing of the New President's Official Residence	40,000,000.00	19,000,000.00	22,000,000.00	55.0%	18,000,000.00
031805200100 - Customary Court of Appeal	Furnishing of the New President's Office Head quarters	10,000,000.00	-	3,000,000.00	30.0%	7,000,000.00
031805200100 - Customary Court of Appeal	Perimeter fencing of 10No. Customary Courts	56,000,000.00	-	-	0.0%	56,000,000.00
031805200100 - Customary Court of Appeal	Construction of modern Car Park for Judges at Headquarters	10,000,000.00	-	-	0.0%	10,000,000.00
031805200100 - Customary Court of Appeal	Purchase of 1N0 MICANO Generator 200 KVA	14,000,000.00	-	-	0.0%	14,000,000.00
032600100100 - Ministry of Justice	Procurement of 1No Photocopying Machine	750,000.00	-	-	0.0%	750,000.00
032600100100 - Ministry of Justice	Procurement of 2Nos Air Conditioners	600,000.00	-	-	0.0%	600,000.00
032600100100 - Ministry of Justice	Procurement of 2Nos. Refrigerators for office use	600,000.00	-	-	0.0%	600,000.00
032600100100 - Ministry of Justice	Procurement of Law books to equip Ministry's library.	5,000,000.00	-	-	0.0%	5,000,000.00
032600100100 - Ministry of Justice	Procurement of furniture for furnishing of MOJ Office at Centenary City.	1,000,000.00	-	-	0.0%	1,000,000.00
032600100100 - Ministry of Justice	Construction/Provision of post houses for the seven Judicial Divisions: i. Et	10,000,000.00	-	-	0.0%	10,000,000.00
032600100100 - Ministry of Justice	Publishing laws of Ebonyi State and selected landmark, judgments of Cour	2,000,000.00	-	-	0.0%	2,000,000.00
032600100100 - Ministry of Justice	Collation, streamline and publish all the Customary Laws applicable in Ebo	2,000,000.00	-	-	0.0%	2,000,000.00
		_, _ 0 0, 0 0 0 0 0	I			

	T					
032600100100 - Ministry of Justice	Procurement of 2Nos Desktop Computers for office use.	600,000.00	-	-	0.0%	600,000.00
032600100100 - Ministry of Justice	Procurement of 2Nos Computer Printers for office use	250,000.00	-	-	0.0%	250,000.00
032600100100 - Ministry of Justice	Procurement of 2Nos UPS and 2No stabilizer.	200,000.00	-	-	0.0%	200,000.00
032600100100 - Ministry of Justice	Production/ codification of laws of Ebonyi state	7,000,000.00	=-	-	0.0%	7,000,000.00
	Continuation of the preparation of Master Plan for Capital Territory Board	2,000,000.00	-	-	0.0%	2,000,000.00
043700100100 - Ministry of Capital City and Urba		15,000,000.00	=	-	0.0%	15,000,000.00
043700100100 - Ministry of Capital City and Urba	Purchase of 5No. of Motor cycle for zonal inspectors.	2,500,000.00	- -	-	0.0%	2,500,000.00
	Construction of Borehole, overhead tanks and reticulation of water to offic	3,200,000.00	-	-	0.0%	3,200,000.00
	Repairs of pail loader given to ACTDB by Ministry of Works and Transport	2,500,000.00	- -	-	0.0%	2,500,000.00
051400100100 - Ministry of Women Affairs and	S Equipping of the Skills Acquisition Centre at Remand Home: i. Purchase of	2,000,000.00	-	-	0.0%	2,000,000.00
051400100100 - Ministry of Women Affairs and	S Government Counterpart Fund for Micro, Small and Medium Enterprise De	2,000,000.00	- -	-	0.0%	2,000,000.00
051400100100 - Ministry of Women Affairs and	S Re-equipping of the Remand Home	2,000,000.00	-	-	0.0%	2,000,000.00
	S Completion of the renovation work at the Remand Home and Landscaping	2,000,000.00	- -	-	0.0%	2,000,000.00
051400100100 - Ministry of Women Affairs and	S Support assistance to Orphans and Vulnerable Children (OVC) Mapping.	2,000,000.00	-	-	0.0%	2,000,000.00
051400100100 - Ministry of Women Affairs and	S Development of Ebonyi State Action Plan on Women Peace and Security (1,000,000.00	-	-	0.0%	1,000,000.00
051400100100 - Ministry of Women Affairs and	S Construction of a bungalow for female children in-conflict with the law at	2,000,000.00	=	-	0.0%	2,000,000.00
051400100100 - Ministry of Women Affairs and	S Empowerment - Rehabilitation and Re-integration of VVF repaired Clients	1,500,000.00	-		0.0%	1,500,000.00
051400100100 - Ministry of Women Affairs and	S Establishment of poultry farm, piggery, fishery at the Rehabilitation Centre	1,000,000.00	=	-	0.0%	1,000,000.00
051400100100 - Ministry of Women Affairs and	S Caping, installation of barbwire and electrification of the Remand Home/R	1,000,000.00	-	-	0.0%	1,000,000.00
051400100100 - Ministry of Women Affairs and	S Equipping the GBV Shelter with furniture/sick bed etc.	2,000,000.00	-	-	0.0%	2,000,000.00
051400100100 - Ministry of Women Affairs and	S Furnishing/equiping of 4 class Room Blocks for Creches for Nursing Mothe	1,000,000.00	-	-	0.0%	1,000,000.00
051400100100 - Ministry of Women Affairs and	S State Government material empowerment for Women/Ebonyi Women's Da	5,000,000.00	-	-	0.0%	5,000,000.00
051400100100 - Ministry of Women Affairs and	S Empowerment of Orphans and Vulnerable Children and their Caregivers.	2,500,000.00	-	-	0.0%	2,500,000.00
051400100100 - Ministry of Women Affairs and	S Purchase of one 10KVA Stand Alone Generator Set to serve Youth Resource	1,000,000.00	-	-	0.0%	1,000,000.00
051400100100 - Ministry of Women Affairs and	Re-construction of One-Stop Shop for survivors of GBV/SGBV in the State	5,000,000.00	_	-	0.0%	5,000,000,00
051400100100 - Ministry of Women Affairs and	S Equipping of the One-Stop Shop for survivors of GBV/SGBV in the State	3,000,000.00	-	-	0.0%	3,000,000.00
	S Construction/Provision of Children's Emergency Home for abandoned child	2,000,000.00	-	-	0.0%	2,000,000.00
051400100100 - Ministry of Women Affairs and	S Rebuilding the collapse fence of the Resource Centre	500,000.00	-	-	0.0%	500,000.00
051400200100 - Women Development Centre	Construction of Hall, 300 seats Capacity at WDC	4,000,000.00	-		0.0%	4,000,000.00
051400200100 - Women Development Centre	Purchase of 200KVA Electricity Generating Plant and installation of street li	5,000,000.00	_	-	0.0%	5,000,000.00
051400200100 - Women Development Centre	Renovation of WDC Hall and Guest Houses	1,000,000.00	-	-	0.0%	1,000,000.00
051700100100 - Ministry of Education	Procurement of secondary school furniture (desks) in 227 Secondary Scho	10,000,000.00	-	-	0.0%	10,000,000.00
051700100100 - Ministry of Education	Provision of 20No. Desktop computers	8,000,000.00	-	-	0.0%	00.000,000,8
051700100100 - Ministry of Education	Production of 5000 school census booklet and conduct of school census ex	20,000,000.00	-		0.0%	20,000,000.00
051700100100 - Ministry of Education	Procurement of Library equipment (Cabinet shelf, catalogue, cabinet box,	20,000,000.00		-	0.0%	20,000,000.00
051700100100 - Ministry of Education	Renovate and equip French language laboratories in 6 schools (2 per zone	5,000,000.00	-		0.0%	5,000,000.00
051700100100 - Ministry of Education	Furnish MoE International Languages Unit	5,000,000,00		-	0.0%	5,000,000.00
051700100100 - Ministry of Education	Procurement of 2No. Airconditioners for office use	500,000.00		-	0.0%	500,000.00
051700100100 - Ministry of Education	Procurement of 1No. Plasma Television for office of the Hoourable Commi	500,000.00		-	0.0%	500,000,00
051700100100 - Ministry of Education	Procurement of one (1) Nos Toyota Hiace buses for Ministry of Education I	60,000,000.00	-	-	0.0%	60,000,000.00
051700100100 - Ministry of Education	Printing of 1,000,000 continous Assessment and 350,000 Transfer Certific	5,000,000.00	-		0.0%	5,000,000.00
051700100100 - Ministry of Education	Computerization of WAEC registration (20 Computers needed, 3 per zone	5,000,000.00	-	-	0.0%	5,000,000.00
051700100100 - Ministry of Education	Procurement of teaching aids and instructional materials for school.	20,000,000.00	_	-	0.0%	20,000,000.00
051700100100 - Ministry of Education	Renovation of three special science schools in the 3 zones	10,000,000.00	-		0.0%	10,000,000.00
051700100100 - Ministry of Education	Procurement of 4No. Laptops for office use	1,000,000.00	-	-	0.0%	1,000,000.00
051700100100 - Ministry of Education	Procurement of 1 No. photocoping Machine for office of the Honourable Co	750,000.00	_	-	0.0%	750,000,00
051700100100 - Ministry of Education	Pre and Post procurement of e-learning equipment including Ministry's We	2,000,000.00	_	_	0.0%	2,000,000.00
051700100100 - Ministry of Education	Purchase of 1No. Scanner for office use	250,000.00	_	-	0.0%	250,000.00
051700100100 - Ministry of Education	Procurement of Three (3) No. Paper Shredders	500,000.00	_	-	0.0%	500,000.00
051700100100 - Ministry of Education	Hosting of Inter- School Sporting activities in Public Primary and Secondar	9,500,000.00	_	-	0.0%	9,500,000.00
TOTAL TOTAL TOTAL TOTAL ACCORDING		3/300/000.00			0.070	3/300/000.00

	Reviewing and production of 10,000 copies of the reviewed Scheme of Wo	2,000,000.00	-	-	0.0%	2,000,000.00
	Procurement of Communication equipment: Camera, One(1) No. Projector	1,000,000.00	-	-	0.0%	1,000,000.00
-	Re-establishment of School Debates and Quiz competitions	2,000,000.00	-	-	0.0%	2,000,000.00
	Monitoring, Supervision and Evaluation of the Ministry's projects and prog	3,000,000.00	=	-	0.0%	3,000,000.00
	Development of Inclusive Education Policy Document in collaboration with	2,000,000.00	-	-	0.0%	2,000,000.00
	High level training in collaboration with State2State for LG Chairmen, Cour	2,000,000.00	-	-	0.0%	2,000,000.00
	National Council on Education Policy formulation Meetings (JCCE, NCE etc	3,000,000.00	-	-	0.0%	3,000,000.00
	Conduct Community engagement in collaboration with State2Stateon on (2,000,000.00	-	-	0.0%	2,000,000.00
	Intervention infrastructure of EBSU, Colledge of Education, Ikwo and other	2,000,000,000.00	200,000,000.00	200,000,000.00	10.0%	1,800,000,000.00
051700300100 - Ebonyi State Universal Basic Edu		3,000,000,000.00	771,349,753.64	2,649,500,990.61	88.3%	350,499,009.39
	Purchase of 5 Nos. Desktop Computers for office use	1,000,000.00	- -	-	0.0%	1,000,000.00
051700300100 - Ebonyi State Universal Basic Edu		500,000.00	-	-	0.0%	500,000.00
	Purchase of 1No Photocopying machine for the Chairman's office	600,000.00	-	-	0.0%	600,000.00
051700300100 - Ebonyi State Universal Basic Edu	Collection of Basic Education Data across the State	500,000.00	-		0.0%	500,000.00
051700300100 - Ebonyi State Universal Basic Edu	Purchase of 6No. Laptop computers and its peripherals for SUBEB EMIS ur	1,200,000.00	-	-	0.0%	1,200,000.00
051700300100 - Ebonyi State Universal Basic Edu	Procurement of ECCD equipment; e.g Gang lover, swing, merry-go-round,	1,000,000.00	-	-	0.0%	1,000,000.00
051700300100 - Ebonyi State Universal Basic Edu	Procurement of sports equipment and funding of school sports jamboree.	1,000,000.00	-	-	0.0%	1,000,000.00
	School Again projects (Procurement of Education support items like school	1,230,810,000.00	58,522,900.00	113,411,479.90	9.2%	1,117,398,520.10
051700300100 - Ebonyi State Universal Basic Edu	Preparation, Production and Printing of Medium Term Basic Education Stra	500,000.00	-	-	0.0%	500,000.00
051700300100 - Ebonyi State Universal Basic Edu	Monitoring and Evaluation of projects and programmes	1,000,000.00	-	-	0.0%	1,000,000.00
	Advocacy, sensitization and School Enrolment Campaign Drive	2,000,000.00	-	-	0.0%	2,000,000.00
051700300100 - Ebonyi State Universal Basic Edu	Production and airing of Education promotion jungles	1,000,000.00	-	-	0.0%	1,000,000.00
051700300100 - Ebonyi State Universal Basic Edu	Renovation of SUBEB Headquarters	2,000,000.00	=	-	0.0%	2,000,000.00
051700300100 - Ebonyi State Universal Basic Edu	Development/installation of EMIS software	500,000.00	-	-	0.0%	500,000.00
051700300100 - Ebonyi State Universal Basic Edu		2,500,000.00	-	-	0.0%	2,500,000.00
051700300100 - Ebonyi State Universal Basic Edu	Procurement of 1No. Projector for office use	200,000.00	-	-	0.0%	200,000.00
051700300100 - Ebonyi State Universal Basic Edu	Procurement of 1No. wireless Public Address System for office use	150,000.00	-	-	0.0%	150,000.00
051700300100 - Ebonyi State Universal Basic Edu	Procurement of 1No. Power Generating Set for office use	250,000.00	=	-	0.0%	250,000.00
051700300100 - Ebonyi State Universal Basic Edu	Development of Local Area Network UBEB ICT Center	500,000.00	-	-	0.0%	500,000.00
051700300100 - Ebonyi State Universal Basic Edu	Procurement of 5no. UPS for offices	150,000.00	-	-	0.0%	150,000.00
051700300100 - Ebonyi State Universal Basic Edu	Procurement of Library books for Primary and JSS	2,000,000.00	-	-	0.0%	2,000,000.00
051700300100 - Ebonyi State Universal Basic Edu	Professional Development of 300 Educastion	2,000,000.00	-	-	0.0%	2,000,000.00
051700300100 - Ebonyi State Universal Basic Edu	Provision of Counterpart Cash Contribution to support UNICEF Assisted Ac	1,000,000.00	-	-	0.0%	1,000,000.00
051700300100 - Ebonyi State Universal Basic Edu	Procurement of 2No. Executive Tables for office use	1,500,000.00	-	-	0.0%	1,500,000.00
051700300100 - Ebonyi State Universal Basic Edu	Procurement of 1 Steel Cabinet for office use	400,000.00	_	-	0.0%	400,000.00
051700300100 - Ebonyi State Universal Basic Edu	Procurement of 2No. Stabilizers for office use	500,000.00	-	-	0.0%	500,000.00
051700300100 - Ebonyi State Universal Basic Edu	CCD Intervention	120,000,000.00	-	-	0.0%	120,000,000.00
051700800100 - Ebonyi State Library Board	Re-roofing of the main Library block planks and zinc/labour ceiling	10,000,000.00	5,650,000.00	5,650,000.00	56.5%	4,350,000.00
	Purchase of a set of office furniture and fittings for office of the Chief Regi	2,000,000.00	-	-	0.0%	2,000,000.00
051700900100 - Examinations Development Centi		400,000.00	-	-	0.0%	400,000.00
051700900100 - Examinations Development Centi		200,000.00	-	-	0.0%	200,000.00
051700900100 - Examinations Development Centi		240,000.00	-	-	0.0%	240,000.00
051700900100 - Examinations Development Cent		100,000.00	-		0.0%	100,000.00
	Procurement of Vocational Equipment for Skill Acquisition Centre in Ezza S	5,000,000.00	-	-	0.0%	5,000,000.00
	Purchase of Teaching/Learning Aids/Equip, viz: 20 Nos. White Boards; Sur	1,000,000.00	-		0.0%	1,000,000.00
	Purchase of Other Office Equip: 5 Nos. TV Sets; 5 Nos. Radio Sets; 10 No	2,000,000.00	-	-	0.0%	2,000,000.00
	Purchase of 2 Nos. Printers for Agency's use	500,000.00	-	-	0.0%	500,000.00
	Purchase of 2No. Motor Cycles for School Monitoring across the state	1,000,000.00	-	-	0.0%	1,000,000.00
	Purchase of 1No. Photocopying Machine for Agency's use	500,000.00	-	-	0.0%	500,000.00
	Construction of standard Administrative 2-storey Office Block.	10,000,000.00	-	-	0.0%	10,000,000.00
,		,,				

				,		
	o High Rise Perimeter Fence and College Main Entrance Gate.	50,000,000.00	-	-	0.0%	50,000,000.00
051701900100 - Ebonyi State College of Educati		50,000,000.00	-	-	0.0%	50,000,000.00
	o Production of Base Map and Master Plan of the College.	1,000,000.00	-	-	0.0%	1,000,000.00
	oli. Procurement of 1No. Prado Jeep, II. 2Nos. Toyota Camry, iii. 1No Toyata	50,000,000.00	-	-	0.0%	50,000,000.00
051701900100 - Ebonyi State College of Educati		10,000,000.00	-	-	0.0%	10,000,000.00
051701900100 - Ebonyi State College of Educati	o Water Reticulation across School	5,000,000.00	-	-	0.0%	5,000,000.00
051701900100 - Ebonyi State College of Educatio Hostel Renovation		10,000,000.00	-	-	0.0%	10,000,000.00
051701900100 - Ebonyi State College of Educatio Construction of Academic Complex (TETFUND)		300,000,000.00	-	-	0.0%	300,000,000.00
051701900100 - Ebonyi State College of Educatio College of Education Infrastructural Intervention		100,000,000.00	-	-	0.0%	100,000,000.00
051702100100 - Ebonyi State University	Purchase of Laboratory/Teaching Equipment	51,000,000.00	-	-	0.0%	51,000,000.00
051702100100 - Ebonyi State University	Landscaping of New Structures within the University	20,000,000.00	-	-	0.0%	20,000,000.00
051702100100 - Ebonyi State University	Construction of a Faculty Block for Science	105,000,000.00	-	-	0.0%	105,000,000.00
051702100100 - Ebonyi State University	Construction of classroom block for faculty of management science in the	139,000,000.00	-	-	0.0%	139,000,000.00
051702100100 - Ebonyi State University	NEEDS assessment project	100,000,000.00	-	-	0.0%	100,000,000.00
051702100100 - Ebonyi State University	Construction of a Faculty Block for Faculty of Social Science in the Univers	745,000,000,00	-	-	0.0%	745,000,000,00
051702100100 - Ebonyi State University	Library Books/Journals/Equipment	140,000,000.00	-	238,561,500.00	170.4%	- 98,561,500.00
051702100100 - Ebonyi State University	Furnishing and landscaping of Faculty of Education	200,000,000.00	-	-	0.0%	200,000,000.00
051702100200 - King David University of Medica		300,000,000.00	298,799,365.12	298,799,365.12	99.6%	1,200,634.88
051702100200 - King David University of Medica		200,000,000.00	3,225,000.00	195,505,688.54	97.8%	4,494,311.46
051702100300 - Aeronautic University, Ezza	Take off of the University, in Ezza South and North LGA	500,000,000,00	-	-	0.0%	500,000,000,00
051702100400 - ICT University, Ezza	Take off of the University, in Izzi LGA	500,000,000.00	-	-	0.0%	500,000,000.00
051702622400 - King David Gifted Children	Procurement of technical equipment	50,000,000.00	-	40,980,904.00	82,0%	9,019,096.00
051702622400 - King David Gifted Children	Procurements of air conditioners, plasma televisions, satelites dishes, cab	50,000,000.00	39,972,904.00	39,972,904.00	79.9%	10,027,096,00
051702622500 - Ebonyi Vocational College	Provision of (60) Desktops, computers and internet facilities (Satelite Dish	50,000,000.00	33/372/301:00	33/3/2/301.00	0.0%	50,000,000.00
051702622500 - Ebonyi Vocational College	Procurement of technical equipment for College use	50,000,000.00	_	_	0.0%	50,000,000.00
051702622500 - Ebonyi Vocational College	Furnish EBVOC Automobile unit	80,000,000.00	_		0.0%	00.000,000,08
051702622500 - Ebonyi Vocational College	Establishment of special vocational equipment for students with special ne	20,000,000.00	-	-	0.0%	20,000,000.00
051705100000 - Secondary Education Board	Purchase of Teaching/learning Aid e.g. statutory record books	50,000,000.00	_	-	0.0%	50,000,000.00
051705100000 - Secondary Education Board	Purchase of Sporting/Game equipment for 27 Pilot Schools and 3 technical	50,000,000.00	-	-	0.0%	50,000,000.00
051705100000 - Secondary Education Board	Construction of ICT Lab in 27 Pilot schools, 3 Technical colleges and 1 SP	50,000,000.00	_	-	0.0%	50,000,000.00
051705100000 - Secondary Education Board	Purchase of office furniture (20 sets of tables and chairs) for office use	27,000,000.00	-		0.0%	27,000,000.00
051705100000 - Secondary Education Board	Purchase of 2No. Desktop Computers for office use	2,000,000.00			0.0%	2,000,000.00
051705100000 - Secondary Education Board	Purchase of 1No. Photocopying Machine for office use	1,000,000.00	-		0.0%	1,000,000.00
051705100000 - Secondary Education Board	Purchase of public address system and video camera for SEB for effective	20,000,000.00	-		0.0%	20,000,000.00
051705600100 - Secondary Education Board		30,000,000.00		<u>-</u>	0.0%	30,000,000.00
051705600100 - Ebonyi State Scholarship Board		20,000,000.00	-		0.0%	20,000,000.00
052100100100 - Ministry of Health	Provision of essential drugs to General Hospitals/PHC (Drug Revolving Fun	70,000,000.00			0.0%	70,000,000.00
052100100100 - Ministry of Health		40,000,000.00			0.0%	
	Procurement of essential commodities for Malaria Elimination Programme					40,000,000.00
052100100100 - Ministry of Health	Procurement of essential consumables for NIGEP Surveillance and Other e	15,000,000.00		-	0.0%	15,000,000.00
052100100100 - Ministry of Health	Neglected Tropical Diseases (NTDs)	5,000,000.00	-		0.0%	5,000,000.00
052100100100 - Ministry of Health	Procurement of essential commodities for Free Maternal, New Born	20,000,000.00			0.0%	20,000,000.00
052100100100 - Ministry of Health	Procurement of HIV Rapid Test Kits, PMTC commodities and other consum	30,000,000.00	-	-	0.0%	30,000,000.00
052100100100 - Ministry of Health	Provision of medical equipment for School Health Services	10,000,000.00	-	-	0.0%	10,000,000.00
052100100100 - Ministry of Health	Procurements of books for Health Education Services	5,000,000.00	-	-	0.0%	5,000,000.00
052100100100 - Ministry of Health	Revitalization and maintenance of 3No. Incinerator system in 3 GHs at the	50,000,000.00	-	-	0.0%	50,000,000.00
052100100100 - Ministry of Health	Construction/maintenance of 1No. Parma Grade Central Medical Store at t	20,000,000.00	-		0.0%	20,000,000.00
052100100100 - Ministry of Health	Renovation & upgrading infrastructure in 171 PHCs	50,000,000.00	50,000,000.00	50,000,000.00	100.0%	-
052100100100 - Ministry of Health	Maternal New Born and Child Health Week	30,000,000.00	-	-	0.0%	30,000,000.00
052100100100 - Ministry of Health	Provision & reticulation of water in 26 (2 per LGA) out of the 171 PHCs	30,000,000.00	-	-	0.0%	30,000,000.00
052100100100 - Ministry of Health	Provision of alternative power source in some LGAs out of the 171 PHC	20,000,000.00	-	-	0.0%	20,000,000.00

052100100100 - Ministry of Health	Construction of 3 major cold store in each senatorial zone of the State to	40,000,000.00	-	-	0.0%	40,000,000.00
052100100100 - Ministry of Health	Procurement of PPLARC, MVA equipment and cosumables for Family Plann	10,000,000.00	-	-	0.0%	10,000,000.00
052100100100 - Ministry of Health	Procurement of 1No. Cold Vans for delivery of drugs/Logistics Managemer	40,000,000.00	-	-	0.0%	40,000,000.00
052100100100 - Ministry of Health	Prioduction of ANNUAL HUMAN RESOURCE FOR Health from THE STATE H	10,000,000.00	-	-	0.0%	10,000,000.00
052100100100 - Ministry of Health	Production of State Health Account for optimization of health financing	5,000,000.00	-	-	0.0%	5,000,000.00
052100100100 - Ministry of Health	Procurement of a set of Office Furniture (Permanent Secretary's office)	2,000,000.00	-	-	0.0%	2,000,000.00
052100100100 - Ministry of Health	Maternal and Perinatal Death Surveilance and Response (MPDSR) Activitie	2,000,000.00	-	-	0.0%	2,000,000.00
052100100100 - Ministry of Health	Procurement of 1No. Toyota Utility Bus for State Task Forces on Medical of	30,000,000.00	-	-	0.0%	30,000,000.00
052100100100 - Ministry of Health	Procurement of 1No. Ambulances for Rapid Medical Emergency Response	30,000,000.00	-	-	0.0%	30,000,000.00
052100100100 - Ministry of Health	Nigeria field epidemiology laboratory (NFELT) Programme	1,000,000.00	-	-	0.0%	1,000,000.00
052100100100 - Ministry of Health	Maintenance of 19Nos CVID-19 isolation/treatment centre and other public	20,000,000.00	-	-	0.0%	20,000,000.00
052100100100 - Ministry of Health	Purchase of COVID-19 Equipment (i) Provision of Hospital Equipment and	10,000,000.00	-	-	0.0%	10,000,000.00
052100100100 - Ministry of Health	Procurement of office ICT equipment for conduct of Health Operational Re	6,860,000.00	-	-	0.0%	6,860,000.00
052100100100 - Ministry of Health	Procurement of consumables for free treatment and testing of Ebonyians	15,000,000.00	-	-	0.0%	15,000,000.00
052100100100 - Ministry of Health	Procure 2 No. (4 Module) Gene xpert machine for diagnosis of Tuberculos	30,000,000.00	-	-	0.0%	30,000,000.00
052100100100 - Ministry of Health	Maintenance/Equiping of standard Medical Laboratory in the 14 general ho	30,000,000.00	-	-	0.0%	30,000,000.00
052100100100 - Ministry of Health	Procurement of oxygen cylinders/heads in the 171 PHCs and 171 nebulizer	15,000,000.00	-		0.0%	15,000,000.00
052100100100 - Ministry of Health	Renovating/Equiping of drug stores in the 13 LGA across the state	65,000,000.00	-	-	0.0%	65,000,000.00
052100100100 - Ministry of Health	Printing of Health Manangement Information System Data reporting Tools	10,000,000.00	-		0.0%	10,000,000.00
052100100100 - Ministry of Health	Procurement of equipment/machines for Pharmacovigilance in the State (40,000,000.00	-		0.0%	40,000,000.00
052100100100 - Ministry of Health	Establishment of Nutrition Department in the State	22,000,000.00	-	-	0.0%	22,000,000.00
052100100100 - Ministry of Health	CCD Intervention in 1 community each in the 3 senetorial Zones	150,000,000.00	-	-	0.0%	150,000,000.00
052100100100 - Ministry of Health	Implementation of IMPACT programme in the State	871,140,000.00	-	-	0.0%	871,140,000.00
052100100100 - Ministry of Health	Development of Infrastructure of Ebonyi State teaching Hospital	1,150,000,000,00	-		0.0%	1,150,000,000.00
	A State Government Equity Fund for 5000 vulnerable lives	50,000,000.00	-	-	0.0%	50,000,000,00
	A State Government Counterpar fund for Baisc Health care provision fund	100,000,000.00	-	-	0.0%	100,000,000,00
	A Upgrading of EBSHIA ICT (Website, Data bank, Internet facilities, equipme	2,500,000.00	-	-	0.0%	2,500,000.00
	A Establishment of Enrollees registration centers in the 13 LGAs/Registration	5,000,000.00	-	-	0.0%	5,000,000.00
	A Purchase of 1No. Hilux Vans for monitoring at the 3 senatorial zones	30,000,000.00	-		0.0%	30,000,000.00
052100200100 - Ebonyi State Health Insurance		1,000,000.00	-	-	0.0%	1,000,000,00
052100200100 - Ebonyi State Health Insurance		5,000,000.00	-		0.0%	5,000,000.00
	A Production of NHIA-BHCPF Monitoring and Evaluation Data reporting tools	2,500,000.00	-		0.0%	2,500,000.00
,	A Counterpart funding for Basic Health Care provision Fund (BHCPF)	229,000,000.00	-	-	0.0%	229,000,000.00
, , , , , , , , , , , , , , , , , , ,	A Monitoring and Evaluation and Quality Assurance Assessment	25,000,000.00	-		0.0%	25,000,000.00
	r Take off fund for PHC Agency & LGA PHC Authority	4,000,000.00	-	-	0.0%	4,000,000.00
	r Provision of other RUTF, Micronutrient and other Nutrition service	5,000,000.00	-	-	0.0%	5,000,000.00
	r Provision of essential drugs in 171 selected Health facilities	10,000,000.00	-	-	0.0%	10,000,000.00
	r Expanded programme on immunization activies (strengthening routine imm	5,000,000.00	-	-	0.0%	5,000,000.00
052100300100 - Ebonyi State Primary Health Ca		5,000,000,00	-		0.0%	5,000,000.00
	r Procurement of 1No (Bus) project vehicles for monitoring & Supervision	30,000,000.00	-	=	0.0%	30,000,000.00
	r Purchase of 1No. Photocopying machine for DPRS	750,000.00	-		0.0%	750,000.00
, , , , , , , , , , , , , , , , , , , ,	r Conduct bi-annual LID in settlements with high unimmunised to forestall the	2,000,000.00	-	-	0.0%	2,000,000.00
	r Conduct of Biannual Maternal, newborn & child health weeks (May/June &	5,000,000.00	-	-	0.0%	5,000,000.00
	ryaccine security & cold chain logistics pushing vaccines from state to Igas	5,000,000.00	-	-	0.0%	5,000,000.00
	r Advocacy, communication & social mobilization activities geared towards	5,000,000.00	-	-	0.0%	5,000,000.00
	r Baby friendly Initiative Services promoting exclusive breast feeding.	3,000,000,00	-	-	0.0%	3,000,000,00
	r Gender based violence screening and counseling Services	1,000,000,00	-	-	0.0%	1,000,000.00
	reProcurement of 3 number office table and padded furniture for M & E	3,000,000,00	-	-	0.0%	3,000,000.00
052100300100 - Ebonyi State Primary Health Ca		200,000.00	-	-	0.0%	200,000.00
	r Purchase of 1No. Computer printer for DHPRS and M & E Dept.	100,000.00	-	-	0.0%	100,000.00
		,	I .			

052100300100 - Ebonyi State Primary Health Car	100,000.00	-	-	0.0%	100,000.00
052100300100 - Ebonyi State Primary Health Carl Alternative power supply to Cold Chain unit	5,000,000.00	-	-	0.0%	5,000,000.00
052100300100 - Ebonyi State Primary Health Car CCD project at 3 selected Communities in the 3 Senatorial zones	30,000,000.00	-	-	0.0%	30,000,000.00
052100300100 - Ebonyi State Primary Health Car Provision of 1,000 Mama kits containing baby wears and LLINs	5,000,000.00	-	-	0.0%	5,000,000.00
052100300100 - Ebonyi State Primary Health Car Print and distribute: 1000 copies of domesticated task shifting and task sh	5,000,000.00	-	-	0.0%	5,000,000.00
052100300100 - Ebonyi State Primary Health Car Procurement of office euipment and working tools in Environmental Health	1,000,000.00	-	-	0.0%	1,000,000.00
052100300100 - Ebonyi State Primary Health Car Monitoring and management of medical waste in Health facilities	5,000,000.00	-	-	0.0%	5,000,000.00
052100300100 - Ebonyi State Primary Health Car Repair of cold room at Azuiyiokwu and Centenary City - Repairs of SDDs ir	200,000.00	-	-	0.0%	200,000.00
052100300100 - Ebonyi State Primary Health Car Procurement of 5No. Wi-fi/Routers	250,000.00	- 1	-	0.0%	250,000.00
052100300100 - Ebonyi State Primary Health Car Construction of shelf for hard copy research materials	1,000,000.00	-	-	0.0%	1,000,000.00
052100300100 - Ebonyi State Primary Health Car LGA level Annual operational plan Development (AOP)	2,000,000.00	_	-	0.0%	2,000,000.00
052100300100 - Ebonyi State Primary Health Car(Bi-Annul health financing technical working group	1,500,000.00	-	-	0.0%	1,500,000.00
052100300100 - Ebonyi State Primary Health Car Bi-annual capacity building for ETS drivers and other relevant stakeholders	500,000.00	<u> </u>		0.0%	500,000.00
			-		
052100300100 - Ebonyi State Primary Health Car Capacity building for 296 Ward Development Committees health wards	3,000,000.00		-	0.0%	3,000,000.00
052100300100 - Ebonyi State Primary Health Car Prepare and disseminate SPHCDA and LGHA performance review	1,000,000.00			0.0%	1,000,000.00
052100300100 - Ebonyi State Primary Health Carr Production of Minimum Service Package MSP pictorial flyers	1,000,000.00	-	-	0.0%	1,000,000.00
052100300100 - Ebonyi State Primary Health Car(Purchase of 3No. Laptops for DPRS	600,000.00	-	-	0.0%	600,000.00
052100300100 - Bonyi State Primary Health Car Procurement of PPLARC equipment for 171 PHCs with trained PPLARC Pro	5,000,000.00	-	-	0.0%	5,000,000.00
052100300100 - Ebonyi State Primary Health Car Procurement of equipment for STI screening	2,000,000.00	-	-	0.0%	2,000,000.00
052100300100 - Ebonyi State Primary Health Car{Decentralized facility Funding (DFF to PHC)	101,000,000.00	-	-	0.0%	101,000,000.00
052100300100 - Ebonyi State Primary Health Car Sensitisation/ support to Midwives	28,000,000.00	-	-	0.0%	28,000,000.00
052100300100 - Ebonyi State Primary Health Car Sensitisation/Support to CHIPs	28,000,000.00	-	-	0.0%	28,000,000.00
052110200100 - Ebonyi Hospital Management Box Purchase of 1No. Hilux Van	60,000,000.00	- 1	-	0.0%	60,000,000.00
052110200100 - Ebonyi Hospital Management Bod Purchase of office furniture and fittings	3,000,000.00	-	-	0.0%	3,000,000.00
052110200100 - Ebonyi Hospital Management Bod Procurement of 1Nos Desktop Computer set.	200,000.00	_	-	0.0%	200,000.00
052110200100 - Ebonyi Hospital Management Boa Purchase of 1Nos Computer Printer	100,000.00		-	0.0%	100,000.00
052110200100 - Ebonyi Hospital Management Box Purchase of 1No Photocopying machines.	750,000.00	-		0.0%	750,000.00
	400,000.00			0.0%	400,000.00
052110200100 - Ebonyi Hospital Management Bod Purchase of 2No Air Conditioners for office use.			-		
052110200100 - Ebonyi Hospital Management Bod Purchase of 2No. 8KVA Power Generating Sets for HMP/ staff Clinic	35,550,000.00	-		0.0%	35,550,000.00
052110200100 - Ebonyi Hospital Management Boo Renovation of all General Hospitals in the State	1,000,000,000.00		-	0.0%	1,000,000,000.00
052110200100 - Ebonyi Hospital Management Boa Equipping of General Hospitals in the State	1,000,000,000.00	-	-	0.0%	1,000,000,000.00
052110200100 - Bonyi Hospital Management BodInstallation of power and water facilities in all the General Hospitals	400,000,000.00	-	-	0.0%	400,000,000.00
052110400100 - School of Nursing and Midwifery Purchase of Health/Medical Equip.	5,000,000.00	-	-	0.0%	5,000,000.00
052110400100 - School of Nursing and Midwifery Purchase of Learning/Teaching Aid Eqiupment	5,000,000.00	-	-	0.0%	5,000,000.00
052110600100 - School of Health Technology, NglCompletion of 1No. Female Block.	10,000,000.00	-	-	0.0%	10,000,000.00
052111500100 - Ebonyi State Committee on Food Food and Nutrition Security: Engagement of Youths and Women in Agricul	10,000,000.00	-	-	0.0%	10,000,000.00
052111500100 - Ebonyi State Committee on Food Activities for Reduction of Under-Nutrition amond Infants, Children, Adoles	10,000,000.00	-	-	0.0%	10,000,000.00
052111500100 - Ebonyi State Committee on Food Provision of Quality Health Services to Improve Nutritional Status of Children	10,000,000.00	-	-	0.0%	10,000,000.00
052111500100 - Ebonyi State Committee on FoodFood and Nutrition Security: Resource Allocation	10,000,000.00	-	-	0.0%	10,000,000.00
052111500100 - Ebonyi State Committee on Food Procurement of Ready to Use Therapeautic Food (RUFT) and Micro-Nutrie	48,000,000.00	_		0.0%	48,000,000.00
052111700100 - King David University Hospital Completion of King David University Teaching Hospital, Uburu Infrastructur	150,000,000.00	8,000,000,00	127,340,822,50	84.9%	22,659,177.50
052111700100 - King David University Hospital Equipping and furnishing of King David University of Medical Sciences Hosp	150,000,000.00	88,383,500.00	126,753,312.50	84.5%	23,246,687.50
053500100100 - Ministry of Environment, Grants (i. Contract for the clearing of grasses, trimming of flowers, clearing of roa	300,000,000.00	140,754,525.00	229,929,525.00	76.6%	70,070,475.00
053500100100 - Ministry of Environment, Grants 2023 Tree Planting in Abakaliki Capital City, Airport Road, Stadium and Ub	5,000,000.00	5,366,000.00	5,366,000.00	107.3%	- 366,000.00
053500100100 - Ministry of Environment, Grants Rehabilitation of final dump site at Umuoghara	3,000,000.00	-	1,728,037.50	57.6%	1,271,962.50
053500100100 - Ministry of Environment, Grants Completion and running of waste to wealth pulverization plant	20,000,000.00			0.0%	20,000,000.00
053900100100 - Ministry of Youth Development a Painting and decoration of wall moral art work and fencing of Abakaliki sta	30,000,000.00	-	49,097,002.30	163.7%	- 19,097,002.30
053900100100 - Ministry of Youth Development a Rehabilitation of Township Stadium	10,000,000.00	14,998,641.15	14,998,641.15	150.0%	- 4,998,641.15
053900100100 - Ministry of Youth Development a Rehabilitation of Sporting facilities such as table tennis court Badminton, V	1,000,000.00	-	-	0.0%	1,000,000.00
053900100100 - Ministry of Youth Development a Rehabilitation of facilities such as Multi-purpose Hall, Security House, Entra	158,100,000.00	-	-	0.0%	158,100,000.00
053900100100 - Ministry of Youth Development al Purchase of 1No. Generating Set for office use	150,000.00	-		0.0%	150,000.00
053900100100 - Ministry of Youth Development a Purchase of 1No. Photocopying Machine for office of the Hoourable Comm	750,000.00	-	-	0.0%	750,000.00
053900100100 - Ministry of Youth Development a Development of other games facillities and infrastructure at the New Stadi	3,000,000,000.00	173,624,032.34	516,332,122.34	17.2%	2,483,667,877.66
053900100100 - Ministry of Youth Development a Equipping and furnishing of New Stadium	1,000,000,000.00	· · -	-	0.0%	1,000,000,000.00
053905100100 - Ebonyi State Sports Council Purchase of sports Equipment: Football, Volley ball, Judo, weight lifting, by	2,000,000.00	-	-	0.0%	2,000,000.00
053905100100 - Ebonyi State Sports Council Zonal and national games and sports eliminations	2,000,000.00			0.0%	2,000,000.00
053905100100 - Ebonyi State Sports Council Funding of male and female National Amateur Foot ball club	9,000,000.00	-		0.0%	9,000,000.00
055100100100 - Ministry of Local Government, Ct National Community Development Day Celebration involving the hosting of	5,850,000.00		-	0.0%	5,850,000.00
			-	0.0%	
055100100100 - Ministry of Local Government, CH Consultant Engagement for the supervision of the construction of befitting	2,000,000.00				2,000,000.00
055100100100 - Ministry of Local Government, Cl Purchase of 1No. Photocopying machines for Honourable Commissioner	750,000.00 400,000.00	-	-	0.0% 0.0%	750,000.00
055100100100 - Ministry of Local Government, Cl Purchase of 2 Sets of Computer Laptops for Honourable Commissioner an		-	-	n nua	
055100100100 - Ministry of Local Government, ChRepair of 2No. Power Generating Plants MP60 and MPAS	1,000,000.00	-	-	0.0%	400,000.00 1,000,000.00