

2 0 2 0 THIRD QUARTER [January to September]

Budget Implementation Report

Compiled by
Directorate of Budget and Economic Planning
Block A, New State Secretariat Complex
October, 2020

www.jsbepd.org www.jigawastate.gov.ng

Table of Contents

Contents

Table of Contents	2
1.0 – Introduction	3
2.0 - The 2020 Appropriation Law and the Effects of the COVID-19 Pandem	nic
	3
4.0 – Notes on the 2020 Revised Budget	5
4.0 – Infographics on the Profile of the Revised Budget	6
3.0 - Third Quarter Performance Appraisal of the Budget as Revised.	6
3.1 - Revenue Performance	8
3.2 - Expenditure Appraisal	8
- Conclusion and Recommendations	10
APPENDICES	12

1.0 - Introduction

This Report, as usual, presents an appraisal of the implementation of the 2020 Approved Budget as at the end of the Third Quarter covering the period January to September. It builds on the preceding Mid-Year report for the period of January to June to provide a more comprehensive picture of budget performance. Essentially, the report presents the revenue and expenditure performance through variance analysis, examination of the pattern, trends and composition of the both the revenue and expenditure outturns vis'a'vis the approved estimates. With only three months to the end of the Fiscal Year, the report will also try to provide some insights and recommendations aimed at achieving higher performance during the remaining period and addressing any possible issues observed that may be inimical to achieving the objectives of the budget.

2.0 - The 2020 Appropriation Law and the Effects of the COVID-19 Pandemic

The 2020 Approved Estimates backed by Law No. 11 of 2019 was conceived to sustain "Next Level Economic Growth and Social Transformation" Agenda of the State Government. This Law recurrent and capital expenditures. Even though the budget was very realistic, comprehensive and consistent with the policy objectives and priorities of the State, the global and domestic socioeconomic impact of the COVID-19 Pandemic makes the budget no longer practicable to be implemented as originally conceived. The macroeconomic assumptions that informed initial MTEF projections were no longer realistic as a result of the global economic crises that devastated almost all sectors. While an oil price of US\$55 per barrel was assumed in the Projection Model, at a point, this has dropped to less than US\$20 during the first quarter of the fiscal year. In the same vein, other parameters such as oil production levels, inflation rate, economic growth rate (as measured by GDP) and the ratio of mineral revenues that goes into the Federation Account were all adversely affected. Matters were made worst by the "lockdowns" that adversely affected movements of people, goods and services. In the midst of the financial meltdown and fiscal uncertainties, the 2020 Approved Estimates was revised to address the fiscal constraints which could completely derailed budget implementation as well as ensure that budgetary provisions are made to address the social and economic impacts of the pandemic on the people and the State's economy.

3.0 - The 2020 Revised Budget

The 2020 Budget was tagged "Budget of Sustained Economic Growth and Social Transformation - Meeting the Next Level Agenda" While the revised Budget still has this goal, majorly its objectives is to mitigate and contain the socioeconomic impacts of the COVID-19 Pandemic on the People and the State's economy. With over 12% of the revised estimates directly earmarked for COVID-specific expenditure, the revised Budget still aims to sustain access to and quality of human development services particularly in the area of Education, Health and Economic Empowerment.

Following a review of the macroeconomic framework as contained in the 2020 – 2022 MTEF, the 2020 Approved Budget was revised from N152.92 Billion as provided under Law No. 11 of 2019 to N124.357 Billion provided under the new Law No. 1 of 2020 – a reduction of over N28.56 billion equivalent to about 19% of the original budget. An overview of the details of the Revised Budget

compared against the Original Approved Estimate are provided in Table 1 below:

Table 1 - Overview of the Revised Budget

	Table 1 - Overview of the Revised Budget											
Items	Budget Components	2019 Approved Estimates	2020 Approved Estimates	Proportion of Total Approved Budget	2020 Proposed Estimates [REVISED]	Percentage Change	Proportion of Total Approved Budget as Revised	Remarks				
Conso	lidated Income and Expendi	ture Positions - A	pproved and	Revised Estir	nates							
1	Estimated Recurrent Revenue											
i.	Local (Independent) Revenue	14,210,000,000	15,331,000,000	10.0%	19,080,400,000	24.5%	15.3%	Additions: PAYE Refunds of N2.0 billion, 2018/19 SFTAS Grants (N4.86 bn) and COVID 19 FG Grant and Donations (N1.2 billion)				
ii.	Statutory Allocation	52,900,000,000	49,210,000,000	32.2%	34,617,000,000	-29.7%	27.8%	Averaged seven months projection based on reviewed indices From NGF/FGN MTEF of US25/b; 1.9 mbd, N360:US\$, 15% inflation rate, minus 4.42% GDP growth rate and 27% Mineral Ratio PLUS Jan May Actuals.				
ii.	Other Statutory Receipts (Excess Crude oil, Exchange Rate Differentials, NLG, SWF, etc)	4,500,000,000	4,500,000,000	2.9%	1,500,000,000	-66.7%	1.2%	This is considered expected receipts from NLG and Sovereign Wealth Funds of about N2.7 billion PLUS Q1 Outturn of about N300 million.				
iv.	Value Added Tax	13,860,000,000	18,889,000,000	12.4%	14,711,000,000	-22.1%	11.8%	Based on the reviewed indices projected for 7 Months plus Jan May Actuals with implementation of 7.5% upward review.				
٧.	Local Govt Contribution for Primary Personnel Cost	21,200,000,000	20,180,000,000	13.2%	20,180,000,000	0.0%	16.2%	This is a contra-entry funded by LGA Contributions				
vii	Local Govt Funding (60%) Gunduma Deployed Staff	1,560,000,000		0.0%			0.0%					
	Total Recurrent Income	108,230,000,000	108,110,000,000	70.7%	90,088,400,000	-16.7%	72.4%					
2	Capital Receipts											
i.	Transfer from General Reserves	16,160,000,000	13,848,000,000	9.1%	14,908,000,000	7.7%	12.0%	This s reviewed upward from N13.848 billion based on 2019 Financial Statements				
ii.	Grants & Reimbursements and Other Capital Receipts	31,250,000,000	25,572,000,000	16.7%	17,280,600,000	-32.4%	13.9%	LGA Contributions to joint Projects reduced to N2.365 billion and other grants and reimbursements				
iii.	External Loans	3,500,000,000	4,550,000,000	3.0%	2,080,000,000	-54.3%	1.7%	Reduced expected loan drawdowns				
iv.	Internal Loans	1,000,000,000	840,000,000	0.5%		-100.0%	0.0%	Removed				
	Total Capital Receipts	51,910,000,000	44,810,000,000	29.3%	34,268,600,000	-23.5%	27.6%	1				
1	Recurrent Expenditure											
i	Personnel Costs (LEAs Inclusive)	50,645,000,000	45,137,000,000	29.5%	44,647,500,000	-1.1%	35.9%	See details				
ï	Other Recurrent Expenditure	21,793,000,000	22,050,000,000	14.4%	18,765,500,000	-14.9%	15.1%	See details				
iii	Public Debt Charges	5,355,000,000	4,150,000,000	2.7%	1,560,000,000	-62.4%	1.3%	PDC limited to external loans deductions and contractual liabilities plus N960m paid in the 1st quarter				
iv	Stabilization	1,000,000,000	700,000,000	0.5%	425,000,000	-39.3%	0.3%	Stabilization to be increased to N50 m/m				
٧	Contingency Fund	4,812,000,000	4,500,000,000	2.9%	2,500,000,000	-44.4%	2.0%	The sum of N2 billion saved				
	Total Recurrent Expenditure (B+D+E)	83,605,000,000	76,537,000,000	50.1%	67,898,000,000	-11.3%	54.6%					
2	Capital Expenditure	76,535,000,000	76,383,000,000	49.9%	56,459,000,000	-26.1%	45.4%					
	Total Estimated Expenditure	160,140,000,000	152,920,000,000	100.0%	124,357,000,000	-18.7%	100.0%					
	Total Estimated Financial Resources	160,140,000,000	152,920,000,000	100.0%	124,357,000,000	-18.7%	100.0%					
	Total Expected Surplus/Deficit				-							

4.0 – Notes on the 2020 Revised Budget

(i) Recurrent Revenues

Reduced from ¥108.11 billion to ¥90.0884 billion. Affected areas include Statutory Allocation, Value Added Tax, Other Statutory Receipts from the Federation Account (such as Excess Crude oil, Exchange and Exchange Rate Differentials). This however included an addition of ¥1.0 billion and N200 million being expected COVID -19 Federal Grant and Private Donations respectively. The independent revenue estimates also now include envisaged SFTAS Grant for 2019 and PAYEE Refund hitherto not included in the estimates.

(ii) Capital Receipts

Reduced from \(\frac{\pmathbf{4}}{4}\)4.81 billion to \(\frac{\pmathbf{3}}{3}\)4.2686 billion. Major Areas affected include Local Governments' Capital Projects Contribution, UBEC Intervention, Water & Sanitation Grants from Donors and participating Local Governments' Contributions; ADB Agricultural Transformation Grants; IFAD, Fadama III+ and IDB Loans; and Mortgage Loan for Commercial Housing.

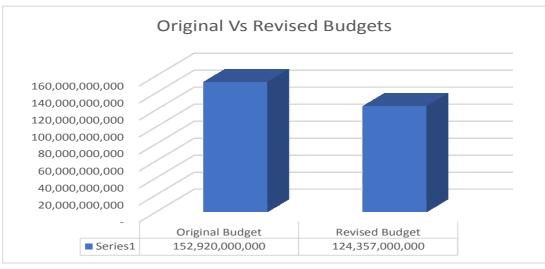
(iii) Recurrent Expenditure

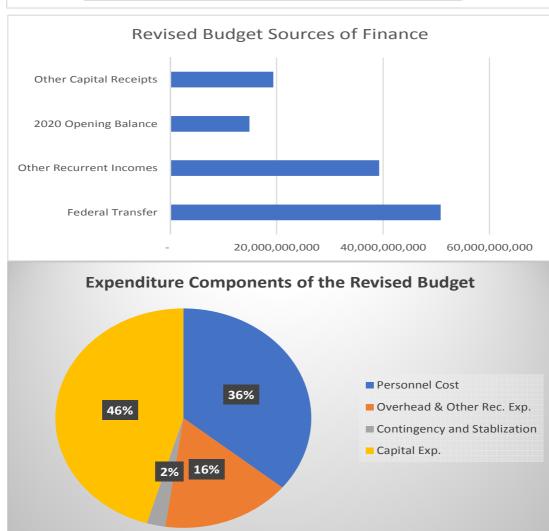
Reduced from \$76.573 billion to \$67.898 billion. Areas affected include Provisions for Contingency and Stabilization Funds; Public Debt Charges; and Overhead Cost Provisions of major MDAs including among others, Government House, House of Assembly, Deputy Governor's Office, Pilgrim Welfare Agency, Ministry of Finance and the Judiciary. It also includes a deduction of about \$300 million NYSC Allowance under Personnel Cost. .

(iv) Capital Expenditure

Reduced from \(\frac{\pmathbf{4}}{76.383}\) billion to \(\frac{\pmathbf{4}}{56.459}\) billion. Major Areas affected include Road Projects reduced by about \(\frac{\pmathbf{4}}{6.875}\) billion, UBEC Intervention and State matching grants, Agricultural support programs and projects, various Health Sector Projects, and Economic Empowerment. Adjustments were however made under the Health Sector to capture additional spending arising from the COVID-19 Pandemic.

4.0 - Infographics on the Profile of the Revised Budget





3.0 – Third Quarter Performance Appraisal of the Budget as Revised

This section provides general appraisal of the revenue and expenditure performance at the aggregate level. As presented Table 2, the assessment covered various income and expenditure components which was summed up from the income and expenditure outturns across MDAs and Sectors.

Items	Budget Components	2020 Approved Estimates	2020 Revised Estimates	Jan Sept. Outturns	Q3 Pro-rated Performance (%)	Pro-rated Variance	Balance
A	Aggregate Income	152,920,000,000	124,357,000,000	104,011,941,678	111.5%	11.5%	20,345,058,322
i	Recurrent Revenues	108,110,000,000	90,088,400,000	74,945,991,525	220.2%	20.2%	15,142,408,475
ii	Capital Receipts	44,810,000,000	34,268,600,000	29,065,950,153	113.1%	13.1%	5,202,649,847
В	Aggregate Expenditure	152,920,000,000	124,357,000,000	78,001,703,662	83.6%	-16.4%	46,355,296,338
i	Recurrent Expenditure	76,537,000,000	67,898,000,000	47,325,391,672	92.9%	-7.1%	20,572,608,328
ii	Capital Expenditure	76,383,000,000	56,459,000,000	30,676,311,990	72.4%	-27.6%	25,782,688,010

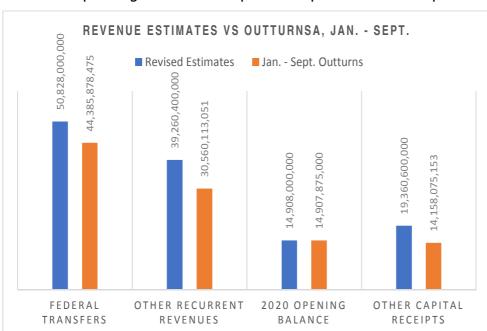
From both the income and expenditure sides as depicted in Table 2 above, Budget Implementation during the first nine months of the fiscal year indicated a very impressive and satisfactory performance with 111.5% and 83.6% implementation rates respectively compared against the revised budget estimates. The performance with the respect to flows of income was so impressive that even without the Opening Balance of over N14.9 Billion, performance would still have been over 95%. However, this magnitude of Opening Balance has contributed to the positive variance of about 11.5% during the period. Compared against the original approved budget of N152.92 Billion, the pro-rated performance would still have been almost 91%. It is worthy of note that both the two income components – recurrent revenues and capital receipts – performed credibly well with positive variances of about 20.2% and 13.1% respectively. From whatever perspective the performance is analyzed, the budget performance with respect to income flows was indeed very impressive during the period.

Total aggregate expenditure variance was about minus 16.4%, which, as earlier mentioned, was also a very satisfactory performance. While recurrent expenditure performance was as high as almost 93%, capital expenditure was 72.4%. The relatively high negative capital expenditure variance of over 27% may be seen as the only down side with regards to budget implementation as at the end of the Third Quarter. With the benefit of hindsight, it is envisaged that the full year report will indicate a Capital Expenditure performance that would be at par with the other components – several road projects contracts were awarded early in October which would significantly contribute to higher capital expenditure outturns at the end of the year.

3.1 - Revenue Performance

As mentioned from the onset, based on the revised budget estimates, there was an overall reduction of over N28.5 billion in the expected income for the financing of the budget equivalent to over 18.5% of the original estimates. The extent of the reduction as necessitated by the socioeconomic crises occasioned by the COVID-19 Global Pandemic was limited due to additional recurrent revenues factored into to the revised budget estimates. These revenues, comprising of PAYE Refund by the Federal Government, SFTAS Grants and COVID-19 Donations, helped to limit the severity of fiscal crises. Without these, the revised budget would have been over N36.4 billion less than the original approved estimates.

Details of the various revenue components for both recurrent incomes and capital receipts with their corresponding outturns and pro-rated performance are presented in Table 3. On the



recurrent revenue side, most of the income sources indicated significant positive variances that culminated in the overall positive variance of about 11.5%. Receipts from other Statutory Transfers from the Federal Government largely comprising of Exchange Rate Gain Allocation, Excess Bank Charges and Distribution of Solid Mineral Revenue

among others, also significantly contributed to the impressive performance with an accrual of almost N4 billion in nine months against an expectation of only N1.5 billion in the revised budget or N4.5 billion in the original estimate. The only significant downside is the with respect to Other Capital Receipt where only about N9.5 billion was recorded as the outturn during the period against the revised estimate of about N14 billion yielding a negative variance of almost 60%. These are however mostly grants with contra-entries on the expenditure side with no general effect on the entire expenditure side of the budget. In addition to the summarized details of the revenue performance, details by Agencies and revenue items are also provided in the Appendices to this narrative report.

3.2 - Expenditure Appraisal

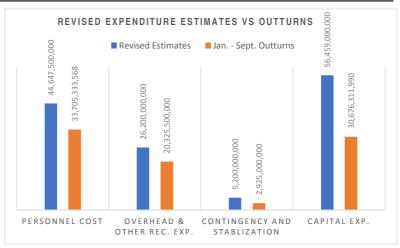
The expenditure side of the performance appraisal as at the end of September indicated about 83.6% budget implementation rate or a negative variance of about 16.4%. This is adjudged to

be very satisfactory. Table 3 gives the performance across the various expenditure

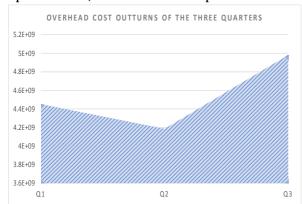
		Table 3 - Third	d Quarter Budget Imp	lementation Report			
Items	Budget Components	2020 Approved Estimates	2020 Revised Estimates	Jan Sept. Outturns	Q3 Pro-rated Performance (%)	Pro-rated Variance	Balance
_	- III O II (4 0)	450 000 000 000	404 000 000	30 004 300 000			40.055.000.000
В	Expenditure Outlay (1 + 2)	152,920,000,000	124,357,000,000	78,001,703,662	83.6%	-16.4%	46,355,296,338
1	Recurrent Expenditure	76,537,000,000	67,898,000,000	47,325,391,672	92.9%	-7.1%	20,572,608,328
i	Personnel Costs (inclusive of Pensions and LEAs Salaries)	45,137,000,000	44,647,500,000	33,705,333,568	100.7%	0.7%	10,942,166,432
ii	Other Overhead Cost	22,050,000,000	18,765,500,000	11,359,702,311	80.7%	-19.3%	7,405,797,689
iii	Public Debt Charges	4,150,000,000	1,560,000,000	2,138,272,460	182.8%	82.8%	578,272,460
iv	Stabilization	700,000,000	425,000,000	122,083,333	38.3%	-61.7%	302,916,667
٧	Contingency Fund	4,500,000,000	2,500,000,000				
2	Capital Expenditure	76,383,000,000	56,459,000,000	30,676,311,990	72.4%	-27.6%	25,782,688,010
vi	Administrative	2,997,500,000	1,967,500,000	1,042,899,258	70.7%	-29.3%	924,600,742
vii	Economic	43,023,600,000	27,329,600,000	14,270,476,905	69.6%	-30.4%	13,059,123,095
viii	Law & Justice	771,000,000	566,000,000	461,681,238	108.8%	8.8%	104,318,763
ix	Regional	-	-	-			-
х	Social	29,590,900,000	26,595,900,000	14,901,254,589	74.7%	-25.3%	11,694,645,411

components.

As could be seen, at the aggregate level, the performance across the two major components varied – with a recurrent and capital expenditure performances of about 93% and 72% respectively. With a negative of only about 7%, the recurrent expenditure performance is indeed, very excellent. Even at that however, looking at the recurrent expenditure constituents provides additional insights – 100% performance with



respect to personnel cost; almost 83% performance for overheads and other recurrent expenditures; over 182% on public debt charges; and just about 38% for Stabilization. The



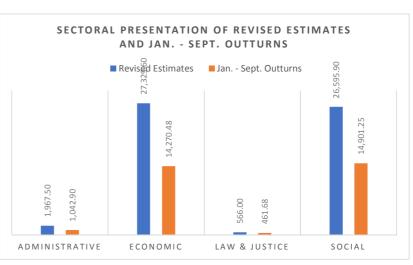
extraneously high positive variance with respect to PDC was based on the expectation of waiver on debt repayments due to the economic impact of the COVID-19 Pandemic which led to a reduction in the estimate from N4.5 billion in the original budget to N1.56 billion in the revised estimates. Because the waiver was late in coming, the outturn during the period turned out to be much higher than the revised estimates, hence the disproportionately high positive variance of almost 83%. With regards to overhead cost, there was a downward expenditure trend at the peak of the

pandemic during the second quarter as clearly visible in the chart depicting the outturns in the Three Quarters. This partly affected the expenditure outturns leading to a relatively higher

negative variance of up to about 19%. All these however has not significantly affected the overall recurrent expenditure, which as highlighted was as much as almost 93%.

Even though as presented in Table 3 above, the capital expenditure performance of about 72%

is relatively less satisfactory compared to recurrent expenditure, this could still be seen as excellent especially when compared against the outturn as at the end of the second quarter when performance was reported to be only about 47%. This indicates a heightened capital expenditure implementation rate during Q2 which is expected to continue throughout Q4. trend suggests a much more impressive capital expenditure at



the end of the year. Consistent with the proportionate distribution of the capital expenditure estimates across the four sectors, about 95% of the outturns were in the Economic and Social

	Table 4: Proportionate Distributions						
Sector	Revised Estimates	Jan Sept.					
	Reviseu Estillates	Outturns					
Administrative	3.5%	3.4%					
Economic	48.4%	46.5%					
Law & Justice	1.0%	1.5%					
Social	47.1%	48.6%					
Total	100.0%	100.0%					

Sectors with about N14.27 billion and N14.9 billion respectively which are respectively equivalent to about 46.5% and 48.6% of the total outturns. The proportional distributions of both the revised estimates and respective outturns are presented in Table 4. Even though outturns in the Administrative and Law & Justice Sectors are relatively small in absolute terms, these are however,

proportionate to the Revised Estimates. This goes to show that the capital expenditure pattern is very consistent and evenly spread – no sector is left behind in terms of funding proportionate to the approved allocation to the sector. Details of the actual expenditure performance are presented in the appendices indicating the original and revised estimates, the outturns for the period of January to September, the computed pro-rated performance, variances and balances – detailed for all projects and programs across all Ministries, Department and Agencies in the four Sectors.

- Conclusion and Recommendations

In conclusion therefore, the third quarter budget implementation report indicated a very impressive performance for both the aggregate revenue and expenditure components at about 112% and 83% respectively. In addition, most of the key components of these also equally indicated excellent performance. Even though the socioeconomic effects of the COVID-19 which necessitated for a review of the 2020 Approved Estimates has resulted in less satisfactory performance during the Second Quarter, it is apparently clear that budget implementation was backed on track during

the third quarter. Maintaining the same trajectory in the fourth quarter would lead to an excellent full-year budget performance for all aspects and components of the budget. This is exactly what needs to be done throughout the remaining period of the year through speeded up procurement processes and commencement of new projects so that they become ongoing projects into the next fiscal year. Obviously, with higher budget implementation performance, comes more budgetary outputs and outcomes leading to the attainment of the objectives of the budget. Sustaining the third quarter trend will significantly contribute to attainment of the objective of sustaining the "Next Level Economic Growth and Social Transformation" Agenda of the State Government. With the overarching objective of continuous improvement in the socioeconomic wellbeing of the citizens.

APPENDICES

			Annualis O. Day	Jigawa State Estim		-1				
Rev.		Original Approved	Approved	enue Outturns (Third (Juaner, January - Se		3rd Quarter Total	Q3 Pro-	Pro-rated	
Codes	Item Description	Estimates 2020	(Revised) Estimates 2020	First Quarter	Second Quarter	Third Quarter	(Jan - Sept.)	Performan ce (%)	Variance	Balance
	Recurrent Recipts Summarry	108,110,000,000	90,088,400,000	22,320,224,629	23,340,056,938	25,189,769,448	70,850,051,016	104.9%	4.9%	19,238,348,98
			,,,,		,					,,
110101	Statutory Allocation	49,210,000,000	34,617,000,000	10,913,924,192.16	8,663,478,359.20	10,588,557,963	30,165,960,515	116.2%	16.2%	4,451,039,485
	Value Added Tax	18,889,000,000	14,711,000,000	3,600,500,759.19	3,532,995,813.92	3,091,034,303	10,224,530,876	92.7%		4,486,469,124
	Excess CrudeOil and Other Federal Statutory									
110103	Transfers	4,500,000,000	1,500,000,000	361,433,641.70	1,732,003,602.24	1,901,949,840	3,995,387,084	355.1%		(2,495,387,084
	LGA Contribution Prim. Edu. (100%) State Taxes (BIR)	20,180,000,000 2,790,000,000	20,180,000,000 2,785,000,000	4,743,276,265.70 625,621,006.25	4,719,449,735.79	4,642,810,529 2,347,048,187	14,105,536,530	93.2%		6,074,463,470
120101 120201	Other Ministry of Finance Revenues	4,669,204,000	9,019,604,000	590,680,313.81	688,097,118.51 2,594,493,020.34	994,866,706	3,660,766,312 4,180,040,040	175.3% 61.8%		(875,766,312 4,839,563,960
120213	Recurrent Receiepts / Reimbursements from	3,662,000,000	3,432,000,000	989,245,330.82	877,101,831.39	1,210,505,365	3,076,852,527	119.5%	19.5%	355,147,473
120201	Local Govts. Other MDAs Recurrent Revenues	4,209,796,000	3,843,796,000	495,543,119.43	532,437,457.09	412,996,555	1,440,977,132	50.0%		2,402,818,868
ILULUI	One: WEX Treatment Trevendes	4,200,700,000	0,040,700,000	400,040,110.40	002,407,407.00	-	-	30.070	30.070	-
	Other Ministry of Finance Revenues	4,669,204,000	9,019,604,000	590,680,313.81	2,594,493,020.34	994,866,706	4,180,040,040	61.8%	-38.2%	4,839,563,960
120201	Other Ministry of Finance Recurrent Revenues	1,909,204,000	959,604,000	590,680,313.81	614,493,020.34	496,032,451	1,701,205,785	236.4%	136.4%	(741,601,785
120213	Federal Grants and Reimbursements	2,760,000,000	4,860,000,000	-	1,980,000,000.00	-	1,980,000,000	54.3%	-45.7%	2,880,000,000
	(SFTAS) PAYE Refund	-	2,000,000,000	-	2,000,000,000.00	498,834,255	997,668,510	66.5%		1,002,331,490
	COVID - 19 Donations and Grants	-	1,200,000,000	-	1,118,272,000.00	-	1,118,272,000	124.3%		81,728,000
	Recurrent Receiepts from Local Govts (Financing Items)	3,662,000,000	3,432,000,000	989,245,331	877,101,831.39	1,210,505,365	3,076,852,527	119.5%	19.5%	355,147,473
18012	Grants & Reimbursement from Local Govts.	480,000,000	480,000,000	119,462,999.85	91,143,000.02	91,743,000	302,349,000	84.0%	-16.0%	177,651,000
18012	(Special Services) Grants & Reimbursement from Local Govts.	175,000,000	122,500,000	60,357,214.10	57,473,711.74	133,645,873	251,476,799	273.7%	173.7%	(128,976,799
18012	(Min of Local Govt.) Grants & Reimbursement from Local Govts.	318,000,000	268,000,000	135,127,047.40	61,680,472.38	257,466,285	454,273,805	226.0%		(186,273,805
18012	(State University) Grants & Reimbursement from Local Govts.									
	(Min of Water Res.) Grants & Reimbursement from Local Govts.	744,000,000	744,000,000	152,551,043.00	176,259,575.92	153,319,749	482,130,368	86.4%		261,869,632
18012	(Min of Works) Grants & Reimbursement from Local Govts.	1,178,000,000	1,178,000,000	294,704,400.00	294,704,400.00	294,704,400	884,113,200	100.1%		293,886,800
18012	(Local Govt Audit) Grants & Reimbursement from Local Govts.	175,000,000	122,500,000	63,026,075.05	58,949,146.30	61,300,203	183,275,425	199.5%		(60,775,425
18012 18012	(LGSC) Grants & Heimbursement from Local Govis.	250,000,000 227,000,000	175,000,000	123,881,551.42	109,926,525.03	128,733,142	362,541,219	276.2% 49.5%		142,658,000
18012	(Rehabilitation Board) Grants & Reimbursement from Local Govts.	95,000,000	227,000,000 95,000,000	17,625,000.00 22,510,000.00	3,705,000.00	63,012,000 26,580,712	84,342,000 72,350,712	101.5%		22,649,288
18012	(PHCD Agency) Grants & Reimbursement from Local Govts.	20,000,000	20,000,000	22,010,000.00	20,200,000.00	20,000,712	72,000,712	0.0%		20,000,000
10012	(SIEC)	20,000,000	20,000,000	· ·	•	•	-	0.070	-100.076	20,000,000
	Board of Internal Revenue (State Taxes)	2,790,000,000	2,785,000,000	625,621,006.25	688,097,118.51	2,347,048,187	3,660,766,312	175.3%	75.3%	(875,766,312
	Pay-As-You-Earn (Public Sector)	2,000,000,000		511,108,127.23	614,406,821.90	2,038,054,388	3,163,569,337	210.9%		(1,163,569,337
	Stamp Duty Pay-As-You-Earn (Non-Public-Sector)	600,000 450,000,000	600,000 445,000,000	0.00 61,580,718.76	53,492,343.32	253,200 209,217,793	253,200 324,290,855	56.3% 97.2%		346,800 120,709,145
	Withholding Tax On Bank Deposits	60,000,000	60,000,000	12,650,326.20	5,979,904.03	22,100,585	40,730,815	90.5%		19,269,185
12010114	Withholding Tax on Non-limited Liability	100 000 000	100 000 000	00 004 040 05	44 400 000 00	00 101 100	76,561,760	78.5%	-21.5%	53,438,240
12010401	Company/Contractors Withholding Tax on Dividend	130,000,000 2,500,000		26,294,018.35 1,174.30	11,133,262.26 726,787.00	39,134,480 747,109	1,475,071	78.7%	-21.3%	1,024,929
	Withholding Tax on Rent	5,000,000		0.00	-	525,700	525,700	14.0%		4,474,300
	Direct Assessment Tax	15,000,000	15,000,000	1,832,974.41	800,500.00	12,033,765	14,667,240	130.4%	30.4%	332,760
	Registration of Voluntary Organization Motor Vehicle Licenses	18,000,000	18,000,000	3,705,000.00	860,000.00	10,790,000	15,355,000	113.7%	13.7%	2,645,000
	Drivers' Licenses	15,000,000		2,603,000.00	590,000.00	6,641,500	9,834,500	87.4%		5,165,500
12020149	Communication Equipment Installation Permit	5,000,000	5,000,000	1,056,000.00		1,056,000	2,112,000	56.3%	-43.7%	2,888,000
12020402	Mislleneous Road Traffic Registration Fees	200,000		0.00	-	-	-	0.0%	-100.0%	200,000
12020479	Motor Vehicles, Taxi and Motor Cycle	1 500 000	1 500 000	70 000 00	_	00.000	153,000	13.6%	-86.4%	1,347,000
12020493	Registration Fees Auto Mechanic Registration Fees	1,500,000 200,000		70,000.00	-	83,000	-	0.0%	-100.0%	200,000
12020494	Annual Communication Equipment Installation							0.0%		5,000,000
	Fees Passenger Manifest and Way Bill	5,000,000 2,000,000	5,000,000 2,000,000	0.00 316,667.00	50,000.00	656,667	1,023,334	68.2%		976,666
	Proceeds from Number Plates	80,000,000		4,403,000.00	57,500.00	5,754,000	10,214,500	17.0%		69,785,500
	Other Ministries, Departments and						1,027,980,577	35.7%	-64.3%	2,815,815,423
11001001	Agencies (Government House	4,209,796,000 100,000	3,843,796,000 100,000	495,543,119 10,000.00	532,437,457.09		10,000	13.3%		90,000
	(Due Process & Project Monitoring Bureau	1,500,000	1,500,000	720,000.00	-	310,500	1,030,500	91.6%		469,500
11001007	(Pilgrim Welfare Agency	5,000,000	5,000,000	0.00	-	-	-	0.0%		5,000,000
	(State Emergency Management Agency (Administration & Finance Directorate	10t 500,000	10t 500,000	0.00	-	12,000,000	12,000,000	3200.0%	3100.0%	(11,500,000
	Chieftaincy & Religious Affairs Department		10t	0.00	-	12,000,000	12,000,000	JE00.0 /0	-100.0%	(11,000,000

111018001(Special Service Directorate		10t			Third Quar	-		-100.0%	
11018002(Council Affairs Department	12,000,000	21,000,000	9,243,000.00	1,681,000.00	2,801,000	13,725,000	87.1%	-12.9%	7,275,000
25001001(Office of the Head of State Civil Service	50,000	50,000	0.00			·	0.0%	-100.0%	50,000
Establishment and Service Matters	000.000	000.000	45 500 00			15,500	6.9%	-93.1%	284,500
25001002(Directorate Manpower Development and Training	300,000	300,000	15,500.00	-	•				
25001003(Directorate	500,000	500,000	0.00	_	_	-	0.0%	-100.0%	500,000
Directorate of Salary and Pension	300,000	300,000	0.00						
25001004(Administration	30,000	30,000	0.00	-	-	-	0.0%	-100.0%	30,000
25001005(Manpower Development Institute	74,000,000	74,000,000	23,110,820.96	-	-	23,110,821	41.6%	-58.4%	50,889,179
40001001(Office of the Auditor General	500,000	500,000	420,000.00	-	-	420,000	112.0%	12.0%	80,000
40002001(Directorate of Local Government Audit	1,620,000	1,620,000	0.00	-			0.0%	-100.0%	1,620,000
47001001(Civil Service Commission	200,000	200,000	20,500.00	17.700.00	30,000	50,500	33.7%	-66.3%	149,500
47002001(Local Government Service Commission 48001001(State Independent Electoral Commission	1,000,000 31,200,000	1,000,000 31,200,000	0.00	17,700.00	82,000	99,700	13.3%	-86.7% -100.0%	900,300
15001001(Ministry of Agriculture & Natural Resources	4,000,000	4,000,000	5,000.00	-	26,000	31,000	1.0%	-99.0%	3,969,000
15021021(Jigawa State Agricultural Research Institute	600,000	600,000	180,000.00	-	-	180,000	40.0%	-60.0%	420,000
Jigawa State Agricultural & Rural							0.0%	-100.0%	200,000,000
15102001(Development Authority	300,000,000	200,000,000	0.00	-	-	•	0.0%	-100.0%	200,000,000
215115115(Farmers And Herdsman Board	600,000	600,000	0.00	-	-	-	0.0%	-100.0%	600,000
220001001(Ministry of Finance & Economic Planning					90,791,225	90,791,225	#DIV/0!		(90,791,225
220003001(Budget and Economic Planning Directorate	50,000	50,000	0.00	-	450.050	450.050	0.0%	-100.0%	50,000
220008001(Board of Internal Revenue Ministry of Commerce, Industries and Co-	4,400,000				152,952	152,952	#DIV/0!		(152,952
222001001(operatives	5,000,000	3,000,000	660,000.00	_	773,000	1,433,000	63.7%	-36.3%	1,567,000
222001001(Operatives 222001002(Mineral Resources Development Agency	550,000	550,000	0.00	-	- 10,000	-	0.0%	-100.0%	550,000
227006001(Directorate of Economic Empowerment	203,000,000	60,000,000	144,000.00	-	-	144,000	0.3%	-99.7%	59,856,000
234001001(Ministry of Works & Transport	36,500,000	36,500,000	1,153,400.00	-	236,000	1,389,400	5.1%	-94.9%	35,110,600
234004001(Jigawa Roads Maintenance Agency	4,000,000	4,000,000	600,000.00	-	-	600,000	20.0%	-80.0%	3,400,000
234008003(Rural Electricity Board	400,000	400,000	0.00	-	-	-	0.0%	-100.0%	400,000
234009001(Fire Service Directorate	1,000,000	1,000,000	222,000.00	-	116,000	338,000	45.1%	-54.9%	662,000
252001001(Ministry of Water Resources 252102001(Jigawa state Water Board	200,000	200,000	0.00 3,682,200.00	4,542,200.00	5,817,200	14.041.600	0.0% 62.4%	-100.0% -37.6%	200,000 15,958,400
252103001(Rural Water Supply and Sanitation Agency	6,000,000	6.000.000	0.00	1,730,000.00	337,088	2.067.088	45.9%	-54.1%	3,932,912
252104001(Small Town Water Supply Agency	9,000,000	9,000,000	1,820,000.00	322,000.00	99,000	2,241,000	33.2%	-66.8%	6,759,000
Ministry of Lands, Housing, Urban & Regional	.,,,,,,,,	.,,	,, ,,,,,,,,,,,,,,,,,,,,,,,,,,,,,,,,,,,,	,,,,,,,	,				
260001001(Planning Development	200,000,000	50,000,000	16,108,976.14	10,431,297.00	6,835,206	33,375,479	89.0%	-11.0%	16,624,521
260002001(Jigawa State Housing Authority	120,000,000	120,000,000	12,871,035.76	4,650,085.48	-	17,521,121	19.5%	-80.5%	102,478,879
260003001(Urban Development Board	15,000,000	15,000,000	10,005,000.00	-	36,850,000	46,855,000	416.5%	316.5%	(31,855,000
200004004(D. t Cit- D	0.000.000	0.000.000	105 000 00			105,000	4.7%	-95.3%	2,895,000
260004001(Dutse Capital Development Authority (DCDA) B18005001(High Court of Justice	3,000,000	3,000,000 9,000,000	105,000.00 3,140,064.40	311,934.40	1,868,122	5,320,120	78.8%	-21.2%	3,679,880
B18006001(Sharia Court of Appeal	9,000,000 5,500,000	5,500,000	1,164,646.04	311,934.40	1,092,329	2,256,975	54.7%	-45.3%	3,243,025
B18011001(Judicial Service Commission	40,000	40,000	5,000.00	5,400.00	364,260	374,660	1248.9%	1148.9%	(334,660
326001001(Ministry of Justice	300,000,000	300,000,000	146,653,677.65	34,340,629.70	37,000,436	217,994,743	96.9%	-3.1%	82,005,257
Ministry of Women Affairs & Social							0.0%	-100.0%	350,000
514001001(Development	350,000	350,000	0.00	-	-	•			330,000
514001002(Jigawa State Rehabilitation Board	420,000	420,000	0.00	-	-	-	0.0%	-100.0%	420,000
517001001(Ministry of Education, Science & Technology	4,300,000	4,300,000	600,000.00	-	50,000	650,000	20.2%	-79.8%	3,650,000
517003001(State Universal Basic Education Board	25,850,000	25,850,000	2,940,000.00	3,600,000.00	-	6,540,000	33.7% 9.7%	-66.3% -90.3%	19,310,000
517008001(Library Board 517010001(Agency for Mass Education	1,000,000 400,000	1,000,000 400,000	72,500.00 0.00	-		72,500	0.0%	-90.3%	927,500 400,000
517010001(Agency to Mass Education 517011001(Nomadic Education Agency	2,000,000	2,000,000	0.00	-		-	0.0%	-100.0%	2,000,000
517018001(Jigawa State Polytechnic	100,000,000	100,000,000	86,495,636.75	98,220.00	1,889,723	88,483,580	118.0%	18.0%	11,516,420
517018002(Bilyaminu Usman Polytechnic Hadejia	70,000,000	70,000,000	29,342,755.00	78,000.00	-	29,420,755	56.0%	-44.0%	40,579,245
517019001(Jigawa State College of Education	120,000,000	120,000,000	6,377,255.00	3,342,230.00	6,568,112	16,287,597	18.1%	-81.9%	103,712,403
517021001(Sule Lamido University	450,000,000	132,000,000	12,115,741.87	1,440,700.00	6,726,500	20,282,942	20.5%	-79.5%	111,717,058
517055001(Science & Technical Education Board	900,000	900,000	0.00	-	-	-	0.0%	-100.0%	900,000
517056001(Jigawa State Scholarship Board	8,000,000	8,000,000	3,034,199.25	4,000.00	1,005,299	4,043,498	67.4%	-32.6%	3,956,502
517056002(Dutse Model / Capital School	105,000,000	105,000,000	33,645,271.29	75,367.42	-	33,720,639	42.8%	-57.2%	71,279,361
517056002(Administration and Finance	105,000,000	105,000,000	0.00	-	-	-	0.0%	-100.0%	105,000,000
517060001(Jigawa State College of Islamic Legal Studies	100,000,000	100,000,000	52,922,363.10	41,500.00	2,818,960	55,782,823	74.4%	-25.6%	44,217,177
17061001(Institute of Information Technology	163,000,000	163,000,000	23,549,040.00	1,764,520.00	2,452,000	27,765,560	22.7%	-77.3%	135,234,440
17063001(Islamic Education Bureau	540,000	540,000	0.00	-	-	- 1	0.0%	-100.0%	540,000
21001001(Ministry of Health	1,506,300,000	1,506,300,000	278,279,006.10	302,745,065.75	116,931,851	697,955,923	61.8%	-38.2%	808,344,077
210010011Babura General Hospital	12,500,000	12,500,000	782,650.00	12,351,210.00	-	13,133,860	140.1%	40.1%	(633,860
210010011Birnin Kudu General Hospital	14,100,000	14,100,000	9,649,728.00	27,062,791.00	16,282,713	52,995,232	501.1%	401.1%	(38,895,232
210010011Birniwa General Hospital 210010011Dutse General Hospital	8,000,000 52,000,000	8,000,000 52,000,000	142,050.00 11,428,515.52	7,476,996.89 31,756,519.11	2,238,894 17,160,346	9,857,941 60,345,381	164.3% 154.7%	64.3% 54.7%	(1,857,941
210010011Buise General Hospital	26,480,000	26,480,000	5,820,060.92	22,063,541.92	5,355,177	33,238,780	167.4%	67.4%	(6,758,780
210010011Gwaram Cottage Hospital	8,000,000	8,000,000	988,450.00	5,953,070.00	2,263,700	9,205,220	153.4%	53.4%	(1,205,220
210010011Hadejia General Hospital	31,490,000	31,490,000	7,785,614.32	7,048,831.00	7,500,733	22,335,178	94.6%	-5.4%	9,154,822
	6,466,000	6,466,000	0.00	-		-	0.0%	-100.0%	6,466,000
210010011Hadejia Tuberculosis and Leprosy Hospital					0.000.444	40.004.004			
5210010011Hadejia Tuberculosis and Leprosy Hospital 5210010011Jahun General Hosptal	20,910,000	20,910,000	8,324,669.84	6,947,310.00	3,089,111	18,361,091	117.1%	17.1%	2,548,909
210010011Jahun General Hosptal 210010011Kafin Hausa (Bulangu) Cottage Hospital	20,910,000 8,000,000	8,000,000	382,300.00	4,152,800.00	-	4,535,100	75.6%	-24.4%	3,464,900
210010011Jahun General Hosptal 210010011Kafin Hausa (Bulangu) Cottage Hospital 21001001Kafin Hausa General Hospital	20,910,000 8,000,000 9,000,000	8,000,000 9,000,000	382,300.00 2,326,030.00	4,152,800.00 2,936,230.00	2,005,714	4,535,100 7,267,974	75.6% 107.7%	-24.4% 7.7%	3,464,900 1,732,026
21001001 Jahun General Hosptal 21001001 Kafin Hausa (Bulangu) Cottage Hospital 21001001:Kafin Hausa General Hospital 21001001:Kazaure General Hospital	20,910,000 8,000,000 9,000,000 18,000,000	8,000,000 9,000,000 18,000,000	382,300.00 2,326,030.00 8,538,934.60	4,152,800.00	-	4,535,100	75.6% 107.7% 309.1%	-24.4% 7.7% 209.1%	3,464,900 1,732,026 (23,733,948
210010011Jahun General Hosptal 210010011Kafin Hausa (Bulangu) Cottage Hospital	20,910,000 8,000,000 9,000,000	8,000,000 9,000,000	382,300.00 2,326,030.00	4,152,800.00 2,936,230.00	2,005,714	4,535,100 7,267,974	75.6% 107.7%	-24.4% 7.7%	3,464,900 1,732,026

21003001(Primary Health Care Development Agency					-	-			-
21104001(School of Nursing Birnin Kudu	25,000,000	25,000,000	3,354,718.00	-	-	3,354,718	17.9%	-82.1%	21,645,282
21104001(School of Midwifery Birnin Kudu	19,000,000	19,000,000	2,224,950.00	-	-	2,224,950	15.6%	-84.4%	16,775,050
21104001(School of Nursing Hadejia	2,000,000	2,000,000	0.00	-	-	-	0.0%	-100.0%	2,000,000
21106001(School of Health Technology	22,000,000	22,000,000	0.00	-	-	-	0.0%	-100.0%	22,000,000
21116001(Rasheed Shekoni Specialist Hospital	52,000,000	52,000,000	3,788,200.00	1,941,400.00	-	5,729,600	14.7%	-85.3%	46,270,400
Ministry of Information Youths, Sports and						120.000	12.3%	-87.7%	1,180,000
23001001(Culture	1,300,000	1,300,000	115,000.00	-	5,000	120,000	12.3%	-01.170	1,100,000
23002001(History and Culture Bureau	850,000	850,000	0.00	-	-	-	0.0%	-100.0%	850,000
23003001(Jigawa State Television	12,000,000	12,000,000	1,622,623.00	1,200,741.02	3,490,000	6,313,364	70.1%	-29.9%	5,686,636
Jigawa State Broadcasting Corporation						2,740,000	12.2%	-87.8%	27,260,000
23004001((Radio)	30,000,000	30,000,000	2,740,000.00	-	-	2,740,000	12.270	-07.070	27,200,000
23005001(Jigawa State Printing Press	4,500,000	4,500,000	609,150.00	-	49,500	658,650	19.5%	-80.5%	3,841,350
23007001(Jigawa State Sports Council	1,500,000	1,500,000	0.00	-	-	-	0.0%	-100.0%	1,500,000
35001001(Ministry of Environment	2,000,000	2,000,000	0.00	-	135,000	135,000	9.0%	-91.0%	1,865,000
Jigawa State Environmental Protection						155,100	17.2%	-82.8%	1,044,900
35016001(Agency (JISEPA)	1,200,000	1,200,000	114,600.00	8,100.00	32,400	155,100	17.270	-02.070	1,044,900
51001001(Ministry Of Local Government	500,000	500,000	0.00	-	-	-	0.0%	-100.0%	500,000

				Jinawa St	ate Estimates, 2020						Report
			Third Quarter Bu	dget Implementation			tember)				
		Responsible	Original Approved	Approved (Revised)		Jan dec.Outturns		3rd Quarter Total	Q3 Pro-rated	Pro-rated	Balance at
Rev. Codes	Item Description	Agencies	Estimates 2020	Estimates 2020	First Quarter	Second Quarter	Third Qquarter	(Jan - Sept.)	Performance (%)	Performance Variance (%)	Quarter End
	Capital Receipts	ļ.,,,,,,,,,,,,,,,,,,,,,,,,,,,,,,,,,,,,	44,810,000,000	34,268,600,000	24,992,651,301	1,578,599,533	2,494,699,319	29,065,950,153	113.1%	13.1%	5,202,649,84
	1							l			
1301	Aids anad Grants		4,311,000,000	3,201,000,000	2,103,048,844	1,116,163,110	188,458,046	3,407,670,001	141.9%	41.9%	206,670,0
1401	Transfer from General Reserves		13,848,000,000	14,908,000,000	14,907,875,000			14,907,875,000	133.3%	33.3%	(125,0
1402	Other Capital Receipts		21,261,000,000	14,079,600,000	7,153,681,082	462,436,423	1,927,241,272	9,543,358,777	90.4%	-9.6%	(4,536,241,2
1403	Loans / Borrowing Receipts		5,390,000,000	2,080,000,000	828,046,375	•	379,000,000	1,207,046,375	77.4%	-22.6%	(872,953,62
1301	AID Domestic and Foreign		4,311,000,000	3,201,000,000	2,103,048,844	1,116,163,110	188,458,046	3,407,670,001	141.9%	41.9%	206,670,00
130103	Domestic Grants		0.047.000.000	0.000.000.000	0.050.000.000	4 440 400 440		0 400 400 440	470.00	76.0%	700 400 4
		CURER	2,347,000,000	2,398,000,000	2,050,000,000	1,116,163,110	•		176.0%		768,163,1
13010303	Global Education Grants (World Bank GPE/NIPP) Global Education Grants (World Bank - BESDA)	SUBEB	397,000,000	448,000,000	100,000,000	1,116,163,110		1,216,163,110	362.0%	262.0% 33.3%	768,163,1
13010305 130104	Foreign Grants	OUBEB	1,950,000,000 1,964,000,000	1,950,000,000 803,000,000	1,950,000,000 53,048,844		188,458,046	1,950,000,000 241,506,890	133.3% 40.1%	-59.9%	(561,493,11
130104	Unicef Primary Health Care Grant	PHCDA	280,000,000	280,000,000	53,048,844	-	188,458,046	53,048,844	40.1% 25.3%	-59.9% -74.7%	(226,951,15
13010402	Sasakawa Global Agricultural Grants	JARDA	12,000,000	12,000,000	33,040,044			33,040,044	0.0%	-100.0%	(12,000,00
13010403	Rural Water Supply and Sanitation Grants	RUWASA	1,672,000,000	511,000,000	-	-	188,458,046	188,458,046	49.2%	-50.8%	(322,541,95
							,,				
1401	Transfer from Consolidated Funds to CDF		13,848,000,000	14,908,000,000	14,907,875,000	-		14,907,875,000	133.3%	33.3%	125,00
14010101	Expected Balance as at 1st January	MoF	13,848,000,000	14,908,000,000	14,907,875,000			14,907,875,000	133.3%	33.3%	(125,00
1402	Other Capital Receipts		21,261,000,000	14,079,600,000	7,153,681,082	462,436,423	1,927,241,272	9,543,358,777	90.4%	-9.6%	4,536,241,22
140202	Other Capital Receipts										
14020201	Local Government Capital Contributions	MoF	6,000,000,000	2,365,000,000	3,600,000,000			3,600,000,000	203.0%	103.0%	1,235,000,00
14020201	Local Government Capital Contributions	RUWASA	1,043,000,000	396,600,000	-	-	113,074,828	113,074,828	38.0%	-62.0%	(283,525,17
14020201	Local Government Capital Contributions	SLU	682,000,000	432,000,000	156,228,297			156,228,297	48.2%	-51.8%	(275,771,70
14020201	Local Government Capital Contributions	PCDA	122,000,000	122,000,000	80,800,000			80,800,000	88.3%	-11.7%	(41,200,00
14020204	Federal Grants for Universal Basic Education	SUBEB	1,930,000,000	1,380,000,000	1,542,000,000			1,542,000,000	149.0%	49.0%	162,000,00
14020205	Federal Tertiary Education Grants	Polytechnic	803,000,000	803,000,000	306,826,954	191,071,433	-	497,898,387	82.7%	-17.3%	(305,101,6
14020205	Federal Tertiary Education Grants	Binyaminu Usn	486,000,000	486,000,000	272,283,340	122,716,660	-	395,000,000	108.4%	8.4%	(91,000,00
14020205	Federal Tertiary Education Grants	CoE	480,000,000	480,000,000	185,512,540	148,648,330	223,783,002	557,943,872	155.0%	55.0%	77,943,87
14020205	Federal Tertiary Education Grants	SLU	1,534,000,000	1,534,000,000	142,558,409	-	1,590,383,443	1,732,941,852	150.6%	50.6%	198,941,85
14020206	European Union Water Supply & Sanitation Grants	MWR	260,000,000	260,000,000					0.0%	-100.0%	(260,000,00
14020207	European Union Governance Reform Grants	BEPD	750,000,000	750,000,000	254,198,092			254,198,092	45.2%	-54.8%	(495,801,90
14020208	Federal Grants Water Projects	MWR	300,000,000	300,000,000				-	0.0%	-100.0%	(300,000,00
14020208	Federal Grants Water Projects (PEEWASH)	RUWASA	400,000,000	300,000,000				·	0.0%	-100.0%	(300,000,00
14020209	World Bank Supported Save-One- Million Lives	MoH	840,000,000	840,000,000	595,175,000			595,175,000	94.5%	-5.5%	(244,825,00
14020210	African Development Bank Grants	JARDA	4,300,000,000	2,300,000,000				-	0.0%	-100.0%	(2,300,000,00
14020211	Federal Grants SDGs Grants	BEPD	250,000,000	250,000,000				-	0.0%	-100.0%	(250,000,00
14020213	Capital Loan Repayment	MoF	1,000,000,000	1,000,000,000				-	0.0%	-100.0%	(1,000,000,00
14020215	Other Capital Receipts (NPFS)	JARDA MoH	40,000,000	40,000,000	10 000 450			10 000 450	0.0%	-100.0%	(40,000,00
14020215	Other Capital Receipts (Global Fund for TBL)	MOM	41,000,000	41,000,000	18,098,450			18,098,450	58.9%	-41.1%	(22,901,55
1403	Loans / Borrowing Receipts		5,390,000,000	2,080,000,000	828,046,375	-	379,000,000	1,207,046,375	77.4%	-22.6%	872,953,62
140302	International Loans / Borrowings		4,550,000,000	2,080,000,000	828,046,375	-	379,000,000	1,207,046,375	77.4%	-22.6%	(872,953,62
14030206	IFAD Loan & Grant	JADA	750,000,000	500,000,000	341,679,538		. ,	341,679,538	91.1%	-8.9%	(158,320,46
14030207	World Bank Loan (Fadama III)	JARDA	1,400,000,000	500,000,000	486,366,837			486,366,837	129.7%	29.7%	(13,633,16
14030208	Islamic Development Bank	JADA	2,400,000,000	1,080,000,000	-		379,000,000	379,000,000	46.8%	-53.2%	(701,000,00
140302	Domestic Loans / Borrowings Receipt		840,000,000	.,,,	-		-	-			(,,
14030205	Federal Mortgage Loan	JSHA	840,000,000							-100.0%	

## Committee Page		Appe	ndix 4 - Personn	Jigawa State E el Costs Outturns	Stimates, 2020 (Third Quarter -	January to Sept	ember)			
					2nd 0:	uanton Total (Ian	huna)	0.15		
11/10/2010 Commert Note	org. Codes	Organizations / Sub-Organizations		(Revised)	1st Quarter Total (Jan -	2nd Quarter Total (Apr	3rd Quarter Total (Apr	rated Performance	Variance	Balance
11100/00151 Open-former's frience 77,0000 77,0000 138,407 150,501 138,477 150,501 150,501 170,0000 170,0000 128,408 126,602 138,477 150,501 150,501 170,			45 137 000 000	44 637 500 000	11.458 702 863	11 055 601 688	33 705 333 568	100.7%	0.7%	10,932,166,43
17,000,000 19,000 Common Of Othe 17,000 17,000 19,000			10, 107,000,000	41,007,000,000	1,100,702,000	1,000,001,000	00,700,000,000			,,,,,,,,
19000000 Decisioned Processor 19000000 19000000 190000000 19000000 190000000 190000000 19000000 19000000 190000000 190000000 190000000 190000000 19000000 190000000 190000000 190000000 190000000 190000000 190000000 190000000 1900000000 190000000 190000000			27,200,000	27,200,000	9,518,739	9,051,081	28,227,945			(1,027,94
1919 1919										341,623
1919-10000000 Pages in Wilster Agency 19.84-0000										6,375,93
191000000 Sime Emproys Namepore Agreey 9,00000 9,00000 9,00000 1,000000 1,0000000 1,0000000 1,000000 1,000000 1,000000 1,000000 1,000000 1,0000000 1,0000000 1,0000000 1,0000000 1,0000000 1,0000000 1,0000000 1,0000000 1,0000000 1,000000 1,0000000 1,000000000 1,0000000 1,000000000 1,0000000000		i i								8,328,66
11919 11919 119										1,530,56
1999 1999	11101300100	Administration & Finance Directorate	359,600,000	359,600,000	194,981,197	62,081,678	319,957,183	118.6%	18.6%	39,642,817
1915 1915	11101300101	SSG's Office - Governor & Deputy Governor (CRFC)	16,260,000	16,260,000	4,390,121	3,956,529	12,303,179	100.9%	0.9%	3,956,821
101101000000 Lace Office Alamo										(24,774
11111030000 Lason Office Abulgs		·	4,000,000	4,000,000	1,225,106	1,189,747	3,589,371	119.6%	19.6%	410,629
1911-1912-2010 Oretherry A Freigney Andreigney Affect Spectromer \$4,000.00			4 200 000	4 200 000	1 452 402	1 452 492	4 260 447	120 40/-	20.40/.	(160,447
1111145 11115 1115 11115		-								10,140,522
1911-1918-1919 Septim Services Directorate 12.00.000 15.0		, , ,								662,064
10.1201/1015 Sale House of Aspersity		Special Service Directorate								3,654,265
12500101155 Assembly Service Commission	11101800200	Council Affairs Department			115,985					506,044
0.9250101000 Client of the Hand of Shan Call Sance 9.44,860,000 4.04,860,000 15.528,945 10.94,9475 10.94, 0.24,94 0.1250101000 0.92501000000 0.9250100000 0.9250100000 0.9250100000 0.9250100000 0.9250100000 0.9250100000000000 0.9250100000000000 0.92501000000000000000 0.9250100000000000000000000000000000000000										160,399,627
										(7,679,571
19250100400 Discharlar of Salary and Pension Administration 618,00,000 318,00,000 155,814,417 55,87,794 218,218,97 112,76 122,76										131,085,843 42,657,813
19250100660 Sine Pension										99,238,193
		,								96,170,206
0.400000000 Cites of the Auditor General CHEPC)	12500100500	Manpower Development Institute	52,500,000	52,500,000	11,272,041	11,231,403	33,806,904	85.9%	-14.1%	18,693,096
0.14000100101 State Auditor General (CRFC)	12500100600	Guidance and Counselling Department	1,370,000	1,370,000	485,461	485,461	1,459,722	142.1%	42.1%	(89,722
0.14000200110 0.14000200110 0.1400 0.14000200110 0.1400 0.14000200110 0.14000200	14000100100	Office of the Auditor General	62,400,000	62,400,000	17,734,317	16,609,396	51,074,718	109.1%	9.1%	11,325,282
04500200101 Office of the Auditor General Local Government Audit (CR 5.48,200 1.458,649 24.1945 3.218,445 79.0% 21.0% 0.14700200100 Colfe Section Commission 1.595,000 5.050,000 6.98,282 3.991,538 1.241,526 1.241,52		` '								1,329,627
014700100110 Civil Service Commission 7,647,000 7,647,000 2,128,663 2,128,663 6,401,847 111,9% 11,9% 11,97% 1										17,903,584
01470010101 016ce of the Chairman and Members CSC (CRFC) 16,158,000 16,158,000 4,508,689 3,981,536 12,415,846 64.4% 35.6% 014700200101 Code of the Chairman and Members (CSC (CRFC) 21,330,000 21,330,000 61,012 10,000,575 62.7% 37.3% 014800100100 Sible Independent Electoral Commission 7,720,000 27,720,000 2,382,700 2,382,700 7,184,386 124,1% 24.1% 014800100101 Office of the Chairman and Members (CRFC) 42,270,000 42,270,000 3,864,617 8,442,800 25,566,267 81.1% 14.4% 014800100101 Office of the Chairman and Members (CRFC) 42,270,000 42,270,000 9,684,617 8,442,800 25,566,267 81.1% 14.4% 014800100101 Office of the Chairman and Members (CRFC) 42,270,000 42,270,000 9,068,417 84,242,800 25,566,267 81.1% 14.4% 014800100101 Office of the Chairman and Members (CRFC) 42,270,000 42,270,000 9,068,417 84,242,800 25,566,267 81.1% 14.4% 021500100100 Jigawa Sibte Agricultural Research Institute 102,200,000 102,200,000 27,294,780 26,150,517 83,514,048 109,6% 9.0% 021510000100 Jigawa Sibte Agricultural Research Institute 102,200,000 316,000,000 88,386,580 26,251,806 27,211,385 111,1% 11.1% 022000000100 Budget and Economic Planning Directorate 31,757,000 31,670,000 88,386,580 82,326,783 288,877,885 113,5% 13.5% 022000000100 Difee of the Accourant General 1,600,000,000 5,880,000 41,980 41,986,880 27,477,816 115,2% 12.5% 022000000101 Office of the Accourant General 1,600,000,000 5,880,000 41,980 41,986,880 3,980,977 38,514,948 41,986,880 41,986,										2,213,535 1,245,153
0.14700200101 0.coal Government Service Commission 12,500,000 5,000,000 685,822 616,582 2,415,846 64,4% 35,5% 0.14700200101 0.100 0.100 0.100,100										3,666,080
0.14800100100 State Independent Electoral Commission 7,720,000 7,720,000 2,382,700 2,382,700 2,382,700 2,382,700 2,382,700 2,382,700 2,382,700 2,382,700 2,382,700 3,484,841 3,444,8								64.4%	-35.6%	2,584,154
014800100101 Office of the SIEC Chairman and Members (CRFC) 42,270,000 42,270,000 9,694,617 8,442,800 25,696,267 81,1% 018,000,000 0190,000,000 308,004,000 308,004,000 308,004,000 308,004,000 102,000,000 27,4790 8,84,676,648 24,224,473 11.4% 14.4	14700200101	Office of the Chairman and Members LCSC (CRFC)	21,330,000	21,330,000	6,102,190	6,102,190	10,025,875	62.7%	-37.3%	11,304,125
0215001001000 Ministry of Agriculture & Natural Resources 308,054,000 308,054,000 99,453,475 88,467,648 264,228,473 114,4% 14,4% 021500100100 Jigawa State Agricultural Research Institute 1102,200,000 102,200,000 27,234,790 25,155,517 83,514,408 100,0% 9,0% 022000100100 Ministry of Finance & Economic Planning 316,000,000 316,000,000 386,800,000 103,313,591 96,531,680 297,211,385 111,1% 11,1%					2,392,700	2,392,700	7,184,386		24.1%	535,614
021502102100 Jigawa Stata Agricultural Research Institute 102,200,000 102,200,000 27,294,790 26,150,517 83,514,046 100,0% 9,0% 021510201001 Jigawa Stata Agricultural & Rural Development Authority 356,800,000 368,800,000 103,131,591 95,531,680 227,211,885 111,1% 11.2% 11.2% 11.2% 11.2% 11.2% 11.2% 11.2% 11.2% 11.2% 11.2% 11.2% 11.2										16,573,733
021510200100 Jigawa State Agricultural & Flural Development Authority 356,800,000 316,000,000 88,398,528 89,325,678 288,877,895 111,1% 11,1%										43,827,527 18,685,952
022000100100 Ministry of Finance & Economic Planning 316,000,000 88,396,528 89,325,678 288,877,865 113,5% 13,5% 022000300100 Budget and Economic Planning Directorate 31,777,000 31,757,000 10,881,256 8,384,336 27,427,816 115,2% 15,2% 022000700101 Office of the Accountant General Office (CRFC) 5,428,000 4,419,54 1,234,079,652 117,5% 24,4% 022000700101 Accountant General Office (CRFC) 5,428,000 5,482,000 441,954 1,325,682 3,983,678 76,0% 24,4% 022000800101 Object of the Chairman Board of Internal Revenue 97,698,000 5,490,000 1,161,330 1,325,862 5,213,915 128,0% 228,0% 02200100100 Jigawa State Bureau of Statistics 17,791,000 17,591,000 11,564,400 3,495,005 8,512,014 64,9% 35,2% 022200100200 Ministry of Commerce, Industries and Co-operatives 64,190,000 19,664,104 11,707,875 5,889,25 111,3% 14,3% 022200100200 Minieral Resources Development Agency										59,588,615
022000000100 Budget and Economic Planning Directorate 31,757,000 31,757,000 10,881,256 8,384,336 27,427,816 115.2% 15.2% 02200077001001 Office of the Accountant General 1,600,000,000 1,400,000,000 336,593,017 335,927,953 1,234,079,052 117.5% 17.5% 0220007001001 Accountant General Office (CRFC) 5,428,000 5,428,000 441,854 1,325,862 3,083,678 76.0% 24.0% 022000800101 Obord of Internal Revenue 97,688,000 5,430,000 1161,330 1,325,862 5,213,915 128.0% 2.8% 022001020100 Jigawa State Bureau of Statistics 17,591,000 17,591,000 1,288,460 3,495,035 8,512,014 64.9% 35.2% 022200102010 Jigawa State Bureau of Statistics 17,591,000 17,591,000 1,288,460 3,495,035 8,512,014 64.9% 35.2% 022200102000 Ministry of Commerce, Industries and Co-operatives 64,190,000 19,679,000 19,679,789 2,799,589 8,372,952 111.3% 16.3% 02220010200										47,122,135
022000700101 Accountant General Office (CRFC) 5,428,000 5,428,000 441,954 1,325,862 3,083,678 76.0% 24.0% 022000800100 Board of Internal Revenue 97,698,000 97,698,000 25,195,690 24,755,996 75,642,993 103.2% 3.2% 022000800101 Office of the Chairman Board of Internal Revenue (CRFC) 5,430,000 1,500,000 1,161,330 1,325,882 5,213,915 128.0% 28.0% 02200100100 Jigawa State Bureau of Statistics 17,501,000 17,501,000 1,258,460 3,495,005 8,512,014 64.8% 35.2% 022200100200 Ministry of Commerce, Industries and Co-operatives 64,190,000 64,190,000 19,664,104 17,078,751 55,989,725 116.3% 16.3% 022200100300 Mineral Resources Development Agency 9,771,000 9,771,000 2,789,589 2,789,589 8,372,952 114.3% 14.3% 022200100300 State Investment Promotion Agency 9,600,000 9,600,000 - - - 0.0% 12.87% 22.785,589 8,372,952 <td< td=""><td></td><td></td><td></td><td></td><td></td><td></td><td></td><td></td><td></td><td>4,329,184</td></td<>										4,329,184
022000800100 Board of Internal Revenue 97,698,000 97,698,000 25,195,690 24,755,996 75,642,993 103.2% 3.2% 022000800101 Office of the Chairman Board of Internal Revenue (CRFC) 5,430,000 5,430,000 1,161,330 1,325,862 5,213,915 128.0% 28.0% 022001020100 Jigawa State Bureau of Statistics 17,501,000 17,501,000 1,258,460 3,495,035 8,512,014 64.8% 35.2% 022200100200 Ministry of Commerce, Industries and Co-operatives 64,190,000 64,190,000 19,664,104 17,078,751 55,999,725 116.3% 16.3% 022200100200 Mineral Resources Development Agency 9,771,000 9,771,000 2,789,589 2,789,589 8,372,952 114.3% 14.3% 022200100300 State Investment Promotion Agency 9,600,000 9,600,000 - - - 0,0% 14.3% 023400010010 Ministry of Works & Transport 158,000,000 158,000,000 14,107,492 43,742,310 131,848,277 111.3% 11.3% 023400000000 <	22000700100	Office of the Accountant General	1,600,000,000	1,400,000,000	336,503,017	335,927,953	1,234,079,052	117.5%	17.5%	165,920,948
022000800101 Office of the Chairman Board of Internal Revenue (CRFC) 5,430,000 5,430,000 1,161,330 1,325,862 5,219,915 128.0% 28.0% 022001200100 Jigawa State Bureau of Statistics 17,501,000 17,501,000 1,258,460 3,495,035 8,512,014 64.8% 35.2% 022200100100 Ministry of Commerce, Industries and Co-operatives 64,190,000 64,190,000 19,664,104 17,078,751 55,989,725 116.3% 16.3% 022200100300 Ministry of Commerce, Industries and Co-operatives 64,190,000 9,711,000 2,789,589 2,789,589 8,372,952 114.3% 14.3% 022200100300 State Investment Promotion Agency 9,600,000 - - - 0.0% -100.0% 022700600100 Directorate of Economic Empowerment 57,900,000 57,900,000 18,673,103 18,638,688 55,871,002 128.7% 28.7% 023400400100 Digawa Roads Maintenance Agency 11,026,000 11,026,000 3,447,931 3,494,948 10,671,618 129.0% 29.0% 023400900100 <td< td=""><td></td><td>Accountant General Office (CRFC)</td><td></td><td></td><td></td><td></td><td></td><td></td><td></td><td>2,334,322</td></td<>		Accountant General Office (CRFC)								2,334,322
022001200100 Jigawa State Bureau of Statistics 17,501,000 17,501,000 1,258,460 3,495,035 8,512,014 64.8% 35.2% 022200100100 Ministry of Commerce, Industries and Co-operatives 64,190,000 64,190,000 19,664,104 17,078,751 55,989,725 116.3% 16.3% 022200100200 Mineral Resources Development Agency 9,771,000 9,771,000 2,789,589 2,789,589 8,372,952 114.3% 14.3% 022200100300 State Investment Promotion Agency 9,600,000 9,600,000 - - 0,0% 100,0% 022400100100 Directorate of Economic Empowerment 57,900,000 57,900,000 18,673,103 18,638,688 55,871,002 128.7% 28.7% 023400100100 Directorate of Economic Empowerment 158,000,000 158,000,000 44,107,492 43,742,310 131,848,277 111.3% 11.3% 023400040010 Jigawa Roads Maintenance Agency 11,026,000 11,026,000 3,547,931 3,549,488 10,671,618 129.0% 023400900100 Fire Service Directorate										22,055,007
022201001001 Ministry of Commerce, Industries and Co-operatives 64,190,000 64,190,000 19,664,104 17,078,751 55,999,725 116.3% 16.3% 022200100200 Mineral Resources Development Agency 9,771,000 9,771,000 2,789,589 2,789,589 8,372,952 114.3% 14.3% 022200100300 State Investment Promotion Agency 9,600,000 9,600,000 - - - 0.0% -100.0% 022700600100 Directorate of Economic Empowerment 57,900,000 57,900,000 18,673,103 18,686,688 55,871,002 128.7% 28.7% 023400400100 Ministry of Works & Transport 158,000,000 158,000,000 44,107,492 43,742,310 131,848,277 111.3% 11.3% 023400400100 Jigawa Roads Maintenance Agency 11,066,000 11,066,000 3,547,931 3,549,488 10,671,618 129.0% 29.0% 023400800100 Fire Service Directorate 80,618,000 25,920,000 7,894,382 7,110,574 21,896,992 112.6% 12.6% 025201001100 Ministry of		, ,								216,085 8,988,986
022200100200 Mineral Resources Development Agency 9,771,000 9,771,000 2,789,589 2,789,589 8,372,952 114.3% 14.3% 022200100300 State Investment Promotion Agency 9,600,000 9,600,000 - - 0.0% -100.0% 022700600100 Directorate of Economic Empowerment 57,900,000 57,900,000 18,673,103 18,638,688 55,871,002 128,7% 28,7% 023400100100 Ministry of Works & Transport 158,000,000 158,000,000 44,107,492 43,742,310 131,848,277 111.3% 11.3%		-								8,200,275
022200100300 State Investment Promotion Agency 9,600,000 9,600,000 - - - 0.0% -100,0% 022700600100 Directorate of Economic Empowerment 57,900,000 57,900,000 18,673,103 18,638,688 55,871,002 128,7% 28,7% 0234000100100 Ministry of Works & Transport 158,000,000 159,000,000 44,107,492 43,742,310 131,848,277 111,3% 11.3% 12.6% 22.3%										1,398,048
023400100100 Ministry of Works & Transport 158,000,000 158,000,000 44,107,492 43,742,310 131,848,277 111.3% 11.3% 023400400100 Jigawa Roads Maintenance Agency 11,026,000 11,026,000 3,547,931 3,549,488 10,671,618 129.0% 29.0% 023400800300 Rural Electricity Board 25,920,000 25,920,000 7,894,362 7,110,574 21,896,992 112,6% 12,6% 023400900100 Fire Service Directorate 80,618,000 80,618,000 23,232,954 23,235,541 68,690,004 113,6% 13,6% 025200100100 Ministry of Water Resources 17,000,000 17,000,000 4,425,147 4,321,076 13,084,082 102,6% 2,6% 025210200100 Jigawa state Water Board 158,000,000 158,000,000 48,186,379 47,385,755 142,601,166 120.3% 20.3% 025210400100 Ministry of Water Supply and Sanitation Agency 30,300,000 8,333,890 8,807,995 26,551,598 116.8% 16.8% 025210400100 Ministry of Water Supply Agency										9,600,000
023400400100 Jigawa Roads Maintenance Agency 11,026,000 11,026,000 3,547,931 3,549,488 10,671,618 129,0% 28,0% 023400800300 Rural Electricity Board 25,920,000 25,920,000 7,894,362 7,110,574 21,896,992 112,6% 12,6% 023400900100 Fire Service Directorate 80,618,000 80,618,000 23,232,954 23,235,541 68,690,004 113,6% 13,6% 0252010010010 Ministry of Water Resources 17,000,000 17,000,000 4,425,147 4,321,076 13,084,082 102,6% 2,6% 0252102001100 Jigawa state Water Board 158,000,000 158,000,000 48,186,379 47,385,375 142,601,166 120,3% 20,3% 025210300100 Rural Water Supply and Sanitation Agency 30,300,000 30,300,000 8,933,980 8,87,795 26,551,598 116,8% 16,8% 025210400100 Small Town Water Supply Agency 213,200,000 213,200,000 65,548,753 64,554,476 193,179,991 120,8% 20,8% 026000100100 Ministry of Lands,	22700600100	Directorate of Economic Empowerment	57,900,000	57,900,000	18,673,103	18,638,688	55,871,002	128.7%	28.7%	2,028,998
023400800300 Rural Electricity Board 25,920,000 25,920,000 7,894,362 7,110,574 21,896,992 112,6% 023400900100 Fire Service Directorate 80,618,000 80,618,000 23,232,954 23,235,541 68,690,004 113,6% 13,6% 025200100100 Ministry of Water Resources 17,000,000 17,000,000 4,25,147 4,321,076 13,084,082 102,6% 2,6% 025210200100 Jigawa state Water Board 158,000,000 158,000,000 48,186,379 47,385,375 142,601,166 120,3% 20,3% 025210300100 Rural Water Supply and Sanitation Agency 30,300,000 30,300,000 8,933,980 8,807,795 26,551,598 116,6% 16,8% 025210400100 Small Town Water Supply Agency 213,200,000 213,200,000 65,548,753 64,554,476 193,179,991 120,8% 20,8% 02600010010 Ministry of Lands, Housing, Urban & Regional Planning D 69,900,000 20,378,474 20,330,792 61,015,175 116,4% 026000200100 Jigawa State Housing Authority 9,735,000 9,735,000 <td></td> <td>i i</td> <td></td> <td></td> <td></td> <td></td> <td></td> <td></td> <td></td> <td>26,151,723</td>		i i								26,151,723
023400900100 Fire Service Directorate 80,618,000 80,618,000 23,232,954 23,235,541 68,690,004 113,6% 025200100100 Ministry of Water Resources 17,000,000 17,000,000 4,425,147 4,321,076 13,084,082 102,6% 2,6% 025210200100 Jigawa state Water Board 158,000,000 158,000,000 48,186,379 47,385,375 142,601,166 120,3% 20,3% 025210300100 Rurall Vater Supply and Sanitation Agency 30,300,000 30,300,000 8,933,980 8,807,795 26,551,598 116,6% 025210400100 Small Town Water Supply Agency 213,200,000 213,200,000 65,548,753 64,554,476 193,179,991 120,8% 20,8% 0260010010100 Ministry of Lands, Housing, Urban & Regional Planning Di 69,900,000 69,900,000 20,378,474 20,330,792 61,015,175 116,4% 16,4% 026000200100 Jigawa Siate Housing Authority 9,735,000 9,735,000 3,150,124 2,880,424 9,016,250 123,5% 23,5% 026000300100 Urban Development Board										354,38
025200100100 Ministry of Water Resources 17,000,000 17,000,000 4,425,147 4,321,076 13,084,082 102.6% 2.6% 025210200100 Jigawa state Water Board 158,000,000 158,000,000 48,186,379 47,385,375 142,601,166 120.3% 20.3% 025210300100 Rural Water Supply and Sanitation Agency 30,300,000 30,300,000 8,933,980 8,807,795 26,551,988 116.6% 16.8% 025210400100 Small Town Water Supply Agency 213,200,000 213,200,000 65,4875 64,554,476 193,179,991 120.8% 20.8% 0260010010100 Ministry of Lands, Housing, Urban & Regional Planning D 69,900,000 69,900,000 20,784,744 20,330,792 61,015,175 116.4% 16.4% 026000200100 Jigawa State Housing Authority 9,735,000 9,735,000 3,150,124 2,804,244 9,016,250 123.5% 23.5% 026000300100 Urban Development Board 49,400,000 49,400,000 16,423,605 16,216,385 48,832,545 131.6% 31.8% 0260004000100		· ·								4,023,008
025210200100 Jigawa state Water Board 158,000,000 158,000,000 48,186,379 47,385,375 142,601,166 120.3% 20.3% 025210300100 Rural Water Supply and Sanitation Agency 30,300,000 30,300,000 8,933,980 8.807,795 26,551,598 116.8% 16.8% 025210400100 Small Town Water Supply Agency 213,200,000 213,200,000 65,548,753 64,554,476 193,179,991 120.8% 20.8% 026000100100 Ministry of Lands, Housing, Urban & Regional Planning D 69,900,000 69,900,000 20,378,474 20,330,792 61,015,175 116.4% 16.4% 026000200100 Jigawa State Housing Authority 9,735,000 9,735,000 3,150,124 2,880,424 9,016,250 123.5% 23.5% 026000300100 Urban Development Board 49,400,000 49,400,000 16,423,605 16,216,385 48,832,545 131.8% 31.8% 026000400100 Duse Capital Development Authority (DCDA) 73,401,000 73,401,000 23,489,622 23,060,517 69,513,138 126.3%										3,915,91
025210300100 Rural Water Supply and Sanitation Agency 30,300,000 30,300,000 8,933,980 8,807,795 26,551,598 116.8% 025210400100 Small Town Water Supply Agency 213,200,000 213,200,000 65,548,753 64,554,476 193,179,991 120.8% 20.8% 026000100100 Ministry of Lands, Housing, Urban & Regional Planning D 69,900,000 69,900,000 20,378,474 20,330,792 61,015,175 116.4% 16.4% 026000200100 Jigawa State Housing Authority 9,735,000 9,735,000 3,150,124 2,880,424 9,016,250 123.5% 23.5% 026000300100 Urban Development Board 49,400,000 49,400,000 16,423,605 16,216,385 48,832,545 131.8% 31.8% 026000400100 Dulse Capital Development Authority (DCDA) 73,401,000 73,401,000 23,489,622 23,060,517 69,513,138 126.3%		-								15,398,834
026000100100 Ministry of Lands, Housing, Urban & Regional Planning D 69,900,000 69,900,000 20,378,474 20,330,792 61,015,175 116.4% 16.4% 026000200100 Jigawa State Housing Authority 9,735,000 9,735,000 3,150,124 2,880,424 9,016,250 123.5% 23.5% 026000300100 Urban Development Board 49,400,000 49,400,000 16,423,605 16,216,385 48,832,545 131.8% 31.8% 026000400100 Dutse Capital Development Authority (DCDA) 73,401,000 73,401,000 23,489,622 23,060,517 69,513,138 126.3% 26.3%		•		30,300,000		8,807,795				3,748,402
026000200100 Jigawa State Housing Authority 9,735,000 9,735,000 3,150,124 2,880,424 9,016,250 123,5% 026000300100 Urban Development Board 49,400,000 49,400,000 16,423,605 16,216,385 48,832,545 131,8% 026000400100 Dutse Capital Development Authority (DCDA) 73,401,000 73,401,000 23,489,622 23,060,517 69,513,138 126,3% 26.3%	25210400100	Small Town Water Supply Agency	213,200,000	213,200,000	65,548,753		193,179,991	120.8%	20.8%	20,020,009
026000300100 Urban Development Board 49,400,000 49,400,000 16,425,605 16,216,385 48,832,545 131.8% 31.8% 026000400100 Dutse Capital Development Authority (DCDA) 73,401,000 73,401,000 23,489,622 23,060,517 69,513,138 126.3% 26.3%										8,884,82
026000400100 Dutse Capital Development Authority (DCDA) 73,401,000 73,401,000 23,489,622 23,060,517 69,513,138 126.3%										718,750
										567,456 3,887,86
031800500100 High Court of Justice 420,000,000 420,000,000 114,400,003 112,045,533 335,652,500 106.6% 6.6%										3,887,862 84,347,500
03180060100 Sharia Court of Appeal 717,500,000 717,500,000 194,865,393 592,118,776 110,0%		-								125,381,224

				2	2020 Third C	Quarter Bud	lget Impler	nentatio	on Report
032600100100	Ministry of Justice	154,600,000	154,600,000	41,298,042	39,838,803	119,785,669	103.3%	3.3%	34,814,331
032600200200	Justice Sector and Law Reform Commission	20,200,000	20,200,000	5,615,410	5,571,623	17,949,647	118.5%	18.5%	2,250,353
051400100100	Ministry of Women Affairs & Social Development	46,900,000	46,900,000	13,662,354	13,623,932	40,945,604	116.4%	16.4%	5,954,396
051400100200	Jigawa State Rehabilitation Board	262,000,000	262,000,000	28,702,946	14,784,722	54,547,537	27.8%	-72.2%	207,452,463
051700100100	Ministry of Education, Science & Technology	3,378,500,000	3,378,500,000	938,838,698	935,963,740	2,817,671,857	111.2%	11.2%	560,828,143
051700100200	State Educational Inspectorate & Monitoring Unit	1,759,000	1,759,000	257,609	257,609	773,911	58.7%	-41.3%	985,089
051700300100	State Universal Basic Education Board	166,000,000	166,000,000	57,804,336	61,935,952	186,149,482	149.5%	49.5%	(20, 149, 482
051700300103	Inspectorate Headquarters & Zones	162,000,000	162,000,000	52,198,849	51,765,578	159,511,684	131.3%	31.3%	2,488,316
051700400100	Local Education Authority	20,180,000,000	20,180,000,000	4,743,276,266	4,719,449,736	14,105,536,530	93.2%	-6.8%	6,074,463,470
051700800100	Library Board	45,880,000	45,880,000	13,906,836	13,928,710	41,881,445	121.7%	21.7%	3,998,555
051701000100	Agency for Mass Education	61,500,000	61,500,000	20,776,406	19,134,918	60,022,370	130.1%	30.1%	1,477,630
051701100100	Nomadic Education Agency	478,200,000	478,200,000	137,409,540	134,864,159	406,181,779	113.3%	13.3%	72,018,221
051701800100	Jigawa State Polytechnic	534,000,000	534,000,000	145,244,295	145,512,338	439,549,332	109.8%	9.8%	94,450,668
051701800200	Bilyaminu Usman Polytechnic Hadejia	401,600,000	401,600,000	107,337,551	107,084,482	324,887,235	107.9%	7.9%	76,712,765
051701900100	Jigawa State College of Education	1,085,000,000	1,085,000,000	289,324,503	283,363,007	859,179,506	105.6%	5.6%	225,820,494
051702100100	Sule Lamido University	856,400,000	856,400,000	228,902,746	204,281,535	601,880,379	93.7%	-6.3%	254,519,621
051705500100	Science & Technical Education Board	566,500,000	566,500,000	160,508,200	159,516,476	479,366,320	112.8%	12.8%	87,133,680
051705600100	Jigawa State Scholarship Board	7,400,000	7,400,000	1,577,197	1,349,417	4,048,342	72.9%	-27.1%	3,351,658
051705600200	Dutse Model / Capital School	157,900,000	157,900,000	43,065,245	43,219,153	130,007,813	109.8%	9.8%	27,892,187
051706000100	Jigawa State College of Islamic Legal Studies	402,000,000	402,000,000	107,855,041	103,797,433	323,632,204	107.3%	7.3%	78,367,796
051706100100	Institute of Information Technology	238,500,000	238,500,000	60,607,078	59,199,531	175,627,769	98.2%	-1.8%	62,872,231
051706300100	Islamic Education Bureau	959,700,000	959,700,000	182,991,240	247,081,467	687,620,924	95.5%	-4.5%	272,079,076
051706400100	Bamaina Academy	10,640,000	10,640,000	1,766,621	1,746,803	5,190,342	65.0%	-35.0%	5,449,658
051706500100	Jigawa State College of Remedial Studies	10t		-	-			-100.0%	-
052100100100	Ministry of Health	701,300,000	701,300,000	198,787,362	195,638,004	565,099,004	107.4%	7.4%	136,200,996
052100100110	Babura General Hospital	205,400,000	205,400,000	55,407,816	56,683,287	169,658,027	110.1%	10.1%	35,741,973
052100100111	Birnin Kudu General Hospital	418,130,000	418,130,000	110,625,607	107,729,104	333,852,328	106.5%	6.5%	84,277,672
052100100112	Birniwa General Hospital	158,300,000	158,300,000	40,963,085	39,404,212	121,751,838	102.5%	2.5%	36,548,162
052100100113	Dutse General Hospital	507,200,000	507,200,000	134,069,207	128,842,806	401,269,865	105.5%	5.5%	105,930,135
052100100114	Gumel General Hospital	354,400,000	354,400,000	93,840,902	89,889,054	277,685,542	104.5%	4.5%	76,714,458
052100100115	Gwaram Cottage Hospital	145,200,000	145,200,000	35,078,299	34,015,216	103,389,958	94.9%	-5.1%	41,810,042
052100100116	Hadejia General Hospital	607,700,000	607,700,000	166,573,815	163,134,451	497,815,594	109.2%	9.2%	109,884,406
052100100117	Hadejia Tuberculosis and Leprosy Hospital	51,300,000	51,300,000	12,727,387	12,709,340	38,376,304	99.7%	-0.3%	12,923,696
052100100118	Jahun General Hosptal	282,400,000	282,400,000	75,173,302	72,742,719	223,831,900	105.7%	5.7%	58,568,100
052100100119	Kafin Hausa (Bulangu) Cottage Hospital	104,900,000	104,900,000	27,326,431	26,932,304	80,651,379	102.5%	2.5%	24,248,621
052100100120	Kafin Hausa General Hospital	158,200,000	158,200,000	42,234,897	41,552,424	123,826,854	104.4%	4.4%	34,373,146
052100100121	Kazaure General Hospital	369,300,000	369,300,000	102,197,713	97,307,821	301,631,014	108.9%	8.9%	67,668,986
052100100122	Kazaure Psychiatric Hospital	40,500,000	40,500,000	10,078,365	10,140,543	30,512,260	100.5%	0.5%	9,987,740
052100100123	Ringim General Hospital	267,650,000	267,650,000	71,890,224	69,668,202	215,398,929	107.3%	7.3%	52,251,071
052100300100	Primary Health Care Development Agency	168,902,000	168,902,000	21,061,848	19,476,412	61,123,428	48.3%	-51.7%	107,778,572
052100300109	Primary Health Care Development LGA Management Offi	10t	10t		-			-100.0%	
052110400107	School of Nursing Birnin Kudu	297,813,000	297,813,000	78,827,151	77,898,929	243,360,656	109.0%	9.0%	54,452,344
052110400109	School of Nursing Hadejia	30,704,000	30,704,000	-	-	-	0.0%	-100.0%	30,704,000
052110600100	School of Health Technology	105,063,000	105,063,000	39,182,866	38,443,762	116,627,322	148.0%	48.0%	(11,564,322
052111600100	Rasheed Shekoni Specialist Hospital	850,000,000	850,000,000	231,584,496	234,240,916	706,875,565	110.9%	10.9%	143,124,435
052300100100	Ministry of Information Youths, Sports and Culture	89,900,000	89,900,000	26,294,493	26,155,397	78,694,469	116.7%	16.7%	11,205,531
052300200100	History and Culture Bureau	22,300,000	22,300,000	5,687,353	4,865,640	15,756,623	94.2%	-5.8%	6,543,378
052300300100	Jigawa State Television	52,590,000	52,590,000	16,354,342	16,686,286	50,173,013	127.2%	27.2%	2,416,987
052300400100	Jigawa State Broadcasting Corporation (Radio)	99,400,000	99,400,000	25,346,007	23,359,783	74,159,689	99.5%	-0.5%	25,240,311
052300700100	Jigawa State Sports Council	106,408,000	106,408,000	24,778,890	29,290,672	69,886,186	87.6%	-12.4%	36,521,814
053500100100	Ministry of Environment	105,800,000	105,800,000	34,207,503	34,022,429	101,817,999	128.3%	28.3%	3,982,00
053501600100	Jigawa State Environmental Protection Agency (JISEPA)	301,600,000	301,600,000	84,432,618	84,330,500	256,142,505	113.2%	13.2%	45,457,49
053505600100	Alternative Energy Agency	2,139,000	2,139,000	674,352	674,352	2,062,125	128.5%	28.5%	76,875
055100100100	Ministry Of Local Government	62,000,000	60,000,000	14,473,873	14,215,426	41,637,277	92.5%	-7.5%	18,362,723

			- June)	arter Total (Jan	·	,	endix 5 -Overhead C	, 45-				
Balan	Pro-rated Variance	3rd Pro- rated Performa nce (%)	3rd Quarter Total (Apr Jun.)	2nd Quarter Total (Apr Jun.)	1st Quarter Total (Jan - March)	2020 Approved (Revised) Estimates	2020 Approved Estimates	Organizations / Sub-Organizations	Org. Codes			
11,246	-27.0%	73.0%	13,620,058,104.04	4,187,101,255.54	4,451,560,874.10	24,866,500,000	31,400,000,000	Consolidated Estimates				
134,726	5.7%	105.7%	515,273,556	146,454,735	149,123,270	650,000,000	750,000,000	Government House	11100100101			
2,881	31.7%	131.7%	239,118,871	71,245,161	71,245,161	242,000,000	292,000,000	Deputy Governor's Office	11100100201			
40,277	-0.2%	99.8%	119,723,000	38,134,000	33,967,000	160,000,000	200,000,000	Directorate of Protocol	11100100300			
21,639	-21.1%	78.9%	31,360,403	9,329,758	8,932,258	53,000,000	53,000,000	Due Process & Project Monitoring Bureau	11100100400			
154,264	-86.3%	13.7%	17,735,168	2,146,168	13,234,000	172,000,000	372,000,000	Pilgrim Welfare Agency	11100100700			
4,780 123,142	27.0% -6.5%	127.0% 93.5%	95,219,213 289,357,436	666,129 71,845,620	3,458,387 99,445,487	100,000,000 412,500,000	100,000,000 442,500,000	State Emergency Management Agency Administration & Finance Directorate	11100800100 11101300100			
2,103	-32.7%	67.3%	2,146,307	300,000	600,000	4,250,000	4,250,000	Liaison Office Kaduna	11101300100			
3,417	-8.1%	91.9%	7,582,588	2,770,000	1,000,000	11,000,000	11,000,000	Liaison Office Lagos	11101300300			
840	-44.4%	55.6%	600,000	100,000	200,000	1,440,000	1,440,000	Liaison Office Kano	11101300400			
4,101	12.3%	112.3%	21,899,000	6,920,000	6,979,000	26,000,000	26,000,000	Liaison Office Abuja	11101300500			
30,264	4.5%	104.5%	109,736,000	61,480,000	34,966,000	140,000,000	188,000,000	Chieftaincy & Religious Affairs Department	11101300600			
35,643	-48.6%	51.4%	22,357,000	4,300,000	15,357,000	58,000,000	68,000,000	Research, Evaluation and Political Affairs Directorate	11101400100			
381,209	-28.7%	71.3%	438,790,993	181,720,991	161,502,334	820,000,000	820,000,000	Special Service Directorate	11101800100			
5,600 207,090	-35.8% 17.9%	64.2% 117.9%	5,200,000	700,000 477,100,000	1,400,000 635,210,000	10,800,000	10,800,000 2,400,000,000	Council Affairs Department State House of Assembly	11101800200 11200100100			
12,000	-100.0%	0.0%	1,578,910,000	477,100,000	000,∠10,000 -	1,786,000,000	12,000,000	Assembly Service Commission	11200100100			
98,516	-8.1%	91.9%	218,483,499	79,176,951	37,966,567	317,000,000	323,000,000	Office of the Head of State Civil Service	12500100110			
4,800	-55.6%	44.4%	2,400,000	400,000	800,000	7,200,000	7,200,000	Establishment and Service Matters Directorate	12500100100			
28,000	-20.0%	80.0%	42,000,000	6,000,000	18,000,000	70,000,000	80,000,000	Directorate of Manpower Development & Training	2500100300			
-44,662	860.4%	960.4%	51,862,904	266,129	798,388	7,200,000	7,200,000	Directorate of Salary and Pension Administration	2500100400			
50,062	-52.7%	47.3%	27,537,819	4,441,163	23,096,657	77,600,000	77,600,000	Manpower Development Institute	12500100500			
12,800	-34.9%	65.1%	12,200,000	1,217,500	2,890,000	25,000,000	25,000,000	Guidance and Counselling Department	12500100600			
12,008	-45.9%	54.1%	8,191,774	4,091,129	1,592,258	20,200,000	20,200,000	Office of the Auditor General	14000100100			
-26,064	109.7%	209.7%	71,564,341	24,488,104	36,872,941	45,500,000	83,000,000	Directorate of Local Government Audit	14000200100			
6,087 -186,432	-34.3% 184.0%	65.7% 284.0%	5,912,134 351,432,474	993,592 67,683,896	1,991,708 123,312,408	12,000,000 165,000,000	12,000,000 212,500,000	Civil Service Commission Local Government Service Commission	14700100100 14700200100			
23,416	-44.7%	55.3%	16,583,378	691,555	10,215,450	40,000,000	60,000,000	State Independent Electoral Commission	14800100100			
-11,020	109.9%	209.9%	30,220,053	4,909,915	5,881,018	19,200,000	19,200,000	Ministry of Agriculture & Natural Resources	21500100100			
-5,251	200.0%	300.0%	9,451,038	300,000	600,000	4,200,000	4,200,000	Jigawa State Agricultural Research Institute	21502102100			
4,460	-13.1%	86.9%	8,339,466	2,374,857	2,154,869	12,800,000	12,800,000	Jigawa State Agricultural & Rural Development Authority	21510200100			
-3,770	173.0%	273.0%	7,370,050	300,000	900,000	3,600,000	3,600,000	Farmers And Herdsman Board	21511511500			
81,453	24.0%	124.0%	1,083,146,748	724,854,200	114,788,029	1,164,600,000	1,991,500,000	Ministry of Finance & Economic Planning	22000100100			
17,249	-61.7%	38.3%	6,950,774	1,366,129	732,258	24,200,000	24,200,000	Budget and Economic Planning Directorate	22000300100			
2,500,000	-100.0%	0.0%		-	-	2,500,000,000	4,500,000,000	Office of the Permanent Secretary (Contingency Fund Pr	22000300103			
16,560	-89.3%	10.7%	1,440,000	1,440,000	1 000 000	18,000,000	18,000,000	Economic Planning Board	22000300200			
-101,120 26,669	707.5% -33.3%	807.5% 66.7%	121,120,553 26,669,280	7,849,971 13,334,670	1,200,000 13,334,610	20,000,000 53,339,000	20,000,000 53,339,000	Office of the Accountant General Accountant General Office (CRFC)	22000700100 22000700101			
477,916	-72.9%	27.1%	122,083,333	30,833,333	46,250,000	600,000,000	700,000,000	Treasury Department (Stabilization Fund Provision)	22000700101			
-78,272	38.4%	138.4%	2,138,272,460	167,059,098	958,029,829	2,060,000,000	4,150,000,000	Debt Management Unit	22000700110			
16,685	-21.2%	78.8%	24,114,932	4,100,129	9,232,258	40,800,000	40,800,000	Board of Internal Revenue	22000800100			
13,739	-93.9%	6.1%	661,000	-,100,120	-	14,400,000	14,400,000	Jigawa State Bureau of Statistics	22001200100			
-64,205	479.2%	579.2%	83,405,929	7,110,563	2,460,000	19,200,000	19,200,000	Ministry of Commerce, Industries and Co-operatives	22200100100			
2,600	-75.0%	25.0%	600,000	100,000	200,000	3,200,000	3,200,000	Mineral Resources Development Agency	22200100200			
9,200	-30.6%	69.4%	10,000,000	3,000,000	3,000,000	19,200,000	19,200,000	State Investment Promotion Agency	22200100300			
-13,984	166.5%	266.5%	27,984,354	364,563	730,903	14,000,000	14,000,000	Directorate of Economic Empowerment	22700600100			
573,794	-24.1%	75.9%	759,205,618	229,686,477	332,552,253	1,333,000,000	1,363,000,000	Ministry of Works & Transport	23400100100			
8,303	-24.3%	75.7%	10,896,774	3,316,129	632,258	19,200,000	19,200,000	Jigawa Roads Maintenance Agency	23400400100			
84,282	-16.4%	83.6%	141,717,724	41,795,731	44,432,258	226,000,000	226,000,000	Rural Electricity Board	23400800300			
3,600	-33.3%	66.7%	3,600,000	600,000	1,200,000	7,200,000	7,200,000	Fire Service Directorate Ministry of Water Resources	23400900100			
588,594 15,819	-34.4% -37.0%	65.6% 63.0%	569,405,207 14,180,045	289,801,154 4,169,676	147,204,887 3,602,119	1,158,000,000 30,000,000	1,158,000,000 30,000,000	Ministry of Water Resources Jigawa state Water Board	25200100100 25210200100			
3,385	-29.4%	70.6%	3,814,839	1,768,660	700,000	7,200,000	7,200,000	Rural Water Supply and Sanitation Agency	25210200100			
11,550	-76.7%	23.3%	2,450,000	350,000	700,000	14,000,000	14,000,000	Small Town Water Supply Agency	25210400100			
6,382	-25.8%	74.2%	8,018,000	700,000	3,718,000	14,400,000	14,400,000	Ministry of Lands, Housing, Urban & Regional Planning De	26000100100			
9,651	-65.7%	34.3%	3,348,366	660,297	2,688,069	13,000,000	13,000,000	Jigawa State Housing Authority	26000200100			
16,698	-94.6%	5.4%	702,000	-	702,000	17,400,000	17,400,000	Urban Development Board	26000300100			
7,389	10.9%	110.9%	36,611,000	9,108,000	9,954,000	44,000,000	44,000,000	Dutse Capital Development Authority (DCDA)	26000400100			
32,735	11.5%	111.5%	167,264,790	24,193,852	13,658,418	200,000,000	240,000,000	High Court of Justice	31800500100			
60,539 31,888	-40.0% -73.0%	60.0% 27.0%	49,460,238	3,700,000 500,000	22,746,000 1,246,000	110,000,000 40,000,000	125,000,000 40,000,000	Sharia Court of Appeal Judicial Service Commission	1800600100			
12,484	12.5%	112.5%	8,111,815 67,515,161	60,749,194	4,818,387	80,000,000	80,000,000	Ministry of Justice	2600100100			
3,752	-50.1%	49.9%	2,247,403	266,129	1,182,887	6,000,000	6,000,000	Justice Sector and Law Reform Commission	2600200200			
7,091	-39.4%	60.6%	5,908,112	887,955	2,647,315	13,000,000	13,000,000	Ministry of Women Affairs & Social Development	1400100100			
511,602	-41.2%	58.8%	403,898,000	386,300,000	13,423,000	915,500,000	415,500,000	Jigawa State Rehabilitation Board	1400100200			
1,223,351	-53.2%	46.8%	660,848,397	138,071,869	288,468,658	1,884,200,000	2,544,200,000	Ministry of Education, Science & Technology	1700100100			
12,000	-55.6%	44.4%	6,000,000	1,000,000	2,000,000	18,000,000	18,000,000	State Educational Inspectorate & Monitoring Unit	1700100200			
445,919	-52.5%	47.5%	247,080,954	8,346,759	216,233,637	693,000,000	888,000,000	State Universal Basic Education Board	1700300100			
1,700	-42.2%	57.8%	1,300,000	150,000	450,000	3,000,000	3,000,000	Library Board	1700800100			
-7,325	214.2%	314.2%	12,725,200	350,000	700,000	5,400,000	5,400,000	Agency for Mass Education	1701000100			
9,370	-36.1%	63.9%	8,630,000	1,810,000	3,060,000	18,000,000	18,000,000	Nomadic Education Agency	51701100100			
32,760	-10.3%	89.7%	67,239,602	20,667,095	21,963,529	100,000,000	100,000,000	Jigawa State Polytechnic	51701800100			
43,450 103,754	-49.4% -81.9%	50.6% 18.1%	26,549,607 16,245,420	4,749,314 5,731,073	21,800,292 9,069,197	70,000,000 120,000,000	70,000,000 120,000,000	Bilyaminu Usman Polytechnic Hadejia Jigawa State College of Education	51701800200 51701900100			
	-01.9%	10.1%	10.245.420	5.731.073			120.000.000	UNIONE DURING OF EUROSTON				

051705500100	Science & Technical Education Board	420,000,000	315,000,000			55,298,747	23.4%	-76.6%	259,701,253.00
051705600100	Jigawa State Scholarship Board	1,103,600,000	1,003,600,000	1,050,000	700,000	16,353,000	2.2%	-97.8%	987,247,000.00
051705600200	Dutse Model / Capital School	105,000,000	105,000,000	26,547,790	6,254,024	32,801,814	41.7%	-58.3%	72,198,186.36
051706000100	Jigawa State College of Islamic Legal Studies	100,000,000	100,000,000	16,702,923	7,381,345	31,662,188	42.2%	-57.8%	68,337,811.85
051706100100	Institute of Information Technology	163,000,000	163,000,000	17,731,389	2,656,615	32,897,852	26.9%	-73.1%	130,102,147.96
051706300100	Islamic Education Bureau	480,000,000	360,000,000	51,095,570	25,571,560	100,227,450	37.1%	-62.9%	259,772,550.40
051706400100	Bamaina Academy	6,000,000	6,000,000	800,000	400,000	2,400,000	53.3%	-46.7%	3,600,000.00
051706500100	Jigawa State College of Remedial Studies				-			#VALUE!	0.00
052100100100	Ministry of Health	165,000,000	665,000,000	33,938,750	500,000	340,618,750	68.3%	-31.7%	324,381,250.00
052100100109	JIMSO (Procurement & Supply)	1,500,000,000	1,500,000,000	232,404,011	326,835,201	872,797,275	77.6%	-22.4%	627,202,724.80
052100100110	Babura General Hospital	15,500,000	15,500,000	746,935	9,684,705	11,411,710	98.2%	-1.8%	4,088,290.18
052100100111	Birnin Kudu General Hospital	17,100,000	17,100,000	741,378	14,450,144	22,642,803	176.6%	76.6%	-5,542,803.36
052100100112	Birniwa General Hospital	11,000,000	11,000,000	745,106	7,230,076	10,443,019	126.6%	26.6%	556,981.48
052100100113	Dutse General Hospital	55,000,000	55,000,000	685,653	26,292,548	35,341,658	85.7%	-14.3%	19,658,342.31
052100100114	Gumel General Hospital	29,480,000	29,480,000	716,944	18,712,460	20,214,384	91.4%	-8.6%	9,265,615.53
052100100115	Gwaram Cottage Hospital	9,200,000	9,200,000	450,000	7,680,290	10,180,290	147.5%	47.5%	-980,290.00
052100100116	Hadejia General Hospital	34,490,000	34,490,000	675,286	11,335,999	42,116,691	162.8%	62.8%	-7,626,691.25
052100100117	Hadejia Tuberculosis and Leprosy Hospital	7,666,000	7,666,000	227,290	98,480	432,398	7.5%	-92.5%	7,233,601.94
052100100118	Jahun General Hosptal	20,910,000	20,910,000	743,602	15,129,505	21,430,848	136.7%	36.7%	-520,847.88
052100100119	Kafin Hausa (Bulangu) Cottage Hospital	9,200,000	9,200,000	450,000	5,430,790	6,480,790	93.9%	-6.1%	2,719,210.00
052100100120	Kafin Hausa General Hospital	12,000,000	12,000,000	733,639	7,878,717	12,021,274	133.6%	33.6%	-21,274.04
052100100121	Kazaure General Hospital	21,000,000	21,000,000	750,000	15,403,471	23,813,199	151.2%	51.2%	-2,813,198.64
052100100122	Kazaure Psychiatric Hospital	6,200,000	6,200,000	300,000	200,000	1,050,000	22.6%	-77.4%	5,150,000.00
052100100123	Ringim General Hospital	12,000,000	12,000,000	745,765	7,020,094	10,603,032	117.8%	17.8%	1,396,968.33
052100200100	Jigawa State Agency for the Control of AIDS	1,440,000	1,440,000	300,000	150,000	11,105,000	1028.2%	928.2%	-9,665,000.00
052100300100	Primary Health Care Development Agency	147,000,000	147,000,000	33,342,629	15,458,225	64,252,949	58.3%	-41.7%	82,747,050.80
052110400103	Office of the Provost College of Nursing & Midwifery	36,000,000	36,000,000	580,896	1,281,817	10,121,859	37.5%	-62.5%	25,878,140.86
052110400107	School of Nursing Birnin Kudu	47,235,000	47,235,000	380,896	6,161,152	27,630,890	78.0%	-22.0%	19,604,110.41
052110400108	School of Midwifery Birnin Kudu	41,200,000	41,200,000	380,896	2,639,217	8,650,212	28.0%	-72.0%	32,549,787.56
052110400109	School of Nursing Hadejia	14,000,000	14,000,000	867,495	7,096,939	10,811,186	103.0%	3.0%	3,188,814.07
052110400110	School of Midwifery Babura	36,000,000	36,000,000	-	-	-	0.0%	-100.0%	36,000,000.00
052110600100	School of Health Technology	90,300,000	90,300,000	12,498,819	287,968	26,542,156	39.2%	-60.8%	63,757,843.78
052111600100	Rasheed Shekoni Specialist Hospital	76,800,000	76,800,000	2,350,843	3,209,626	25,053,744	43.5%	-56.5%	51,746,256.02
052300100100	Ministry of Information Youths, Sports and Culture	57,200,000	47,200,000	3,906,732	5,657,013	20,105,958	56.8%	-43.2%	27,094,042.10
052300200100	History and Culture Bureau	9,600,000	9,600,000	947,259	906,129	2,801,775	38.9%	-61.1%	6,798,224.76
052300300100	Jigawa State Television	22,000,000	22,000,000	3,645,714	3,750,000	12,395,714	75.1%	-24.9%	9,604,286.00
052300400100	Jigawa State Broadcasting Corporation (Radio)	33,000,000	33,000,000	1,292,050	238,565	2,221,461	9.0%	-91.0%	30,778,538.78
52300500100	Jigawa State Printing Press	7,200,000	7,200,000	278,605	350,000	1,356,291	25.1%	-74.9%	5,843,708.71
052300700100	Jigawa State Sports Council	70,550,000	70,550,000	24,777,000	21,435,000	47,562,000	89.9%	-10.1%	22,988,000.00
053500100100	Ministry of Environment	10,400,000	10,400,000	3,760,887	349,194	16,913,161	216.8%	116.8%	-6,513,161.36
053501600100	Jigawa State Environmental Protection Agency (JISEPA)	38,000,000	38,000,000	7,163,500	9,000,000	30,998,500	108.8%	8.8%	7,001,500.00
053505600100	Alternative Energy Agency	1,800,000	1,800,000	300,000	400,000	1,150,000	85.2%	-14.8%	650,000.00
055100100100	Ministry Of Local Government	75,000,000	62,500,000	34,624,646	40,945,856	75,570,502	161.2%	61.2%	-13,070,501.88

	Sectors / Project / Program Descriptions All Sectors	Approved Estimates 76,383,000,000	Revised Estimates 56,459,000,000	Actual Expenditure (Jan Sept)	Pro-rated Revised Estimates Performa 72.4%		Balance at Quarter End
	All Sections	70,363,000,000	30,439,000,000	30,070,311,990	12.4/0	27.6%	25,/82,688,
01	Administrative	2,997,500,000	1,967,500,000	1,042,899,258	70.7%		924,600,
02	Economic	43,023,600,000	27,329,600,000	14,270,476,905	69.6%		13,059,123,0
03 04	Law and Justice Social	771,000,000	566,000,000 26,595,900,000	461,681,238 14,901,254,589	108.8%		104,318,
04	Social	29,590,900,000	20,595,900,000	14,901,254,569	74.7%	25.3%	11,694,645,
	Administrative Sector	2,997,500,000	1,967,500,000	1,042,899,258	70.7%	29.3%	924,600,
010011	Procurement of Official and Utility Vehicles for Government Agencies	505 000 000		04500.000	9.7%	90.3%	273,500,0
010000	Deputy Governor's Office Special Expenditure	505,000,000 19,500,000	295,000,000 19,500,000	21,500,000	0.0%		19,500,
060312	Due Process and Project Monitoring Bureau Special						
	Expenditure Emergency Posponso & Proparedness (Poliof Materials	50,000,000	25,000,000	-	0.0%	100.0%	25,000,0
010017	Emergency Response & Preparedness (Relief Materials & Interventions)	54,000,000	54,000,000	32,763,900	80.9%	19.1%	21,236,
010001	Cabinet Office Projects (Renovations, Furnishing and						
	Extensions)	20,000,000	20,000,000	-	0.0%		20,000,
010002	Administration & Finance (Special Expenditure)	12,000,000	12,000,000	-	0.0%		12,000,
010019	Counterpart Funding Of UNICEF Assisted Programs	10,000,000	10,000,000	-	0.0%		10,000
010041	Support to Galaxy II Operations	36,000,000	36,000,000		0.0%		36,000
010038 010014	Religious Affairs Projects Provision Security Installations and Equipment	1,640,000,000	1,240,000,000	793,626,535	85.3%		446,373 27,000
010014	House of Assembly Project & Other Asset Acquisitions	27,000,000 500,000,000	27,000,000 150,000,000	143,000,000	0.0% 127.1%		7,000
	Office Of The Head Of Service - Government-wide	300,000,000	130,000,000	143,000,000	127.176	-27.176	7,000
010003	Special Expenditure Provision	10,000,000	10.000.000	-	0.0%	100.0%	10,000
	Manpower Development Institute Projects &	20,000,000					,
010016	Programmes	40,000,000	40,000,000	-	0.0%	100.0%	40,000
010018	Office For Resident Auditors	6,000,000	6,000,000	-	0.0%		6,000
010006	Directorate Of Local Government Audit Programmes	30,000,000	5,000,000	47,008,823	1253.6%	-1153.6%	(42,008
010007	Civil Service Commission (Special Expenditure)	8,000,000	8,000,000	-	0.0%	100.0%	8,000
010008	Local Government Service Commission (Special						
010000	Expenditure)	25,000,000	5,000,000	5,000,000	133.3%	-33.3%	
010009	State Independent Electoral Commission Headquarters	5,000,000	5,000,000	-	0.0%	100.0%	5,000
02	Economic	43,023,600,000	27,329,600,000	14,270,476,905	69.6%	30.4%	13,059,123
020009	Food and Nutrition Agric. Support & Interventions	3,000,000	3,000,000	1,000,000	44.4%		2,000
020010	Agricultural Planning and Information System						
020010	Development	3,000,000	3,000,000	550,000	24.4%	75.6%	2,450
020014	Field Crop Protection and Termite Control	15,000,000	15,000,000	-	0.0%	100.0%	15,000
020015	Horticultural Crops Development	5,000,000	5,000,000	-	0.0%	100.0%	5,000
020018	Agricultural Mechanization & Procurement of						
	Agriculture Plants and Implements	10,000,000	10,000,000	-	0.0%		10,000
	Veterinary Clinics Disease Control and Eradication Scheme	10,000,000	10,000,000	-	0.0%	100.0%	10,00
020020	Disease Control and Eradication Scheme				04.00/	15 40/	
020022	Livestock Investigation and Breeding Centres			6,347,000	84.6%		
020022 020026	Livestock Investigation and Breeding Centres Fish Seedling Multiplication	120,000,000	70,000,000	6,347,000 53,512,500	101.9%	-1.9%	3,65 16,48
020022 020026 020028	Fish Seedling Multiplication	120,000,000 2,000,000	70,000,000 2,000,000	53,512,500	101.9% 0.0%	-1.9% 100.0%	16,48° 2,000
020022 020026 020028 020029	Fish Seedling Multiplication Artisan Fisheries Development	120,000,000 2,000,000 3,000,000	70,000,000 2,000,000 3,000,000		101.9% 0.0% 0.0%	-1.9% 100.0% 100.0%	16,48 2,00 3,00
020022 020026 020028 020029 020030	Fish Seedling Multiplication Artisan Fisheries Development Meat Inspection and Hygiene Promotion	120,000,000 2,000,000 3,000,000 13,000,000	70,000,000 2,000,000 3,000,000 13,000,000	53,512,500 - -	101.9% 0.0% 0.0% 0.0%	-1.9% 100.0% 100.0% 100.0%	16,48 2,00 3,00 13,00
020022 020026 020028 020029	Fish Seedling Multiplication Artisan Fisheries Development	120,000,000 2,000,000 3,000,000	70,000,000 2,000,000 3,000,000	53,512,500 - -	101.9% 0.0% 0.0%	-1.9% 100.0% 100.0% 100.0%	16,48 2,000 3,000 13,000 4,000
020022 020026 020028 020029 020030 020031	Fish Seedling Multiplication Artisan Fisheries Development Meat Inspection and Hygiene Promotion Avian Influenza Control Project	120,000,000 2,000,000 3,000,000 13,000,000 4,000,000	70,000,000 2,000,000 3,000,000 13,000,000 4,000,000	53,512,500 - - - -	101.9% 0.0% 0.0% 0.0% 0.0%	-1.9% 100.0% 100.0% 100.0% 100.0% 89.1%	16,48° 2,000 3,000 13,000 4,000 137,68°
020022 020026 020028 020029 020030 020031 020033	Fish Seedling Multiplication Artisan Fisheries Development Meat Inspection and Hygiene Promotion Avian Influenza Control Project Borehole - Based Minor Irrigation Scheme	120,000,000 2,000,000 3,000,000 13,000,000 4,000,000 200,000,000	70,000,000 2,000,000 3,000,000 13,000,000 4,000,000 150,000,000	53,512,500 - - - - - 12,315,000	101.9% 0.0% 0.0% 0.0% 0.0% 10.9%	-1.9% 100.0% 100.0% 100.0% 100.0% 89.1% 51.2%	16,48 2,00 3,00
020022 020026 020028 020029 020030 020031 020033 020038	Fish Seedling Multiplication Artisan Fisheries Development Meat Inspection and Hygiene Promotion Avian Influenza Control Project Borehole - Based Minor Irrigation Scheme Agricultural Shows and Exhibitions	120,000,000 2,000,000 3,000,000 13,000,000 4,000,000 200,000,000 3,000,000	70,000,000 2,000,000 3,000,000 13,000,000 4,000,000 150,000,000 3,000,000	53,512,500 - - - - - 12,315,000 1,097,800	101.9% 0.0% 0.0% 0.0% 0.0% 10.9% 48.8%	-1.9% 100.0% 100.0% 100.0% 100.0% 89.1% 51.2% 70.9%	16,48° 2,000° 3,000° 13,000° 4,000° 137,68° 1,900°
020022 020026 020028 020029 020030 020031 020033 020038 020011	Fish Seedling Multiplication Artisan Fisheries Development Meat Inspection and Hygiene Promotion Avian Influenza Control Project Borehole - Based Minor Irrigation Scheme Agricultural Shows and Exhibitions Jigawa State Agricultural Research Institute	120,000,000 2,000,000 3,000,000 13,000,000 4,000,000 200,000,000 3,000,000 35,000,000	70,000,000 2,000,000 3,000,000 13,000,000 4,000,000 150,000,000 3,000,000 35,000,000	53,512,500 - - - - - 12,315,000 1,097,800 7,651,038	101.9% 0.0% 0.0% 0.0% 0.0% 10.9% 48.8% 29.1%	-1.9% 100.0% 100.0% 100.0% 100.0% 51.2% 70.9% 98.2%	16,48 2,00 3,00 13,00 4,00 137,68 1,90 27,34 1,080,39
020022 020026 020028 020029 020030 020031 020033 020038 020011	Fish Seedling Multiplication Artisan Fisheries Development Meat Inspection and Hygiene Promotion Avian Influenza Control Project Borehole - Based Minor Irrigation Scheme Agricultural Shows and Exhibitions Jigawa State Agricultural Research Institute Agricultural Development and Extension (JARDA)	120,000,000 2,000,000 3,000,000 13,000,000 4,000,000 200,000,000 3,000,000 35,000,000	70,000,000 2,000,000 3,000,000 13,000,000 4,000,000 150,000,000 3,000,000 35,000,000	53,512,500 12,315,000 1,097,800 7,651,038 14,607,500	101.9% 0.0% 0.0% 0.0% 0.0% 10.9% 48.8% 29.1%	-1.9% 100.0% 100.0% 100.0% 100.0% 89.1% 51.2% 70.9% 98.2% 24.1%	16,48 2,00 3,00 13,00 4,00 137,68 1,90 27,34 1,080,39 258,32
020022 020026 020028 020029 020030 020031 020033 020038 020011 020000 020001	Fish Seedling Multiplication Artisan Fisheries Development Meat Inspection and Hygiene Promotion Avian Influenza Control Project Borehole - Based Minor Irrigation Scheme Agricultural Shows and Exhibitions Jigawa State Agricultural Research Institute Agricultural Development and Extension (JARDA) Climate Change and Adaptation Project (IFAD)	120,000,000 2,000,000 3,000,000 13,000,000 4,000,000 200,000,000 3,000,000 35,000,000 1,095,000,000 850,000,000	70,000,000 2,000,000 3,000,000 13,000,000 4,000,000 150,000,000 3,000,000 35,000,000 1,095,000,000 600,000,000	53,512,500 - - - - 12,315,000 1,097,800 7,651,038 14,607,500 341,679,538	101.9% 0.0% 0.0% 0.0% 0.0% 10.9% 48.8% 29.1% 1.8% 75.9%	-1.9% 100.0% 100.0% 100.0% 100.0% 89.1% 51.2% 70.9% 98.2% 24.1% -8.1%	16,48 2,00 3,00 13,00 4,00 137,68 1,90 27,34 1,080,39 258,32 113,63
020022 020026 020028 020029 020030 020031 020033 020038 020011 020000 020001 020002 020003	Fish Seedling Multiplication Artisan Fisheries Development Meat Inspection and Hygiene Promotion Avian Influenza Control Project Borehole - Based Minor Irrigation Scheme Agricultural Shows and Exhibitions Jigawa State Agricultural Research Institute Agricultural Development and Extension (JARDA) Climate Change and Adaptation Project (IFAD) Fadama III Development Project (World Bank) Integrated Agric. & Rural Dev. Project (Islamic Dev. Bank) Agricultural Transformation Support Project (AfDB)	120,000,000 2,000,000 3,000,000 13,000,000 4,000,000 30,000,000 35,000,000 1,095,000,000 1,500,000,000 2,500,000,000 4,350,000,000 4,350,000,000	70,000,000 2,000,000 3,000,000 13,000,000 4,000,000 150,000,000 3,000,000 1,095,000,000 600,000,000	53,512,500 - - - 12,315,000 1,097,800 7,651,038 14,607,500 341,679,538 486,366,837	101.9% 0.0% 0.0% 0.0% 10.9% 48.8% 75.9% 108.1% 11.3% 2.5%	-1.9% 100.0% 100.0% 100.0% 100.0% 89.1% 51.2% 70.9% 98.2% 24.1% -8.1% 88.7% 97.5%	16,48 2,00 3,00 13,00 4,00 137,68 1,90 27,34 1,080,39 258,32 113,63 1,080,10 2,306,31
020022 020026 020028 020029 020030 020031 020033 020038 020011 020000 020001 020002 020003 020004	Fish Seedling Multiplication Artisan Fisheries Development Meat Inspection and Hygiene Promotion Avian Influenza Control Project Borehole - Based Minor Irrigation Scheme Agricultural Shows and Exhibitions Jigawa State Agricultural Research Institute Agricultural Development and Extension (JARDA) Climate Change and Adaptation Project (IFAD) Fadama III Development Project (World Bank) Integrated Agric. & Rural Dev. Project (Islamic Dev. Bank) Agricultural Transformation Support Project (AfDB) Food & Nutrition (Agric-related) Programme	120,000,000 2,000,000 3,000,000 13,000,000 4,000,000 3,000,000 35,000,000 1,095,000,000 1,500,000,000 2,500,000,000 4,350,000,000 2,500,000,000 2,500,000,000 2,500,000,000	70,000,000 2,000,000 3,000,000 13,000,000 4,000,000 3,000,000 3,000,000 600,000,000 600,000,000 1,180,000,000 2,350,000,000 2,550,000,000	53,512,500 - - - 12,315,000 1,097,800 7,651,038 14,607,500 341,679,538 486,366,837 99,895,658 43,682,756	101.9% 0.0% 0.0% 0.0% 10.9% 48.8% 29.1% 11.3% 75.9% 106.1%	-1.9% 100.0% 100.0% 100.0% 100.0% 89.1% 51.2% 70.9% 98.2% 24.1% 88.7% 97.5% 100.0%	16,48 2,00 3,00 13,00 4,00 137,68: 1,90 27,34: 1,080,39 258,32: 113,63 1,080,10 2,306,31
020022 020026 020028 020029 020030 020031 020038 020011 020000 020001 020002 020003 020004 020007 020008	Fish Seedling Multiplication Artisan Fisheries Development Meat Inspection and Hygiene Promotion Avian Influenza Control Project Borehole - Based Minor Irrigation Scheme Agricultural Shows and Exhibitions Jigawa State Agricultural Research Institute Agricultural Development and Extension (JARDA) Climate Change and Adaptation Project (IFAD) Fadama III Development Project (World Bank) Integrated Agric. & Rural Dev. Project (Islamic Dev. Bank) Agricultural Transformation Support Project (AfDB) Food & Nutrition (Agric-related) Programme Sasakawa Agricultural Support Projects	120,000,000 2,000,000 3,000,000 13,000,000 4,000,000 3,000,000 35,000,000 1,095,000,000 1,500,000,000 2,500,000,000 4,350,000,000 2,500,000,000 2,500,000,000 2,500,000,000 2,500,000,000 2,500,000,000	70,000,000 2,000,000 3,000,000 13,000,000 4,000,000 150,000,000 3,000,000 1,095,000,000 600,000,000 1,180,000,000 2,350,000,000 2,500,000 24,000,000	53,512,500 12,315,000 1,097,800 7,651,038 14,607,500 341,679,538 486,366,837 99,895,658	101.9% 0.0% 0.0% 0.0% 0.0% 10.9% 48.8% 29.1% 1.8% 75.9% 108.1% 1.3% 2.5% 0.0%	-1.9% 100.0% 100.0% 100.0% 100.0% 100.0% 89.1% 51.2% 70.9% 98.2% 24.1% -8.1% 97.5% 100.0% 33.3%	16,48 2,00 3,00 13,00 4,00 137,68 1,90 27,34 1,080,39 258,32 113,63 1,080,10 2,306,31 2,50 12,00
020022 020026 020028 020029 020030 020031 020038 020011 020000 020001 020002 020003 020004 020007 020008 020037	Fish Seedling Multiplication Artisan Fisheries Development Meat Inspection and Hygiene Promotion Avian Influenza Control Project Borehole - Based Minor Irrigation Scheme Agricultural Shows and Exhibitions Jigawa State Agricultural Research Institute Agricultural Development and Extension (JARDA) Climate Change and Adaptation Project (IFAD) Fadama III Development Project (World Bank) Integrated Agric. & Rural Dev. Project (Islamic Dev. Bank) Agricultural Transformation Support Project (AfDB) Food & Nutrition (Agric-related) Programme Sasakawa Agricultural Support Projects National Programme for Food Security	120,000,000 2,000,000 3,000,000 13,000,000 4,000,000 200,000,000 35,000,000 1,095,000,000 1,500,000,000 2,500,000,000 2,500,000,000 4,350,000,000 2,500,000,000 4,350,000,000 24,000,000 40,000,000	70,000,000 2,000,000 3,000,000 13,000,000 4,000,000 150,000,000 3,000,000 35,000,000 600,000,000 600,000,000 1,180,000,000 2,350,000,000 24,000,000 40,000,000	53,512,500	101.9% 0.0% 0.0% 0.0% 0.0% 10.9% 48.8% 29.1% 1.8% 75.9% 106.1% 11.3% 0.0% 66.7%	-1.9% 100.0% 100.0% 100.0% 100.0% 51.2% 70.9% 98.2% 24.1% -8.1% 88.7% 100.0% 33.3%	16,48 2,000 3,000 13,000 4,000 137,68 1,900 27,344 1,080,399 258,322 113,63 1,080,100 2,306,311 2,500 40,000
020022 020026 020028 020029 020030 020031 020038 020011 020000 020001 020002 020003 020004 020007 020008 020037	Fish Seedling Multiplication Artisan Fisheries Development Meat Inspection and Hygiene Promotion Avian Influenza Control Project Borehole - Based Minor Irrigation Scheme Agricultural Shows and Exhibitions Jigawa State Agricultural Research Institute Agricultural Development and Extension (JARDA) Climate Change and Adaptation Project (IFAD) Fadama III Development Project (World Bank) Integrated Agric. & Rural Dev. Project (Islamic Dev. Bank) Agricultural Transformation Support Project (AfDB) Food & Nutrition (Agric-related) Programme Sasakawa Agricultural Support Projects National Programme for Food Security Dev. Of Farm Settlement and Grazing Reserves	120,000,000 2,000,000 3,000,000 13,000,000 4,000,000 200,000,000 35,000,000 1,095,000,000 4,500,000,000 2,500,000,000 4,350,000,000 2,500,000,000 2,500,000 24,000,000 40,000,000 85,700,000	70,000,000 2,000,000 3,000,000 13,000,000 4,000,000 150,000,000 3,000,000 35,000,000 600,000,000 600,000,000 2,350,000,000 2,500,000 40,000,000 85,700,000	53,512,500 - - - 12,315,000 1,097,800 7,651,038 14,607,500 341,679,538 486,366,837 99,895,658 43,682,756	101.9% 0.0% 0.0% 0.0% 0.0% 1.9% 48.8% 29.1% 1.8% 75.9% 108.1% 1.3% 66.7% 0.0%	-1.9% 100.0% 100.0% 100.0% 100.0% 51.2% 70.9% 98.2% 24.1% -8.1% 88.7% 100.0% 33.3% 100.0% 80.6%	16,48 2,000 3,000 13,000 4,000 137,68: 1,900 27,344 1,080,393 258,324 113,63 1,080,100 2,306,331 2,500 12,000 40,000 73,244
020022 020026 020028 020029 020030 020031 020038 020011 020000 020001 020002 020003 020004 020007 020008 020037 020032 020032	Fish Seedling Multiplication Artisan Fisheries Development Meat Inspection and Hygiene Promotion Avian Influenza Control Project Borehole - Based Minor Irrigation Scheme Agricultural Shows and Exhibitions Jigawa State Agricultural Research Institute Agricultural Development and Extension (JARDA) Climate Change and Adaptation Project (IFAD) Fadama III Development Project (World Bank) Integrated Agric. & Rural Dev. Project (Islamic Dev. Bank) Agricultural Transformation Support Project (AfDB) Food & Nutrition (Agric-related) Programme Sasakawa Agricultural Support Projects National Programme for Food Security Dev. Of Farm Settlement and Grazing Reserves Min. of Finance SIFMIS Project & Treasury Computerization	120,000,000 2,000,000 3,000,000 13,000,000 4,000,000 3,000,000 35,000,000 1,095,000,000 2,500,000,000 2,500,000,000 2,500,000 4,350,000,000 24,000,000 40,000,000 40,000,000 5,000,000	70,000,000 2,000,000 3,000,000 13,000,000 4,000,000 150,000,000 35,000,000 600,000,000 1,180,000,000 2,550,000,000 24,000,000 40,000,000 85,700,000 5,000,000	53,512,500	101.9% 0.0% 0.0% 0.0% 0.0% 10.9% 18.9% 18.8% 29.1% 18.8% 25.5% 108.1% 10.3% 11.3% 11.3% 11.3% 11.3% 11.3% 11.3% 11.3% 11.3% 11.3% 11.3%	-1.9% 100.0% 100.0% 100.0% 100.0% 51.2% 70.9% 98.2% 24.1% -8.1% 88.7% 97.5% 100.0% 33.3% 100.0% 80.6%	16,48 2,00 3,00 13,00 4,00 137,68 1,90 27,34 1,080,39 258,32 113,63 1,080,10 2,306,31 2,500 40,00 73,24 5,00
020022 020026 020028 020029 020030 020031 020038 020011 020000 020001 020002 020003 020004 020007 020008 020007 020008 020003 020003 020004 020007 020008	Fish Seedling Multiplication Artisan Fisheries Development Meat Inspection and Hygiene Promotion Avian Influenza Control Project Borehole - Based Minor Irrigation Scheme Agricultural Shows and Exhibitions Jigawa State Agricultural Research Institute Agricultural Development and Extension (JARDA) Climate Change and Adaptation Project (IFAD) Fadama III Development Project (World Bank) Integrated Agric. & Rural Dev. Project (Islamic Dev. Bank) Agricultural Transformation Support Project (AfDB) Food & Nutrition (Agric-related) Programme Sasakawa Agricultural Support Projects National Programme for Food Security Dev. Of Farm Settlement and Grazing Reserves Min. of Finance SIFMIS Project & Treasury Computerization Ministry Of Finance (Special Expenditure)	120,000,000 2,000,000 3,000,000 13,000,000 4,000,000 3,000,000 3,000,000 1,095,000,000 1,500,000,000 2,500,000,000 2,500,000,000 2,500,000,000 2,500,000,000 5,000,000 5,000,000 5,000,000	70,000,000 2,000,000 3,000,000 13,000,000 4,000,000 35,000,000 3,000,000 1,095,000,000 600,000,000 1,180,000,000 2,350,000,000 24,000,000 40,000,000 85,700,000 5,000,000 5,000,000	53,512,500	101.9% 0.0% 0.0% 0.0% 10.9% 48.8% 29.1% 1.8% 75.9% 10.0% 66.7% 0.0% 10.0%	-1.9% 100.0% 100.0% 100.0% 100.0% 89.1% 51.2% 70.9% 98.2% 24.1% 88.7% 97.5% 100.0% 33.3% 100.0% 100.0%	16,48 2,00 3,00 13,00 4,00 137,68: 1,90 27,34: 1,080,39 258,32: 113,63 1,080,10 2,306,31 2,500 40,000 73,24: 5,000 5,000
020022 020026 020028 020029 020030 020031 020038 020011 020000 020001 020002 020003 020004 020007 020008 020037 020032 010020 010021	Fish Seedling Multiplication Artisan Fisheries Development Meat Inspection and Hygiene Promotion Avian Influenza Control Project Borehole - Based Minor Irrigation Scheme Agricultural Shows and Exhibitions Jigawa State Agricultural Research Institute Agricultural Development and Extension (JARDA) Climate Change and Adaptation Project (IFAD) Fadama III Development Project (Islamic Dev. Bank) Agricultural Transformation Support Project (AfDB) Food & Nutrition (Agric-related) Programme Sasakawa Agricultural Support Projects National Programme for Food Security Dev. Of Farm Settlement and Grazing Reserves Min. of Finance SIFMIS Project & Treasury Computerization Ministry Of Finance (Special Expenditure) Ministry of Finance Incorporated Investment Fund	120,000,000 2,000,000 3,000,000 13,000,000 4,000,000 35,000,000 35,000,000 1,095,000,000 1,500,000,000 2,500,000 2,500,000 4,350,000,000 4,350,000,000 5,000,000 5,000,000 5,000,000	70,000,000 2,000,000 3,000,000 13,000,000 4,000,000 3,000,000 3,000,000 1,095,000,000 600,000,000 2,350,000,000 2,350,000,000 24,000,000 40,000,000 85,700,000 5,000,000 5,000,000 300,000,000	53,512,500	101.9% 0.0% 0.0% 0.0% 10.9% 148.8% 129.1% 15.9% 16.1% 10.9% 16.5% 10.0% 10.0% 10.0% 10.0% 10.0% 10.0% 10.0% 10.0% 10.0% 10.0% 10.0% 10.0% 10.0% 10.0% 10.0%	-1.9% 100.0% 100.0% 100.0% 100.0% 89.1% 51.2% 70.9% 98.2% 24.1% -8.1% 88.7% 97.5% 100.0% 33.3% 100.0% 100.0% 69.8%	16,48 2,00 3,00 13,00 4,00 137,68 1,90 27,34 1,080,39 258,32 113,63 1,080,10 2,306,31 2,50 40,00 73,24 5,00 232,06
020022 020026 020028 020029 020030 020031 020038 020011 020000 020001 020002 020003 020004 020007 020008 020037 020032 010020 010021 020065 010025	Fish Seedling Multiplication Artisan Fisheries Development Meat Inspection and Hygiene Promotion Avian Influenza Control Project Borehole - Based Minor Irrigation Scheme Agricultural Shows and Exhibitions Jigawa State Agricultural Research Institute Agricultural Development and Extension (JARDA) Climate Change and Adaptation Project (IFAD) Fadama III Development Project (World Bank) Integrated Agric. & Rural Dev. Project (Islamic Dev. Bank) Agricultural Transformation Support Project (AfDB) Food & Nutrition (Agric-related) Programme Sasakawa Agricultural Support Projects National Programme for Food Security Dev. Of Farm Settlement and Grazing Reserves Min. of Finance SIFMIS Project & Treasury Computerization Ministry Of Finance (Special Expenditure) Ministry of Finance Incorporated Investment Fund Social and Economic Studies and Research	120,000,000 2,000,000 13,000,000 14,000,000 3,000,000 3,000,000 35,000,000 1,095,000,000 1,500,000,000 2,500,000 2,500,000 4,300,000 4,300,000 5,000,000 5,000,000 5,000,000 8,000,000 8,000,000 8,000,000 8,000,000	70,000,000 2,000,000 3,000,000 13,000,000 4,000,000 35,000,000 35,000,000 600,000,000 600,000,000 2,350,000,000 24,000,000 40,000,000 5,000,000 5,000,000 5,000,000 85,700,000 85,700,000	53,512,500	101.9% 0.0% 0.0% 0.0% 0.0% 11.9% 48.8% 75.9% 108.1% 1.13% 2.5% 0.0% 66.7% 0.0% 19.4% 0.0% 0.0% 0.0% 0.0%	-1.9% 100.0% 100.0% 100.0% 89.1% 51.2% 70.9% 98.2% 24.1% -8.1% 100.0% 88.7% 97.5% 100.0% 80.6% 100.0% 69.8%	16,48 2,00 3,00 13,00 4,00 137,68 1,90 27,34 1,080,39 258,32 113,63 1,080,10 2,306,31 2,50 40,00 73,24 5,00 5,00 232,06
020022 020026 020028 020029 020030 020031 020033 020038 020011 020000 020001 020002 020003 020004 020007 020008 020037 020032 010020 010021 020065 010026	Fish Seedling Multiplication Artisan Fisheries Development Meat Inspection and Hygiene Promotion Avian Influenza Control Project Borehole - Based Minor Irrigation Scheme Agricultural Shows and Exhibitions Jigawa State Agricultural Research Institute Agricultural Development and Extension (JARDA) Climate Change and Adaptation Project (IFAD) Fadama III Development Project (World Bank) Integrated Agric. & Rural Dev. Project (Islamic Dev. Bank) Agricultural Transformation Support Project (AfDB) Food & Nutrition (Agric-related) Programme Sasakawa Agricultural Support Projects National Programme for Food Security Dev. Of Farm Settlement and Grazing Reserves Min. of Finance SIFMIS Project & Treasury Computerization Ministry Of Finance Incorporated Investment Fund Social and Economic Studies and Research Budget Computerization and SIFMIS Project	120,000,000 2,000,000 13,000,000 4,000,000 3,000,000 3,000,000 35,000,000 1,095,000,000 2,500,000,000 2,500,000,000 4,350,000,000 2,500,000,000 5,000,000 35,000,000 35,000,000 35,000,000 35,000,000 5,000,000 5,000,000 5,000,000 5,000,000	70,000,000 2,000,000 3,000,000 13,000,000 150,000,000 35,000,000 600,000,000 1,180,000,000 2,350,000,000 24,000,000 40,000,000 5,000,000 5,000,000 300,000,000 8,000,000 300,000,000	53,512,500	101.9% 0.0% 0.0% 0.0% 0.0% 1.9% 48.8% 29.1% 1.8% 75.9% 108.1% 11.3% 0.0% 66.7% 0.0% 30.2% 0.0% 0.0%	-1.9% 100.0% 100.0% 100.0% 100.0% 100.0% 89.1% 51.2% 70.9% 98.2% 24.1% -8.1% 100.0% 88.7% 97.5% 100.0% 80.6% 100.0% 69.8% 100.0%	16,48 2,00 3,00 13,00 4,00 137,68 1,90 27,34 1,080,39 258,32 113,63 1,080,10 2,306,31 2,50 40,00 73,24 5,00 5,00 232,06 8,00 5,00
020022 020026 020028 020029 020030 020031 020033 020038 020011 020000 020001 020002 020003 020004 020007 020008 020037 020032 010020 010021 020065 010025 010026	Fish Seedling Multiplication Artisan Fisheries Development Meat Inspection and Hygiene Promotion Avian Influenza Control Project Borehole - Based Minor Irrigation Scheme Agricultural Shows and Exhibitions Jigawa State Agricultural Research Institute Agricultural Development and Extension (JARDA) Climate Change and Adaptation Project (IFAD) Fadama III Development Project (World Bank) Integrated Agric. & Rural Dev. Project (Islamic Dev. Bank) Agricultural Transformation Support Project (AfDB) Food & Nutrition (Agric-related) Programme Sasakawa Agricultural Support Projects National Programme for Food Security Dev. Of Farm Settlement and Grazing Reserves Min. of Finance SiFMIS Project & Treasury Computerization Ministry Of Finance (Special Expenditure) Ministry of Finance Incorporated Investment Fund Social and Economic Studies and Research Budget Computerization and SIFMIS Project Sustainable Development Goals Coordination and Monitoring	120,000,000 2,000,000 3,000,000 13,000,000 4,000,000 35,000,000 35,000,000 1,095,000,000 2,500,000,000 2,500,000,000 4,350,000,000 2,500,000,000 5,000,000 5,000,000 5,000,000	70,000,000 2,000,000 3,000,000 13,000,000 14,000,000 35,000,000 35,000,000 600,000,000 1,180,000,000 2,350,000,000 24,000,000 40,000,000 5,000,000 5,000,000 300,000,000 88,700,000 5,000,000 88,700,000 5,000,000 5,000,000	53,512,500	101.9% 0.0% 0.0% 0.0% 0.0% 10.9% 48.8% 29.1% 1.8% 75.9% 106.1% 11.3% 0.0% 66.7% 0.0% 19.4% 0.0% 0.0% 0.0% 3.0% 0.0%	-1.9% 100.0% 100.0% 100.0% 100.0% 51.2% 70.9% 98.2% 24.1% -8.1% 88.7% 100.0% 33.3% 100.0% 100.0% 100.0% 100.0% 100.0% 100.0%	16,48 2,00 3,00 13,00 4,00 137,68 1,90 27,34 1,080,39 258,32 113,63 1,080,10 2,306,31 2,50 12,00 40,00 73,24 5,00 5,00 232,06 8,00 5,00 486,45
020022 020026 020028 020029 020030 020031 020033 020038 020011 020000 020001 020002 020003 020004 020007 020008 020037 020032 010020 010021 020065 010026	Fish Seedling Multiplication Artisan Fisheries Development Meat Inspection and Hygiene Promotion Avian Influenza Control Project Borehole - Based Minor Irrigation Scheme Agricultural Shows and Exhibitions Jigawa State Agricultural Research Institute Agricultural Development and Extension (JARDA) Climate Change and Adaptation Project (IFAD) Fadama III Development Project (World Bank) Integrated Agric. & Rural Dev. Project (Islamic Dev. Bank) Agricultural Transformation Support Project (AfDB) Food & Nutrition (Agric-related) Programme Sasakawa Agricultural Support Projects National Programme for Food Security Dev. Of Farm Settlement and Grazing Reserves Min. of Finance SIFMIS Project & Treasury Computerization Ministry Of Finance Incorporated Investment Fund Social and Economic Studies and Research Budget Computerization and SIFMIS Project	120,000,000 2,000,000 3,000,000 13,000,000 4,000,000 35,000,000 35,000,000 1,095,000,000 2,500,000,000 2,500,000,000 4,350,000,000 5,000,000 5,000,000 5,000,000	70,000,000 2,000,000 3,000,000 13,000,000 150,000,000 35,000,000 600,000,000 1,180,000,000 2,350,000,000 24,000,000 40,000,000 5,000,000 5,000,000 300,000,000 8,000,000 300,000,000	53,512,500	101.9% 0.0% 0.0% 0.0% 0.0% 1.9% 48.8% 29.1% 1.8% 75.9% 108.1% 11.3% 0.0% 66.7% 0.0% 30.2% 0.0% 0.0%	-1.9% 100.0% 100.0% 100.0% 100.0% 59.1% 51.2% 70.9% 98.2% 24.1% -8.1% 88.7% 100.0% 33.3% 100.0% 100.0% 100.0% 100.0% 100.0% 100.0% 100.0%	16,48 2,000 3,000 13,000 4,000 137,68: 1,900 27,344 1,080,393 258,324 113,63 1,080,100 2,306,331 2,500 12,000 40,000 73,244

			2020 Thi	rd Quarter B	udget Im	ıplementa	ation Repo
010034	E U / WB Supported State & Local Governance Reform Project (SLOGOR)	750,000,000	750,000,000	254,198,092	45.2%	54.8%	495,801,908
010022	Internal Revenue Service Headquarter & Area Office Projects and Procurements	75,000,000	75,000,000		0.0%	100.0%	75,000,000
010027	Statistical Surveys and Publications	15,000,000	15,000,000		0.0%	100.0%	15,000,000
020050	Business Development Support Services	21,500,000	121,500,000	40,000,000	43.9%	56.1%	81,500,000
020053	Maigatari Trade - Free Zone Project	80,400,000	80,400,000		0.0%	100.0%	80,400,000
020054	Major Markets Development	40,000,000	40,000,000	1,997,235	6.7%	93.3%	38,002,765
020055	Consumer Protection Committee Activities	19,000,000	19,000,000	4,846,000	34.0%	66.0%	14,154,000
020064 020066	Tourism Promotion Activities Trade Fairs, Road Shows and Business Promotion	28,800,000	8,800,000		0.0%	100.0%	8,800,000
020067	Support Nigeria-Niger Economic and Trade Development	9,000,000	9,000,000		0.0%	100.0%	9,000,000
020070	Corridor Establishment of Industrial Cluster Layouts	12,000,000 500,000,000	12,000,000		0.0%	100.0%	12,000,000
020070	Raw Materials Display Centre	13,600,000	13,600,000		0.0%	100.0%	13,600,000
020063	Solid Minerals Development	23,500,000	23,500,000		0.0%	100.0%	23,500,000
	Investment Promotion / One-Stop-Shop Support	23,300,000	23,300,000		0.070	100.070	23,300,000
020068	Services	40,000,000	20,000,000		0.0%	100.0%	20,000,000
020056	Development and Support to Business Cooperatives for	.,,	,,,,,,,,,,,,,,,,,,,,,,,,,,,,,,,,,,,,,,,				
020056	Economic Empowerment Development and Maintenance of Skills Acquisition	50,000,000	100,000,000	1,750,000	2.3%	97.7%	98,250,000
020057	Centers	134,000,000	132,000,000	78,974,187	79.8%	20.2%	53,025,813
020058	Micro Credit and Business Start-ups Support	401,000,000	301,000,000	14,560,000	6.4%	93.6%	286,440,000
020060	Agro-Processing Equipment Leasing	450,000,000	250,000,000	143,239,974	76.4%	23.6%	106,760,026
020061	Women and Youths Artisans and Skills Development Initiatives	100,000,000	100,000,000	58,155,800	77.5%	22.5%	41,844,200
020300	Construction Of Bridges and Major Culverts	300,000,000	100,000,000		0.0%	100.0%	100,000,000
020301	Upgrading Of Rural (Feeder) Roads	1,100,000,000	1,100,000,000	470,826,420	57.1%	42.9%	629,173,580
020302	Road and Other Projects Consultancies	200,000,000	200,000,000	202,177,669	134.8%	-34.8%	(2,177,669
020306	Limawa - Warwade - Jidawa - Sakwaya - Dutse Road	400,000,000	100,000,000		0.0%	100.0%	100,000,000
020309	Maigatari - Birniwa Western By-Psss Road (Maigatari - Kongon Giwa, Maigarmaka - Galadi - Karmashi -	1,320,000,000	1,300,000,000	2,094,303,658	214.8%	-114.8%	(794,303,658
020317	Kwanar Medi - Danzomo - Garki Road	1,500,000,000	1,500,000,000	1,658,226,193	147.4%	-47.4%	(158,226,193
020318	Girimbo - Gantsa - Sara Road	350,000,000	200,000,000	3,000,220,200	0.0%	100.0%	200,000,000
020320	Balago - Dumadumin Toka Road	2,000,000,000	550,000,000	561,817,694	136.2%	-36.2%	(11,817,694
020321	Gudicin - Aguyaka Road	180,000,000	180,000,000	175,887,586	130.3%	-30.3%	4,112,414
020324	State Capital Road Networks	1,800,000,000	1,280,000,000	1,239,923,048	129.2%	-29.2%	40,076,952
020325	Construction of Township Roads	3,000,000,000	2,200,000,000	1,649,891,514	100.0%	0.0%	550,108,486
020328	Feeder Roads Project	1,200,000,000	695,000,000	720,927,728	138.3%	-38.3%	(25,927,72
020329	Dutse Airport Projects	200,000,000	200,000,000	74,146,078	49.4%	50.6%	125,853,92
020331	State Driving School	5,000,000	5,000,000		0.0%	100.0%	5,000,000
020332	Vehicle Inspection Office Operations	4,000,000	4,000,000		0.0%	100.0%	4,000,000
020334	Ringim - Facawa - Doko Road	350,000,000	50,000,000		0.0%	100.0%	50,000,000
020335	Kwanar Kuka - Tafa Road Farun Daba - Maitsani - Ba'auzini - Kafin Chiroma - Gallu	350,000,000	50,000,000		0.0%	100.0%	50,000,00
	Babba - Gallu Karama - Karkarna Bye Pass Road	350,000,000	50,000,000		0.0%	100.0%	50,000,000
020337	Gwaram - Basirka Road	550,000,000	200,000,000		0.0%	100.0%	200,000,00
020338	Hadejia - Garun Gabas Road	350,000,000	50,000,000		0.0%	100.0%	50,000,000
020339	Maigatari - Babura Road	350,000,000	50,000,000		0.0%	100.0%	50,000,00
020340	Gunka - Sabon Garin 'Ya'ya Road	100,000,000					
020341	Arbus - Girbobo Road	100,000,000	50,000,000		0.0%	100.0%	50,000,000
020342 020343	Dundubus - 'Yanjaji - Wangara - Gidan Maidaru Road Gumel/Maigatari Road - Daguma - Garin Kosau Road	200,000,000	50,000,000		0.0%	100.0%	50,000,000
020343	Kuka Yasku - Malam Abba - Katuka - Garin Kwalandi	100,000,000	50,000,000		0.0%	100.0%	50,000,000
020344	Road	100,000,000	50,000,000		0.0%	100.0%	50,000,000
020345	Koko - Fayamfayam Road	200,000,000	50,000,000		0.0%	100.0%	50,000,000
020346	Kwanar Idonduna - Kadawawa - Gangawa - Nahuce - Kwanar Olayinka Road	100,000,000	50,000,000		0.0%	100.0%	50,000,00
020516	Provision Of Street Lights In Urban Centres	400,000,000	350,000,000	324,054,734	123.4%	-23.4%	25,945,26
020517	Dutse Street Lights	100,000,000					
020322	Special Roads Routine Maintenance Purchase and Refurbishing Of Roads Construction Plants	300,000,000	300,000,000	265,839,005	118.2%	-18.2%	34,160,99
020323	and Equipment	50,000,000	20,000,000	-	0.0%	100.0%	20,000,00
		50,000,000	50,000,000	-	0.0%	100.0%	50,000,00
020326	Maintenance of Township Roads			89,151,652	39.6%	60.4%	210,848,34
020326 020100	New Rural Electrification Projects	340,000,000	300,000,000				
020326	New Rural Electrification Projects Completion Of Ongoing Electrification Projects Maintenance / Upgrading Of Existing Electrification	450,000,000	500,000,000	643,305,108	171.5%	-71.5%	
020326 020100 020101 020102	New Rural Electrification Projects Completion Of Ongoing Electrification Projects Maintenance / Upgrading Of Existing Electrification Projects	450,000,000 16,000,000			171.5% 10.5%	-71.5% 89.5%	
020326 020100 020101	New Rural Electrification Projects Completion Of Ongoing Electrification Projects Maintenance / Upgrading Of Existing Electrification	450,000,000	500,000,000	643,305,108			46,044,20 - 32,593,10

	EU - Supported Water Supply and Sanitation Sector						
020410	Reform (Small Town)Projects	310,000,000	310,000,000	45,000,000	19.4%	80.6%	265,000,00
020421	Greater Dutse Water Supply Scheme	357,100,000	307,100,000	207,016,552	89.9%	10.1%	100,083,4
020422	Rehabilitation Of Existing Dams	25,000,000	25,000,000	980,000	5.2%	94.8%	24,020,0
	Trendshitation of Existing Junio	23,000,000	25,000,000	360,000	3.270	54.070	24,020,0
020426	Water Sector Policy Planning, Monitoring and Evaluation	7,500,000	7,500,000	_	0.0%	100.0%	7,500,0
020413	Shuwarin Water Supply Scheme	5,000,000	5,000,000	3,000,000	80.0%	20.0%	2,000,0
020413	Improvement Of Water Supply Scheme In Local Govt.	3,000,000	3,000,000	3,000,000	80.076	20.076	2,000,0
020415		F20 000 000	F20 000 000	272 204 762	05.60/	4.40/	447.000.0
	Headquarters	520,900,000	520,900,000	373,291,762	95.6%	4.4%	147,608,2
020417	Urban Water Supply Workshop Tools, Equipment and						
	Utility Vehicles	5,000,000	5,000,000	5,000,000	133.3%	-33.3%	-
020419	Rehabilitation and Additional Boreholes To Existing						
	Water Scheme	100,000,000	100,000,000	81,472,223	108.6%	-8.6%	18,527,7
020420	FGN-Supported 3rd-National Urban Water Sector						
	Reform Program	60,000,000	60,000,000	60,000,000	133.3%	-33.3%	-
020424	Reinforcement Of Birnin Kudu Regional Water Supply						
020727	Schemes	2,000,000	2,000,000	-	0.0%	100.0%	2,000,0
020425	Reinforcement Of Kazaure Regional Water Supply						
020423	Schemes	2,000,000	2,000,000	-	0.0%	100.0%	2,000,0
	Rural Water Supply - Utility Vehicles and Mechanical						
020400	Equipments	150,000,000	100,000,000	_	0.0%	100.0%	100,000,0
020401	Rural Water Supply Projects	3,400,000,000	1,177,000,000	424,652,097	48.1%	51.9%	752,347,9
	Food and Nutrition (Water & Sanitation Related)	5,100,000,000		,,			, , .
020402	Programmes	E 000 000	5,000,000		0.09/	100.09/	E 000 0
020402		5,000,000			0.0%	100.0%	5,000,0
020403	Water Sanitation and Hygiene Promotion	66,500,000	66,500,000	34,000,000	68.2%	31.8%	32,500,0
020427	PE-WASH Programme and Projects	1,000,000,000	750,000,000	-	0.0%	100.0%	750,000,0
020404	Rehabilitation Of Existing Small Towns Water Supply						
	Schemes	200,000,000	200,000,000	14,377,147	9.6%	90.4%	185,622,8
020406	Reinforcement Of Trunk Mains and Improvement Of						
020.00	Reticulations	120,000,000	120,000,000		0.0%	100.0%	120,000,0
020408	Installation Of Solar Based Power Plants	1,639,100,000	1,289,100,000	907,461,637	93.9%	6.1%	381,638,3
020411	STOWA Water Supply Inventory, Planning, and M & E						
020411	Activities	32,000,000	32,000,000	3,000,000	12.5%	87.5%	29,000,0
	New Government House (Existing & Additional						
020500	Structures and Facilities)	150,000,000	120,000,000	_	0.0%	100.0%	120,000,0
020501	Commissioners Residences (G-9 Quarters)	10,000,000	10,000,000	_	0.0%	100.0%	10,000,0
020518	Land and Property Compensation	400,000,000	250,000,000	1,500,000	0.8%	99.2%	248,500,0
020310	Systematic Land Registration and Land Management	400,000,000	230,000,000	1,300,000	0.876	33.270	248,300,0
020519	Information System	70,000,000	70,000,000	2 040 000	C F0/	02.50/	74.402.4
020520	·	78,000,000	78,000,000	3,818,000	6.5%	93.5%	74,182,0
020520	Development Of Layouts and Acquired Lands	25,000,000	25,000,000	1,480,000	7.9%	92.1%	23,520,0
020521	Aerial Photography and Mapping	20,000,000	20,000,000		0.0%	100.0%	20,000,0
020522	Acquisition Of Lithographic and Survey Equipment	10,000,000	10,000,000		0.0%	100.0%	10,000,0
020524	Legislative Staff Quarter, Dutse	25,000,000	25,000,000	72,486,138	386.6%	-286.6%	(47,486,2
020526	Establishment of GIS Unit	30,000,000	20,000,000		0.0%	100.0%	20,000,0
020502	Low Cost Housing Scheme	107,000,000	107,000,000	18,357,339	22.9%	77.1%	88,642,6
020503	Commercial Low-cost Housing Scheme	940,000,000	100,000,000	48,727,694	65.0%	35.0%	51,272,
020511	Development of Master Plan For Urban Centres	25,000,000	25,000,000		0.0%	100.0%	25,000,0
	Urban Development Engineering Workshop, Equipment						
020513	and Materials	5,000,000	5,000,000		0.0%	100.0%	5,000,0
	Urban Development Plants & Development Control	2,222,222	2,010,100				-,,-
020515	Equipment and Materials	36,000,000	18,000,000		0.0%	100.0%	18,000,
020514	State Capital Development Projects			F 450 000			
020314	State Capital Development Projects	60,000,000	60,000,000	5,153,000	11.5%	88.5%	54,847,0
00							
03	Law & Justice	771,000,000	566,000,000	461,681,238	108.8%	-8.8%	104,318,
020504	High Court Judge Houses	72,000,000	72,000,000	72,000,000	133.3%	-33.3%	
040002	Magistrate Courts and Other Court Buildings						
J-10002	(Rehabilitation)	39,000,000	39,000,000	39,000,000	133.3%	-33.3%	
040003	High Court Of Justice (Special Expenditure)	60,000,000	40,000,000	94,000,000	313.3%	-213.3%	(54,000,
020509	Renovation Of Shari'a Courts Residences	90,000,000	90,000,000	94,600,000	140.1%	-40.1%	(4,600,0
040004	Sharia Courts Structures	250,000,000	125,000,000	-	0.0%	100.0%	125,000,0
040005	Sharia Court Of Appeal	160,000,000	100,000,000	67,481,238	90.0%	10.0%	32,518,
040001	Judicial Service Commission Headquarters	40,000,000	40,000,000	94,600,000	315.3%	-215.3%	(54,600,
	Ministry of Justice Special Expenditure & Justice Special	.5,500,000	.0,000,000	3.,000,000	323.370	213.3/0	(34,000,1
040007		60,000,000	60,000,000		0.00/	100.09/	60,000
	Intervention Projects	60,000,000	60,000,000	-	0.0%	100.0%	60,000,
05	Control						
05	Social	29,590,900,000	26,595,900,000	14,901,254,589	74.7%	25.3%	11,694,645,
060300	Women Development Programme	90,000,000	90,000,000	455,000	0.7%	99.3%	89,545,
060301	Reformatory School K/Hausa	5,000,000	5,000,000		0.0%	100.0%	5,000,0
060302	Child Development Programme	23/500,000	27,500,000	5,500,000	26.7%	73.3%	22,000,0

			2020 Thi	rd Quarter E	Budget Im	plement	ation Repor
060306	V V F Hostel Jahun	5,000,000	5,000,000	1,000,000	26.7%	73.3%	4,000,000
060308	Hospital-Based & Zonal Social Welfare Operations	30,000,000	30,000,000	-	0.0%	100.0%	30,000,000
060314	Nutrition Intervention (Women Affairs Related						
000040	Activities)	15,000,000	15,000,000		0.0%	100.0%	15,000,000
060310	Social Assistance & Social Welfare Program Activities	450,000,000	450,000,000	380,000,000	112.6%	-12.6%	70,000,000
060311	Social Rehabilitation Programme Activities Development and Maintenance of Senior Secondary	27,000,000	27,000,000	500,000	2.5%	97.5%	26,500,000
060014	School Structures and Facilities	1,790,000,000	1,315,424,000	1,192,299,608	120.9%	-20.9%	123,124,392
	Procurement Schools Furniture for Senior Secondary	1,750,000,000	1,313,424,000	1,132,233,000	120.570	20.570	123,124,332
060015	Schools	100,000,000	100,000,000	94,888,885	126.5%	-26.5%	5,111,115
000010	Procurement of Instructional Materials, Laboratory			,,,,,,			.,,,
060016	Equipment for Senior Secondary Schools	200,200,000	120,000,000	132,436,664	147.2%	-47.2%	(12,436,664
000017	Ministry of Education State Headquarters and Zonal						
060017	Offices	28,000,000	28,000,000		0.0%	100.0%	28,000,000
060037	Global Partnership for Education Support Program in						
000037	Jigawa State (World Bank Supported)	407,000,000	448,000,000	1,216,163,110	362.0%	-262.0%	(768,163,110
060038	Establishment of Jigawa State College of Remedial						
	Studies, Babura	200,000,000	590,000,000	267,828,470	60.5%	39.5%	322,171,530
060045	Education Sector Planning, Research & Statistics	15,000,000	5,000,000		0.0%	100.0%	5,000,000
060046	Senior Secondary Teacher Capacity Development	136,670,000	136,670,000	16,535,000	16.1%	83.9%	120,135,000
060040	State Educational Inspectorate and Monitoring Unit Program	24,500,000	24,500,000		0.0%	100.0%	24,500,000
	Basic Education - Provision Primary & Junior Secondary	24,500,000	24,500,000		0.0%	100.0%	24,500,000
060002	Structures	5,590,400,000	4,950,400,000	2,199,484,223	59.2%	40.8%	2,750,915,777
060004	Basic Education Teacher Quality Improvement Activities	120,000,000	70,000,000	2,133,484,223	0.0%	100.0%	70,000,000
	Islamic / Quranic Education for Primary & Junior	120,000,000	70,000,000		0.0%	100.076	70,000,000
060006	Secondary Schools	677,250,000	627,250,000	505,048,669	107.4%	-7.4%	122,201,331
060007	Procurement of Instructional Materials	683,400,000	333,400,000	12,324,438	4.9%	95.1%	321,075,562
	Basic Education Food and Nutrition Interventions and	,,	555,155,555	==,==:, :==			5,5,5
060008	Support	6,000,000	6,000,000		0.0%	100.0%	6,000,000
000040	UBEC Basic Education Special Intervention Programme						
060010	(Capacity Building)	150,000,000	150,000,000	31,265,232	27.8%	72.2%	118,734,768
060039	Special (Basic) Education Programme	40,000,000	40,000,000	30,000,000	100.0%	0.0%	10,000,000
000043	Procurement of ICT Equipment for Basic Education						
060043	Development	160,000,000	100,000,000		0.0%	100.0%	100,000,000
060044	Basic Education School Furniture (Procurement &						
060044	Repairs)	1,265,600,000	1,105,600,000	387,152,768	46.7%	53.3%	718,447,232
060048	World bank Supported Better Education Service Delivery						
000040	for All (BESDA) Project	1,950,000,000	1,950,000,000	945,827,748	64.7%	35.3%	1,004,172,252
060033	Development of Libraries	21,000,000	21,000,000		0.0%	100.0%	21,000,000
060032	Adult Mass Literacy Programme	36,000,000	36,000,000	19,950,000	73.9%	26.1%	16,050,000
060034	Basic and Post Literacy Remedial & Continuing						
0.0000=	Education	26,000,000	26,000,000	16,650,000	85.4%	14.6%	9,350,000
060035	Women Vocational Education Centres	5,000,000	5,000,000	-	0.0%	100.0%	5,000,000
060011	Nomadic Basic Education Projects (Structures and						
	Facilities)	16,000,000	16,000,000	15,583,369	129.9%	-29.9%	416,631
060012	Nomadic Basic Education (Furniture and Instructional Materials)	CF 000 000	CF 000 000	45 270 000	02.00/	7.10/	40.720.000
060027	Jigawa State Polytechnic Projects	65,000,000	65,000,000 868,000,000	45,270,000	92.9% 69.1%	7.1% 30.9%	19,730,000 418,437,534
060027	Binyaminu Usman Polytechnic Programmes	868,000,000 668,000,000	668,000,000	449,562,466 395,000,000	78.8%	21.2%	273,000,000
060030	College Of Education (Projects and Programmes)	580,000,000	806,776,000	496,264,761	78.8% 82.0%	18.0%	310,511,239
	Sule Lamido State University Kafin Hausa (Projects and	555,000,000	333,770,000	.50,204,701	02.076	13.070	520,511,233
060031	Programmes)	2,970,000,000	2,620,000,000	1,110,388,045	56.5%	43.5%	1,509,611,955
060019	Science and Technical Schools Structures and Facilities	140,000,000	125,000,000	75,157,279	80.2%	19.8%	49,842,721
	Procurement Schools Furniture for Science, Technical		.,,,,,				
		45 000 000	45 000 000	_	0.0%	100.0%	45,000,000
060020	and Vocational Schools	45,000,000	45,000,000				
	and Vocational Schools Procurement of Laboratory Equipment and Materials	45,000,000	45,000,000				
060020		5,000,000	5,000,000	-	0.0%	100.0%	5,000,000
060021	Procurement of Laboratory Equipment and Materials			-	0.0%	100.0%	5,000,000
	Procurement of Laboratory Equipment and Materials for Science, Technical & Vocational Schools			- -	0.0%	100.0%	
060021	Procurement of Laboratory Equipment and Materials for Science, Technical & Vocational Schools Establishment / Upgrading of Science, Technical &	5,000,000	5,000,000	- 5,153,000			55,000,000
060021 060022	Procurement of Laboratory Equipment and Materials for Science, Technical & Vocational Schools Establishment / Upgrading of Science, Technical & Vocational Schools	5,000,000 55,000,000	5,000,000	- 5,153,000 7,576,360	0.0%	100.0%	55,000,000 46,847,000
060021 060022 060018	Procurement of Laboratory Equipment and Materials for Science, Technical & Vocational Schools Establishment / Upgrading of Science, Technical & Vocational Schools Dutse Model & Capital Schools Projects	5,000,000 55,000,000 52,000,000	5,000,000 55,000,000 52,000,000		0.0% 13.2%	100.0% 86.8%	55,000,000 46,847,000 131,423,640
060021 060022 060018 060028 060029	Procurement of Laboratory Equipment and Materials for Science, Technical & Vocational Schools Establishment / Upgrading of Science, Technical & Vocational Schools Dutse Model & Capital Schools Projects College Of Islamic Legal Studies Programmes	5,000,000 55,000,000 52,000,000 139,000,000	5,000,000 55,000,000 52,000,000 139,000,000	7,576,360	0.0% 13.2% 7.3%	100.0% 86.8% 92.7%	55,000,000 46,847,000 131,423,640
060021 060022 060018 060028	Procurement of Laboratory Equipment and Materials for Science, Technical & Vocational Schools Establishment / Upgrading of Science, Technical & Vocational Schools Dutse Model & Capital Schools Projects College Of Islamic Legal Studies Programmes Institute For Information Technology Projects Senior Secondary Islamic/Quranic Education School Programme (Structures & Facilities)	5,000,000 55,000,000 52,000,000 139,000,000	5,000,000 55,000,000 52,000,000 139,000,000	7,576,360	0.0% 13.2% 7.3%	100.0% 86.8% 92.7%	55,000,000 46,847,000 131,423,640 153,559,150
060021 060022 060018 060028 060029	Procurement of Laboratory Equipment and Materials for Science, Technical & Vocational Schools Establishment / Upgrading of Science, Technical & Vocational Schools Dutse Model & Capital Schools Projects College Of Islamic Legal Studies Programmes Institute For Information Technology Projects Senior Secondary Islamic/Quranic Education School Programme (Structures & Facilities) Procurement of School Furniture and Instructional Materials for	5,000,000 55,000,000 52,000,000 139,000,000 165,500,000	5,000,000 55,000,000 52,000,000 139,000,000 165,500,000	7,576,360 11,940,850	0.0% 13.2% 7.3% 9.6%	100.0% 86.8% 92.7% 90.4%	55,000,000 46,847,000 131,423,640 153,559,150
060021 060022 060018 060028 060029 060023	Procurement of Laboratory Equipment and Materials for Science, Technical & Vocational Schools Establishment / Upgrading of Science, Technical & Vocational Schools Dutse Model & Capital Schools Projects College Of Islamic Legal Studies Programmes Institute For Information Technology Projects Senior Secondary Islamic/Quranic Education School Programme (Structures & Facilities) Procurement of School Furniture and Instructional Materials for Islamic & Quaranic Education Senior Secondary Schools (IEB)	5,000,000 55,000,000 52,000,000 139,000,000 165,500,000 392,800,000	5,000,000 55,000,000 52,000,000 139,000,000 165,500,000 392,800,000	7,576,360 11,940,850	0.0% 13.2% 7.3% 9.6%	100.0% 86.8% 92.7% 90.4%	55,000,000 46,847,000 131,423,640 153,559,150 391,486,210
060021 060022 060018 060028 060029 060023 060036 060009	Procurement of Laboratory Equipment and Materials for Science, Technical & Vocational Schools Establishment / Upgrading of Science, Technical & Vocational Schools Dutse Model & Capital Schools Projects College Of Islamic Legal Studies Programmes Institute For Information Technology Projects Senior Secondary Islamic/Quranic Education School Programme (Structures & Facilities) Procurement of School Furniture and Instructional Materials for Islamic & Quaranic Education Senior Secondary Schools (IEB) Bamaina Academy Projects	5,000,000 55,000,000 52,000,000 139,000,000 165,500,000 392,800,000 37,000,000 36,000,000	5,000,000 55,000,000 52,000,000 139,000,000 165,500,000 392,800,000	7,576,360 11,940,850	0.0% 13.2% 7.3% 9.6% 0.4%	100.0% 86.8% 92.7% 90.4% 99.6%	55,000,000 46,847,000 131,423,640 153,559,150 391,486,210
060021 060022 060018 060028 060029 060023 060036 060009 060204	Procurement of Laboratory Equipment and Materials for Science, Technical & Vocational Schools Establishment / Upgrading of Science, Technical & Vocational Schools Dutse Model & Capital Schools Projects College Of Islamic Legal Studies Programmes Institute For Information Technology Projects Senior Secondary Islamic/Quranic Education School Programme (Structures & Facilities) Procurement of School Furniture and Instructional Materials for Islamic & Quaranic Education Senior Secondary Schools (IEB) Bamaina Academy Projects Establishment Of Operational Research Unit	5,000,000 55,000,000 52,000,000 139,000,000 165,500,000 392,800,000 37,000,000 36,000,000 5,000,000	5,000,000 55,000,000 52,000,000 139,000,000 165,500,000 392,800,000 10t 36,000,000 5,000,000	7,576,360 11,940,850 1,313,790	0.0% 13.2% 7.3% 9.6% 0.4%	100.0% 86.8% 92.7% 90.4% 99.6% 100.0%	5,000,000 55,000,000 46,847,000 131,423,640 153,559,150 391,486,210 - 36,000,000 5,000,000
060021 060022 060018 060028 060029 060023 060036 060009	Procurement of Laboratory Equipment and Materials for Science, Technical & Vocational Schools Establishment / Upgrading of Science, Technical & Vocational Schools Dutse Model & Capital Schools Projects College Of Islamic Legal Studies Programmes Institute For Information Technology Projects Senior Secondary Islamic/Quranic Education School Programme (Structures & Facilities) Procurement of School Furniture and Instructional Materials for Islamic & Quaranic Education Senior Secondary Schools (IEB) Bamaina Academy Projects	5,000,000 55,000,000 52,000,000 139,000,000 165,500,000 392,800,000 37,000,000 36,000,000	5,000,000 55,000,000 52,000,000 139,000,000 165,500,000 392,800,000	7,576,360 11,940,850	0.0% 13.2% 7.3% 9.6% 0.4%	100.0% 86.8% 92.7% 90.4% 99.6%	55,000,000 46,847,000 131,423,640 153,559,150 391,486,210

			2020 Th	ird Quarter B	udget In	nplement	ation Report
060213	Leprosy Referral and T. B. Hospital Hadejia	68,000,000	68,000,000	18,098,450	35.5%	64.5%	49,901,550
060216	Health Management Information Dbase Development	14,000,000	14,000,000	-	0.0%	100.0%	14,000,000
060218	Improvement Of General Hospitals	1,790,000,000	1,400,000,000	921,050,894	87.7%	12.3%	478,949,106
060219	Ophthalmic Unit In Some General Hospitals	30,000,000	10t	-			
060220	Psychiatric Hospital Kazaure	12,000,000	12,000,000		0.0%	100.0%	12,000,000
060221	Primary Eye Care Onchocerciasis	20,000,000	20,000,000	33,696,000	224.6%	-124.6%	(13,696,000)
060222	Jigawa State Drug Management Agency (J I M S O)	17,000,000	7,000,000		0.0%	100.0%	7,000,000
060223	B/Kudu, Hadejia and Kazaure Specialist Hospitals Projects	1,690,000,000	900,000,000	795,173,040	117.8%	-17.8%	104,826,960
060225	Free Maternal & Child Health Program in Secondary Hospitals	945,000,000	800,000,000	518,000,000	86.3%	13.7%	282,000,000
060227	State Contributory Health Insurance Programme	30,000,000	10t	-			-
060228	College Of Nursing & Midwifery B/Kudu	135,000,000	120,000,000	12,379,202	13.8%	86.2%	107,620,798
060229	School Of Health Technology Jahun	98,000,000	93,000,000	6,880,000	9.9%	90.1%	86,120,000
060230	School Of Nursing Hadejia	75,000,000	75,000,000	18,691,313	33.2%	66.8%	56,308,687
060231	School of Midwifery Babura Projects	400,000,000	200,000,000	153,687,352	102.5%	-2.5%	46,312,648
060234	Infectious Diseases Hospital	30,000,000	1,230,000,000	1,131,000,000	122.6%	-22.6%	99,000,000
060210	SACA HIV / AIDS Control Programme	50,000,000	50,000,000	-	0.0%	100.0%	50,000,000
060201	Upgrading Of Primary Health Centres	880,000,000	200,000,000	107,907,835	71.9%	28.1%	92,092,165
060202	Primary Health Care Programmes / Projects	80,500,000	40,500,000	970,000	3.2%	96.8%	39,530,000
060203	PHCD Health System Programmes	11,500,000	11,500,000	10,544,500	122.3%	-22.3%	955,500
060207	Supplementary Immunization Activities	310,000,000	310,000,000	45,402,400	19.5%	80.5%	264,597,600
060208	Food and Nutrition (Health) Programme Activities	160,000,000	140,000,000	80,384,920	76.6%	23.4%	59,615,080
060233	Free Maternal & Child Health Programin Primary Healthcare Centres	122,000,000	122,000,000	69,169,730	75.6%	24.4%	52,830,270
060235	Family Planning Services	10,000,000	10,000,000	-	0.0%	100.0%	10,000,000
060224	Rasheed Shekoni Specialist Hospital, Dutse	10,000,000	10,000,000	-	0.0%	100.0%	10,000,000
010100	Public Enlightenment and Information Equipment	18,000,000	18,000,000	537,500	4.0%	96.0%	17,462,500
010101	Social Re-Orientation & Mobilization	37,900,000	37,900,000	7,800,000	27.4%	72.6%	30,100,000
010111	Fanisau NYSC Permanent Orientation Camp	37,000,000	15,000,000	2,388,615	21.2%	78.8%	12,611,385
010113	Nutrition Intervention (Information Related Activities)	5,000,000	5,000,000	-	0.0%	100.0%	5,000,000
010105	Archives and Reference Library	4,000,000	4,000,000	-	0.0%	100.0%	4,000,000
010106	Open Air Theatre Dutse	3,000,000	3,000,000	340,000	15.1%	84.9%	2,660,000
010112	Arts, Exhibition and Multimedia Censorship	2,000,000	2,000,000	-	0.0%	100.0%	2,000,000
010103	Jigawa State Broadcasting Corporation (Television)	148,180,000	137,180,000	34,542,056	33.6%	66.4%	102,637,944
010102	Jigawa State Broadcasting Corporation (Radio)	63,000,000	63,000,000	14,637,625	31.0%	69.0%	48,362,375
010104	Government Printing Press	72,000,000	72,000,000	-	0.0%	100.0%	72,000,000
010108	Stadium and Sports Development	78,000,000	78,000,000	10,312,575	17.6%	82.4%	67,687,425
010109	Improvement Of Hadejia Township Stadium	25,000,000	25,000,000	369,500	2.0%	98.0%	24,630,500
060100	Forest Nurseries Development and Production Of Seedlings	40,000,000	40,000,000	23,894,003	79.6%	20.4%	16,105,997
060101	Forest Shelterbelt and Natural Forest Reserve Development	10,000,000	10,000,000	6,856,500	91.4%	8.6%	3,143,500
060102	Forest Extension & Mobilization Program (Tree Planting Campaign)	3,000,000	3,000,000	-	0.0%	100.0%	3,000,000
060103	Development Of Industrial Crops Trees (Gum Arabic, Jetropha, etc)	10,000,000	10,000,000	-	0.0%	100.0%	10,000,000
060104	Environmental Research and Data Base Development	2,000,000	2,000,000	_	0.0%	100.0%	2,000,000
060105	Second Forestry Project Structures & Facilities	3,000,000	3,000,000	_	0.0%	100.0%	3,000,000
060107	Natural Lakes Conservation	5,000,000	5,000,000	4,811,025	128.3%	-28.3%	188,975
060108	Nature Conservation Programme	5,000,000	5,000,000	- 1,011,023	0.0%	100.0%	5,000,000
060111	Pollution Control Program	2,000,000	2,000,000	_	0.0%	100.0%	2,000,000
060112	Dutse Erosion Control	200,000,000	100,000,000	5,000,000	6.7%	93.3%	95,000,000
060116	Flood and Erosion Control Projects / Structure	270,000,000	220,000,000	186,542,319	113.1%	-13.1%	33,457,681
	World Bank Supported Nigeria Erosion & Watershed	2,0,000,000	220,000,000	100,5 .2,315	113.170	13.170	33,137,001
060117	Management Project (NEWMAP)	50,000,000	50,000,000		0.0%	100.0%	50,000,000
060110	Environmental Health & Sanitation Services	20,000,000	20,000,000	3,998,500	26.7%	73.3%	16,001,500
060113	Flood and Erosion Control Projects / Maintenance	5,000,000	5,000,000	3,330,300	0.0%	100.0%	5,000,000
060115	Bio-Mass and other Renewable Energy Development	20,000,000	20,000,000	6,494,000	43.3%	56.7%	13,506,000
	· · · · · · · · · · · · · · · · · · ·				73.3/0	30.770	23,300,000
010004	Ministry For Local Govt Special Expenditure and Projects	36,000,000	10t	6,000,000			