

2023 Q3rd BPR

# JIGAWA STATE GOVERNMENT

# 2023 THIRD QUARTER [Q3] BUDGET IMPLEMENTATION PERFORMANCE REPORT

Compiled by

Ministry of Budget and Economic Planning

Block A, New State Secretariat Complex

October 2023

www.jsbepd.org www.jigawastate.gov.ng

# **Contents**

1	Summary of Performance	3
1.A	Introduction	3
1.B	Revenue Performance	4
1.C	Recurrent Expenditure Performance	4
1.D	Capital Expenditure Performance	4
1.E	Conclusions	5
2	Budget Reports	6
2.A	Summary	6
2.B	Revenue by Administrative Classification	7
2.C	Revenue by Economic Classification	g
2.D	Expenditure by Administrative Classification	12
2.E	Expenditure by Economic Classification	26
2.F	Expenditure by Function	33
l ist of	of Reports	
	1: Budget Summary	6
	2: Total Revenue by Administrative Classification	
	3: Total Revenue by Economic Classification	
	4: Total Expenditure by Administrative Classification	
	5: Personnel Expenditure by Administrative Classification	
Table 6	6: Overhead Expenditure by Administrative Classification	
Table 7	7: Capital Expenditure by Administrative Classification	23
Table 8	8: Other Expenditure by Administrative Classification	25
Table 9	9: Total Expenditure by Economic Classification	26
Table 1	10: Total Expenditure by Function	33
Table 1	11: Personnel Expenditure by Function	35
Table 1	12: Overhead Expenditure by Function	37
Table 1	13: Capital Expenditure by Function	39
Table 1	14: Other Expenditure by Function	41

## 1 Summary of Performance

#### 1.A Introduction

This Budget Performance Report for Jigawa State is prepared quarterly and issued within 4 weeks at the end of each quarter.

This report includes the original approved budget and revised/final budget appropriation for the year2023 against each organizational unit for each of the core economic classification of Revenues (Recurrent Revenues and Capital Receipts and Expenditures (Personnel, Overheads, Capital, and Others); The actual expenditures for the Third quarter Q3, attributed to each organizational unit, as well as the cumulative expenditures for the beginning of the year to date, and balances against each of the revenue and expenditure appropriations.

This Third (Q3) report is assessed against the 2023 Revised budget.

The core economic classifications refer to:

- Personnel Economic Sub-Account Type 21
- Overheads Economic Account Class 2202
- Capital Economic Sub-Account Type 23
- Others Economic Account Classes 2203-2209 as applicable

This Budget Performance Report is produced by the Ministry of Budget and Economic Planning based on budget outturns gathered from various sources especially the Treasury, Directorate Salary & Pensions Administrative, and other MDAs. In addition to this, the report has also been published on the Ministry of Budget and Economic Planning website and State's website including <a href="https://www.jigawastate.gov.ng">www.jigawastate.gov.ng</a>. and <a href="https://www.jigawastate.gov.ng">www.jigawastate.gov.ng</a>. and <a href="https://www.jigawastate.gov.ng">www.jigawastate.gov.ng</a>. and <a href="https://www.jigawastate.gov.ng">www.jigawastate.gov.ng</a>.

The total budget as per the approved revised estimate is **N 242,775,000,000** including the Approved Supplementary Budget of **N13,000,000,000** and **N44,700,000,000** as the 1<sup>st</sup> and 2<sup>nd</sup> Supplementary respectively, in which on the expenditure side, comprises capital development programmes. From the income side, the figure comprises of recurrent incomes and capital receipts.

Also, wrong posting of recurrent expenditure in some economic line of overhead cost in previous quarter (Q2) were identified, reviewed, and corrected. Those areas that were affected are shown in the table below:

Admin Code	Economic Code	2023 Original Budget	2023 Revised Budget	2023 Q2 Actuals	2023 Q2 Actuals (Correct Data)	Admin	Economic
016100100100	22020102	100,000,000.00	100,000,000.00	47,330,200.00	47,330,200.00		Local Travel & Transport - Others
016100100100	22020202	1,000,000.00	1,000,000.00	225,000.00	225,000.00		Telephone Charges
016100100100	22020204	750,000.00	750,000.00	175,500.00	175,500.00	ړي	Satellites Broadcasting Access Charges
016100100100	22020303	600,000.00	600,000.00	58,500.00	58,500.00	1 & Finance Directorate	Newspapers
016100100100	22020401	5,000,000.00	5,000,000.00	920,000.00	920,000.00	)irec	Maintenance of Motor Vehicles / Transport Equipment
016100100100	22020601	7,000,000.00	7,000,000.00	1,985,000.00	1,985,000.00	70,	Security Services
016100100100	22020801	5,000,000.00	5,000,000.00	5,546,880.00	5,546,880.00	ueui	Motor Vehicle Fuel Cost
016100100100	22021001	12,000,000.00	12,000,000.00	13,753,125.00	13,753,125.00	8	Refreshment and Meals
016100100100	22021002	20,000,000.00	20,000,000.00	11,343,000.00	11,343,000.00		Honorarium and Sitting Allowance Payments
016100100100	22021003	1,000,000.00	1,000,000.00	50,000.00	0.00	GA.	Publicity and Advertisements
016100100100	22021004	30,000,000.00	60,000,000.00	72,651,500.00	72,651,500.00	$^{\circ}S_{S}$	Medical Expenses
016100100100	22021057	1,800,000.00	1,800,000.00	1,816,000.00	1,816,000.00	<i>t t t t t t t t t t</i>	Casual Workers
016100100100	22021066	124,750,000.00	184,050,000.00	92,270,000.00	92,270,000.00	ياره (	Operational Expenses of Special Advisers, Assistants & Other Aides
016100100100	22040113	290,000,000.00	510,700,000.00	658,627,970.00		%	Assistance and Donations to Individual

#### **Over Expenditures:**

There was also an overspending of budgetary provision that are reported in some of the Budget Lines of Capital Expenditure Projects, Overhead and Personnel Cost which are due to an urgent expenditure in the affected Budget lines. Adjustments are yet to be implemented in the Third Quarter report pending the Legislative Approval. There are plans in place to formally make adjustment to the affected Budget lines which will be reported in the Fourth Quarter report. Below are the affected lines and MDAs.

#### **Economic line items overspent.**

- 21020156 Professional Teaching Allowance
- 22021004 Medical Expenses
- 22021066 Operational Expenses of Special Advisers, Assistants & Other Aides
- 22040113 Assistance and Donations to Individual
- 22060101 FOREIGN INTEREST / DISCOUNT SHORT TERM BORROWINGS
- 22060201 DOMESTIC INTEREST /DISCOUNT SHORT TERM BORROWINGS
- 22060301 FOREIGN PRINCIPAL SHORT TERM BORROWINGS

#### MDAs that exceeded their budget provision for other recurrent

- 022000200100 Debt Management Unit
- 016100100100 Office of SSG Admin and Finance Directorate
- 053501600100 Jigawa State Environmental Protection Agency (JISEPA)
- 052100900100 Hadejia General Hospital
- 051400100100 Ministry of Women Affairs & Social Development

#### 1.B Revenue Performance

The overall Revenue appraisal indicated a good performance. Total accrued revenue as at Third Quarter (Q3) (including Opening Balance) was about N156.652 billion which is equivalent to about 64.5% of the total appropriated income on (original budget plus supplementary). Though the anticipated drawdown of the N3.4 billion loan in the Budget (World Bank SABER loan of N3.0 billion and N400 million loan from Islamic Development Bank (IDB)) is yet to materialise. The World Bank loan is a performance loan that is ongoing which will not be drawdown until the completion of the process. The opportunity to drawdown the IDB loan closed during the first quarter of the 2023 fiscal year, even though there is additional Loan of N1.0 billion as at Supplementary Budget II which is expected from the Federal Government for Palliative Programme.

#### 1.C Recurrent Expenditure Performance

The details of Expenditure Performance are presented in the relevant tables below in the appendixes. From the appropriated recurrent expenditure of about N100.41 billion which includes the additional N10.77 from the Supplementary Budget II, the sum of almost N63.48 billion is reported as the total recurrent expenditure outturn as at Third Quarter of 2023 from the available data. The percentage performance of the recurrent expenditure outturns is about 63.2% of the total appropriated recurrent expenditure which could be adjudged as a good performance as this amounted to about 93.7% overall performance on pro-rata. The Personnel Costs performed 63.4% and Overhead/Other recurrent expenditure performed 63.0%.

#### 1.D Capital Expenditure Performance

Total actual capital expenditure as at the Third Quarter of 2023 appropriation presented below amounted to about N54.664 billion equivalents at almost 38.4% of the total appropriated revised capital expenditure of N146.4 billion inclusive of additional appropriation of N13.0 billion and N33.926 billion as Supplementary Budget I & II respectively. The State had moderate performance outturn of the Capital Expenditure due to the addition of almost 50.2% of the Original Capital Expenditure

Budget, however, we anticipate having a very excellent performance in the end of the year report. The details are presented in the appendixes.

#### 1.E Conclusions

In conclusion, the overall Third (Q3) Budget Implementation Report indicated a good performance in most of the revenue and expenditure areas. However, as observed, the overspending of some economic line items of some MDAs was due to the inability to execute budget adjustment because of delay of Legislative Approval of the adjustment which will be adequately covered in the fourth quarter. Also, despite the wrong entries of Overhead Expenditure for Administrative and Finance Directorate (SSGs Office) in Q2 which have been identified and corrected accordingly, the overall performance of both Personnel, Overhead/Other Recurrent and Capital expenditure are very good.

# 2 Budget Reports

## 2.A Summary

**Table 1: Budget Summary** 

#### Jigawa State Government 2023 Q3 Budget Performance Report - Summary

Item	2023 Original Budget	2023 Revised Budget	2023 Q3 Performance	2023 Performance Year to Date (Q1-Q3)	% Performance Year to Date against 2023 Revised Budget	Balance (against Revised Budget)
Opening Balance	15,604,000,000.00	15,604,000,000.00	-	26,086,140,855.41	167.2%	10,482,140,855.41
Recurrent Revenue	94,656,619,000.00	124,970,619,000.00	35,365,264,074.92	88,831,466,317.93	71.1%	36,139,152,682.07
11 - GOVERNMENT SHARE OF FAAC	79,215,000,000.00	102,539,000,000.00	32,526,228,464.82	73,179,237,181.64	71.4%	29,359,762,818.36
12 - Independent Revenue	15,441,619,000.00	22,431,619,000.00	2,839,035,610.10	15,652,229,136.29	69.8%	6,779,389,863.71
Recurrent Expenditure	90,302,000,000.00	100,409,000,000.00	26,251,646,168.61	63,483,245,826.60	63.2%	36,925,754,173.40
21 - PERSONNEL COST (INCLUDING 2201 WHERE APPROPRIATE)	57,120,000,000.00	58,713,300,000.00	13,745,249,822.20	37,217,346,130.59	63.4%	21,495,953,869.41
22 - OTHER RECURRENT COSTS (EXCLUDING 2201)	33,182,000,000.00	41,695,700,000.00	12,506,396,346.41	26,265,899,696.01	63.0%	15,429,800,303.99
Breakdown of Other Recurrent Costs						
2202 - OVERHEAD COST	26,642,421,000.00	34,922,421,000.00	8,894,587,645.85	18,748,506,071.66	53.7%	16,173,914,928.34
OTHER RECURRENT (2203-2209)	6,539,579,000.00	6,773,279,000.00	3,611,808,700.56	7,517,393,624.35	111.0%	744,114,624.35
Transfer to Capital Account	19,958,619,000.00	40,165,619,000.00	9,113,617,906.31	51,434,361,346.74	128.1%	11,268,742,346.74
Other Receipts	74,814,381,000.00	102,200,381,000.00	21,356,497,112.30	41,734,872,666.77	40.8%	60,465,508,333.23
13 - AID AND GRANTS	71,414,381,000.00	98,424,381,000.00	21,356,497,112.30	41,734,872,666.77	42.4%	56,689,508,333.23
14 - CAPITAL DEVELOPMENT FUND (CDF) RECEIPTS	3,400,000,000.00	3,776,000,000.00	-	-	0.0%	3,776,000,000.00
Capital Expenditure	94,773,000,000.00	142,366,000,000.00	12,123,446,604.56	54,664,287,451.85	38.4%	87,701,712,548.15
23 - Capital Expenditure	94,773,000,000.00	142,366,000,000.00	12,123,446,604.56	54,664,287,451.85	38.4%	87,701,712,548.15
Total Revenue (including OB)	185,075,000,000.00	242,775,000,000.00	56,721,761,187.22	156,652,479,840.11	64.5%	86,122,520,159.89
Total Expenditure	185,075,000,000.00	242,775,000,000.00	38,375,092,773.17	118,147,533,278.45	48.7%	124,627,466,721.55

# 2.B Revenue by Administrative Classification

## **Table 2: Total Revenue by Administrative Classification**

Jigawa State Government Budget Performance Report 2023 Q3 - Total Revenue by Administrative Classification

Code	Adminstrative Unit	2023 Original Budget	2023 Revised Budget	2023 Q3 Performance	Year to Date (Q1-Q3)	% Performance Year to Date against 2023 Revised Budget	Balance (against Revised Budget)
	<u>Total Revenue</u>	169,471,000,000.00	227,171,000,000.00	56,721,761,187.22	130,566,338,984.70	<u>57.5%</u>	96,604,661,015.30
01000000000	Administrative	1,457,832,000.00	1,655,832,000.00	326,934,306.37	1,395,556,761.61	84.3%	260,275,238.39
01110000000	Government House	6,600,000.00	6,600,000.00	5,128,050.00	7,186,100.00	108.9%	- 586,100.00
011100100100	Government House	100,000.00	100,000.00	-	-	0.0%	100,000.00
011101000100	Due Process & Project Monitoring Bureau	3,500,000.00	3,500,000.00	433,050.00	2,491,100.00	71.2%	1,008,900.00
011103700100	Pilgrim Welfare Agency	3,000,000.00	3,000,000.00	4,695,000.00	4,695,000.00	156.5%	- 1,695,000.00
01610000000	Office of the Secretary to the State Government	389,972,000.00	389,972,000.00	2,000,000.00	536,714,237.63	137.6%	- 146,742,237.63
016100100100	Office of the SSG Admin & Finance Directorate	500,000.00	500,000.00	-	-	0.0%	500,000.00
016100200100	Chieftaincy & Religious Affairs Department	2,500,000.00	2,500,000.00	2,000,000.00	2,000,000.00	80.0%	500,000.00
016100400100	Special Service Directorate	366,972,000.00	366,972,000.00	-	515,490,837.63	140.5%	- 148,518,837.63
016100500100	Council Affairs Department	20,000,000.00	20,000,000.00	-	19,223,400.00	96.1%	776,600.00
01250000000	Office of the Head of State Civil Service	153,150,000.00	153,150,000.00	30,182,190.25	58,206,312.00	38.0%	94,943,688.00
012500100100	Office of the Head of State Civil Service	150,000.00	150,000.00	129,000.00	129,000.00	86.0%	21,000.00
012500100200	Establishment and Service Matters Directorate	300,000.00	300,000.00	-	-	0.0%	300,000.00
012500100300	Manpower Development and Training Directorate	500,000.00	500,000.00	94,500.00	94,500.00	18.9%	405,500.00
012500100500	Manpower Development Institute	152,200,000.00	152,200,000.00	29,958,690.25	57,982,812.00	38.1%	94,217,188.00
01400000000	Office of the Auditor General	302,410,000.00	402,410,000.00	97,374,218.40	258,747,985.84	64.3%	143,662,014.16
014000100100	Office of the State Auditor General	700,000.00	700,000.00	585,000.00	585,000.00	83.6%	115,000.00
014000200100	Office of the Auditor General Local Government Audit	301,710,000.00	401,710,000.00	96,789,218.40	258,162,985.84	64.3%	143,547,014.16
01470000000	Civil Service Commission	3,200,000.00	3,200,000.00	-	-	0.0%	3,200,000.00
014700100100	Civil Service Commission	3,200,000.00	3,200,000.00	-		0.0%	3,200,000.00
01480000000	State Independent Electoral Commission	1,000,000.00	1,000,000.00	1,800,000.00	1,800,000.00	180.0%	- 800,000.00
014800100100	State Independent Electoral Commission	1,000,000.00	1,000,000.00	1,800,000.00	1,800,000.00	180.0%	- 800,000.00
01490000000	Local Government Service Commission	601,500,000.00	699,500,000.00	190,449,847.72	532,902,126.14	76.2%	166,597,873.86
014900100100	Local Government Service Commission	601,500,000.00	699,500,000.00	190,449,847.72	532,902,126.14	76.2%	166,597,873.86
020000000000	Economic Company of Assistance Company of Company of Assistance Company of Assistance Company of Co	144,166,450,000.00	199,980,450,000.00	47,527,487,405.04	117,210,693,844.67	58.6% 4.5%	82,769,756,155.33
021500000000	Ministry of Agriculture & Natural Resources	3,447,291,000.00	3,447,291,000.00	151,688,104.00	154,142,704.00		3,293,148,296.00
021500100100	Ministry of Agriculture & Natural Resources	524,241,000.00	524,241,000.00	200,000.00	297,000.00	0.1%	523,944,000.00
021502100100 021510200100	Jigawa State Agricultural Research Institute	1,050,000.00 2,922,000,000.00	1,050,000.00 2,922,000,000.00	151,488,104.00	152.045.704.00	0.0% 5.3%	1,050,000.00 2,768,154,296.00
022000000000	Jigawa State Agricultural & Rural Development Authority	130,410,999,000.00	185,724,999,000.00	47,042,838,420.74	153,845,704.00 <b>112,671,452,138.29</b>	60.7%	73,053,546,861.71
022000100100	Ministry of Finance Ministry of Finance	126,078,674,000.00	180,702,674,000.00	47,042,838,420.74 46,099,290,193.82	106,949,853,805.03	59.2%	73,752,820,194.97
022000100100							- 699.273.333.26
02380000000	State Internal Revenue Service  Ministry of Budget and Economic Planning	4,332,325,000.00 <b>150,200,000.00</b>	5,022,325,000.00 <b>150,200,000.00</b>	943,548,226.92	5,721,598,333.26	113.9% <b>0.0%</b>	150,200,000.00
023800100100	Ministry of Budget and Economic Planning  Ministry of Budget and Economic Planning	150,200,000.00	150,200,000.00	-	-	0.0%	150,200,000.00
02220000000	Ministry Of Commerce, Industries and Co-operatives	67,400,000.00	67,400,000.00		710,000.00	1.1%	66,690,000.00
02220000000	Ministry of Commerce, Industries and Co-operatives  Ministry of Commerce, Industries and Co-operatives	16,800,000.00	16,800,000.00	-	710,000.00	4.2%	16,090,000.00
022200100100	Mineral Resources Development Agency	50,600,000.00	50,600,000.00		710,000.00	0.0%	50,600,000.00
02270000000	Jigawa State Agency for Youth Empowerment and Employment	100,000,000.00	100,000,000.00	49,803,297.00	49,803,297.00	49.8%	50,196,703.00
022700100100	Jigawa State Youth Empowerment and Employment	100.000.000.00	100,000,000.00	49.803,297.00	49.803,297.00	49.8%	50,196,703.00
02340000000	Ministry of Works & Transport	7,298,860,000.00	7,798,860,000.00	234,479,050.50	2,418,050,369.88	31.0%	5,380,809,630.12
023400100100	Ministry of Works & Transport	7,266,100,000.00	7,766,100,000.00	229,844,200.50	2,356,435,480.00	30.3%	5,409,664,520.00
023400400100	Jigawa Roads Maintenance Agency	4,000,000.00	4,000,000.00	225,611,200.50	43,565,609.88	1089.1%	- 39,565,609.88
023400800100	Rural Electricity Board	27.760.000.00	27,760,000.00	4,230,850.00	17,384,280.00	62.6%	10,375,720.00
023400900100	Fire Service Directorate	1,000,000.00	1,000,000.00	404,000.00	665,000.00	66.5%	335,000.00
02520000000	Ministry Of Water Resources	2,017,600,000.00	2,017,600,000.00	8,690,118.00	1,646,837,745.40	81.6%	370,762,254.60
025200100100	Ministry of Water Resources	1,440,300,000.00	1,440,300,000.00	900,000.00	1,624,288,619.40	112.8%	- 183.988.619.40
025210200100	Jigawa state Water Board	45,700,000.00	45,700,000.00	7,303,618.00	21,316,626.00	46.6%	24,383,374.00
025210200100	Rural Water Supply and Sanitation Agency	521,600,000.00	521,600,000.00	- 1505,510.00	-	0.0%	521,600,000.00
025210300100	Small Town Water Supply Agency	10.000.000.00	10,000,000.00	486,500.00	1,232,500.00	12.3%	8,767,500.00
02600000000	Ministry Of Land , Housing, Urban & Regional Development	674,100,000.00	674,100,000.00	39,988,414.80	269,697,590.10	40.0%	404,402,409.90
026000100100	Ministry of Lands, Housing, Urban & Regional Planning Development	485,000,000.00	485,000,000.00	10,516,047.80	33,725,223.10	7.0%	451,274,776.90
026000200100	Jigawa State Housing Authority	96,000,000.00	96,000,000.00	26,772,367.00	26,772,367.00	27.9%	69,227,633.00
026000300100	Urban Development Board	92,000,000.00	92,000,000.00	2,700,000.00	209,200,000.00	227.4%	- 117,200,000.00
026000300100	Dutse Capital Development Authority (DCDA)	1,100,000.00	1,100,000.00		203,200,000.00	0.0%	1,100,000.00

Jigawa State Government Budget Performance Report 2023 Q3 - Total Revenue by Administrative Classification

Code	Adminstrative Unit	2023 Original Budget	2023 Revised Budget	2023 Q3 Performance	2023 Performance Year to Date (Q1-Q3)	% Performance Year to Date against 2023	Balance (against Revised Budget)
						Revised Budget	
03000000000	Law & Justice	371,200,000.00	371,200,000.00	135,406,837.77	436,597,485.00	117.6%	- 65,397,485.00
03180000000 031800500100	Judiciary High Court of Justice	21,200,000.00 11.000.000.00	<b>21,200,000.00</b> 11.000,000.00	<b>7,361,285.00</b> 3,416,010.00	<b>7,401,285.00</b> 3.416,010.00	<b>34.9%</b> 31.1%	<b>13,798,715.00</b> 7,583,990.00
031800600100	Sharia Court of Appeal	10,000,000.00	10,000,000.00	3,885,275.00	3,885,275.00	38.9%	6,114,725.00
031801100100	Judicial Service Commission	200,000.00	200,000.00	60,000.00	100,000.00	50.0%	100,000.00
03260000000	Ministry of Justice	350,000,000.00	350,000,000.00	128,045,552.77	429,196,200.00	122.6%	- 79,196,200.00
032600100100	Ministry of Justice	350,000,000.00	350,000,000.00	128,045,552.77	429,196,200.00	122.6%	- 79,196,200.00
050000000000	Social	23,475,518,000.00	25,163,518,000.00	8,731,932,638.04	11,523,490,893.42	45.8%	13,640,027,106.58
051400000000	Ministry of Women Affairs	877,336,000.00	877,336,000.00	-	35,487,000.00	4.0%	841,849,000.00
051400100100	Ministry of Women Affairs & Social Development	650,000,000.00	650,000,000.00	-	· · · -	0.0%	650,000,000.00
051400200100	Jigawa State Rehabilitation Board	227,336,000.00	227,336,000.00	-	35,487,000.00	15.6%	191,849,000.00
051700000000	Ministry of Basic Education	6,299,050,000.00	6,299,050,000.00	588,600,693.00	617,474,661.00	9.8%	5,681,575,339.00
051701000100	Agency for Mass Education	450,000.00	450,000.00	500,000.00	500,000.00	111.1%	- 50,000.00
051701100100	Nomadic Education Agency	500,000.00	500,000.00	225,000.00	225,000.00	45.0%	275,000.00
051701200100	Library Board	1,000,000.00	1,000,000.00	5,000.00	168,000.00	16.8%	832,000.00
051700300100	State Universal Basic Education Board	6,297,100,000.00	6,297,100,000.00	587,870,693.00	616,581,661.00	9.8%	5,680,518,339.00
05630000000	Ministry of Higher Education, Science & Technology	6,265,847,000.00	7,477,847,000.00	3,733,805,155.04	4,872,177,442.61	65.2%	2,605,669,557.39
056300100100	Ministry of Higher Education, Science & Technology	41,000,000.00	41,000,000.00	42,750,976.00	56,418,284.00	137.6%	- 15,418,284.00
056301800100	Jigawa State Polytechnic	1,143,500,000.00	1,143,500,000.00	471,166,501.00	471,166,501.00	41.2%	672,333,499.00
056301800200	Bilyaminu Usman Polytechnic Hadejia	640,323,000.00	640,323,000.00	9,046,502.70	114,440,599.00	17.9%	525,882,401.00
056301900100 056302100100	Jigawa State College of Education	122,500,000.00	122,500,000.00 4,500,459,000.00	217,993,049.00	225,343,440.00 3,345,502,991.38	184.0%	- 102,843,440.00
056305500100	Sule Lamido University Science & Technical Education Board	3,288,459,000.00 1,100,000.00	1,100,000.00	2,414,082,926.65 332,264.00	3,345,502,991.38	74.3% 31.9%	1,154,956,008.62 749,236.00
056305600100	Jigawa State Scholarship Board	15,000,000.00	15,000,000.00	7,421,700.00	8,273,700.00	55.2%	6,726,300.00
056302600100	Dutse Model / Capital School	184.800.000.00	184,800,000.00	38.456.812.00	76.263.882.23	41.3%	108.536.117.77
056306000100	Jigawa State College of Education and Legal Studies	649,440,000.00	649,440,000.00	513,372,387.08	516,547,587.00	79.5%	132,892,413.00
056306100100	Institute of Information Technology	159,300,000.00	159,300,000.00	3,612,036,61	41,099,694.00	25.8%	118,200,306.00
056306300100	Islamic Education Bureau	925,000.00	925,000.00	-	-	0.0%	925,000.00
056306500100	Jigawa State College of Remedial and Advaced Studies	19,500,000.00	19,500,000.00	15,570,000.00	16,770,000.00	86.0%	2,730,000.00
052100000000	Ministry of Health	5,337,473,000.00	5,713,473,000.00	3,194,057,360.79	4,680,751,369.07	81.9%	1,032,721,630.93
052100100100	Ministry of Health	1,781,600,000.00	1,781,600,000.00	1,298,024,937.00	1,300,353,437.00	73.0%	481,246,563.00
052100300100	Babura General Hospital	131,900,000.00	131,900,000.00	69,247,794.00	69,247,794.00	52.5%	62,652,206.00
052100400100	Birnin Kudu General Hospital	125,100,000.00	125,100,000.00	40,827,775.00	40,827,775.00	32.6%	84,272,225.00
052100500100	Birniwa General Hospital	133,000,000.00	133,000,000.00	11,265,189.82	48,006,552.00	36.1%	84,993,448.00
052100600100	Dutse General Hospital	200,000,000.00	200,000,000.00	48,273,717.50	72,469,897.00	36.2%	127,530,103.00
052100700100	Gumel General Hospital	141,450,000.00	141,450,000.00	78,129,526.00	148,852,525.00	105.2%	- 7,402,525.00
052100800100	Gwaram Cottage Hospital	59,700,000.00	59,700,000.00	55,288,183.00	69,514,263.00	116.4%	- 9,814,263.00
052100900100	Hadejia General Hospital	225,600,000.00	225,600,000.00	40,246,937.32	141,921,060.00	62.9%	83,678,940.00
052101100100	Jahun General Hosptal	162,000,000.00	162,000,000.00	24,813,683.00	24,813,683.00	15.3%	137,186,317.00
052101200100	Kafin Hausa (Bulangu) Cottage Hospital	26,405,000.00	26,405,000.00	7,871,161.86	14,304,000.00	54.2%	12,101,000.00
052101300100	Kafin Hausa General Hospital	61,800,000.00	61,800,000.00	31,800,638.00	50,738,400.00	82.1%	11,061,600.00
052101400100	Kazaure General Hospital	150,000,000.00	150,000,000.00	48,102,058.35	165,661,249.00	110.4%	- 15,661,249.00
052101500100 052101600100	Kazaure Psychiatric Hospital Ringim General Hospital	5,000,000.00 93,000,000.00	5,000,000.00 93,000,000.00	5,400,000.00 49,532,697.00	7,814,375.31 79,821,200.00	156.3% 85.8%	- 2,814,375.31 13,178,800.00
052101800100	Primary Health Care Development Agency	1,720,000,000.00	2,096,000,000.00	1,145,609,038.32	2,172,402,589.00	103.6%	- 76,402,589.00
052101800100	College of Nursing Science Birnin Kudu	61.820.000.00	61.820.000.00	2,657,542.12	28.897.054.76	46.7%	32,922,945.24
052102000100	College of Nursing Science Hadejia	15,836,000.00	15,836,000.00	5,561,548.00	5,561,548.00	35.1%	10,274,452.00
052102300100	College of Nursing Science Babura	10,300,000.00	10,300,000.00	5,501,510.00	3,301,310.00	0.0%	10,300,000.00
052102400100	College of Health Science and Technology Jahun	55,462,000.00	55,462,000.00	34,824,967.50	42,964,000.00	77.5%	12,498,000.00
052102500100	Rasheed Shekoni Specialist Hospital	160,500,000.00	160,500,000.00	169,572,355.00	169,572,355.00	105.7%	- 9,072,355.00
052102700100	School of Nursing Babura	17,000,000,00	17,000,000.00	27,007,612.00	27,007,612.00	158.9%	- 10.007.612.00
051300000000	Ministry of Information, Youth, Sports & Culture	91,112,000.00	91,112,000.00	17,954,227.24	19,678,800.00	21.6%	71,433,200.00
051300100100	Ministry of Information Youths, Sports and Culture	1,562,000.00	1,562,000.00	107,000.00	107,000.00	6.9%	1,455,000.00
051300200100	History and Culture Bureau	1,050,000.00	1,050,000.00	678,000.00	678,000.00	64.6%	372,000.00
051300300100	Jigawa State Television	25,000,000.00	25,000,000.00	6,785,500.00	6,785,500.00	27.1%	18,214,500.00
051300400100	Jigawa State Broadcasting Corporation (Radio)	40,000,000.00	40,000,000.00	9,847,927.24	11,572,500.00	28.9%	28,427,500.00
051300500100	Jigawa State Printing Press	3,500,000.00	3,500,000.00	484,800.00	484,800.00	13.9%	3,015,200.00
051300700100	Jigawa State Sports Council	20,000,000.00	20,000,000.00	51,000.00	51,000.00	0.3%	19,949,000.00
053500000000	Ministry of Environment	4,303,700,000.00	4,303,700,000.00	1,112,410,660.00	1,113,406,560.00	25.9%	3,190,293,440.00
053500100100	Ministry of Environment	4,302,700,000.00	4,302,700,000.00	1,112,116,810.00	1,113,066,810.00	25.9%	3,189,633,190.00
053501600100	Jigawa State Environmental Protection Agency (JISEPA)	1,000,000.00	1,000,000.00	293,850.00	339,750.00	34.0%	660,250.00
055100000000	Ministry of Local Government	301,000,000.00	401,000,000.00	85,104,541.97	184,515,060.74	46.0%	216,484,939.26
055100100100	Ministry Of Local Government	301,000,000.00	401,000,000.00	85,104,541.97	184,515,060.74	46.0%	216,484,939.26

# 2.C Revenue by Economic Classification

**Table 3: Total Revenue by Economic Classification** 

Jigawa State Government Budget Performance Report 2023 Q3 - Total Revenue by Economic Classification

Code	Economic	2023 Original Budget	2023 Revised Budget	2023 Q3 Performance	2023 Performance Year to Date (Q1-Q3)	% Performance Year to Date against 2023 Revised Budget	Balance (against Revised Budget)
1	Revenue	169,471,000,000.00	227,171,000,000.00	56,721,761,187.22	130,566,338,984.70	57.5%	96,604,661,015.30
11	GOVERNMENT SHARE OF FAAC	79,215,000,000.00	102,539,000,000.00	32,526,228,464.82	73,179,237,181.64	71.4%	29,359,762,818.36
1101	GOVERNMENT SHARE OF FAAC	79,215,000,000.00	102,539,000,000.00	32,526,228,464.82	73,179,237,181.64	71.4%	29,359,762,818.36
110101	STATE GOVERNMENT SHARE OF STATUTORY REVENUES	45,000,000,000.00	48,000,000,000.00	7,711,497,371.70	28,125,424,405.24	58.6%	19,874,575,594.76
11010101	Statutory Allocation	45,000,000,000.00	48,000,000,000.00	7,711,497,371.70	28,125,424,405.24	58.6%	19,874,575,594.76
110102	STATE GOVERNMENT SHARE OF VAT	28,000,000,000.00	34,000,000,000.00	10,442,943,999.76	27,389,850,134.21	80.6%	6,610,149,865.79
11010201	Share of VAT	28,000,000,000.00	34,000,000,000.00	10,442,943,999.76	27,389,850,134.21	80.6%	6,610,149,865.79
110103	STATE GOVERNMENT SHARE OF OTHER FAAC REVENUES	6,215,000,000.00	20,539,000,000.00	14,371,787,093.36	17,663,962,642.19	86.0%	2,875,037,357.81
11010301	Excess Crude Oil Revenue	3,000,000,000.00	3,000,000,000.00	-	-	0.0%	3,000,000,000.00
11010304	Forex Equalisation	160,000,000.00	2,160,000,000.00	-	1,266,455,769.22	58.6%	893,544,230.78
11010305	Exchange Gain	130,000,000.00	8,130,000,000.00	7,225,658,957.58	7,398,402,860.90	91.0%	731,597,139.10
11010306	Share of Solid Minerals	158,000,000.00	282,000,000.00	-	113,457,378.54	40.2%	168,542,621.46
11010310	Refund of Excess Bank Charges from Federation Account	123,000,000.00	123,000,000.00	-	-	0.0%	123,000,000.00
11010311	Excess Non-Oil Distribution	2,000,000,000.00	2,000,000,000.00	-	1,142,473,499.00	57.1%	857,526,501.00
11010312	Ecological Fund	644,000,000.00	1,844,000,000.00	1,407,695,259.90	1,640,299,571.13	89.0%	203,700,428.87
11010313	Electronic Money Transfer	-	3,000,000,000.00	467,487,001.28	467,487,001.28	15.6%	2,532,512,998.72
11010314	Sure-P Refund	-	-	5,270,945,874.60	5,635,386,562.12	-	5,635,386,562.12
12	Independent Revenue	<u>15,441,619,000.00</u>	22,431,619,000.00	2,839,035,610.10	<u>15,652,229,136.29</u>	<u>69.8%</u>	6,779,389,863.71
1201	TAX REVENUE	5,656,170,000.00	6,346,170,000.00	981,990,356.67	5,810,642,217.89	91.6%	535,527,782.11
120101	PERSONAL TAXES	4,056,000,000.00	4,746,000,000.00	930,035,017.73	5,542,854,036.38	116.8% -	796,854,036.38
12010101	Pay-As-You-Earn (Public Sector)	3,500,000,000.00	4,190,000,000.00	727,469,057.44	5,030,255,178.93	120.1% -	840,255,178.93
12010112	Pay-As-You-Earn (Non-Public-Sector)	500,000,000.00	500,000,000.00	157,177,707.29	444,074,477.64	88.8%	55,925,522.36
12010113	Direct Assessment Tax	56,000,000.00	56,000,000.00	45,388,253.00	68,524,379.81	122.4%	12,524,379.81
120103	Other Taxes	1,600,170,000.00	1,600,170,000.00	51,955,338.94	267,788,181.51	16.7%	1,332,381,818.49
12010301	Stamp Duty	1,201,000,000.00	1,201,000,000.00	-	300,000.00	0.0%	1,200,700,000.00
12010303	Development Tax/Levy	4,000,000.00	4,000,000.00	-	232,000.00	5.8%	3,768,000.00
12010307	Withholding Tax On Bank Deposits	100,000,000.00	100,000,000.00	42,337,931.48	135,839,746.71	135.8%	35,839,746.71
12010308	Withholding Tax on Non-limited Liability Company/Contractors	146,760,000.00	146,760,000.00	8,136,251.99	117,799,566.33	80.3%	28,960,433.67
12010309	Withholding Tax on Dividend	2,000,000.00	2,000,000.00	821,400.00	3,379,249.15	169.0%	1,379,249.15
12010310	Withholding Tax on Rent	3,000,000.00	3,000,000.00	570,705.47	9,629,519.32	321.0%	6,629,519.32
12010313	Withholding Tax on Contracts	410,000.00	410,000.00	89,050.00	178,100.00	43.4%	231,900.00
12010318	Property Tax	143,000,000.00	143,000,000.00	-	430,000.00	0.3%	142,570,000.00
1202	NON-TAX REVENUE	9,785,449,000.00	16,085,449,000.00	1,857,045,253.43	9,841,586,918.40	61.2%	6,243,862,081.60
120201	Licenses - General	120,562,000.00	120,562,000.00	3,741,846.25	15,417,146.25	12.8%	105,144,853.75
12020109	Registration of Voluntary Organization	962,000.00	962,000.00	30,000.00	30,000.00	3.1%	932,000.00
12020116	Cattle Dealler Licenses	2,000,000.00	2,000,000.00	-	-	0.0%	2,000,000.00
12020119	Fishing Permits	5,000,000.00	5,000,000.00	15,000.00	30,000.00	0.6%	4,970,000.00
12020122	Produce Buying Licenses	10,000,000.00	10,000,000.00	-	-	0.0%	10,000,000.00
12020132	Motor Vehicle Licenses	15,000,000.00	15,000,000.00	-	3,205,000.00	21.4%	11,795,000.00
12020133	Drivers' Licenses	15,000,000.00	15,000,000.00	2,858,346.25	9,295,146.25	62.0%	5,704,853.75
12020134	Patent Medicine & Drug Stores Licenses	6,500,000.00	6,500,000.00	-	-	0.0%	6,500,000.00
12020135	Private School Licenses	1,800,000.00	1,800,000.00	200,000.00	200,000.00	11.1%	1,600,000.00
12020138	Forestry / Timber Licence	200,000.00	200,000.00	-	400,000.00	200.0% -	200,000.00
12020141	Hide and Skin Buyers License	1,500,000.00	1,500,000.00	-	82,000.00	5.5%	1,418,000.00
12020145	Licence Renewal of Private Hospitals/Clinics	10,500,000.00	10,500,000.00	234,500.00	1,510,000.00	14.4%	8,990,000.00
12020146	Fire Safety Licence	1,000,000.00	1,000,000.00	404,000.00	665,000.00	66.5%	335,000.00
12020147	Licence of Hotels and Restaurants	1,000,000.00	1,000,000.00	-	-	0.0%	1,000,000.00
12020157	Wild Animals Trophy License	100,000.00	100,000.00	-	-	0.0%	100,000.00
12020158	Mining Activities Licence	50,000,000.00	50,000,000.00	-	-	0.0%	50,000,000.00

						% Performance Year to	
Code	Economic	2023 Original Budget	2023 Revised Budget	2023 Q3 Performance	2023 Performance Year to Date (Q1-Q3)	Date against 2023 Revised Budget	Balance (against Revised Budget)
120204	Fees - General	2,432,380,000.00	2,432,380,000.00	778,913,892.19	1,650,993,717.09	67.9%	781,386,282.91
12020402	Mislleneous Road Traffic Registration Fees	200,000.00	200,000.00	-	-	0.0%	200,000.00
12020405	Student Bonding Fees	26,125,000.00	26,125,000.00	10,891,594.00	10,891,594.00	41.7%	15,233,406.00
12020415	Trade Testing Fees	500,000.00	500,000.00	141,000.00	186,000.00	37.2%	314,000.00
12020417	Contractor Registration Fees	3,000,000,00	3,000,000.00	330,000.00	2,295,000.00	76.5%	705,000.00
12020420	Pilgrims Welfare Fees	3,000,000.00	3,000,000.00	4,695,000.00	4,695,000.00	156.5%	- 1,695,000.00
12020426	Court Summons Fees	10,200,000.00	10,200,000.00	4,596,049.00	4,596,049.00	45.1%	5,603,951.00
12020427	Tender Fees	98,800,000.00	98,800,000.00	27,203,505.00	61,894,155.00	62.6%	36,905,845.00
12020437	Deeds Registration Fees	6,000,000.00	6,000,000.00	-	456,500.00	7.6%	5,543,500.00
12020438	Survey / Planning / Building Fees	5,000,000.00	5,000,000.00	312,000.00	571,000.00	11.4%	4,429,000.00
12020441	Laboratory Fees	301,701,000.00	301,701,000.00	140,200,221.42	219,672,270.00	72.8%	82,028,730.00
12020445	Change Of Ownership Fees	2,500,000.00	2,500,000.00	1,966,507.00	1,966,507.00	78.7%	533,493.00
12020447	Land Use Fees	20,000,000.00	20,000,000.00	1,500,000.00	3,019,500.00	15.1%	16,980,500.00
12020448	Gate Fees	38,390,000.00	38,390,000.00	4,940,660.00	4,940,660.00	12.9%	33,449,340.00
12020449	Business/Trade Operating Fees	19,920,000.00	19,920,000.00	1,503,231.26	8,381,146.00	42.1%	11,538,854.00
12020450	Inspection Fees	1,000,000.00	1,000,000.00	293,850.00	339,750.00	34.0%	660,250.00
12020452	School/ Tuition/ Examination Fees	244,050,000.00	244,050,000.00	66,541,489.08	79,613,889.00	32.6%	164,436,111.00
12020453	Applications Fees	28,950,000.00	28,950,000.00	967,264.00	2,448,248.00	8.5%	26,501,752.00
12020455	School/ Tuition/ Registration / Exam / Certificate Fees - Postgraduate	433,140,000.00	433,140,000.00	47,458,102.12	119,692,277.23	27.6%	313,447,722.77
12020456	School/ Tuition/ Registation / Examination	376,421,000.00	376,421,000.00	250,363,105.31	303,940,113.76	80.7%	72,480,886.24
12020458	Unity/Staff/Other School Fees/Levies	1,000,000.00	1,000,000.00	5,323,000.00	5,323,000.00	532.3%	- 4,323,000,00
12020462	Publication Fees	1,000,000.00	1,000,000.00	3,323,000.00	5,825,584.10	582.6%	- 4,825,584.10
12020463	Hospital Service Registration Fees	320,000.00	320,000.00	102,300.00	102,300.00	32.0%	217,700.00
12020464	Hospital Service Charges	108,722,000.00	108,722,000.00	58,092,003.43	123,782,781.00	113.9%	- 15,060,781.00
12020467	Training Fees	15,000,000.00	15,000,000.00	36,092,003.43	123,/62,/61.00	0.0%	15,000,000.00
12020407	Hide and Skin inspection charges	691,000.00	691,000.00	7,000.00	7,000.00	1.0%	684,000.00
12020470		10,300,000.00	10,300,000.00	1,570,000.00	1,800,000.00	17.5%	8,500,000.00
12020471	Private School Registration  Certificate of Road Worthness	3,500,000.00	3,500,000.00	500,000.00	750,000.00	21.4%	2,750,000.00
12020472	Non refundable land application fees	7,000,000.00	7,000,000.00	2,388,170.00	2,680,970.00	38.3%	4,319,030.00
12020475		2,300,000.00	2,300,000.00	1,100,000.00	1,250,000.00	54.3%	1,050,000.00
12020473	Heavy Duty Permit	700,000.00	700,000.00	585,000.00	585,000.00	83.6%	' '
12020477	Registration of Audit and Accounting Firm	2,000,000.00	2,000,000.00	585,000.00	585,000.00		115,000.00 2,000,000.00
	Motor Vehicles, Taxi and Motor Cycle Registration Fees	1,			10 627 252 00	0.0%	7 7
12020483	Certificate of Occupancy	180,000,000.00	180,000,000.00	6,882,569.80	10,627,352.00	5.9%	169,372,648.00
12020484	Registration of Private Medical Institutions	3,600,000.00	3,600,000.00	30,000.00	665,000.00	18.5%	2,935,000.00
12020485	Consultancy Services Fees	15,050,000.00	15,050,000.00	1,394,600.00	2,844,752.00	18.9%	12,205,248.00
12020487	Layout Designment Fees	10,000,000.00	10,000,000.00	700,000.00	700,000.00	7.0%	9,300,000.00
12020491	Water Legalization Fees	7,000,000.00	7,000,000.00	486,500.00	1,232,500.00	17.6%	5,767,500.00
12020492	Water Charges	30,100,000.00	30,100,000.00	7,303,618.00	21,316,626.00	70.8%	8,783,374.00
12020493	Auto Mechanic Registration Fees	200,000.00	200,000.00	-	-	0.0%	200,000.00
12020494	Annual Communication Equipment Installation/ Optic Fibre Laying Fees	63,000,000.00	63,000,000.00	500,000.00	207,000,000.00	328.6%	- 144,000,000.00
12020495	Passenger Manifest and Way Bill	2,000,000.00	2,000,000.00	-	5,704,993.00	285.2%	- 3,704,993.00
12020497	Vetting of Contract Agreement	350,000,000.00	350,000,000.00	128,045,552.77	429,196,200.00	122.6%	- 79,196,200.00
120205	Fines - General	9,950,000.00	9,950,000.00	2,505,236.00	3,536,336.01	35.5%	6,413,663.99
12020501	Fines	550,000.00	550,000.00	-	1,031,100.01	187.5%	- 481,100.01
12020502	Court Fines	9,400,000.00	9,400,000.00	2,505,236.00	2,505,236.00	26.7%	6,894,764.00
120206	Sales - General	1,374,195,000.00	1,374,195,000.00	317,471,546.24	606,015,990.81	44.1%	768,179,009.19
12020601	Sales Of Journal & Publications	340,000.00	340,000.00	14,000.00	417,500.00	122.8%	- 77,500.00
12020602	Sales of Books	300,000.00	300,000.00	-	-	0.0%	300,000.00
12020603	Sales of Cards	46,183,000.00	46,183,000.00	19,830,943.00	27,059,353.00	58.6%	19,123,647.00
12020604	Sales of Stores / Scraps / Unserviceable Items	1,000,000.00	1,000,000.00		-	0.0%	1,000,000.00
12020608	Sales Of Improved Agric Inputs (Seeds, Pesticides, etc)	800,000.00	800,000.00	-	-	0.0%	800,000.00
12020612	Proceeds from Sales of Drugs And Medications	738,841,000.00	738,841,000.00	252,869,425.50	501,223,612.31	67.8%	237,617,387.69
12020614	Sales of Government Buildings	190,000,000.00	190,000,000.00	-	-	0.0%	190,000,000.00
12020616	Sales of Application Forms	130,281,000.00	130,281,000.00	27,853,750.50	58,236,033.50	44.7%	72,044,966.50
12020623	Advertisement	65,250,000.00	65,250,000.00	16,703,427.24	18,428,000.00	28.2%	46,822,000.00
12020624	Livestock Sales	1,000,000.00	1,000,000.00	-	451,492.00	45.1%	548,508.00
12020628	Sales of Condenmed stores and Vehicles	200,000,000.00	200,000,000.00	-	-	0.0%	200,000,000.00
12020630	Sales of Women Centre Product and Hire of Equipments	200,000.00	200,000.00	200,000.00	200,000.00	100.0%	-

						O/ Bartanna Varanta	
Code	Economic	2023 Original Budget	2023 Revised Budget	2023 Q3 Performance	2023 Performance Year to Date (Q1-Q3)	% Performance Year to Date against 2023 Revised Budget	Balance (against Revised Budget)
120207	Earnings - General	798,343,000.00	798,343,000.00	258,141,798.75	319,969,632.00	40.1%	478,373,368.00
12020701	Earnings From Consultancy Services	4,500,000.00	4,500,000.00	3,350,000.00	3,350,000.00	74.4%	1,150,000.00
12020703	Earnings From Hire Of Plants & Equipment	2,500,000.00	2,500,000.00	-	708,000.00	28.3%	1,792,000.00
12020707	Earnings from Medical Services	199,188,000.00	199,188,000.00	88,062,250.00	96,324,570.00	48.4%	102,863,430.00
12020710	Earnings from Guest Houses	46,080,000.00	46,080,000.00	810,000.00	19,800,650.00	43.0%	26,279,350.00
12020713	Earnings From Library Services	1,000,000.00	1,000,000.00	5,000.00	168,000.00	16.8%	832,000.00
12020714	Earnings From ICT Services	6,500,000.00	6,500,000.00	835,000.25	1,975,054.00	30.4%	4,524,946.00
12020714	Earnings from Hire of Information Equipment	500,000.00	500,000.00	7,000.00	7,000.00	1.4%	493,000.00
12020717	Earning from Shows and Exhibitions	150,000.00	150,000.00	100,000.00	100,000.00	66.7%	50,000.00
12020717	Irrigation Water Charges	5,000,000.00	5,000,000.00	178,000.00	178,000.00	3.6%	4,822,000.00
12020718	Farm Plots and Land Charges	400,000.00	400,000.00	178,000.00	550,000.00	137.5%	
				100,000,00			- 150,000.00
12020720	Hire of Sump Lorry	300,000.00	300,000.00	100,000.00	100,000.00	33.3%	200,000.00
12020722	Drug Revolving Fund	286,700,000.00	286,700,000.00	115,692,962.50	129,878,632.00	45.3%	156,821,368.00
12020723	Car Hire / SUV Services	6,000,000.00	6,000,000.00	812,985.50	3,928,958.00	65.5%	2,071,042.00
12020724	Catering Services	73,000,000.00	73,000,000.00	33,874,718.00	34,374,718.00	47.1%	38,625,282.00
12020727	Export Free Zone Proceeds	5,000,000.00	5,000,000.00	-	-	0.0%	5,000,000.00
12020728	Proceeds from Number Plates	51,425,000.00	51,425,000.00	1,600,400.00	5,129,250.00	10.0%	46,295,750.00
12020729	Earning from Parks and Gardens	2,600,000.00	2,600,000.00	-	-	0.0%	2,600,000.00
12020731	Printing Revenue	3,500,000.00	3,500,000.00	484,800.00	484,800.00	13.9%	3,015,200.00
12020732	Airport / Hajj Operation Proceeds	75,000,000.00	75,000,000.00	11,430,100.50	13,000,000.00	17.3%	62,000,000.00
12020733	Earnings from Hall Hire	29,000,000.00	29,000,000.00	798,582.00	9,912,000.00	34.2%	19,088,000.00
120208	Rent on Government Buildings - General	121,200,000.00	121,200,000.00	140,000.00	140,000.00	0.1%	121,060,000.00
12020801	Rent on Government Quarters	105,000,000.00	105,000,000.00	140,000.00	140,000.00	0.1%	104,860,000.00
12020803	Rent on Government Buildings	16,200,000.00	16,200,000.00	-	-	0.0%	16,200,000.00
120209	Rent on Land & Others - General	124,000,000.00	124,000,000.00	933,308.00	11,382,317.00	9.2%	112,617,683.00
12020901	Rent on Government Land	10,000,000.00	10,000,000.00	-	-	0.0%	10,000,000.00
12020908	Ground Rent and Penalities	114,000,000.00	114,000,000.00	933,308.00	11.382.317.00	10.0%	102,617,683.00
120210	REPAYMENTS - GENERAL	4,103,973,000.00	4,103,973,000.00	495,047,626.00	6,167,256,436.77	150.3%	- 2,063,283,436.77
12021004	Motor Vehicle Refurbishing Loan	85,000,000.00	85,000,000.00	14,800,000.00	35,200,000.00	41.4%	49,800,000.00
12021006	Refunds - PAYE for FG Staffs in the State	13,000,000.00	13,000,000.00	4,512,400.00	5,314,835,679.27	40883.4%	- 5,301,835,679.27
12021008	Repayment of Agricultural Loans (Cluster, Ox/Bull Loan, etc)	200,000,000.00	200,000,000.00	49,803,297.00	49,803,297.00	24.9%	150,196,703.00
12021010	Repayment of Bicycle Loan	3,000,000,000.00	15,973,000.00	-	1,800,000,00	11.3%	14,173,000.00
12021012	Refund of Overpayment	5,000,000,000.00	13,373,000.00	-	285,531.50	11.570	- 285,531.50
12021015	Repayment of Owner Occupier	70,000,000.00	70,000,000.00	19,330,200.00	19,330,200.00	27.6%	50,669,800.00
12021017	Repayment of Motor Vehicle Loan	15,973,000.00	3,000,000,000.00	406,601,729.00	746,001,729.00	24.9%	2,253,998,271.00
12021017	Repayment of Professional Advances	720,000,000.00	720,000,000.00	400,001,729.00	740,001,723.00	0.0%	720,000,000.00
12021016 120212	Interest Earned	700,000,000.00	1,000,000,000.00	-	66,575,342.47	6.7%	933,424,657.53
		,,	1 1	-			
12021212	Interest on Treasury Bills and Fixed Deposit	700,000,000.00	1,000,000,000.00		66,575,342.47	6.7%	933,424,657.53
120213	Reimbursement - General	846,000.00	6,000,846,000.00	150,000.00	1,000,300,000.00	16.7%	5,000,546,000.00
12021302	Audit Fees	510,000.00	510,000.00	150,000.00	300,000.00	58.8%	210,000.00
12021307	Assistance for Up-keeps of Rehabilitation Centres	336,000.00	336,000.00	-	-	0.0%	336,000.00
12021316	PHCN Refund	-	6,000,000,000.00	-	1,000,000,000.00	16.7%	5,000,000,000.00
13	A ID A ND GRA NTS	<u>71,414,381,000.00</u>	98,424,381,000.00	21,356,497,112.30	41,734,872,666.77	<u>42.4%</u>	<u>56,689,508,333.23</u>
1301	AID	12,000,000.00	12,000,000.00	3,397,601.00	5,755,201.00	48.0%	6,244,799.00
130101	DOMESTIC AID	12,000,000.00	12,000,000.00	3,397,601.00	5,755,201.00	48.0%	6,244,799.00
13010102	CAPITAL DOMESTIC AID	12,000,000.00	12,000,000.00	3,397,601.00	5,755,201.00	48.0%	6,244,799.00
1302	GRANTS	71,402,381,000.00	98,412,381,000.00	21,353,099,511.30	41,729,117,465.77	42.4%	56,683,263,534.23
130201	DOMESTIC GRANTS	64,396,781,000.00	90,906,781,000.00	20,670,849,146.30	41,046,867,100.77	45.2%	49,859,913,899.23
13020102	CAPITAL GRANTS FROM FGN	25,921,940,000.00	51,583,940,000.00	16,237,259,786.83	19,970,925,637.00	38.7%	31,613,014,363.00
13020103	CURRENT GRANTS FROM LGAS	32,664,441,000.00	33,240,441,000.00	560,245,014.28	16,229,163,860.96	48.8%	17,011,277,139.04
13020104	CAPITAL GRANTS FROM LGAS	5,810,400,000.00	6,082,400,000.00	3,873,344,345.19	4,846,777,602.81	79.7%	1,235,622,397.19
130202	FOREIGN GRANTS	7,005,600,000.00	7,505,600,000.00	682,250,365.00	682,250,365.00	9.1%	6,823,349,635.00
13020202	CAPITAL FOREIGN GRANTS	7,005,600,000.00	7,505,600,000.00	682,250,365.00	682,250,365.00	9.1%	6,823,349,635.00
14	CAPITAL DEVELOPMENT FUND (CDF) RECEIPTS	3,400,000,000.00	3,776,000,000.00	-	-	0.0%	3,776,000,000.00
1403	LOANS/ BORROWINGS RECEIPT	3,400,000,000,00	3,776,000,000,00	-	-	0.0%	3,776,000,000,00
		2, 200,000,000.00	-/ -//				-, -,,
140302	INTERNATIONAL LOANS/ BORROWINGS RECEIPT	3,400,000,000.00	3,776,000,000.00	_	-	0.0%	3,776,000,000.00

# 2.D Expenditure by Administrative Classification

## **Table 4: Total Expenditure by Administrative Classification**

Jigawa State Government Budget Performance Report 2023 Q3 - Total Expenditure by Administrative Classification

Code	Adminstrative Unit	2023 Original Budget	2023 Revised Budget	2023 Q3 Performance	2023 Performance Year to Date (Q1-Q3)	% Performance Year to Date against 2023 Revised Budget	Balance (against Revised Budget)
	<u>Total Expenditure</u>	<u> 185,075,000,000.00</u>	242,775,000,000.00	38,375,092,773.17	118,147,533,278.45		124,627,466,721.55
010000000000	Administrative	18,762,065,000.00	24,797,365,000.00	5,926,027,882.70	12,487,558,236.97	50.4%	12,309,806,763.03
011100000000	Government House	4,171,300,000.00	8,341,300,000.00	3,049,733,757.02	3,554,323,860.50	42.6%	4,786,976,139.50
011100100100	Government House	2,610,500,000.00	2,610,500,000.00	937,576,337.13	1,003,230,887.96	38.4%	1,607,269,112.04
011100100200	Deputy Governor's Office	388,600,000.00	558,600,000.00	131,262,648.99	427,719,423.65	76.6%	130,880,576.35
011111300100	Directorate of Protocol	186,700,000.00	186,700,000.00	152,765,488.55	153,992,818.40	82.5%	32,707,181.60
011101000100	Due Process & Project Monitoring Bureau	116,400,000.00	116,400,000.00	21,350,047.08	76,523,335.14	65.7%	39,876,664.86
011103700100	Pilgrim Welfare Agency	538,300,000.00	538,300,000.00	30,391,337.00	96,830,031.30	18.0%	441,469,968.70
011100800100	State Emergency Management Agency	330,800,000.00	4,330,800,000.00	1,776,387,898.27	1,796,027,364.05	41.5%	2,534,772,635.95
01610000000	Office of the Secretary to the State Government	5,706,465,000.00	6,787,465,000.00	1,236,926,395.16	4,606,307,428.87	67.9%	2,181,157,571.13
016100100100	Office of the SSG Admin & Finance Directorate	1,440,560,000.00	2,201,560,000.00	58,657,940.40	1,958,611,226.54	89.0%	242,948,773.46
016102100200	Liaison Office Kaduna	9,615,000.00	9,615,000.00	1,298,987.40	3,941,962.20	41.0%	5,673,037.80
016102100300	Liaison Office Lagos	15,550,000.00	15,550,000.00	4,149,074.79	9,580,670.45	61.6%	5,969,329.55
016102100400	Liaison Office Kano	1,440,000.00	1,440,000.00	300,000.00	903,000.00	62.7%	537,000.00
016102100500	Liaison Office Abuja	69,900,000.00	69,900,000.00	1,632,013.97	21,195,900.23	30.3%	48,704,099.77
016100200100	Chieftaincy & Religious Affairs Department	2,970,500,000.00	3,140,500,000.00	992,890,248.03	1,650,884,650.23	52.6%	1,489,615,349.77
016100300100	Research, Evaluation and Political Affairs Directorate	149,700,000.00	149,700,000.00	4,410,014.21	122,234,409.16	81.7%	27,465,590.84
016100400100	Special Service Directorate	1,038,000,000.00	1,188,000,000.00	168,235,703.37	833,603,197.07	70.2%	354,396,802.93
016100500100	Council Affairs Department	11,200,000.00	11,200,000.00	5,352,413.00	5,352,413.00	47.8%	5,847,587.00
016200000000	Ministry of Special Duties	-	53,300,000.00	-	•	0.0%	53,300,000.00
016200100100	Ministry of Special Duties	-	53,300,000.00	-	-	0.0%	53,300,000.00
011200000000	State House of Assembly	4,656,900,000.00	4,856,900,000.00	547,633,906.73	2,011,629,262.76	41.4%	2,845,270,737.24
011200300100	State House of Assembly	4,519,200,000.00	4,719,200,000.00	522,219,998.23	1,982,054,683.54	42.0%	2,737,145,316.46
011200400100	Assembly Service Commission	137,700,000.00	137,700,000.00	25,413,908.51	29,574,579.23	21.5%	108,125,420.77
012500000000	Office of the Head of State Civil Service	3,165,700,000.00	3,365,700,000.00	881,702,019.62	1,549,443,178.43	46.0%	1,816,256,821.57
012500100100	Office of the Head of State Civil Service	824,300,000.00	924,300,000.00	316,325,902.52	397,286,386.28	43.0%	527,013,613.72
012500100200	Establishment and Service Matters Directorate	540,900,000.00	540,900,000.00	125,233,612.12	377,252,643.19	69.7%	163,647,356.81
012500100300	Manpower Development and Training Directorate	70,000,000.00	70,000,000.00	48,043,500.00	48,043,500.00	68.6%	21,956,500.00
012500100400	Directorate of Salary and Pension Administration	547,000,000.00	647,000,000.00	108,436,029.25	224,039,081.15	34.6%	422,960,918.85
012500100500	Manpower Development Institute	146,400,000.00	146,400,000.00	51,700,468.00	74,583,594.00	50.9%	71,816,406.00
012500100600	Guidance and Counselling Department	27,100,000.00	27,100,000.00	3,220,487.40	18,761,559.00	69.2%	8,338,441.00
012500200100	State Pension	1,010,000,000.00	1,010,000,000.00	228,742,020.33	409,476,414.81	40.5%	600,523,585.19
014000000000	Office of the Auditor General	409,600,000.00	628,600,000.00	119,865,271.84	329,811,744.46	52.5%	298,788,255.54
014000100100	Office of the State Auditor General	110,100,000.00	174,100,000.00	33,543,467.25	63,653,190.85	36.6%	110,446,809.15
014000200100	Office of the Auditor General Local Government Audit	279,500,000.00	379,500,000.00	86,321,804.59	266,158,553.61	70.1%	113,341,446.39
014000300100	Audit Service Commission	20,000,000.00	75,000,000.00	-	-	0.0%	75,000,000.00
01470000000	Civil Service Commission	44,000,000.00	59,000,000.00	26,112,248.13	29,778,399.33	50.5%	29,221,600.68
014700100100	Civil Service Commission	44,000,000.00	59,000,000.00	26,112,248.13	29,778,399.33	50.5%	29,221,600.68
014800000000	State Independent Electoral Commission	51,500,000.00	51,500,000.00	22,076,584.00	22,076,584.00	42.9%	29,423,416.00
014800100100	State Independent Electoral Commission	51,500,000.00	51,500,000.00	22,076,584.00	22,076,584.00	42.9%	29,423,416.00
01490000000	Local Government Service Commission	556,600,000.00	653,600,000.00	41,977,700.20	384,187,778.62	58.8%	269,412,221.38
014900100100	Local Government Service Commission	556,600,000.00	653,600,000.00	41,977,700.20	384,187,778.62	58.8%	269,412,221.38

Jigawa State Government Budget Performance Report 2023 Q3 - Total Expenditure by Administrative Classification

Code	Adminstrative Unit	2023 Original Budget	2023 Revised Budget	2023 Q3 Performance	2023 Performance Year to Date (Q1-Q3)	% Performance Year to Date against 2023 Revised Budget	Balance (against Revised Budget)
020000000000	Economic	60,329,512,000.00	97,132,512,000.00	14,273,088,511.77	50,542,974,371.45	52.0%	46,589,537,628.55
021500000000	Ministry of Agriculture & Natural Resources	7,479,366,000.00	7,750,366,000.00	256,314,014.59	684,220,112.84	8.8%	7,066,145,887.17
021500100100	Ministry of Agriculture & Natural Resources	1,606,600,000.00	1,856,600,000.00	120,507,350.50	278,157,653.45	15.0%	1,578,442,346.55
021502100100	Jigawa State Agricultural Research Institute	219,000,000.00	219,000,000.00	30,162,588.00	91,544,673.84	41.8%	127,455,326.16
021510200100	Jigawa State Agricultural & Rural Development Authority	5,290,666,000.00	5,311,666,000.00	89,812,938.09	278,098,196.32	5.2%	5,033,567,803.69
021511500100	Farmers And Herdsman Board	363,100,000.00	363,100,000.00	15,831,138.00	36,419,589.23	10.0%	326,680,410.77
022000000000	Ministry of Finance	9,468,328,000.00	14,768,328,000.00	6,145,420,334.24	10,211,587,047.05	69.1%	4,556,740,952.95
022000100100	Ministry of Finance	2,403,100,000.00	6,703,100,000.00	2,248,169,993.14	3,167,320,582.04	47.3%	3,535,779,417.96
022000700100	Office of the Accountant General	1,687,900,000.00	2,687,900,000.00	378,505,323.32	885,706,710.35	33.0%	1,802,193,289.65
022000700200	Treasury Department (Stabilization Fund Provision)	200,000,000.00	200,000,000.00	46,250,000.01	138,750,000.03	69.4%	61,249,999.97
022000200100	Debt Management Unit	5,000,000,000.00	5,000,000,000.00	3,458,445,032.55	5,974,049,587.61	119.5%	974,049,587.61
022000800100	State Internal Revenue Service	177,328,000.00	177,328,000.00	14,049,985.22	45,760,167.02	25.8%	131,567,832.98
023800000000	Ministry of Budget and Economic Planning	1,775,100,000.00	5,366,100,000.00	31,080,317.58	68,667,523.12	1.3%	5,297,432,476.89
023800100100	Ministry of Budget and Economic Planning	1,667,500,000.00	5,248,500,000.00	6,913,754.70	31,859,014.10	0.6%	5,216,640,985.90
023800100200	Economic Planning Board	18,000,000.00	28,000,000.00	-	3,755,550.00	13.4%	24,244,450.00
023800200100	Jigawa State Bureau of Statistics	89,600,000.00	89,600,000.00	24,166,562.88	33,052,959.02	36.9%	56,547,040.99
022200000000	Ministry Of Commerce, Industries and Co-operatives	2,843,218,000.00	2,933,218,000.00	525,173,973.28	600,269,612.11	20.5%	2,332,948,387.89
022200100100	Ministry of Commerce, Industries and Co-operatives	2,669,990,000.00	2,759,990,000.00	512,812,956.53	572,944,604.16	20.8%	2,187,045,395.84
022200200100	Mineral Resources Development Agency	59,855,000.00	59,855,000.00	3,712,841.75	18,676,832.95	31.2%	41,178,167.05
022200300100	State Investment Promotion Agency	113,373,000.00	113,373,000.00	8,648,175.00	8,648,175.00	7.6%	104,724,825.00
022700000000	Jigawa State Agency for Youth Empowerment and Employment	1,173,700,000.00	1,460,700,000.00	240,728,661.25	397,876,371.90	27.2%	1,062,823,628.10
022700100100	Jigawa State Youth Empowerment and Employment	1,173,700,000.00	1,460,700,000.00	240,728,661.25	397,876,371.90	27.2%	1,062,823,628.10
023400000000	Ministry of Works & Transport	26,214,470,000.00	52,001,470,000.00	5,547,004,559.20	32,419,051,896.05	62.3%	19,582,418,103.95
023400100100	Ministry of Works & Transport	18,104,650,000.00	41,723,650,000.00	5,286,836,411.96	26,335,782,856.44	63.1%	15,387,867,143.56
023400400100	Jigawa Roads Maintenance Agency	5,630,110,000.00	7,638,110,000.00	4,003,607.38	5,086,378,708.97	66.6%	2,551,731,291.04
023400800100	Rural Electricity Board	2,064,510,000.00	2,224,510,000,00	231,683,784,62	932,335,888,90	41.9%	1,292,174,111.11
023400900100	Fire Service Directorate	415,200,000.00	415,200,000.00	24,480,755.25	64,554,441.75	15.5%	350,645,558.25
02520000000	Ministry Of Water Resources	9,629,743,000,00	11,106,743,000,00	1,420,143,758,50	5,595,079,629,63	50.4%	5,511,663,370,37
025200100100	Ministry of Water Resources	3,422,660,000.00	3,459,660,000.00	1,076,310,930.67	2,901,369,999.42	83.9%	558,290,000,59
025210200100	Jigawa state Water Board	1,162,372,000.00	1,682,372,000.00	64,015,780.85	399,903,278.19	23.8%	1,282,468,721.81
025210300100	Rural Water Supply and Sanitation Agency	2,584,510,000.00	2,584,510,000.00	74,484,425.06	199,099,459.63	7.7%	2,385,410,540.38
025210400100	Small Town Water Supply Agency	2,460,201,000.00	3,380,201,000.00	205,332,621.93	2,094,706,892.40	62.0%	1,285,494,107.60
026000000000	Ministry Of Land , Housing, Urban & Regional Development	1,745,587,000.00	1,745,587,000.00	107,222,893.14	566,222,178,76	32.4%	1,179,364,821.24
026000100100	Ministry of Lands, Housing, Urban & Regional Planning Development	531,299,000.00	531,299,000.00	20,934,601.71	103,873,530.70	19.6%	427,425,469.30
026000200100	Jigawa State Housing Authority	484,482,000.00	484,482,000.00	20,028,597.88	296,271,826.93	61.2%	188,210,173.08
026000300100	Urban Development Board	176,806,000.00	176,806,000.00	30,770,618.50	66,416,498.47	37.6%	110,389,501.53
026000400100	Dutse Capital Development Authority (DCDA)	553,000,000.00	553,000,000.00	35,489,075.06	99,660,322.67	18.0%	453,339,677.34
030000000000	Law & Justice	4,048,231,000.00	4,698,831,000.00	860,418,516.64	1,746,282,740.83	37.2%	2,952,548,259.17
031800000000	Judiciary	3,698,966,000.00	4,245,566,000.00	801,797,982.22	1,574,780,336.76	37.1%	2,670,785,663.24
031800500100	High Court of Justice	1,274,016,000.00	1,611,916,000.00	449,142,336.03	674,388,008.78	41.8%	937,527,991.22
031800600100	Sharia Court of Appeal	2,217,300,000.00	2,297,300,000.00	334,464,329.82	801,823,238.93	34.9%	1,495,476,761.08
031801100100	Judicial Service Commission	207,650,000.00	336,350,000.00	18,191,316.38	98,569,089.06	29.3%	237,780,910.95
03260000000	Ministry of Justice	349,265,000.00	453,265,000.00	58,620,534.42	171,502,404.07	37.8%	281,762,595.93
032600100100	Ministry of Justice  Ministry of Justice	261,000,000.00	311,000,000.00	44,486,951.83	147,015,035.08	47.3%	163,984,964.92
032600100100	Justice Sector and Law Reform Commission	48,265,000.00	48,265,000.00			47.3% 50.7%	23,777,631.01
032600200100				14,133,582.59	24,487,368.99	0.0%	
025000200100	Jigawa State Anti-Corruption Commission	40,000,000.00	94,000,000.00	-	-	0.0%	94,000,000.00

Jigawa State Government Budget Performance Report 2023 Q3 - Total Expenditure by Administrative Classification

Code	Adminstrative Unit	2023 Original Budget	2023 Revised Budget	2023 Q3 Performance	2023 Performance Year to Date (Q1-Q3)	% Performance Year to Date against 2023 Revised Budget	Balance (against Revised Budget)
050000000000	Social	101,935,192,000.00	116,146,292,000.00	17,315,557,862.06	53,370,717,929.19	46.0%	62,775,574,070.81
05140000000	Ministry of Women Affairs	3,412,371,000.00	3,412,371,000.00	31,638,414.15	132,776,052.21	3.9%	3,279,594,947.79
051400100100	Ministry of Women Affairs & Social Development	1,121,007,000.00	1,121,007,000.00	12,993,803.40	51,616,912.60	4.6%	1,069,390,087.40
051400200100	Jigawa State Rehabilitation Board	2,291,364,000.00	2,291,364,000.00	18,644,610.75	81,159,139.61	3.5%	2,210,204,860.39
051700000000	Ministry of Basic Education	32,749,041,000.00	34,277,041,000.00	5,268,402,750.34	16,701,212,728.27	48.7%	17,575,828,271.73
051700100100	Ministry of Basic Education	-	1,528,000,000.00	-	-	0.0%	1,528,000,000.00
051701000100	Agency for Mass Education	289,047,000.00	289,047,000.00	31,955,121.13	73,187,491.93	25.3%	215,859,508.08
051701100100	Nomadic Education Agency	893,700,000.00	893,700,000.00	169,416,663.43	530,244,274.48	59.3%	363,455,725.52
051701200100	Library Board	102,530,000.00	102,530,000.00	15,928,712.75	41,265,174.65	40.2%	61,264,825.35
051700300100	State Universal Basic Education Board	11,037,226,000.00	11,037,226,000.00	374,153,182.14	2,303,667,762.53	20.9%	8,733,558,237.47
051700300300	Inspectorate Headquarters & Zones	256,538,000.00	256,538,000.00	138,999,594.00	138,999,594.00	54.2%	117,538,406.00
051700300400	Local Education Authority	20,170,000,000.00	20,170,000,000.00	4,537,949,476.90	13,613,848,430.69	67.5%	6,556,151,569.32
05630000000	Ministry of Higher Education, Science & Technology	29,296,314,000.00	35,623,314,000.00	6,022,814,014.75	17,916,722,248.06	50.3%	17,706,591,751.94
056300100100	Ministry of Higher Education, Science & Technology	9,305,700,000.00	11,900,700,000.00	2,797,014,244.26	7,304,033,488.29	61.4%	4,596,666,511.71
056300100200	State Educational Inspectorate & Monitoring Unit	44,261,000.00	44,261,000.00	5,145,388.28	8,782,584.20	19.8%	35,478,415.80
056301800100	Jigawa State Polytechnic	2,175,970,000.00	2,265,970,000.00	320,306,170.79	709,248,481.39	31.3%	1,556,721,518.62
056301800200	Bilyaminu Usman Polytechnic Hadejia	1,462,166,000.00	1,462,166,000.00	150,452,135.48	606,766,492.70	41.5%	855,399,507.30
056301900100	Jigawa State College of Education	1,580,800,000.00	1,626,800,000.00	399,371,931.85	1,071,445,619.72	65.9%	555,354,380.28
056302100100	Sule Lamido University	5,758,144,000.00	8,191,144,000.00	468,131,928.21	3,614,759,605.90	44.1%	4,576,384,394.10
056305500100	Science & Technical Education Board	1,526,482,000.00	2,228,482,000.00	298,713,078.97	1,269,218,575.04	57.0%	959,263,424.96
056305600100	Jigawa State Scholarship Board	2,709,400,000.00	2,709,400,000.00	489,164,785.66	1,047,410,703.66	38.7%	1,661,989,296.34
056302600100	Dutse Model / Capital School	449,184,000.00	468,184,000.00	130,180,093.05	311,175,374.72	66.5%	157,008,625.28
056306000100	Jigawa State College of Education and Legal Studies	1,326,668,000.00	1,376,668,000.00	170,257,753.35	430,739,318.27	31.3%	945,928,681.73
056306100100	Institute of Information Technology	731,000,000.00	831,000,000.00	63,482,358.89	234,753,426.93	28.2%	596,246,573.08
056306300100	Islamic Education Bureau	1,814,400,000.00	2,106,400,000.00	568,193,218.92	1,068,080,896.02	50.7%	1,038,319,103.98
056306400100	Bamaina Academy	89,900,000.00	89,900,000.00	4,664,652.30	10,401,656.90	11.6%	79,498,343.10
056306500100	Jigawa State College of Remedial and Advaced Studies	322,239,000.00	322,239,000.00	157,736,274.75	229,906,024.33	71.3%	92,332,975.67
05210000000	Ministry of Health	29,288,320,000.00	33,634,020,000.00	5,086,993,508.23	16,773,651,426.30	49.9%	16,860,368,573.70
052100100100	Ministry of Health	12,359,364,000.00	16,298,364,000.00	1,234,206,949.38	8,131,921,290.92	49.9%	8,166,442,709.08
052100300100	Babura General Hospital	372,020,000.00	372,020,000.00	116,109,670.26	205,939,815.86	55.4%	166,080,184.14
052100400100	Birnin Kudu General Hospital	631,180,000.00	631,180,000.00	151,981,588.32	413,519,757.58	65.5%	217,660,242.42
052100500100	Birniwa General Hospital	297,200,000.00	297,200,000.00	67,175,461.24	182,611,602.16	61.4%	114,588,397.84
052100600100	Dutse General Hospital	770,000,000.00	770,000,000.00	231,444,414.07	564,589,069.11	73.3%	205,410,930.89
052100700100	Gumel General Hospital	505,650,000.00	505,650,000.00	71,019,591.34	193,215,846.64	38.2%	312,434,153.36
052100800100	Gwaram Cottage Hospital	205,261,000.00	205,261,000.00	25,047,248.43	74,541,716.63	36.3%	130,719,283.37
052100900100	Hadejia General Hospital	917,400,000.00	917,400,000.00	79,053,503.94	393,384,025.07	42.9%	524,015,974.93
052101000100	Hadejia Tuberculosis and Leprosy Hospital	63,766,000.00	63,766,000.00	9,885,994.66	18,785,984.18	29.5%	44,980,015.82
052101100100	Jahun General Hosptal	436,000,000.00	436,000,000.00	140,377,538.57	256,810,025.97	58.9%	179,189,974.03
052101200100	Kafin Hausa (Bulangu) Cottage Hospital	122,305,000.00	122,305,000.00	19,164,703.54	83,067,495.18	67.9%	39,237,504.82
052101300100	Kafin Hausa General Hospital	246,400,000.00	246,400,000.00	51,390,232.00	171,530,286.60	69.6%	74,869,713.40
052101400100	Kazaure General Hospital	568,000,000.00	568,000,000.00	129,485,696.19	312,189,301.72	55.0%	255,810,698.28
052101500100 052101600100	Kazaure Psychiatric Hospital	43,803,000.00 413,400,000.00	43,803,000.00 413,400,000.00	8,589,348.15	27,241,931.19	62.2% 43.2%	16,561,068.81
	Ringim General Hospital	-11	-, -,,	60,304,935.11	178,549,905.91	9.6%	234,850,094.09
052101700100	Jigawa State Agency for the Control of AIDS	51,470,000.00	51,470,000.00	758,926.71	4,955,500.00		46,514,500.00
052101800100	Primary Health Care Development Agency	4,297,500,000.00	4,673,500,000.00	57,520,723.63	1,144,343,363.72	24.5%	3,529,156,636.28
052101900200	Primary Health Care Development LGA Management Office	5,106,000,000.00	5,106,000,000.00	2,335,104,277.70	3,564,106,529.12	69.8%	1,541,893,470.88
052101900100	Office of the Provost College of Nursing Science	56,000,000.00	56,000,000.00	6,921,370.00	18,926,393.00	33.8%	37,073,607.00
052102000100	College of Nursing Science Birnin Kudu	493,400,000.00	524,100,000.00	92,754,907.88	246,330,066.42	47.0%	277,769,933.59
052102200100	College of Nursing Science Hadejia	27,800,000.00	27,800,000.00	9,826,360.00	9,826,360.00	35.3%	17,973,640.00
052102300100	College of Nursing Science Babura	33,127,000.00	33,127,000.00	- 00 422 522 12	200 577 164 14	0.0%	33,127,000.00
052102400100	College of Health Science and Technology Jahun	276,774,000.00	276,774,000.00	89,423,533.13	209,577,164.14	75.7%	67,196,835.87
052102500100	Rasheed Shekoni Specialist Hospital	964,500,000.00	964,500,000.00	89,336,034.00	357,577,495.20	37.1%	606,922,504.80
052102700100	School of Nursing Babura	30,000,000.00	30,000,000.00	10,110,500.00	10,110,500.00	33.7%	19,889,500.00

#### Jigawa State Government Budget Performance Report 2023 Q3 - Total Expenditure by Administrative Classification

Code	Adminstrative Unit	2023 Original Budget	2023 Revised Budget	2023 Q3 Performance	2023 Performance Year to Date (Q1-Q3)	% Performance Year to Date against 2023 Revised Budget	Balance (against Revised Budget)
05130000000	Ministry of Information, Youth, Sports & Culture	1,159,110,000.00	1,159,110,000.00	215,289,590.24	354,200,452.28	30.6%	804,909,547.72
051300100100	Ministry of Information Youths, Sports and Culture	281,560,000.00	281,560,000.00	37,417,888.39	92,591,228.03	32.9%	188,968,771.98
051300200100	History and Culture Bureau	56,656,000.00	56,656,000.00	8,780,749.25	19,777,596.30	34.9%	36,878,403.70
051300300100	Jigawa State Television	144,317,000.00	144,317,000.00	31,318,436.36	67,899,825.85	47.0%	76,417,174.16
051300400100	Jigawa State Broadcasting Corporation (Radio)	162,500,000.00	162,500,000.00	70,783,566.00	79,853,670.00	49.1%	82,646,330.00
051300500100	Jigawa State Printing Press	37,200,000.00	37,200,000.00	938,473.00	938,473.00	2.5%	36,261,527.00
051300700100	Jigawa State Sports Council	476,877,000.00	476,877,000.00	66,050,477.25	93,139,659.11	19.5%	383,737,340.89
05350000000	Ministry of Environment	5,746,436,000.00	7,656,836,000.00	490,621,792.35	1,278,051,253.27	16.7%	6,378,784,746.73
053500100100	Ministry of Environment	4,997,350,000.00	6,887,750,000.00	300,613,122.43	820,110,165.19	11.9%	6,067,639,834.81
053501600100	Jigawa State Environmental Protection Agency (JISEPA)	502,400,000.00	522,400,000.00	180,634,327.12	447,541,258.08	85.7%	74,858,741.92
053505600100	Alternative Energy Agency	246,686,000.00	246,686,000.00	9,374,342.80	10,399,830.00	4.2%	236,286,170.00
055100000000	Ministry of Local Government	283,600,000.00	383,600,000.00	199,797,792.00	214,103,768.80	55.8%	169,496,231.20
055100100100	Ministry Of Local Government	283,600,000.00	383,600,000.00	199,797,792.00	214,103,768.80	55.8%	169,496,231.20

## **Table 5: Personnel Expenditure by Administrative Classification**

Jigawa State Government Budget Performance Report 2023 Q3 - Personnel Expenditure by Administrative Classification

Code	Adminstrative Unit	2023 Original Budget	2023 Revised Budget	2023 Q3 Performance	2023 Performance Year to Date (Q1-Q3)	% Performance Year to Date against 2023 Revised Budget	Balance (against Revised Budget)
	Total Personnel Expenditure	57,120,000,000.00	58,713,300,000.00	13,745,249,822.20	37,217,346,130.59	63.4%	21,495,953,869.41
010000000000	Administrative	4,329,060,000.00	4,434,060,000.00	755,631,246.07	2,000,525,925.84	45.1%	2,433,534,074.16
011100000000	Government House	145,500,000.00	145,500,000.00	29,912,855.33	93,288,112.98	64.1%	52,211,887.02
011100100100	Government House	42,500,000.00	42,500,000.00	8,417,973.38	25,399,213.58	59.8%	17,100,786.42
011100100200	Deputy Governor's Office	8,900,000.00	8,900,000.00	2,294,563.80	6,858,266.40	77.1%	2,041,733.60
011111300100	Directorate of Protocol	2,700,000.00	2,700,000.00	613,415.55	1,840,745.40	68.2%	859,254.60
011101000100	Due Process & Project Monitoring Bureau	41,400,000.00	41,400,000.00	9,052,345.40	27,664,427.20	66.8%	13,735,572.80
011103700100	Pilgrim Welfare Agency	29,200,000.00	29,200,000.00	6,047,545.00	18,556,429.30	63.5%	10,643,570.70
011100800100	State Emergency Management Agency	20,800,000.00	20,800,000.00	3,487,012.20	12,969,031.10	62.4%	7,830,968.90
016100000000	Office of the Secretary to the State Government	637,560,000.00	637,560,000.00	77,679,763.50	270,081,266.44	42.4%	367,478,733.56
016100100100	Office of the SSG Admin & Finance Directorate	559,060,000.00	559,060,000.00	58,657,940.40	212,655,658.43	38.0%	346,404,341.57
016102100200	Liaison Office Kaduna	5,200,000.00	5,200,000.00	1,298,987.40	3,941,962.20	75.8%	1,258,037.80
016102100300	Liaison Office Lagos	3,900,000.00	3,900,000.00	989,238.54	2,956,561.24	75.8%	943,438.76
016102100500	Liaison Office Abuja	4,900,000.00	4,900,000.00	1,632,013.97	4,536,073.37	92.6%	363,926.63
016100200100	Chieftaincy & Religious Affairs Department	30,500,000.00	30,500,000.00	7,197,186.60	21,591,559.80	70.8%	8,908,440.20
016100300100	Research, Evaluation and Political Affairs Directorate	4,300,000.00	4,300,000.00	789,863.60	3,168,085.40	73.7%	1,131,914.60
016100400100	Special Service Directorate	29,200,000.00	29,200,000.00	7,114,533.00	21,231,366.01	72.7%	7,968,633.99
016100500100	Council Affairs Department	500,000.00	500,000.00			0.0%	500,000.00
01120000000	State House of Assembly	962,200,000,00	962,200,000.00	77,978,239.98	342,644,014.81	35.6%	619,555,985,19
011200300100	State House of Assembly	940,500,000.00	940,500,000.00	76,295,081.48	336,800,185.59	35.8%	603,699,814.41
011200400100	Assembly Service Commission	21,700,000.00	21,700,000.00	1,683,158.51	5,843,829.23	26.9%	15,856,170.77
012500000000	Office of the Head of State Civil Service	2,370,500,000.00	2,470,500,000.00	510,954,135.88	1,162,072,185.43	47.0%	1,308,427,814.57
012500100100	Office of the Head of State Civil Service	256,700,000.00	256,700,000.00	42.128.432.52	123,088,916.28	48.0%	133,611,083,72
012500100200	Establishment and Service Matters Directorate	533,700,000.00	533,700,000.00	123,969,961.38	373,708,073,19	70.0%	159,991,926.81
012500100400	Directorate of Salary and Pension Administration	524,200,000.00	624,200,000.00	104,158,352.25	219,761,404.15	35.2%	404,438,595.85
012500100500	Manpower Development Institute	43,800,000.00	43,800,000.00	11,441,563.00	34,324,689.00	78.4%	9,475,311.00
012500100600	Guidance and Counselling Department	2,100,000.00	2,100,000.00	513,806.40	1,712,688.00	81.6%	387,312.00
012500200100	State Pension	1,010,000,000,00	1,010,000,000.00	228,742,020,33	409,476,414.81	40.5%	600,523,585.19
014000000000	Office of the Auditor General	153,000,000,00	158,000,000.00	32,895,586.25	100,559,589.85	63.6%	57,440,410.15
014000100100	Office of the State Auditor General	75,500,000.00	75,500,000.00	16,763,786.25	46,873,509.85	62.1%	28,626,490.15
014000200100	Office of the Auditor General Local Government Audit	77,500,000.00	77,500,000.00	16,131,800.00	53,686,080.00	69.3%	23,813,920.00
014000300100	Audit Service Commission	-	5,000,000.00	-	-	0.0%	5,000,000.00
014700000000	Civil Service Commission	14,000,000.00	14,000,000.00	7,289,751.13	10,955,902.33	78.3%	3,044,097.68
014700100100	Civil Service Commission	14,000,000.00	14,000,000.00	7,289,751.13	10,955,902.33	78.3%	3,044,097.68
014800000000	State Independent Electoral Commission	31,500,000.00	31,500,000.00	17,681,584.00	17,681,584.00	56.1%	13,818,416.00
014800100100	State Independent Electoral Commission	31,500,000.00	31,500,000.00	17,681,584.00	17,681,584.00	56.1%	13,818,416.00
014900000000	Local Government Service Commission	14,800,000,00	14.800.000.00	1,239,330.00	3,243,270.00	21.9%	11,556,730.00
014900100100	Local Government Service Commission	14,800,000.00	14,800,000.00	1,239,330.00	3,243,270.00	21.9%	11,556,730.00
02000000000	Economic	4,110,742,000,00	5,131,742,000.00	927,380,662,92	2,510,627,446,96	48.9%	2,621,114,553.04
021500000000	Ministry of Agriculture & Natural Resources	849,666,000.00	870,666,000.00	202,089,727.08	566,139,419.83	65.0%	304,526,580.18
021500100100	Ministry of Agriculture & Natural Resources	334,000,000.00	334,000,000.00	75,149,950.50	228,827,753.45	68.5%	105,172,246.55
021502100100	Jigawa State Agricultural Research Institute	124,800,000.00	124,800,000.00	28,105,323.00	89,097,808.84	71.4%	35,702,191.16
021510200100	Jigawa State Agricultural & Rural Development Authority	332,566,000.00	353,566,000.00	86,930,554.88	224,989,739.24	63.6%	128,576,260.77
021511500100	Farmers And Herdsman Board	58,300,000.00	58,300,000.00	11,903,898.70	23,224,118.30	39.8%	35,075,881.70
022000000000	Ministry of Finance	2,038,628,000,00	3,038,628,000,00	456,035,639.27	1,122,776,355.40	37.0%	1,915,851,644.60
022000100100	Ministry of Finance	361,100,000,00	361,100,000.00	78,988,818.75	239,569,056.37	66.3%	121.530.943.63
022000700100	Office of the Accountant General	1,606,000,000.00	2,606,000,000.00	364,370,653.32	843,302,700.35	32.4%	1,762,697,299.65
022000700100	State Internal Revenue Service	71,528,000.00	71,528,000.00	12,676,167.20	39,904,598.68	55.8%	31,623,401.32

Jigawa State Government Budget Performance Report 2023 Q3 - Personnel Expenditure by Administrative Classification

Code	Adminstrative Unit	2023 Original Budget	2023 Revised Budget	2023 Q3 Performance	2023 Performance Year to Date (Q1-Q3)	% Performance Year to Date against 2023 Revised Budget	Balance (against Revised Budget)
023800000000	Ministry of Budget and Economic Planning	63,800,000.00	63,800,000.00	10,374,517.58	31,177,571.24	48.9%	32,622,428.77
023800100100	Ministry of Budget and Economic Planning	45,000,000.00	45,000,000.00	6,913,754.70	20,741,264.10	46.1%	24,258,735.90
023800200100	Jigawa State Bureau of Statistics	18,800,000.00	18,800,000.00	3,460,762.88	10,436,307.14	55.5%	8,363,692.87
022200000000	Ministry Of Commerce, Industries and Co-operatives	97,923,000.00	97,923,000.00	19,636,370.90	58,291,530.20	59.5%	39,631,469.80
022200100100	Ministry of Commerce, Industries and Co-operatives	77,700,000.00	77,700,000.00	16,723,529.15	51,358,777.25	66.1%	26,341,222.75
022200200100	Mineral Resources Development Agency	12,900,000.00	12,900,000.00	2,912,841.75	6,932,752.95	53.7%	5,967,247.05
022200300100	State Investment Promotion Agency	7,323,000.00	7,323,000.00	ī	-	0.0%	7,323,000.00
022700000000	Jigawa State Agency for Youth Empowerment and Employment	74,100,000.00	74,100,000.00	16,918,661.25	51,066,371.90	68.9%	23,033,628.10
022700100100	Jigawa State Youth Empowerment and Employment	74,100,000.00	74,100,000.00	16,918,661.25	51,066,371.90	68.9%	23,033,628.10
023400000000	Ministry of Works & Transport	308,595,000.00	308,595,000.00	68,730,552.75	204,211,188.19	66.2%	104,383,811.81
023400100100	Ministry of Works & Transport	182,000,000.00	182,000,000.00	40,033,836.75	117,901,582.05	64.8%	64,098,417.95
023400400100	Jigawa Roads Maintenance Agency	13,460,000.00	13,460,000.00	2,834,607.38	8,846,610.82	65.7%	4,613,389.19
023400800100	Rural Electricity Board	23,135,000.00	23,135,000.00	5,895,405.38	17,422,605.58	75.3%	5,712,394.43
023400900100	Fire Service Directorate	90,000,000.00	90,000,000.00	19,966,703.25	60,040,389.75	66.7%	29,959,610.25
02520000000	Ministry Of Water Resources	424,783,000.00	424,783,000.00	98,241,926.85	299,682,677.39	70.5%	125,100,322.61
025200100100	Ministry of Water Resources	24,400,000.00	24,400,000.00	4,263,097.13	12,981,281.73	53.2%	11,418,718.28
025210200100	Jigawa state Water Board	175,272,000.00	175,272,000.00	42,694,991.85	129,150,748.01	73.7%	46,121,251.99
025210300100	Rural Water Supply and Sanitation Agency	33,100,000.00	33,100,000.00	7,123,207.88	22,070,071.36	66.7%	11,029,928.65
025210400100	Small Town Water Supply Agency	192,011,000.00	192,011,000.00	44,160,630.00	135,480,576.30	70.6%	56,530,423.70
026000000000	Ministry Of Land , Housing, Urban & Regional Development	253,247,000.00	253,247,000.00	55,353,267.25	177,282,332.82	70.0%	75,964,667.18
026000100100	Ministry of Lands, Housing, Urban & Regional Planning Development	78,532,000.00	78,532,000.00	19,080,618.00	57,183,353.70	72.8%	21,348,646.30
026000200100	Jigawa State Housing Authority	12,482,000.00	12,482,000.00	3,352,749.88	9,950,007.18	79.7%	2,531,992.83
026000300100	Urban Development Board	64,233,000.00	64,233,000.00	14,630,757.50	44,609,637.47	69.4%	19,623,362.53
026000400100	Dutse Capital Development Authority (DCDA)	98,000,000.00	98,000,000.00	18,289,141.88	65,539,334.48	66.9%	32,460,665.53
03000000000	Law & Justice	1,909,261,000.00	2,108,861,000.00	359,572,470.35	1,170,141,391.04	55.5%	938,719,608.96
031800000000	Judiciary	1,699,496,000.00	1,894,096,000.00	311,879,703.88	1,044,209,650.97	55.1%	849,886,349.03
031800500100	High Court of Justice	533,496,000.00	645,596,000.00	122,014,854.75	347,260,527.50	53.8%	298,335,472.50
031800600100	Sharia Court of Appeal	1,041,000,000.00	1,121,000,000.00	171,673,532.76	639,032,441.87	57.0%	481,967,558.14
031801100100	Judicial Service Commission	125,000,000.00	127,500,000.00	18,191,316.38	57,916,681.61	45.4%	69,583,318.40
032600000000	Ministry of Justice	209,765,000.00	214,765,000.00	47,692,766.47	125,931,740.07	58.6%	88,833,259.93
032600100100	Ministry of Justice	180,500,000.00	180,500,000.00	39,587,803.88	107,472,991.08	59.5%	73,027,008.92
032600200100	Justice Sector and Law Reform Commission	29,265,000.00	29,265,000.00	8,104,962.59	18,458,748.99	63.1%	10,806,251.01
032600300100	Jigawa State Anti-Corruption Commission	-	5,000,000.00		-	0.0%	5,000,000.00
050000000000	Social	46,770,937,000.00	47,038,637,000.00	11,702,665,442.86	31,536,051,366.74	67.0%	15,502,585,633.26
051400000000	Ministry of Women Affairs	325,882,000.00	325,882,000.00	21,827,145.15	107,216,783.21	32.9%	218,665,216.79
051400100100	Ministry of Women Affairs & Social Development	51,558,000.00	51,558,000.00	10,776,803.40	33,651,912.60	65.3%	17,906,087.40
051400200100	Jigawa State Rehabilitation Board	274,324,000.00	274,324,000.00	11,050,341.75	73,564,870.61	26.8%	200,759,129.39
051700000000	Ministry of Basic Education	21,520,034,000.00	21,520,034,000.00	4,961,587,460.05	14,567,978,743.68	67.7%	6,952,055,256.32
051701000100	Agency for Mass Education	83,700,000.00	83,700,000.00	29,185,630.13	68,798,000.93	82.2%	14,901,999.08
051701100100	Nomadic Education Agency	635,700,000.00	635,700,000.00	147,275,988.53	429,773,489.29	67.6%	205,926,510.71
051701200100	Library Board	59,270,000.00	59,270,000.00	15,179,112.75	39,522,174.65	66.7%	19,747,825.35
051700300100	State Universal Basic Education Board	314,826,000.00	314,826,000.00	92,997,657.75	277,037,054.13	88.0%	37,788,945.87
051700300300	Inspectorate Headquarters & Zones	256,538,000.00	256,538,000.00	138,999,594.00	138,999,594.00	54.2%	117,538,406.00
051700300400	Local Education Authority	20,170,000,000.00	20,170,000,000.00	4,537,949,476.90	13,613,848,430.69	67.5%	6,556,151,569.32
056300000000	Ministry of Higher Education, Science & Technology	11,982,563,000.00	12,229,563,000.00	2,887,022,564.17	8,683,596,927.63	71.0%	3,545,966,072.37
056300100100	Ministry of Higher Education, Science & Technology	5,182,000,000.00	5,182,000,000.00	1,220,593,325.25	3,678,311,555.06	71.0%	1,503,688,444.94
056300100200	State Educational Inspectorate & Monitoring Unit	1,261,000.00	1,261,000.00	260,861.40	782,584.20	62.1%	478,415.80
056301800100	Jigawa State Polytechnic	886,760,000.00	886,760,000.00	194,673,315.38	581,464,477.88	65.6%	305,295,522.13
056301800200	Bilyaminu Usman Polytechnic Hadejia	664,986,000.00	664,986,000.00	141,311,138.55	434,126,638.55	65.3%	230,859,361.45
056301900100	Jigawa State College of Education	1,336,300,000.00	1,382,300,000.00	331,081,293.75	992,633,019.72	71.8%	389,666,980.28
056302100100	Sule Lamido University	1,145,000,000.00	1,346,000,000.00	337,713,732.25	985,238,449.81	73.2%	360,761,550.19
056305500100	Science & Technical Education Board	668,272,000.00	668,272,000.00	158,652,443.25	476,904,151.57	71.4%	191,367,848.43
056305600100	Jigawa State Scholarship Board	10,100,000.00	10,100,000.00	2,061,045.25	5,928,062.25	58.7%	4,171,937.75
056302600100	Dutse Model / Capital School	187,700,000.00	187,700,000.00	43,957,173.05	131,773,376.68	70.2%	55,926,623.32
056306000100	Jigawa State College of Education and Legal Studies	514,956,000.00	514,956,000.00	127,943,714.50	379,786,844.02	73.8%	135,169,155.98
056306100100	Institute of Information Technology	246,500,000.00	246,500,000.00	60,350,196.50	180,724,911.57	73.3%	65,775,088.44
056306300100	Islamic Education Bureau	996,400,000.00	996,400,000.00	249,150,357.00	749,038,034.10	75.2%	247,361,965.90
056306400100	Bamaina Academy	10,600,000.00	10,600,000.00	2,114,552.30	6,343,656.90	59.8%	4,256,343.10

#### Jigawa State Government Budget Performance Report 2023 Q3 - Personnel Expenditure by Administrative Classification

Code	Adminstrative Unit	2023 Original Budget	2023 Revised Budget	2023 Q3 Performance	2023 Performance Year to Date (Q1-Q3)	% Performance Year to Date against 2023 Revised Budget	Balance (against Revised Budget)
052100000000	Ministry of Health	11,952,738,000.00	11,973,438,000.00	3,528,006,439.04	7,428,951,509.27	62.0%	4,544,486,490.73
052100100100	Ministry of Health	1,050,000,000.00	1,050,000,000.00	292,269,047.15	916,487,320.67	87.3%	133,512,679.33
052100300100	Babura General Hospital	263,500,000.00	263,500,000.00	45,813,374.26	135,643,519.86	51.5%	127,856,480.14
052100400100	Birnin Kudu General Hospital	528,100,000.00	528,100,000.00	133,384,466.32	394,922,635.58	74.8%	133,177,364.42
052100500100	Birniwa General Hospital	187,800,000.00	187,800,000.00	42,338,441.40	125,354,993.16	66.7%	62,445,006.84
052100600100	Dutse General Hospital	607,000,000.00	607,000,000.00	158,053,414.07	467,962,069.11	77.1%	139,037,930.89
052100700100	Gumel General Hospital	389,200,000.00	389,200,000.00	32,628,407.34	96,605,676.64	24.8%	292,594,323.36
052100800100	Gwaram Cottage Hospital	154,761,000.00	154,761,000.00	19,239,588.43	56,964,316.63	36.8%	97,796,683.37
052100900100	Hadejia General Hospital	733,800,000.00	733,800,000.00	49,317,570.57	146,018,689.33	19.9%	587,781,310.67
052101000100	Hadejia Tuberculosis and Leprosy Hospital	56,500,000.00	56,500,000.00	4,538,994.66	13,438,984.18	23.8%	43,061,015.82
052101100100	Jahun General Hosptal	303,000,000.00	303,000,000.00	59,380,568.57	175,813,055.97	58.0%	127,186,944.03
052101200100	Kafin Hausa (Bulangu) Cottage Hospital	99,100,000.00	99,100,000.00	19,164,703.54	76,546,475.18	77.2%	22,553,524.82
052101300100	Kafin Hausa General Hospital	193,900,000.00	193,900,000.00	31,971,415.26	127,993,798.12	66.0%	65,906,201.88
052101400100	Kazaure General Hospital	445,000,000.00	445,000,000.00	74,060,683.44	219,277,709.80	49.3%	225,722,290.20
052101500100	Kazaure Psychiatric Hospital	37,003,000.00	37,003,000.00	7,715,218.15	24,803,881.19	67.0%	12,199,118.81
052101600100	Ringim General Hospital	334,800,000.00	334,800,000.00	60,304,935.11	178,549,905.91	53.3%	156,250,094.09
052101800100	Primary Health Care Development Agency	88,500,000.00	88,500,000.00	21,535,009.08	63,760,517.08	72.0%	24,739,482.92
052101900200	Primary Health Care Development LGA Management Office	5,106,000,000.00	5,106,000,000.00	2,335,104,277.70	3,564,106,529.12	69.8%	1,541,893,470.88
052102000100	College of Nursing Science Birnin Kudu	419,000,000.00	439,700,000.00	92,754,907.88	224,810,423.42	51.1%	214,889,576.59
052102400100	College of Health Science and Technology Jahun	175,274,000.00	175,274,000.00	48,431,416.13	151,649,547.14	86.5%	23,624,452.87
052102500100	Rasheed Shekoni Specialist Hospital	780,500,000.00	780,500,000.00	-	268,241,461.20	34.4%	512,258,538.80
05130000000	Ministry of Information, Youth, Sports & Culture	393,934,000.00	393,934,000.00	127,142,553.88	248,230,017.42	63.0%	145,703,982.58
051300100100	Ministry of Information Youths, Sports and Culture	94,190,000.00	94,190,000.00	22,805,966.89	69,226,012.03	73.5%	24,963,987.98
051300200100	History and Culture Bureau	26,556,000.00	26,556,000.00	6,609,249.25	17,606,096.30	66.3%	8,949,903.70
051300300100	Jigawa State Television	65,811,000.00	65,811,000.00	19,021,487.50	55,602,876.99	84.5%	10,208,123.02
051300400100	Jigawa State Broadcasting Corporation (Radio)	100,500,000.00	100,500,000.00	65,375,819.00	65,375,819.00	65.1%	35,124,181.00
051300700100	Jigawa State Sports Council	106,877,000.00	106,877,000.00	13,330,031.25	40,419,213.11	37.8%	66,457,786.89
05350000000	Ministry of Environment	543,586,000.00	543,586,000.00	155,220,632.57	463,912,760.73	85.3%	79,673,239.27
053500100100	Ministry of Environment	115,000,000.00	115,000,000.00	26,892,644.85	80,963,822.85	70.4%	34,036,177.15
053501600100	Jigawa State Environmental Protection Agency (JISEPA)	425,400,000.00	425,400,000.00	127,557,540.12	381,153,003.08	89.6%	44,246,996.92
053505600100	Alternative Energy Agency	3,186,000.00	3,186,000.00	770,447.60	1,795,934.80	56.4%	1,390,065.20
055100000000	Ministry of Local Government	52,200,000.00	52,200,000.00	21,858,648.00	36,164,624.80	69.3%	16,035,375.20
055100100100	Ministry Of Local Government	52,200,000.00	52,200,000.00	21,858,648.00	36,164,624.80	69.3%	16,035,375.20

**Table 6: Overhead Expenditure by Administrative Classification** 

Jigawa State Government Budget Performance Report 2023 Q3 - Overhead Expenditure by Administrative Classification

Code	Adminstrative Unit	2023 Original Budget	2023 Revised Budget	2023 Q3 Performance	2023 Performance Year to Date (Q1-Q3)	% Performance Year to Date against 2023 Revised Budget	Balance (against Revised Budget)
	Total Overhead Expenditure	26,642,421,000.00	34,922,421,000.00	<i>8,894,587,645.85</i>	18,748,506,071.66	<u>53.7%</u>	<i>16,173,914,928.34</i>
01000000000	Administrative	7,600,446,000.00	8,221,746,000.00	1,944,232,982.40	4,929,819,278.62	60.0%	3,291,926,721.38
011100000000	Government House	1,723,200,000.00	1,743,200,000.00	804,707,127.89	1,028,929,388.51	59.0%	714,270,611.49
011100100100	Government House	686,000,000.00	686,000,000.00	548,640,480.00	548,640,480.00	80.0%	137,359,520.00
011100100200	Deputy Governor's Office	309,400,000.00	329,400,000.00	66,016,595.57	207,921,992.62	63.1%	121,478,007.38
011111300100	Directorate of Protocol	184,000,000.00	184,000,000.00	152,152,073.00	152,152,073.00	82.7%	31,847,927.00
011101000100	Due Process & Project Monitoring Bureau	63,000,000.00	63,000,000.00	12,284,301.25	38,113,907.94	60.5%	24,886,092.06
011103700100	Pilgrim Welfare Agency	460,800,000.00	460,800,000.00	24,343,792.00	78,273,602.00	17.0%	382,526,398.00
011100800100	State Emergency Management Agency	20,000,000.00	20,000,000.00	1,269,886.07	3,827,332.95	19.1%	16,172,667.05
016100000000	Office of the Secretary to the State Government	1,609,105,000.00	2,018,405,000.00	174,660,570.23	1,368,036,043.29	67.8%	650,368,956.71
016100100100	Office of the SSG Admin & Finance Directorate	339,200,000.00	428,500,000.00	-	405,951,539.40	94.7%	22,548,460.60
016102100200	Liaison Office Kaduna	4,415,000.00	4,415,000.00	-	-	0.0%	4,415,000.00
016102100300	Liaison Office Lagos	11,650,000.00	11,650,000.00	3,159,836.25	6,624,109.21	56.9%	5,025,890.79
016102100400	Liaison Office Kano	1,440,000.00	1,440,000.00	300,000.00	903,000.00	62.7%	537,000.00
016102100500	Liaison Office Abuja	65,000,000.00	65,000,000.00	-	16,659,826.86	25.6%	48,340,173.14
016100200100	Chieftaincy & Religious Affairs Department	162,000,000.00	332,000,000.00	1,107,000.00	1,107,000.00	0.3%	330,893,000.00
016100300100	Research, Evaluation and Political Affairs Directorate	145,400,000.00	145,400,000.00	3,620,150.61	119,066,323.76	81.9%	26,333,676.24
016100400100	Special Service Directorate	869,300,000.00	1,019,300,000.00	161,121,170.37	812,371,831.06	79.7%	206,928,168.94
016100500100	Council Affairs Department	10,700,000.00	10,700,000.00	5,352,413.00	5,352,413.00	50.0%	5,347,587.00
011200000000	State House of Assembly	2,786,700,000.00	2,786,700,000.00	464,916,918.75	1,595,315,950.00	57.2%	1,191,384,050.00
011200300100	State House of Assembly	2,670,700,000.00	2,670,700,000.00	441,186,168.75	1,571,585,200.00	58.8%	1,099,114,800.00
011200400100	Assembly Service Commission	116,000,000.00	116,000,000.00	23,730,750.00	23,730,750.00	20.5%	92,269,250.00
012500000000	Office of the Head of State Civil Service	734,500,000.00	734,500,000.00	366,352,883.74	382,975,993.00	52.1%	351,524,007.00
012500100100	Office of the Head of State Civil Service	547,500,000.00	547,500,000.00	269,802,470.00	269,802,470.00	49.3%	277,697,530.00
012500100200	Establishment and Service Matters Directorate	7,200,000.00	7,200,000.00	1,263,650.74	3,544,570.00	49.2%	3,655,430.00
012500100300	Manpower Development and Training Directorate	70,000,000.00	70,000,000.00	48,043,500.00	48,043,500.00	68.6%	21,956,500.00
012500100400	Directorate of Salary and Pension Administration	7,200,000.00	7,200,000.00	4,277,677.00	4,277,677.00	59.4%	2,922,323.00
012500100500	Manpower Development Institute	77,600,000.00	77,600,000.00	40,258,905.00	40,258,905.00	51.9%	37,341,095.00
012500100600	Guidance and Counselling Department	25,000,000.00	25,000,000.00	2,706,681.00	17,048,871.00	68.2%	7,951,129.00
01400000000	Office of the Auditor General	171,441,000.00	267,041,000.00	70,564,614.59	153,194,898.20	57.4%	113,846,101.80
014000100100	Office of the State Auditor General	19,200,000.00	59,800,000.00	14,784,581.00	14,784,581.00	24.7%	45,015,419.00
014000200100	Office of the Auditor General Local Government Audit	133,241,000.00	188,241,000.00	55,780,033.59	138,410,317.20	73.5%	49,830,682.80
014000300100	Audit Service Commission	19,000,000.00	19,000,000.00	-	-	0.0%	19,000,000.00
014700000000	Civil Service Commission	27,000,000.00	42,000,000.00	18,822,497.00	18,822,497.00	44.8%	23,177,503.00
014700100100	Civil Service Commission	27,000,000.00	42,000,000.00	18,822,497.00	18,822,497.00	44.8%	23,177,503.00
014800000000	State Independent Electoral Commission	20,000,000.00	20,000,000.00	4,395,000.00	4,395,000.00	22.0%	15,605,000.00
014800100100	State Independent Electoral Commission	20,000,000.00	20,000,000.00	4,395,000.00	4,395,000.00	22.0%	15,605,000.00
014900000000	Local Government Service Commission	528,500,000.00	609,900,000.00	39,813,370.20	378,149,508.62	62.0%	231,750,491.38
014900100100	Local Government Service Commission	528,500,000.00	609,900,000.00	39,813,370.20	378,149,508.62	62.0%	231,750,491.38

Jigawa State Government Budget Performance Report 2023 Q3 - Overhead Expenditure by Administrative Classification

Code	Adminstrative Unit	2023 Original Budget	2023 Revised Budget	2023 Q3 Performance	2023 Performance Year to Date (Q1-Q3)	% Performance Year to Date against 2023 Revised Budget	Balance (against Revised Budget)
02000000000	Economic	9,932,140,000.00	15,409,140,000.00	2,992,816,910.00	7,836,564,465.19	50.9%	7,572,575,534.81
021500000000	Ministry of Agriculture & Natural Resources	40,400,000.00	40,400,000.00	10,019,287.51	16,936,215.93	41.9%	23,463,784.07
021500100100	Ministry of Agriculture & Natural Resources	18,600,000.00	18,600,000.00	4,352,400.00	7,324,900.00	39.4%	11,275,100.00
021502100100	Jigawa State Agricultural Research Institute	4,200,000.00	4,200,000.00	2,057,265.00	2,446,865.00	58.3%	1,753,135.00
021510200100	Jigawa State Agricultural & Rural Development Authority	12,800,000.00	12,800,000.00	2,882,383.21	4,580,030.00	35.8%	8,219,970.00
021511500100	Farmers And Herdsman Board	4,800,000.00	4,800,000.00	727,239.30	2,584,420.93	53.8%	2,215,579.07
02200000000	Ministry of Finance	963,700,000.00	2,863,700,000.00	353,904,992.41	1,013,839,505.71	35.4%	1,849,860,494.29
022000100100	Ministry of Finance	695,000,000.00	2,595,000,000.00	351,731,174.39	890,441,143.37	34.3%	1,704,558,856.63
022000700100	Office of the Accountant General	27,900,000.00	27,900,000.00	800,000.00	2,400,000.00	8.6%	25,500,000.00
022000200100	Debt Management Unit	200,000,000.00	200,000,000.00	-	115,142,794.00	57.6%	84,857,206.00
022000800100	State Internal Revenue Service	40,800,000.00	40,800,000.00	1,373,818.02	5,855,568.34	14.4%	34,944,431.66
023800000000	Ministry of Budget and Economic Planning	1,272,620,000.00	4,837,620,000.00	145,800.00	15,174,951.88	0.3%	4,822,445,048.12
023800100100	Ministry of Budget and Economic Planning	1,248,900,000.00	4,803,900,000.00	-	9,362,750.00	0.2%	4,794,537,250.00
023800100200	Economic Planning Board	18,000,000.00	28,000,000.00	-	3,755,550.00	13.4%	24,244,450.00
023800200100	Jigawa State Bureau of Statistics	5,720,000.00	5,720,000.00	145,800.00	2,056,651.88	36.0%	3,663,348.12
022200000000	Ministry Of Commerce, Industries and Co-operatives	30,745,000.00	30,745,000.00	14,318,700.00	14,318,700.00	46.6%	16,426,300.00
022200100100	Ministry of Commerce, Industries and Co-operatives	14,090,000.00	14,090,000.00	5,611,525.00	5,611,525.00	39.8%	8,478,475.00
022200200100	Mineral Resources Development Agency	2,455,000.00	2,455,000.00	800,000.00	800,000.00	32.6%	1,655,000.00
022200300100	State Investment Promotion Agency	14,200,000.00	14,200,000.00	7,907,175.00	7,907,175.00	55.7%	6,292,825.00
022700000000	Jigawa State Agency for Youth Empowerment and Emp	12,250,000.00	12,250,000.00	4,626,000.00	4,626,000.00	37.8%	7,624,000.00
022700100100	Jigawa State Youth Empowerment and Employment	12,250,000.00	12,250,000.00	4,626,000.00	4,626,000.00	37.8%	7,624,000.00
02340000000	Ministry of Works & Transport	4,651,325,000.00	4,651,325,000.00	1,489,884,022.40	3,948,109,271.79	84.9%	703,215,728.21
023400100100	Ministry of Works & Transport	4,031,100,000.00	4,031,100,000.00	1,394,217,701.01	3,562,287,081.01	88.4%	468,812,918.99
023400400100	Jigawa Roads Maintenance Agency	16,650,000.00	16,650,000.00	1,169,000.00	11,744,000.00	70.5%	4,906,000.00
023400800100	Rural Electricity Board	596,375,000.00	596,375,000.00	89,983,269.39	369,564,138.78	62.0%	226,810,861.22
023400900100	Fire Service Directorate	7,200,000.00	7,200,000.00	4,514,052.00	4,514,052.00	62.7%	2,685,948.00
02520000000	Ministry Of Water Resources	2,852,850,000.00	2,864,850,000.00	1,081,945,342.79	2,767,788,461.88	96.6%	97,061,538.12
025200100100	Ministry of Water Resources	2,801,800,000.00	2,813,800,000.00	1,072,047,833.54	2,743,966,836.00	97.5%	69,833,164.00
025210200100	Jigawa state Water Board	30,100,000.00	30,100,000.00	5,601,325.22	17,331,820.53	57.6%	12,768,179.47
025210300100	Rural Water Supply and Sanitation Agency	7,200,000.00	7,200,000.00	2,459,690.00	2,459,690.00	34.2%	4,740,310.00
025210400100	Small Town Water Supply Agency	13,750,000.00	13,750,000.00	1,836,494.03	4,030,115.35	29.3%	9,719,884.65
02600000000	Ministry Of Land , Housing, Urban & Regional Developm	108,250,000.00	108,250,000.00	37,972,764.89	55,771,358.00	51.5%	52,478,642.00
026000100100	Ministry of Lands, Housing, Urban & Regional Planning Develor	14,400,000.00	14,400,000.00	1,853,983.71	6,144,552.00	42.7%	8,255,448.00
026000200100	Jigawa State Housing Authority	20,750,000.00	20,750,000.00	16,456,848.00	16,456,848.00	79.3%	4,293,152.00
026000300100	Urban Development Board	18,500,000.00	18,500,000.00	2,555,000.00	8,222,000.00	44.4%	10,278,000.00
026000400100	Dutse Capital Development Authority (DCDA)	54,600,000.00	54,600,000.00	17,106,933.18	24,947,958.00	45.7%	29,652,042.00
03000000000	Law & Justice	818,870,000.00	878,870,000.00	369,011,489.95	412,056,255.95	46.9%	466,813,744.05
031800000000	Judiciary	724,870,000.00	734,870,000.00	361,137,722.00	369,539,591.95	50.3%	365,330,408.05
031800500100	High Court of Justice	379,220,000.00	379,220,000.00	209,950,977.00	209,950,977.00	55.4%	169,269,023.00
031800600100	Sharia Court of Appeal	283,000,000.00	283,000,000.00	151,186,745.00	151,186,745.00	53.4%	131,813,255.00
031801100100	Judicial Service Commission	62,650,000.00	72,650,000.00	-	8,401,869.95	11.6%	64,248,130.05
032600000000	Ministry of Justice	94,000,000.00	144,000,000.00	7,873,767.95	42,516,664.00	29.5%	101,483,336.00
032600100100	Ministry of Justice	45,000,000.00	95,000,000.00	1,845,147.95	36,488,044.00	38.4%	58,511,956.00
032600200100	Justice Sector and Law Reform Commission	9,000,000.00	9,000,000.00	6,028,620.00	6,028,620.00	67.0%	2,971,380.00
032600300100	Jigawa State Anti-Corruption Commission	40,000,000.00	40,000,000.00	-	-	0.0%	40,000,000.00

Jigawa State Government Budget Performance Report 2023 Q3 - Overhead Expenditure by Administrative Classification

Code	Adminstrative Unit	2023 Original Budget	2023 Revised Budget	2023 Q3 Performance	2023 Performance Year to Date (Q1-Q3)	% Performance Year to Date against 2023 Revised Budget	Balance (against Revised Budget)
050000000000	Social	8,290,965,000.00	10,412,665,000.00	3,588,526,263.50	5,570,066,071.90	53.5%	4,842,598,928.10
051400000000	Ministry of Women Affairs	47,070,000.00	47,070,000.00	9,811,269.00	14,659,269.00	31.1%	32,410,731.00
051400100100	Ministry of Women Affairs & Social Development	15,130,000.00	15,130,000.00	2,217,000.00	7,065,000.00	46.7%	8,065,000.00
051400200100	Jigawa State Rehabilitation Board	31,940,000.00	31,940,000.00	7,594,269.00	7,594,269.00	23.8%	24,345,731.00
051700000000	Ministry of Basic Education	717,827,000.00	717,827,000.00	126,123,632.91	290,900,189.16	40.5%	426,926,810.84
051701000100	Agency for Mass Education	5,807,000.00	5,807,000.00	2,769,491.00	2,769,491.00	47.7%	3,037,509.00
051701100100	Nomadic Education Agency	18,360,000.00	18,360,000.00	2,884,003.03	9,040,590.16	49.2%	9,319,409.84
051701200100	Library Board	2,660,000.00	2,660,000.00	749,600.00	1,743,000.00	65.5%	917,000.00
051700300100	State Universal Basic Education Board	691,000,000.00	691,000,000.00	119,720,538.88	277,347,108.00	40.1%	413,652,892.00
056300000000	Ministry of Higher Education, Science & Technology	4,530,400,000.00	6,537,400,000.00	2,265,161,037.60	3,305,112,063.11	50.6%	3,232,287,936.89
056300100100	Ministry of Higher Education, Science & Technology	1,999,800,000.00	3,204,800,000.00	1,481,286,244.00	1,795,647,484.00	56.0%	1,409,152,516.00
056300100200	State Educational Inspectorate & Monitoring Unit	17,650,000.00	17,650,000.00	4,749,526.88	7,850,000.00	44.5%	9,800,000.00
056301800100	Jigawa State Polytechnic	129,550,000.00	129,550,000.00	98,417,677.00	98,417,677.00	76.0%	31,132,323.00
056301800200	Bilyaminu Usman Polytechnic Hadejia	68,500,000.00	68,500,000.00	9,140,996.93	33,269,155.25	48.6%	35,230,844.75
056301900100	Jigawa State College of Education	117,300,000.00	117,300,000.00	67,671,238.10	78,112,600.00	66.6%	39,187,400.00
056302100100	Sule Lamido University	724,700,000.00	1,002,700,000.00	129,463,055.96	380,163,699.00	37.9%	622,536,301.00
056305500100	Science & Technical Education Board	483,200,000.00	915,200,000.00	74,481,679.52	363,961,841.00	39.8%	551,238,159.00
056305600100	Jigawa State Scholarship Board	20,300,000.00	20,300,000.00	3,028,640.82	5,270,009.82	26.0%	15,029,990.18
056302600100	Dutse Model / Capital School	184,800,000.00	184,800,000.00	42,222,920.00	135,401,998.04	73.3%	49,398,001.96
056306000100	Jigawa State College of Education and Legal Studies	131,500,000.00	131,500,000.00	35,105,433.00	35,105,433.00	26.7%	96,394,567.00
056306100100	Institute of Information Technology	159,300,000.00	159,300,000.00	3,132,162.39	45,244,803.00	28.4%	114,055,197.00
056306300100	Islamic Education Bureau	457,000,000.00	549,000,000.00	298,239,363.00	298,239,363.00	54.3%	250,760,637.00
056306400100	Bamaina Academy	6,300,000.00	6,300,000.00	2,550,100.00	4,058,000.00	64.4%	2,242,000.00
056306500100	Jigawa State College of Remedial and Advaced Studies	30,500,000.00	30,500,000.00	15,672,000.00	24,370,000.00	79.9%	6,130,000.00
052100000000	Ministry of Health	2,501,268,000.00	2,511,268,000.00	873,652,382.00	1,619,176,824.14	64.5%	892,091,175.86
052100100100	Ministry of Health	598,500,000.00	598,500,000.00	266,496,474.00	501,274,508.00	83.8%	97,225,492.00
052100300100	Babura General Hospital	108,070,000.00	108,070,000.00	69,996,296.00	69,996,296.00	64.8%	38,073,704.00
052100400100	Birnin Kudu General Hospital	103,080,000.00	103,080,000.00	18,597,122.00	18,597,122.00	18.0%	84,482,878.00
052100500100	Birniwa General Hospital	109,400,000.00	109,400,000.00	24,837,019.84	57,256,609.00	52.3%	52,143,391.00
052100600100	Dutse General Hospital	163,000,000.00	163,000,000.00	73,391,000.00	96,627,000.00	59.3%	66,373,000,00
052100700100	Gumel General Hospital	116,450,000.00	116,450,000.00	38,391,184.00	96,610,170.00	83.0%	19,839,830.00
052100800100	Gwaram Cottage Hospital	50,500,000.00	50,500,000.00	5,807,660.00	17,577,400.00	34.8%	32,922,600.00
052100900100	Hadejia General Hospital	183,600,000.00	183,600,000.00	29,735,933.37	247,365,335.74	134.7%	63,765,335.74
052101000100	Hadejia Tuberculosis and Leprosy Hospital	7,266,000.00	7,266,000.00	5,347,000.00	5,347,000.00	73.6%	1,919,000.00
052101100100	Jahun General Hosptal	133,000,000.00	133,000,000.00	80,996,970.00	80,996,970.00	60.9%	52,003,030,00
052101200100	Kafin Hausa (Bulangu) Cottage Hospital	23,205,000.00	23,205,000.00	-	6,521,020.00	28.1%	16,683,980.00
052101300100	Kafin Hausa General Hospital	52,500,000.00	52,500,000.00	19,418,816.74	43,536,488.48	82.9%	8,963,511.52
052101400100	Kazaure General Hospital	123,000,000.00	123,000,000.00	55,425,012.75	92,911,591.92	75.5%	30,088,408.08
052101500100	Kazaure Psychiatric Hospital	6,800,000.00	6,800,000.00	874,130.00	2,438,050.00	35.9%	4,361,950.00
052101600100	Ringim General Hospital	78,600,000,00	78,600,000.00		_,, ,550.00	0.0%	78,600,000.00
052101700100	Jigawa State Agency for the Control of AIDS	1,470,000.00	1,470,000.00	758,926.71	1,195,500.00	81.3%	274,500.00
052101800100	Primary Health Care Development Agency	147,000,000.00	147,000,000.00	26,392,455.59	73,279,216.00	49.8%	73,720,784.00
052101900100	Office of the Provost College of Nursing Science	56,000,000.00	56,000,000.00	6,921,370.00	18,926,393.00	33.8%	37,073,607.00
052102000100	College of Nursing Science Birnin Kudu	74,400,000.00	84,400,000.00	-	21,519,643.00	25.5%	62,880,357.00
052102200100	College of Nursing Science Hadejia	27,800,000.00	27,800,000.00	9,826,360.00	9,826,360.00	35.3%	17,973,640.00
052102200100	College of Nursing Science Babura	33,127,000.00	33,127,000.00	-	-	0.0%	33,127,000.00
052102300100	College of Health Science and Technology Jahun	101,500,000.00	101,500,000.00	40,992,117.00	57,927,617.00	57.1%	43,572,383.00
052102500100	Rasheed Shekoni Specialist Hospital	173,000,000.00	173,000,000.00	89,336,034.00	89,336,034.00	51.6%	83,663,966.00

#### Jigawa State Government Budget Performance Report 2023 Q3 - Overhead Expenditure by Administrative Classification

Code	Adminstrative Unit	2023 Original Budget	2023 Revised Budget	2023 Q3 Performance	2023 Performance Year to Date (Q1-Q3)	% Performance Year to Date against 2023 Revised Budget	Balance (against Revised Budget)
051300000000	Ministry of Information, Youth, Sports & Culture	254,700,000.00	254,700,000.00	86,901,087.50	98,343,404.00	38.6%	156,356,596.00
051300100100	Ministry of Information Youths, Sports and Culture	46,300,000.00	46,300,000.00	14,058,921.50	22,812,216.00	49.3%	23,487,784.00
051300200100	History and Culture Bureau	9,600,000.00	9,600,000.00	2,171,500.00	2,171,500.00	22.6%	7,428,500.00
051300300100	Jigawa State Television	22,000,000.00	22,000,000.00	11,604,000.00	11,604,000.00	52.7%	10,396,000.00
051300400100	Jigawa State Broadcasting Corporation (Radio)	29,600,000.00	29,600,000.00	5,407,747.00	8,096,769.00	27.4%	21,503,231.00
051300500100	Jigawa State Printing Press	7,200,000.00	7,200,000.00	938,473.00	938,473.00	13.0%	6,261,527.00
051300700100	Jigawa State Sports Council	140,000,000.00	140,000,000.00	52,720,446.00	52,720,446.00	37.7%	87,279,554.00
053500000000	Ministry of Environment	49,800,000.00	54,500,000.00	53,437,710.49	68,435,178.49	125.6%	- 13,935,178.49
053500100100	Ministry of Environment	10,200,000.00	13,900,000.00	-	1,686,000.00	12.1%	12,214,000.00
053501600100	Jigawa State Environmental Protection Agency (JISEPA)	37,800,000.00	38,800,000.00	53,076,787.00	66,388,255.00	171.1%	- 27,588,255.00
053505600100	Alternative Energy Agency	1,800,000.00	1,800,000.00	360,923.49	360,923.49	20.1%	1,439,076.51
055100000000	Ministry of Local Government	189,900,000.00	289,900,000.00	173,439,144.00	173,439,144.00	59.8%	116,460,856.00
055100100100	Ministry Of Local Government	189,900,000.00	289,900,000.00	173,439,144.00	173,439,144.00	59.8%	116,460,856.00

## **Table 7: Capital Expenditure by Administrative Classification**

Jigawa State Government Budget Performance Report 2023 Q3 - Capital Expenditure by Administrative Classification

Advanced trace Unit						2023 Performance	% Performance Year to	Balance (against
	Code	Adminstrative Unit	2023 Original Budget	2023 Revised Budget	2023 Q3 Performance			
		Total Capital Expenditure	94.773.000.000.00	142.366.000.000.00	12.123.446.604.56	54.664.287.451.85		87.701.712.548.15
13110018100	01000000000		6,283,600,000.00	11,360,900,000.00	3,153,709,196.23			
1111010000000   Depth Commerce Office   Photograph Honorory Bureau   1.000,000.00   1.000,000.	011100000000	Government House	2,100,300,000.00	6,250,300,000.00	2,155,443,063.80	2,364,835,649.01		3,885,464,350.99
1.110000000000000000000000000000000000	011100100100	Government House	1,770,000,000.00	1,770,000,000.00	329,352,173.75	378,025,484.38	21.4%	1,391,974,515.62
	011100100200	Deputy Governor's Office						
11100000000   Sole Energy Ferningence Agency   1-2-3-3-2-4-0000   2-2-3-3-2-4-0000   2-2-3-3-2-4-0000   2-2-3-3-2-4-0000   2-2-3-3-2-4-0000   2-2-3-3-3-4-00000   2-2-3-3-3-4-00000   2-2-3-3-3-4-000000   2-2-3-3-3-4-000000   2-2-3-3-3-3-4-0000000   2-2-3-3-3-3-3-4-0000000   2-2-3-3-3-3-3-3-3-3-3-3-3-3-3-3-3-3-3-3					13,400.43	10,745,000.00		
1,140,000,0000   Office of the Secretary to the State Government					-	-		
1800010000								
Confedency & Religions Affers Department					984,586,061.43			
150,000,000   1,					-			
18.00010010   Minestry of Spices Dates			139,500,000.00					
1311000000000   1.000,000,000.00   1.000,000.000.00   0.000,000.00   0.000,000.00   0.000,000.00   0.000,000.00   0.000,000.00   0.000,000.00   0.000,000.00   0.000,000.00   0.000,000.00   0.000,000.00   0.000,000.00   0.000,000.00   0.000,000.00   0.000,000.000   0.0						-		
111200000000			900 000 000 00			68 730 549 95		
12500000000   Grice of the Nead of State Civi Service								
112000100100   Office of the Nead of State Conference   10,000,000.00   11,000,000.00   -   -   0.0%   11,000,000.00   11,000,000.00   13,00								150.600.000.00
12500109400   Directorate of Salary and Presion Administration   1.5600,000.00   1.5600,000.					-			
12500105050   Rappower Development Institute   25,000,000.00   25,000,000.00   13,000,000.00   1.000,001.00	012500100400				-			
13,4000000000	012500100500					-		
14000020010   Office of the Austlar General Local Government Audit	01400000000				13,680,071.00	61,930,071.00	33.8%	
1400030010	014000100100	Office of the State Auditor General	15,000,000.00	38,000,000.00	1,980,100.00	1,980,100.00	5.2%	36,019,900.00
104700000000	014000200100	Office of the Auditor General Local Government Audit	60,000,000.00	95,000,000.00	11,699,971.00	59,949,971.00	63.1%	35,050,029.00
13/00/10/10/10   Out   Service Commission   3,000,000.00   3,000,000.00   - 0.0%   3,000,000.00   13,000,000.00   14,000,000,000   14,000,000,000	014000300100		-			1		
1,490,000000   Local Government Service Commission   10,000,000   10	014700000000	Civil Service Commission		3,000,000.00	•			3,000,000.00
14900100100   Cocal Government Service Commission   10,000,000.00   25,000,0	014700100100							
122000000000   Economic   40,330,600,000.00   70,633,600,000.00   4,205,000.00   10,114,477.08   1.5%   5,737,755,522.92   12250000000   Ministry of Agriculture & Natural Resources   1,235,600,000.00   1,505,600,000.00   41,005,000.00   12,005,000.00   2,8%   1,461,955,000.00   1,205,000.00   1,005,000.					-	-		
221500000000						-		
12530000000								
22150101010   Jagawa State Agricultural Research Institute								
1215112001000   3gawa State Agricultural & Rural Development Authority								
232511500100   Farmers And Herstman Board   330,000,000,000   330,000,000,000   3,200,000,000   3,200,000,000   3,800,000,000,000   3,800,000,000,000   3,800,000,000,000   3,800,000,000,000   3,800,000,000,000   3,800,000,000,000   3,800,000,000,000   3,800,000,000,000   3,800,000,000,000   3,800,000,000,000   3,800,000,000,000   3,800,000,000,000   3,800,000,000,000   3,800,000,000   3,800,000,000,000   3,80					-			
122000000000   Ministry of Finance					3 300 000 00			
122001010100   Ministry of Finance								
122200000000								
12380000000   Ministry of Budget and Economic Planning   338,500,000.00   462,500,000.00   20,560,000.00   4.4%   441,940,000.00					-	-		
123800100100   Ministry of Budget and Economic Planning   373,500,000.00   397,500,000.00	023800000000				20,560,000,00	20,560,000.00		
122800200100   130awa State Bureau of Statistics   5,000,000.00   65,000,000.00   20,560,000	023800100100					-	0.0%	
2,578,200,000.00   2,668,200,000.00   490,477,902.38   515,974,301.91   19.3%   2,152,225,698.09	023800200100		65,000,000.00	65,000,000.00	20,560,000.00	20,560,000.00	31.6%	44,440,000.00
Mineral Resources Development Agency	022200000000	Ministry Of Commerce, Industries and Co-operatives	2,714,550,000.00	2,804,550,000.00	491,218,902.38	527,659,381.91	18.8%	
State Investment Promotion Agency   91,850,000.00   91,850,000.00   741,000.00   741,000.00   0.8%   91,109,000.00     1,374,000,000.00   1,374,000,000.00   1,374,000,000.00   1,374,000,000.00     1,374,000,000.00   1,374,000,000.00   1,374,000,000.00   1,374,000,000.00     1,374,000,000.00   1,374,000,000.00   219,184,000.00   24,9%   1,031,816,000.00     1,031,816,000.00   1,374,000,000.00   1,374,000,000.00   1,374,000,000.00     1,374,000,000.00   1,374,000,000.00   219,184,000.00   24,9%   1,031,816,000.00     1,031,816,000.00   1,374,000,000.00   1,374,000,000.00   24,9%   1,031,816,000.00     1,031,816,000.00   1,374,000,000.00   1,374,000,000.00   342,184,000.00   24,9%   1,031,816,000.00     1,031,816,000.00   1,374,000,000.00   342,184,000.00   24,9%   1,031,816,000.00     1,031,816,000.00   24,9%   1,031,816,000.00     1,031,816,000.00   24,9%   1,031,816,000.00     1,031,816,000.00   24,9%   1,031,816,000.00     1,031,816,000.00   34,184,000.00   34,184,000.00     1,031,816,000.00   34,184,000.00   34,184,000.00     1,031,816,000.00   34,184,000.00   34,184,000.00     1,031,816,000.00   34,184,000.00   34,184,000.00     1,031,816,000.00   34,184,000.00   34,184,000.00     1,031,816,000.00   34,184,000.00   34,184,000.00     1,031,816,000.00   34,184,000.00   34,184,000.00     1,031,816,000.00   34,184,000.00   34,184,000.00     1,031,816,000.00   34,184,000.00   34,184,000.00     1,031,816,000.00   34,184,000.00   34,184,000.00     1,031,816,000.00   34,184,000.00   34,184,000.00     1,031,816,000.00   34,184,000.00   34,184,000.00     1,000,000.00   34,184,000.00   34,184,000.00     1,031,816,000.00   34,184,000.00   34,184,000.00     1,031,816,000.00   34,184,000.00   34,184,000.00     1,031,816,000.00   34,184,000.00     1,031,816,000.00   34,184,000.00     1,031,816,000.00   34,184,000.00     1,031,816,000.00   34,184,000.00     1,031,816,000.00   34,184,000.00     1,031,816,000.00   34,184,000.00     1,031,816,000.00     1,031,814,000.00     1,031,814,000.00     1,031,814,000.00     1,031,814	022200100100	Ministry of Commerce, Industries and Co-operatives	2,578,200,000.00		490,477,902.38			2,152,225,698.09
1,087,000,000.00   1,374,000,000.00   1,374,000,000.00   219,184,000.00   342,184,000.00   24.9%   1,031,816,00.00.00     1,087,000,000.00   1,374,000,000.00   1,374,000,000.00   219,184,000.00   342,184,000.00   24.9%   1,031,816,00.00.00     1,087,000,000.00   1,087,000,000.00   1,087,000,000.00   219,184,000.00   342,184,000.00   24.9%   1,031,816,00,00.00     1,087,000,000.00   1,087,000,000.00   1,087,000,000.00   219,184,000.00   342,184,000.00   24.9%   1,031,816,00,00.00     1,087,000,000.00   219,184,000.00   342,184,000.00   24.9%   1,031,816,00,00.00     1,087,000,000.00   219,184,000.00   342,184,000.00   24.9%   1,031,816,00,00.00     1,087,000,000.00   219,184,000.00   219,184,000.00   24.9%   1,031,816,00,00.00     1,087,000,000.00   219,184,000.00   219,184,000.00   24.9%   1,031,816,00,00.00     1,087,000,000.00   219,184,000.00   219,184,000.00   24,9%   1,031,816,00,00.00     1,087,000,000.00   219,184,000.00   219,184,000.00   24,9%   1,031,816,00,00.00     1,087,000,000.00   219,184,000.00   219,184,000.00   24,9%   1,031,816,00,00.00     1,087,000,000.00   219,184,000.00   219,184,000.00   24,9%   1,031,816,000.00     1,087,000,000.00   219,184,000.00   219,184,000.00   28,266,711,436.07     1,087,000,000.00   219,184,00	022200200100							
1,087,000,000.00   1,374,000,000.00   2,19,184,000.00   24,9%   1,031,816,000.00   2,19,184,000.00   24,9%   1,031,816,000.00   2,19,184,000.00   24,9%   1,031,816,000.00   2,19,184,000.00   2,19,184,000.00   2,19,184,000.00   2,19,184,000.00   2,19,184,000.00   2,19,184,000.00   2,19,184,000.00   2,19,184,000.00   2,19,184,000.00   2,19,184,000.00   2,19,184,000.00   2,19,184,000.00   2,19,184,000.00   2,19,184,000.00   2,19,184,000.00   2,19,184,000.00   2,19,184,000.00   2,19,184,000.00   2,19,184,000.00   3,19,100,000.00   3,19,100,000.00   3,19,100,000.00   3,19,100,000.00   3,19,100,000.00   3,19,100,000.00   3,19,100,000.00   3,19,100,000.00   3,19,100,000.00   3,19,100,000.00   3,19,100,000.00   3,19,100,100.00   3,100,100,100   3,100,100.00   3,100,100,100   3,100,100.00   3,100,100,100   3,100,100.00   3,100,100,100   3,100,100.00   3,100,100,100   3,100,100.00   3,100,100.00   3,100,100.00   3,100,100.00   3,100,100.00   3,100,100.00   3,100,100.00   3,100,100.00   3,100,100.00   3,100,100.00   3,100,100.00   3,100,100.00   3,1								
D2340000000								
13,891,500,000.00   37,510,500,000.00   3,852,584,874.20   22,655,574,193.38   60.4%   14,854,925,806.62   12340040100   31gawa Radas Maintenance Agency   5,600,000,000.00   7,608,000,000.00   - 5,005,788,098.15   66.6%   2,542,211,901.85   60.23400800100   Rural Electricity Board   1,445,000,000.00   1,608,000,000.00   135,805,109.85   545,349,144.54   34.0%   1,549,685.46   2340090100   Fire Service Directorate   318,000,000.00   318,000,000.00   318,000,000.00   - 0.0%   318,000,000.00   135,805,109.85   545,349,144.54   34.0%   1,649,685.46   348,000,000.00   318,000,000.00   318,000,000.00   - 0.0%   3								
1,23400400100   1,2340080010								
1,445,000,000.00   1,605,000,000.00   135,805,109.85   545,349,144.54   34.0%   1,059,650,855.46   318,000,000.00   318,000,000,000   318,000,000,000   318,000,000,000,000,000,000,000,000,000,0					3,852,584,874.20			
18,000,000.00   18,000,000.0					135 005 100 05			
2025200000000         Ministry Of Water Resources         6,351,710,000.00         7,816,710,000.00         239,936,488.86         2,527,458,490.36         32.3%         5,289,251,590.64           202520100100         Ministry Of Water Resources         596,260,000.00         621,260,000.00         - 144,321,881.69         23.2%         476,938,118.31           202521020010         Jigawa state Water Board         597,000,000.00         1,977,000,000.00         15,719,463.78         253,420,709.65         17.2%         1,223,379,290.35           2025210300100         Rural Water Supply and Sanitation Agency         2,544,210,000.00         2,544,210,000.00         64,901,527.18         174,569,698.27         6.9%         2,369,640,301.73           2025210400100         Small Town Water Supply Agency         2,254,240,000.00         3,174,240,000.00         159,315,497.90         1,955,146,000.75         61.6%         1,219,093,793.20           20260000000         Ministry Of Land , Housing, Urban & Regional Development         1,383,440,000.00         13,884,861.00         332,756,487.94         24.1%         1,051,683,512.06           2026000200100         Ministry of Lands, Housing, Urban & Regional Planning Development         438,367,000.00         438,367,000.00         -         40,545,625.00         9.2%         397,821,375.00           2026000200100         Urban Development Boa					135,805,109.85	545,349,144.54		
D2521020100					230 036 488 06 -	2 527 458 400 26		
1,223,579,290.35   1,223,579,290.35   1,223,579,290.35   1,223,579,290.35   1,223,579,290.35   1,223,579,290.35   1,223,579,290.35   1,223,579,290.35   1,223,579,290.35   1,223,579,290.35   1,223,579,290.35   1,223,579,290.35   1,223,579,290.35   1,223,100.00								
2025210300100         Rural Water Supply and Sanitation Agency         2,544,210,000.00         2,544,210,000.00         64,901,527.18         174,569,698.27         6,9%         2,369,640,301.73           2025210400100         Small Town Water Supply Agency         2,254,240,000.00         3,174,240,000.00         159,315,497.90         1,955,146,200.75         61.6%         1,219,093,793.21           20260000000         Ministry Of Land, Housing, Urban & Regional Development         1,383,444,000.00         13,884,440,000.00         332,756,487.94         24.1%         1,509,883,512.06           202600010100         Ministry of Lands, Housing, Urban & Regional Planning Development         438,367,000.00         438,367,000.00         -         40,545,625.00         9.2%         397,821,375.00           2026000200100         Jigawa State Housing Authority         451,000,000.00         451,000,000.00         -         269,645,971.75         59.8%         181,354,028.25           202600030100         Urban Development Board         94,073,000.00         94,073,000.00         13,584,861.00         13,584,861.00         14.4%         80,488,139.00								
22510400100   Small Town Water Supply Agency   2,254,240,000.00   3,174,240,000.00   159,315,497.90   1,955,146,200.75   61.6%   1,219,093,799.25	025210200100							
D26000000000         Ministry Of Land , Housing, Urban & Regional Development         1,383,440,000.00         1,383,440,000.00         13,584,861.00         332,756,487.94         24.1%         1,050,683,512.06           026000100100         Ministry of Lands, Housing, Urban & Regional Planning Development         438,367,000.00         -         40,545,625.00         9.2%         397,821,375.00           026000200100         Jigawa State Housing Authority         451,000,000.00         -         269,645,971.75         59.8%         181,354,028.25           026000300100         Urban Development Board         94,073,000.00         94,073,000.00         13,584,861.00         13,584,861.00         14.4%         80,488,139.00	025210300100							
02600010010         Ministry of Lands, Housing, Urban & Regional Planning Development         438,367,000.00         438,367,000.00         -         40,545,625.00         9.2%         397,821,375.00           026000200100         Jigawa State Housing Authority         451,000,000.00         451,000,000.00         -         269,645,971.75         59.8%         181,354,028.25           026000300100         Urban Development Board         94,073,000.00         94,073,000.00         13,584,861.00         13,584,861.00         14.4%         80,488,139.00	026000000000							
02600020100         Jigawa State Housing Authority         451,000,000.00         451,000,000.00         -         269,645,971.75         59.8%         181,354,028.25           026000300100         Urban Development Board         94,073,000.00         94,073,000.00         13,584,861.00         13,584,861.00         14.4%         80,488,139.00	026000100100				-			
026000300100 Urban Development Board 94,073,000.00 94,073,000.00 13,584,861.00 14.4% 80,488,139.00	026000200100				-			
D26000400100 Dutse Capital Development Authority (DCDA) 400,000,000.00 400,000,000.00 - 8,980,030.19 2.2% 391,019,969.81	026000300100				13,584,861.00			
	026000400100	Dutse Capital Development Authority (DCDA)	400,000,000.00	400,000,000.00	-	8,980,030.19	2.2%	391,019,969.81

Jigawa State Government Budget Performance Report 2023 Q3 - Capital Expenditure by Administrative Classification

Code	Adminstrative Unit	2023 Original Budget	2023 Revised Budget	2023 Q3 Performance	2023 Performance Year to Date (Q1-Q3)	% Performance Year to Date against 2023 Revised Budget	Balance (against Revised Budget)
03000000000	Law & Justice	1,318,100,000.00	1,709,100,000.00	131,064,556.34	163,315,093.84	9.6%	1,545,784,906.16
031800000000	Judiciary	1,272,600,000.00	1,614,600,000.00	128,010,556.34	160,261,093.84	9.9%	1,454,338,906.16
031800500100	High Court of Justice	360,300,000.00	586,100,000.00	116,776,504.28	116,776,504.28	19.9%	469,323,495.72
031800600100	Sharia Court of Appeal	892,300,000.00	892,300,000.00	11,234,052.06	11,234,052.06	1.3%	881,065,947.94
031801100100	Judicial Service Commission	20,000,000.00	136,200,000.00	-	32,250,537.50	23.7%	103,949,462.50
032600000000	Ministry of Justice	45,500,000.00	94,500,000.00	3,054,000.00	3,054,000.00	3.2%	91,446,000.00
032600100100	Ministry of Justice	35,500,000.00	35,500,000.00	3,054,000.00	3,054,000.00	8.6%	32,446,000.00
032600200100	Justice Sector and Law Reform Commission	10,000,000.00	10,000,000.00	-	-	0.0%	10,000,000.00
032600300100	Jigawa State Anti-Corruption Commission	-	49,000,000.00		-	0.0%	49,000,000.00
050000000000	Social	46,840,700,000.00	58,662,400,000.00	2,021,593,615.70	16,258,958,050.55	27.7%	42,403,441,949.45
051400000000	Ministry of Women Affairs	3,038,549,000.00	3,038,549,000.00	•	8,900,000.00	0.3%	3,029,649,000.00
051400100100	Ministry of Women Affairs & Social Development	1,054,249,000.00	1,054,249,000.00		8,900,000.00	0.8%	1,045,349,000.00
051400200100	Jigawa State Rehabilitation Board	1,984,300,000.00	1,984,300,000.00	-	-	0.0%	1,984,300,000.00
051700000000	Ministry of Basic Education	10,511,080,000.00	12,039,080,000.00	180,691,657.38	1,842,333,795.43	15.3%	10,196,746,204.57
051700100100	Ministry of Basic Education	-	1,528,000,000.00		-	0.0%	1,528,000,000.00
051701000100	Agency for Mass Education	199,440,000.00	199,440,000.00	-	1,620,000.00	0.8%	197,820,000.00
051701100100	Nomadic Education Agency	239,640,000.00	239,640,000.00	19,256,671.87	91,430,195.03	38.2%	148,209,804.97
051701200100	Library Board	40,600,000.00	40,600,000.00	-	-	0.0%	40,600,000.00
051700300100	State Universal Basic Education Board	10,031,400,000.00	10,031,400,000.00	161,434,985.51	1,749,283,600.40	17.4%	8,282,116,399.60
056300000000	Ministry of Higher Education, Science & Technology	12,755,351,000.00	16,828,351,000.00	868,710,872.98	5,925,223,817.32	35.2%	10,903,127,182.68
056300100100	Ministry of Higher Education, Science & Technology	2,122,900,000.00	3,512,900,000.00	95,134,675.01	1,830,074,449.23	52.1%	1,682,825,550.77
056300100200	State Educational Inspectorate & Monitoring Unit	25,000,000.00	25,000,000.00	-	-	0.0%	25,000,000.00
056301800100	Jigawa State Polytechnic	1,145,710,000.00	1,235,710,000.00	27,215,178.41	29,366,326.51	2.4%	1,206,343,673.49
056301800200	Bilyaminu Usman Polytechnic Hadejia	728,680,000.00	728,680,000.00	-	139,370,698.90	19.1%	589,309,301.10
056301900100	Jigawa State College of Education	126,500,000.00	126,500,000.00	-	-	0.0%	126,500,000.00
056302100100	Sule Lamido University	3,878,444,000.00	5,832,444,000.00	-	2,247,718,017.09	38.5%	3,584,725,982.91
056305500100	Science & Technical Education Board	375,010,000.00	645,010,000.00	65,578,956.20	428,352,582.47	66.4%	216,657,417.53
056305600100	Jigawa State Scholarship Board	2,679,000,000.00	2,679,000,000.00	484,075,099.59	1,036,212,631.59	38.7%	1,642,787,368.41
056302600100	Dutse Model / Capital School	76,684,000.00	95,684,000.00	44,000,000.00	44,000,000.00	46.0%	51,684,000.00
056306000100	Jigawa State College of Education and Legal Studies	678,712,000.00	728,712,000.00	7,208,605.85	15,847,041.25	2.2%	712,864,958.75
056306100100	Institute of Information Technology	325,200,000.00	425,200,000.00	-	8,783,712.36	2.1%	416,416,287.64
056306300100	Islamic Education Bureau	361,000,000.00	561,000,000.00	20,803,498.92	20,803,498.92	3.7%	540,196,501.08
056306400100	Bamaina Academy	73,000,000.00	73,000,000.00	-	-	0.0%	73,000,000.00
056306500100	Jigawa State College of Remedial and Advaced Studies	159,511,000.00	159,511,000.00	124,694,859.00	124,694,859.00	78.2%	34,816,141.00
052100000000	Ministry of Health	14,832,864,000.00	19,147,864,000.00	685,034,687.19	7,725,223,092.89	40.3%	11,422,640,907.11
052100100100	Ministry of Health	10,710,864,000.00	14,649,864,000.00	675,441,428.23	6,714,159,462.25	45.8%	7,935,704,537.75
052101700100	Jigawa State Agency for the Control of AIDS	50,000,000.00	50,000,000.00	-	3,760,000.00	7.5%	46,240,000.00
052101800100	Primary Health Care Development Agency	4,062,000,000.00	4,438,000,000.00	9,593,258.96	1,007,303,630.64	22.7%	3,430,696,369.36
052102500100	Rasheed Shekoni Specialist Hospital	10,000,000.00	10,000,000.00	-	-	0.0%	10,000,000.00
05130000000	Ministry of Information, Youth, Sports & Culture	509,006,000.00	509,006,000.00	692,948.86	7,074,030.86	1.4%	501,931,969.14
051300100100	Ministry of Information Youths, Sports and Culture	140,000,000.00	140,000,000.00	-	-	0.0%	140,000,000.00
051300200100	History and Culture Bureau	20,500,000.00	20,500,000.00		-	0.0%	20,500,000.00
051300300100	Jigawa State Television	56,506,000.00	56,506,000.00	692,948.86	692,948.86	1.2%	55,813,051.14
051300400100	Jigawa State Broadcasting Corporation (Radio)	32,000,000.00	32,000,000.00		6,381,082.00	19.9%	25,618,918.00
051300500100	Jigawa State Printing Press	30,000,000.00	30,000,000.00	-	-	0.0%	30,000,000.00
051300700100	Jigawa State Sports Council	230,000,000.00	230,000,000.00	-	-	0.0%	230,000,000.00
053500000000	Ministry of Environment	5,152,850,000.00	7,058,550,000.00	281,963,449.29	745,703,314.05	10.6%	6,312,846,685.95
053500100100	Ministry of Environment	4,872,150,000.00	6,758,850,000.00	273,720,477.58	737,460,342.34	10.9%	6,021,389,657.66
053501600100	Jigawa State Environmental Protection Agency (JISEPA)	39,000,000.00	58,000,000.00	-,:, 150		0.0%	58,000,000.00
053505600100	Alternative Energy Agency	241,700,000.00	241,700,000.00	8,242,971.71	8,242,971.71	3.4%	233,457,028.29
05510000000	Ministry of Local Government	41,000,000.00	41,000,000.00	4,500,000.00	4,500,000.00	11.0%	36,500,000.00
055100100100	Ministry Of Local Government	41,000,000.00	41,000,000.00	4,500,000.00	4,500,000.00	11.0%	36,500,000.00

## **Table 8: Other Expenditure by Administrative Classification**

Jigawa State Government Budget Performance Report 2023 Q3 - Other Expenditure by Administrative Classification

Code	Adminstrative Unit	2023 Original Budget	2023 Revised Budget	2023 Q3 Performance	2023 Performance Year to Date (Q1-Q3)	% Performance Year to Date against 2023 Revised Budget	Balance (against Revised Budget)
	Total Other Expenditure	6,539,579,000.00	6,773,279,000.00	3,611,808,700.56	7,517,393,624.35	<u>111.0%</u>	- 744,114,624.35
010000000000	Administrative	548,959,000.00	780,659,000.00	72,454,458.00	1,233,672,998.41	158.0%	- 453,013,998.41
011100000000	Government House	202,300,000.00	202,300,000.00	59,670,710.00	67,270,710.00	33.3%	135,029,290.00
011100100100 011100100200	Government House	112,000,000.00	112,000,000.00	51,165,710.00	51,165,710.00	45.7%	60,834,290.00
011100100200	Deputy Governor's Office State Emergency Management Agency	300,000.00	300,000.00	8,505,000.00	16,105,000,00	0.0% 17.9%	300,000.00 73,895,000.00
016100000000	Office of the Secretary to the State Government	315,100,000.00	535,800,000.00	8,505,000.00	1,140,146,355.00	212.8%	- <b>604,346,355.00</b>
016100100100	Office of the SSG Admin & Finance Directorate	315,100,000.00	535,800,000.00	_	1,140,146,355.00	212.8%	- 604.346.355.00
011200000000	State House of Assembly	8,000,000,00	8,000,000,00	4.738.748.00	4,938,748.00	61.7%	3,061,252,00
011200300100	State House of Assembly	8,000,000.00	8,000,000.00	4,738,748.00	4,938,748.00	61.7%	3,061,252.00
012500000000	Office of the Head of State Civil Service	10,100,000.00	10,100,000.00	4,395,000.00	4,395,000.00	43.5%	5,705,000.00
012500100100	Office of the Head of State Civil Service	10,100,000.00	10,100,000.00	4,395,000.00	4,395,000.00	43.5%	5,705,000.00
01400000000	Office of the Auditor General	10,159,000.00	20,559,000.00	2,725,000.00	14,127,185.41	68.7%	6,431,814.59
014000100100	Office of the State Auditor General	400,000.00	800,000.00	15,000.00	15,000.00	1.9%	785,000.00
014000200100 014000300100	Office of the Auditor General Local Government Audit	8,759,000.00 1,000,000.00	18,759,000.00 1,000,000.00	2,710,000.00	14,112,185.41	75.2% 0.0%	4,646,814.59 1,000,000,00
01490000000	Audit Service Commission  Local Government Service Commission	3,300,000.00	3,900,000.00	925,000.00	2,795,000.00	71.7%	1,105,000.00
014900100100	Local Government Service Commission	3,300,000.00	3,900,000.00	925,000.00	2,795,000.00	71.7%	1,105,000.00
02000000000	Economic Service Commission	5,956,030,000.00	5,958,030,000.00	3,535,811,702.56	6,277,308,185.94	105.4%	- 319,278,185.94
021500000000	Ministry of Agriculture & Natural Resources	400,000.00	400,000.00	-	-	0.0%	400,000.00
021500100100	Ministry of Agriculture & Natural Resources	400,000.00	400,000.00	-	-	0.0%	400,000.00
022000000000	Ministry of Finance	5,954,000,000.00	5,954,000,000.00	3,535,479,702.56	6,274,971,185.94	105.4%	- 320,971,185.94
022000100100	Ministry of Finance	900,000,000.00	900,000,000.00	17,450,000.00	237,310,382.30	26.4%	662,689,617.70
022000700100	Office of the Accountant General	54,000,000.00	54,000,000.00	13,334,670.00	40,004,010.00	74.1%	13,995,990.00
022000700200	Treasury Department (Stabilization Fund Provision)	200,000,000.00	200,000,000.00	46,250,000.01	138,750,000.03	69.4%	61,249,999.97
022000200100	Debt Management Unit	4,800,000,000.00	4,800,000,000.00	3,458,445,032.55	5,858,906,793.61	122.1%	- 1,058,906,793.61
<b>02380000000</b> 023800100100	Ministry of Budget and Economic Planning  Ministry of Budget and Economic Planning	180,000.00 100,000.00	<b>2,180,000.00</b> 2,100,000,00	-	1,755,000.00 1,755,000.00	<b>80.5%</b> 83.6%	<b>425,000.00</b> 345,000.00
023800100100	Jigawa State Bureau of Statistics	80,000.00	2,100,000.00		1,755,000.00	0.0%	80,000.00
02270000000	Jigawa State Agency for Youth Empowerment and Employment	350,000.00	350,000.00	_	_	0.0%	350,000.00
022700100100	Jigawa State Youth Empowerment and Employment	350,000.00	350,000.00	-	-	0.0%	350,000.00
023400000000	Ministry of Works & Transport	50,000.00	50,000.00	-	20,000.00	40.0%	30,000.00
023400100100	Ministry of Works & Transport	50,000.00	50,000.00	-	20,000.00	40.0%	30,000.00
025200000000	Ministry Of Water Resources	400,000.00	400,000.00	20,000.00	150,000.00	37.5%	250,000.00
025200100100	Ministry of Water Resources	200,000.00	200,000.00		100,000.00	50.0%	100,000.00
025210400100	Small Town Water Supply Agency	200,000.00	200,000.00	20,000.00	50,000.00	25.0%	150,000.00
<b>02600000000</b> 026000200100	Ministry Of Land , Housing, Urban & Regional Development  Jigawa State Housing Authority	<b>650,000.00</b> 250,000,00	<b>650,000.00</b> 250,000.00	<b>312,000.00</b> 219,000.00	<b>412,000.00</b> 219,000.00	<b>63.4%</b> 87.6%	<b>238,000.00</b> 31,000.00
026000400100	Dutse Capital Development Authority (DCDA)	400,000.00	400,000.00	93,000.00	193,000.00	48.3%	207,000.00
03000000000	Law & Justice	2,000,000.00	2,000,000.00	770,000.00	770,000.00	38.5%	1,230,000.00
031800000000	Judiciary	2,000,000.00	2,000,000.00	770,000.00	770,000.00	38.5%	1,230,000.00
031800500100	High Court of Justice	1,000,000.00	1,000,000.00	400,000.00	400,000.00	40.0%	600,000.00
031800600100	Sharia Court of Appeal	1,000,000.00	1,000,000.00	370,000.00	370,000.00	37.0%	630,000.00
050000000000	Social	32,590,000.00	32,590,000.00	2,772,540.00	5,642,440.00	17.3%	26,947,560.00
051400000000	Ministry of Women Affairs	870,000.00	870,000.00	-	2,000,000.00	229.9%	- 1,130,000.00
051400100100	Ministry of Women Affairs & Social Development	70,000.00	70,000.00	-	2,000,000.00	2857.1%	- 1,930,000.00
051400200100 <b>051700000000</b>	Jigawa State Rehabilitation Board  Ministry of Basic Education	800,000.00 <b>100,000.00</b>	800,000.00 <b>100,000.00</b>	-	-	0.0% <b>0.0%</b>	800,000.00 <b>100,000.00</b>
051701000100	Agency for Mass Education	100,000.00	100,000.00	-	-	0.0%	100,000.00
056300000000	Ministry of Higher Education, Science & Technology	28,000,000.00	28,000,000.00	1,919,540.00	2,789,440.00	10.0%	25,210,560.00
056300100100	Ministry of Higher Education, Science & Technology	1,000,000.00	1,000,000.00	-	-,, 55, . 10.00	0.0%	1,000,000.00
056300100200	State Educational Inspectorate & Monitoring Unit	350,000.00	350,000.00	135,000.00	150,000.00	42.9%	200,000.00
056301800100	Jigawa State Polytechnic	13,950,000.00	13,950,000.00	-	-	0.0%	13,950,000.00
056301900100	Jigawa State College of Education	700,000.00	700,000.00	619,400.00	700,000.00	100.0%	
056302100100	Sule Lamido University	10,000,000.00	10,000,000.00	955,140.00	1,639,440.00	16.4%	8,360,560.00
056306000100	Jigawa State College of Education and Legal Studies	1,500,000.00	1,500,000.00	210,000,00	200.000.00	0.0%	1,500,000.00
056306500100 <b>052100000000</b>	Jigawa State College of Remedial and Advaced Studies  Ministry of Health	500,000.00 <b>1,450,000.00</b>	500,000.00 <b>1,450,000.00</b>	210,000.00 <b>300,000.00</b>	300,000.00 <b>300,000.00</b>	60.0% <b>20.7%</b>	200,000.00 <b>1,150,000.00</b>
05210000000	Babura General Hospital	450,000.00	450,000.00	300,000.00	300,000.00	66.7%	150,000.00
052102500100	Rasheed Shekoni Specialist Hospital	1,000,000.00	1,000,000.00	300,000.00	500,000.00	0.0%	1,000,000.00
05130000000	Ministry of Information, Youth, Sports & Culture	1,470,000.00	1,470,000.00	553,000.00	553,000.00	37.6%	917,000.00
051300100100	Ministry of Information Youths, Sports and Culture	1,070,000.00	1,070,000.00	553,000.00	553,000.00	51.7%	517,000.00
051300400100	Jigawa State Broadcasting Corporation (Radio)	400,000.00	400,000.00		-	0.0%	400,000.00
053500000000	Ministry of Environment	200,000.00	200,000.00	-	-	0.0%	200,000.00
053501600100	Jigawa State Environmental Protection Agency (JISEPA)	200,000.00	200,000.00	-	-	0.0%	200,000.00
055100000000	Ministry of Local Government	500,000.00	500,000.00	-	-	0.0%	500,000.00
055100100100	Ministry Of Local Government	500,000.00	500,000.00	-	-	0.0%	500,000.00

# 2.E Expenditure by Economic Classification

## **Table 9: Total Expenditure by Economic Classification**

Jigawa State Government Budget Performance Report 2023 Q3 - Total Expenditure by Economic Classification

Code	Economic	2023 Original Budget	2023 Revised Budget	2023 Q3 Performance	2023 Performance	% Performance Year to Date against 2023	Balance (against
-			-	•	Year to Date (Q1-Q3)	Revised Budget	Revised Budget)
_	Total Expenditure	185,075,000,000.00	242,775,000,000.00	38,375,092,773.17	118,147,533,278.45	48.7%	124,627,466,721.55
2	EXPENDITURES	<u></u>	242,775,000,000.00	<u>38,375,092,773.17</u>	<u>118,147,533,278.45</u>	<u>48.7%</u>	124,627,466,721.55
21	Personnel Cost	<u>57,120,000,000.00</u>	<u>58,713,300,000.00</u>	13,745,249,822,20	<u>37,217,346,130.59</u>	<u>63.4%</u>	21,495,953,869,41
2101	SALARY	19,374,026,000.00	19,461,326,000.00	5,079,269,459.47	13,846,348,244.22	71.1%	5,614,977,755.78
210101	Salaries and Wages	19,374,026,000.00	19,461,326,000.00	5,079,269,459.47	13,846,348,244.22	71.1%	5,614,977,755.78
21010101 21010102	Salary	19,124,442,000.00 98,644,000.00	19,144,442,000.00 98,844,000.00	5,051,983,721.01 11,516,257.55	13,709,063,344.35 31,809,292.75	71.6% 32.2%	5,435,378,655.65 67,034,707.26
21010102	Overtime Payments  Consolidated Revenue Fund Charges - Salaries	150,732,000.00	217,832,000.00	15,769,480.92	105,475,607.13	32.2% 48.4%	112,356,392.88
21010103	Salary Arrears	208,000.00	208,000.00	15,769,460.92	105,475,607.13	0.0%	208,000.00
21010104 2102	ALLOWANCES AND SOCIAL CONTRIBUTION	36,231,700,000.00	<i>37,741,134,370.00</i>	8,436,998,342.40	22,921,695,661.56	60.7%	14,819,438,708.44
210201	ALLOWANCES AND SOCIAL CONTRIBUTION	34,616,042,000.00	35,125,476,370.00	8,065,729,221.08	22,921,093,001.30	62.8%	13,054,101,876.79
210201	Transport Allowance	2,357,790,000.00	2,357,790,000.00	530,042,341.26	1,561,595,585.37	66.2%	796,194,414.63
21020103	Rent Supplement	3,689,067,000.00	3,688,067,000.00	908,160,509.78	2,670,135,763.79	72.4%	1,017,931,236.21
21020104	Meal Subsidy	1,019,526,000.00	1,019,526,000.00	231,101,977.65	697,486,782.88	68.4%	322,039,217.12
21020105	Utility Allowance	845,378,000.00	845,078,000.00	197,920,979.53	581,944,706.66	68.9%	263,133,293.34
21020107	Entertainment	110,483,000.00	110,183,000.00	22,670,097.72	64,201,244.45	58.3%	45,981,755.55
21020107	Peculiar Allownance	597,519,000.00	597,519,000.00	155,521,075.12	465,048,171.41	77.8%	132,470,828.59
21020109	Leave Transport Grant	1,345,134,000.00	1,345,134,000.00	328,483,408.02	977,415,800.41	72.7%	367,718,199.59
21020110	Overtime	9,795,000.00	9,795,000.00	-	-	0.0%	9,795,000.00
21020111	In-lieu of Overtime / Agency Allowance	61,117,000.00	61,117,000.00	11,327,638.40	34,229,831.38	56.0%	26,887,168.62
21020112	Inducement Allowance	4,070,359,000.00	4,068,359,000.00	1,021,133,050.14	3,037,561,324.76	74.7%	1,030,797,675.25
21020113	Hazard / Hardship Allowance	646,194,000.00	646,994,000.00	152,331,547.85	356,740,870.78	55.1%	290,253,129.22
21020114	Board Members Allowance	86,055,000.00	116,755,000.00	9,645,525.00	36,930,525.00	31.6%	79,824,475.00
21020115	Journal Allowance	22,489,000.00	22,489,000.00	1,677,923.84	5,023,042.80	22.3%	17,465,957.21
21020116	Academic Allowance	95,936,000.00	95,936,000.00		-	0.0%	95,936,000.00
21020117	Domestic Staff Allowance	687,938,000.00	687,638,000.00	135,461,659.86	381,315,227.43	55.5%	306,322,772.57
21020118	Personal Assistant Allowance	66,016,000.00	89,266,000.00	15,323,996.91	43,360,198.24	48.6%	45,905,801.76
21020119	Call Duty Allowance	402,595,000.00	402,595,000.00	66,517,203.94	216,812,150.61	53.9%	185,782,849.39
21020120	Shift Duty Allowance	533,552,000.00	533,552,000.00	123,230,369.46	251,575,998.62	47.2%	281,976,001.38
21020121	Student / Trainee Allowance	124,406,000.00	124,406,000.00	33,480,292.50	84,545,952.50	68.0%	39,860,047.50
21020122	Motor Vehicle Maintenance Allowance	223,198,000.00	227,498,000.00	26,261,957.51	78,004,557.88	34.3%	149,493,442.12
21020123	Constituency Allowance	28,936,000.00	28,936,000.00	5,773,220.01	18,878,076.45	65.2%	10,057,923.55
21020124	Newspaper Allowance	50,827,000.00	50,827,000.00	11,869,003.57	33,155,132.90	65.2%	17,671,867.10
21020125	Accommodation Allowance	29,992,000.00	29,992,000.00	5,133,397.30	10,949,358.74	36.5%	19,042,641.26
21020126	Members Recess Allowance	4,053,000.00	4,053,000.00	10,590.00	21,180.00	0.5%	4,031,820.00
21020127	Players Monthly Allowance	53,760,000.00	53,760,000.00	=	-	0.0%	53,760,000.00
21020128	Rural Posting Allowance	1,476,525,000.00	1,476,525,000.00	30,354,649.79	89,000,935.69	6.0%	1,387,524,064.31
21020129	Contract Addition Allowance	41,531,000.00	41,531,000.00	3,474,047.64	12,100,089.74	29.1%	29,430,910.26
21020130	Locum / Visiting Lecturers Allowance	163,350,000.00	364,350,000.00	83,890,441.13	256,275,716.92	70.3%	108,074,283.09
21020132	Hisbah & Council of Ulama Allowance	25,230,000.00	25,230,000.00	5,799,000.00	17,397,000.00	69.0%	7,833,000.00
21020133	Security Allowance	39,439,000.00	39,439,000.00	7,585,962.01	23,214,430.93	58.9%	16,224,569.08
21020134	Allowance for Committee Chairmen (House of Assembly)	2,131,000.00	2,131,000.00	550,833.24	1,090,865.83	51.2%	1,040,134.17
21020135	Midwifery Service Scheme Allowance	90,100,000.00	90,100,000.00	42,332,000.00	64,612,000.00	71.7%	25,488,000.00
21020136	Responsibility Allowance	160,183,000.00	159,983,000.00	21,298,019.17	59,215,101.34	37.0%	100,767,898.66
21020137	Medical Allowance	2,880,673,000.00	2,901,473,000.00	653,892,030.83	1,906,170,374.22	65.7%	995,302,625.78
21020138	Furniture Allowance	242,813,000.00	248,213,000.00	29,321,459.38	99,673,148.48	40.2%	148,539,851.52
21020139	Earned Responsibility Allowance	26,258,000.00	26,258,000.00	8,173,260.00	24,436,446.38	93.1%	1,821,553.62
21020140	Outfit/Robe Allowance	39,933,000.00	88,183,000.00	24,053,952.21	43,083,135.00	48.9%	45,099,865.00
21020142	Judges / Lawyers Consolidated Allowance	120,127,000.00	155,127,000.00	7,174,125.00	15,946,559.10	10.3%	139,180,440.90
21020143	End Of Tenure benefit	66,386,000.00	60,986,000.00	6,343,646.00	6,343,646.00	10.4%	54,642,354.00
21020144	Legislative Allowances	338,447,000.00	338,447,000.00	4,377,870.65	121,562,837.57	35.9%	216,884,162.43
21020145	Weigh-in Allowance	43,365,000.00	43,365,000.00	8,101,629.64	15,400,824.23	35.5% 34.2%	27,964,175.78
21020146 21020149	Arrears of Allowances Consolidated Allowance	12,110,000.00 7,206,389,000.00	12,110,000.00 7,252,389,000.00	1,169,051.72	4,138,250.96 4,874,983,996.05	34.2% 67.2%	7,971,749.05
Z10Z014A	Consolidated Allowance	7,200,389,000.00	1,252,389,000.00	2,112,351,734.38	4,074,983,990.05	07.2%	2,377,405,003.95

Jigawa State Government Budget Performance Report 2023 Q3 - Total Expenditure by Economic Classification

Code	Economic	2023 Original Budget	2023 Revised Budget	2023 Q3 Performance	2023 Performance Year to Date (Q1-Q3)	% Performance Year to Date against 2023 Revised Budget	Balance (against Revised Budget)
21020150	NYSC Allowance	506,513,000.00	606,513,000.00	98,213,738.63	201,941,238.63	33.3%	404,571,761.38
21020151	Research Allowance	1,148,000.00	1,148,000.00	382,823.52	1,052,764.68	91.7%	95,235.32
21020152	Baggage Allowance	6,470,000.00	6,470,000.00	-	50,000.00	0.8%	6,420,000.00
21020153	Non Clinical Allowance	36,292,000.00	36,292,000.00	3,044,054.42	7,301,649.67	20.1%	28,990,350.33
21020154	Project Allowance for Medical Students	2,907,000.00	2,907,000.00	795,057.72	2,368,788.20	81.5%	538,211.80
21020155	Specialist Allowance (Medical Consultant)	83,926,000.00	83,926,000.00	1,038,637.35	8,938,202.35	10.7%	74,987,797.65
21020156	Professional Teaching Allowance	1,061,397,000.00	1,061,397,000.00	381,740,245.84	1,145,705,078.18	107.9%	- 84,308,078.18
21020158	Disturbance / Relocation Allowance	13,656,000.00	13,656,000.00	-	252,000.00	1.8%	13,404,000.00
21020159	Monitoring Allowance	385,000.00	385,000.00	96,293.25	288,879.75	75.0%	96,120.25
21020160 21020161	J-Power Teachers Allowance	1,420,000,000.00	1,420,000,000.00	288,000,000.00	846,080,000.00	59.6% 0.0%	573,920,000.00
21020161	Non Clinical Duty Allowance  Medical Staff Teaching Allowance	3,435,000.00 104,550,000.00	3,435,000.00 104,550,000.00	21,970,898.02	72,001,329.22	68.9%	3,435,000.00 32,548,670.78
21020163						64.0%	
21020164	Consequential Increase Allowance	845,274,000.00 2,000,000.00	845,274,000.00 2,000,000.00	225,663,141.20	540,892,015.26	0.0%	304,381,984.74 2,000,000.00
21020172	Other Sporting (indigenous Athletes) Allowance Once-in-4-Years Furniture Allowance	390,984,000.00	394,418,370.00	1,462,853.00	2,925,705.80	0.0%	391,492,664.20
21020173 210202	Social Contributions	1,615,658,000.00	2,615,658,000.00	371,269,121.32	850,321,168.35	32.5%	1,765,336,831.65
210202	17% Government Contributory Pension	1,600,000,000.00	2,600,000,000.00	360,751,688.32	839,683,735.35	32.3%	1,760,316,264.65
21020202	Group Life Insurance	15,130,000.00	15,130,000.00	10,287,433.00	10,407,433.00	68.8%	4,722,567.00
21020203	Employee Compensation Fund	528,000.00	528,000.00	230,000.00	230,000.00	43.6%	4,722,567.00
21020204	SOCIAL BENEFITS	1,514,274,000.00	1,510,839,630.00	228,982,020.33	449,302,224.81	29.7%	1,061,537,405.19
2103	Social Benefits	1,514,274,000.00	1,510,839,630.00	228,982,020.33	449,302,224.81	29.7%	1,061,537,405.19
210301	Gratuity	80,000,000.00	80,000,000.00	2,000,000.00	2,546,955.68	3.2%	77,453,044.32
21030101	Pension	700,000,000.00	700,000,000.00	226,742,020.33	360,272,163.00	51.5%	339,727,837.00
21030102	Death Benefits	150,000,000.00	150,000,000.00	220,742,020.33	2,819,152.04	1.9%	147,180,847.96
21030103	Contract Staff Gratuity	80.000.000.00	80,000,000.00	_	43,838,144.09	54.8%	36,161,855.91
21030104	Severance Gratuity	273,274,000.00	269,839,630.00	120,000.00	240,000.00	0.1%	269,599,630.00
21030105	Bereaved Family Allowance	4,000,000,00	4,000,000.00	120,000.00	420,000.00	10.5%	3,580,000.00
21030108	Social Security Benefits	227,000,000.00	227,000,000.00	120,000.00	39,165,810.00	17.3%	187,834,190.00
<b>22</b>	Other Recurrent Costs	33,182,000,000.00	41,695,700,000.00	12,506,396,346.41	26,265,899,696.01	63.0%	15,429,800,303.99
2202	OVERHEAD COST	26,642,421,000.00	34,922,421,000.00	8,894,587,645.85	18,748,506,071.66	53.7%	16,173,914,928.34
220201	Transport & Travelling - General	1,342,589,000.00	1,867,789,000.00	495,937,923.00	1,182,530,591.21	63.3%	685,258,408.79
22020101	Local Travel & Transport - Training	45,778,000.00	45,778,000.00	7,125,500.00	34,450,000.00	75.3%	11,328,000.00
22020102	Local Travel & Transport - Others	631.811.000.00	647,011,000,00	198,970,081.00	464,219,551.21	71.7%	182,791,448,79
22020103	International Travel & Transport - Training	10,000,000.00	20,000,000.00	-	2,827,000.00	14.1%	17,173,000.00
22020104	International Travel & Transport - Others	655,000,000.00	1,155,000,000.00	289.842.342.00	681,034,040.00	59.0%	473,965,960.00
220202	Utilities General	678,260,000.00	679,460,000.00	212,564,290.78	443,577,035.16	65.3%	235,882,964.84
22020201	Electricity Charges	531,722,000.00	531,722,000.00	181,674,273.14	376,250,525.42		155,471,474.58
22020202	Telephone Charges					70.8%	
22020203		19,284,000.00				70.8% 43.1%	
		19,284,000.00 55,704,000.00	20,184,000.00 56,004,000.00	2,768,800.00	8,705,900.00		11,478,100.00
22020204	Internet Access Charges	55,704,000.00	20,184,000.00 56,004,000.00	2,768,800.00 13,667,390.62	8,705,900.00 26,716,554.40	43.1%	11,478,100.00 29,287,445.60
22020204 22020205			20,184,000.00	2,768,800.00	8,705,900.00	43.1% 47.7%	11,478,100.00
22020204 22020205 22020206	Internet Access Charges Satellites Broadcasting Access Charges	55,704,000.00 38,318,000.00	20,184,000.00 56,004,000.00 38,318,000.00	2,768,800.00 13,667,390.62 6,086,229.00	8,705,900.00 26,716,554.40 11,415,604.00	43.1% 47.7% 29.8%	11,478,100.00 29,287,445.60 26,902,396.00
22020205	Internet Access Charges Satellites Broadcasting Access Charges Water rates & Charges	55,704,000.00 38,318,000.00 12,380,000.00	20,184,000.00 56,004,000.00 38,318,000.00 12,380,000.00	2,768,800.00 13,667,390.62 6,086,229.00 4,483,022.00	8,705,900.00 26,716,554.40 11,415,604.00 7,729,622.00	43.1% 47.7% 29.8% 62.4%	11,478,100.00 29,287,445.60 26,902,396.00 4,650,378.00
22020205 22020206	Internet Access Charges Satellites Broadcasting Access Charges Water rates & Charges Sewage Charges	55,704,000.00 38,318,000.00 12,380,000.00 1,845,000.00	20,184,000.00 56,004,000.00 38,318,000.00 12,380,000.00 1,845,000.00	2,768,800.00 13,667,390.62 6,086,229.00 4,483,022.00 261,700.00	8,705,900.00 26,716,554.40 11,415,604.00 7,729,622.00 493,700.00	43.1% 47.7% 29.8% 62.4% 26.8%	11,478,100.00 29,287,445.60 26,902,396.00 4,650,378.00 1,351,300.00
22020205 22020206 22020210	Internet Access Charges Satellites Broadcasting Access Charges Water rates & Charges Sewage Charges Other Utility Charges	55,704,000.00 38,318,000.00 12,380,000.00 1,845,000.00 10,189,000.00	20,184,000.00 56,004,000.00 38,318,000.00 12,380,000.00 1,845,000.00 10,189,000.00	2,768,800.00 13,667,390.62 6,086,229.00 4,483,022.00 261,700.00 2,751,576.02	8,705,900.00 26,716,554.40 11,415,604.00 7,729,622.00 493,700.00 4,856,629.34	43.1% 47.7% 29.8% 62.4% 26.8% 47.7%	11,478,100.00 29,287,445.60 26,902,396.00 4,650,378.00 1,351,300.00 5,332,370.66 1,409,500.00
22020205 22020206 22020210 22020211	Internet Access Charges Satellites Broadcasting Access Charges Water rates & Charges Sewage Charges Other Utility Charges Postal and Courier Payments & Services	55,704,000.00 38,318,000.00 12,380,000.00 1,845,000.00 10,189,000.00 8,818,000.00	20,184,000.00 56,004,000.00 38,318,000.00 12,380,000.00 1,845,000.00 10,189,000.00 8,818,000.00	2,768,800.00 13,667,390.62 6,086,229.00 4,483,022.00 261,700.00 2,751,576.02 871,300.00	8,705,900.00 26,716,554.40 11,415,604.00 7,729,622.00 493,700.00 4,856,629.34 7,408,500.00	43.1% 47.7% 29.8% 62.4% 26.8% 47.7% 84.0%	11,478,100.00 29,287,445.60 26,902,396.00 4,650,378.00 1,351,300.00 5,332,370.66
22020205 22020206 22020210 22020211 220203	Internet Access Charges Satellites Broadcasting Access Charges Water rates & Charges Sewage Charges Other Utility Charges Postal and Courier Payments & Services Materials and Supplies - General	55,704,000.00 38,318,000.00 12,380,000.00 1,845,000.00 10,189,000.00 8,818,000.00 2,856,260,000.00	20,184,000.00 56,004,000.00 38,318,000.00 12,380,000.00 1,845,000.00 10,189,000.00 8,818,000.00 2,925,650,000.00	2,768,800.00 13,667,390.62 6,086,229.00 4,483,022.00 261,700.00 2,751,576.02 871,300.00 1,431,927,385.46	8,705,900.00 26,716,554.40 11,415,604.00 7,729,622.00 493,700.00 4,856,629.34 7,408,500.00 <b>1,833,238,421.67</b>	43.1% 47.7% 29.8% 62.4% 26.8% 47.7% 84.0% 62.7%	11,478,100.00 29,287,445.60 26,902,396.00 4,650,378.00 1,351,300.00 5,332,370.66 1,409,500.00 <b>1,092,411,578.33</b>
22020205 22020206 22020210 22020211 <b>220203</b> 22020301	Internet Access Charges Satellites Broadcasting Access Charges Water rates & Charges Sewage Charges Other Utility Charges Postal and Courier Payments & Services Materials and Supplies - General Office Materials and Consumables	55,704,000.00 38,318,000.00 12,380,000.00 1,845,000.00 10,189,000.00 8,818,000.00 2,856,260,000.00 208,432,000.00	20,184,000.00 56,004,000.00 38,318,000.00 12,380,000.00 1,845,000.00 10,189,000.00 8,818,000.00 2,925,650,000.00 214,132,000.00	2,768,800.00 13,667,390.62 6,086,229.00 4,483,022.00 261,700.00 2,751,576.02 871,300.00 1,431,927,385.46 53,704,837.75	8,705,900.00 26,716,554.40 11,415,604.00 7,729,622.00 493,700.00 4,856,629.34 7,408,500.00 <b>1,833,238,421.67</b> 130,690,614.90	43.1% 47.7% 29.8% 62.4% 26.8% 47.7% 84.0% <b>62.7%</b> 61.0%	11,478,100.00 29,287,445.60 26,902,396.00 4,650,378.00 1,351,300.00 5,332,370.66 1,499,500.00 1,092,411,578.33 83,441,385.10
22020205 22020206 22020210 22020211 <b>220203</b> 22020301 22020302	Internet Access Charges Satellites Broadcasting Access Charges Water rates & Charges Sewage Charges Other Utility Charges Postal and Courier Payments & Services Materials and Supplies - General Office Materials and Consumables Books	55,704,000.00 38,318,000.00 12,380,000.00 1,845,000.00 10,189,000.00 8,818,000.00 2,856,260,000.00 208,432,000.00 19,743,000.00	20,184,000.00 56,004,000.00 38,318,000.00 12,380,000.00 1,845,000.00 10,189,000.00 8,818,000.00 2,925,650,000.00 214,132,000.00 44,743,000.00	2,768,800.00 13,667,390.62 6,086,229.00 4,483,022.00 261,700.00 2,751,576.02 871,300.00 1,431,927,385.46 53,704,837.75 899,600.00	8,705,900.00 26,716,554.40 11,415,604.00 7,729,622.00 493,700.00 4,856,629.34 7,408,500.00 1,833,238,421.67 130,690,614.90 2,287,261.25	43.1% 47.7% 29.8% 62.4% 26.8% 47.7% 84.0% 62.7% 61.0% 5.1%	11,478,100.00 29,287,445.60 26,902,396.00 4,650,378.00 1,351,300.00 5,332,370.66 1,409,500.00 <b>1,092,411,578.33</b> 83,441,385.10 42,455,738.75
22020205 22020206 22020210 22020211 <b>220203</b> 22020301 22020302 22020303	Internet Access Charges Satellites Broadcasting Access Charges Water rates & Charges Sewage Charges Other Utility Charges Postal and Courier Payments & Services Materials and Supplies - General Office Materials and Consumables Books Newspapers	55,704,000.00 38,318,000.00 12,389,000.00 1,845,000.00 10,189,000.00 8,818,000.00 2,856,260,000.00 208,432,000.00 19,743,000.00 44,331,000.00	20,184,000.00 56,004,000.00 38,318,000.00 12,380,000.00 1,845,000.00 10,189,000.00 8,818,000.00 2,925,650,000.00 214,132,000.00 44,743,000.00 44,731,000.00	2,768,800.00 13,667,390.62 6,086,229.00 4,483,022.00 261,700.00 2,751,576.02 871,300.00 1,431,927,385.46 53,704,837.75 899,600.00 2,447,320.00	8,705,900.00 26,716,554.40 11,415,604.00 7,729,622.00 493,700.00 4,856,629.34 7,408,500.00 1,833,238,421.67 130,690,614.90 2,287,261.90 1,002,310.00	43.1% 47.7% 29.8% 62.4% 26.8% 47.7% 84.0% 62.7% 61.0% 5.1% 22.5%	11,478,100.00 29,287,445.60 26,902,396.00 4,650,378.00 1,351,300.00 5,332,370.66 1,409,500.00 1,092,411,578.33 83,441,385.10 42,455,738.75 34,528,690.00
22020205 22020206 22020210 22020211 <b>220203</b> 22020301 22020302 22020303 22020304 22020305 22020306	Internet Access Charges Satellites Broadcasting Access Charges Water rates & Charges Sewage Charges Other Utility Charges Postal and Courier Payments & Services Materials and Supplies - General Office Materials and Consumables Books Newspapers Magazines & Periodicals Printing of Non-security Documents Printing of Security Documents	55,704,000.00 38,318,000.00 12,380,000.00 1,845,000.00 10,189,000.00 8,818,000.00 2,856,260,000.00 208,432,000.00 19,743,000.00 44,331,000.00 990,000.00 207,924,000.00 12,940,000.00	20,184,000.00 56,004,000.00 38,318,000.00 12,380,000.00 1,845,000.00 10,189,000.00 2,925,650,000.00 214,132,000.00 44,743,000.00 44,731,000.00 990,000.00 238,814,000.00 12,940,000.00	2,768,800.00 13,667,390.62 6,086,229.00 4,483,022.00 261,700.00 2,751,576.02 871,300.00 1,431,927,385.46 53,704,837.75 899,600.00 2,447,320.00 247,974.00 60,405,067.00 1,035,500.00	8,705,900.00 26,716,554.40 11,415,604.00 7,729,622.00 493,700.00 4,856,629.34 7,408,500.00 1,833,238,421.67 130,690,614.90 2,287,261.25 10,002,310.00 408,200.00 100,583,669.50 3,899,100.00	43.1% 47.7% 29.8% 62.4% 26.8% 47.7% 84.0% 61.0% 5.1% 22.5% 41.2% 42.1% 30.1%	11,478,100.00 29,287,445.60 26,902,396.00 4,650,378.00 1,351,300.00 5,332,370.66 1,409,500.00 1,092,411,578.33 83,441,385.10 42,455,738.75 34,528,690.00 581,800.00 138,230,330.50 9,040,900.00
22020205 22020206 22020210 22020211 2202031 22020301 22020302 22020303 22020303 22020304 22020305	Internet Access Charges Satellites Broadcasting Access Charges Water rates & Charges Sewage Charges Other Utility Charges Postal and Courier Payments & Services Materials and Supplies - General Office Materials and Consumables Books Newspapers Magazines & Periodicals Printing of Non-security Documents	55,704,000.00 38,318,000.00 12,380,000.00 1,845,000.00 10,189,000.00 8,818,000.00 28,8432,000.00 19,743,000.00 44,31,000.00 990,000.00 207,924,000.00	20,184,000.00 56,004,000.00 38,318,000.00 12,380,000.00 1,845,000.00 10,189,000.00 <b>2,925,650,000.00</b> 214,132,000.00 44,743,000.00 44,743,000.00 238,814,000.00 238,814,000.00	2,768,800.00 13,667,390.62 6,086,229.00 4,483,022.00 261,700.00 2,751,576.02 871,300.00 1,431,927,385.46 53,704,837.75 899,600.00 2,447,320.00 247,974.00 60,405,067.00	8,705,900.00 26,716,554.40 11,415,604.00 7,729,622.00 493,700.00 4,856,629.34 7,408,500.00 1,833,238,421.67 130,690,614.90 2,287,261.25 10,002,310.00 408,200.00 100,583,669.50	43.1% 47.7% 29.8% 62.4% 26.8% 47.7% 84.0% 62.7% 61.0% 5.1% 22.5% 41.2% 42.1%	11,478,100.00 29,287,445.60 26,902,396.00 4,650,378.00 1,351,300.00 5,332,370.66 1,409,500.00 1,092,411,578.33 33,411,385.10 42,455,738.75 34,528,690.00 581,800.00 138,230,330.50
22020205 22020206 22020210 22020211 2202031 22020301 22020302 22020304 22020304 22020305 22020307 22020307	Internet Access Charges Satellites Broadcasting Access Charges Water rates & Charges Sewage Charges Other Utility Charges Postal and Courier Payments & Services Materials and Supplies - General Office Materials and Consumables Books Newspapers Magazines & Periodicals Printing of Non-security Documents Printing of Security Documents Drugs, Vaccines & Medical Supplies Uniforms & Other Clothing	55,704,000.00 38,318,000.00 12,380,000.00 1,345,000.00 10,189,000.00 8,818,000.00 2,856,260,000.00 208,432,000.00 19,743,000.00 44,331,000.00 990,000.00 207,924,000.00 12,940,000.00 772,858,000.00 56,446,000.00	20,184,000.00 56,004,000.00 38,318,000.00 12,380,000.00 1,845,000.00 10,189,000.00 2,925,650,000.00 214,132,000.00 44,743,000.00 44,743,000.00 238,814,000.00 12,940,000.00 772,858,000.00 54,046,000.00	2,768,800.00 13,667,390.62 6,086,229.00 4,483,022.00 261,700.00 2,751,576.02 871,300.00 1,431,927,385.46 53,704,837.75 899,600.00 2,447,320.00 247,974.00 60,405,067.00 1,035,500.00 293,533,977.21 23,711,171.00	8,705,900.00 26,716,554.40 11,415,604.00 7,729,622.00 493,700.00 4,856,629.34 7,408,500.00 1,833,238,421.67 130,690,614.90 2,287,261.25 10,002,310.00 408,200.00 100,583,669.50 3,899,100.00 453,854,819.02 29,470,471.00	43.1% 47.7% 29.8% 62.4% 26.8% 47.796 84.0% 62.7% 61.0% 5.1% 22.5% 41.2% 42.1% 30.1% 58.7% 54.5%	11,478,100.00 29,287,445.60 26,902,396.00 4,650,378.00 1,351,300.00 5,332,370.66 1,409,500.00 1,092,411,578.33 83,441,385.10 42,455,738.75 34,528,690.00 138,230,330.50 9,040,900.00 319,003,180.98 24,575,529.00
22020205 22020205 22020206 22020201 22020211 22020301 22020301 22020303 22020303 22020304 22020305 22020306 22020307 22020309 22020309	Internet Access Charges Satellites Broadcasting Access Charges Water rates & Charges Sewage Charges Other Utility Charges Postal and Courier Payments & Services Materials and Supplies - General Office Materials and Consumables Books Newspapers Magazines & Periodicals Printing of Non-security Documents Printing of Security Documents Drugs, Vaccines & Medical Supplies	55,704,000.00 38,318,000.00 12,380,000.00 1,845,000.00 10,189,000.00 8,818,000.00 2,856,260,000.00 208,432,000.00 19,743,000.00 44,331,000.00 990,000.00 207,924,000.00 12,940,000.00 772,858,000.00 56,446,000.00 93,650,000.00	20,184,000.00 56,004,000.00 38,318,000.00 12,380,000.00 1,845,000.00 10,189,000.00 2,925,650,000.00 214,132,000.00 44,743,000.00 44,731,000.00 990,000.00 238,814,000.00 772,858,000.00 54,046,000.00 93,650,000.00	2,768,800.00 13,667,390.62 6,086,229.00 4,483,022.00 261,700.00 2,751,576.02 871,300.00 1,431,927,385.46 53,704,837.75 899,600.00 2,447,320.00 247,974.00 60,405,067.00 1,035,500.00 293,533,977.21 23,711,171.00 26,364,850.00	8,705,900.00 26,716,554.40 11,415,604.00 7,729,622.00 493,700.00 4,856,629.34 7,408,500.00 1,833,238,421.67 130,696,14.90 2,287,261.25 10,002,310.00 408,200.00 100,583,669.50 3,899,100.00 453,854,819,02 29,470,471.00 30,423,570.00	43.1% 47.7% 29.8% 62.4% 62.4% 26.8% 47.7% 84.0% 61.0% 51.1% 22.5% 41.2% 42.1% 30.1% 58.7% 54.5% 32.5%	11,478,100.00 29,287,445.60 26,902,396.00 4,650,378.00 1,351,300.00 5,332,370.66 1,409,500.00 1,092,411,578.33 83,441,385.10 42,455,738.75 34,528,690.00 138,230,330.50 9,040,900.00 319,003,180.98
22020205 22020206 220202010 22020211 2202031 22020301 22020303 22020303 22020304 22020305 22020306 22020307 22020307 22020310 22020310	Internet Access Charges Satellites Broadcasting Access Charges Water rates & Charges Sewage Charges Other Utility Charges Postal and Courier Payments & Services Materials and Supplies - General Office Materials and Consumables Books Newspapers Magazines & Periodicals Printing of Non-security Documents Printing of Security Documents Drugs, Vaccines & Medical Supplies Uniforms & Other Clothing Teaching Aids, Laboratory and Instructional Materials Foodstuff / Catering Materials Supplies	55,704,000.00 38,318,000.00 12,380,000.00 1,845,000.00 10,189,000.00 8,818,000.00 2,856,260,000.00 208,432,000.00 19,743,000.00 444,331,000.00 207,924,000.00 12,940,000.00 772,858,000.00 56,446,000.00 93,650,000.00 22,400,000.00	20,184,000.00 56,004,000.00 38,318,000.00 12,380,000.00 1,845,000.00 10,189,000.00 2,925,650,000.00 21,4132,000.00 44,743,000.00 44,743,000.00 238,814,000.00 772,858,000.00 54,046,000.00 93,650,000.00 22,440,000.00	2,768,800.00 13,667,390.62 6,086,229.00 4,483,022.00 261,700.00 2,751,576.02 871,300.00 1,431,927,385.46 53,704,837.75 899,600.00 2,447,320.00 247,974.00 60,405,067.00 1,035,500.00 293,533,977.21 23,711,171.00	8,705,900.00 26,716,554.40 11,415,604.00 7,729,622.00 493,700.00 4,856,629.34 7,408,500.00 1,833,238,421.67 130,690,614.90 2,287,261.25 10,002,310.00 408,200.00 100,583,669.50 3,899,100.00 453,854,819.02 29,470,471.00	43.1% 47.7% 29.8% 62.4% 26.8% 47.7% 84.0% 62.7% 61.0% 51.1% 22.5% 41.2% 42.1% 30.1% 58.7% 54.5% 73.8%	11,478,100.00 29,287,445.60 26,902,396.00 4,650,378.00 1,351,300.00 5,332,370.66 1,409,500.00 1,092,411,578.33 83,441,385.10 42,455,738.75 34,528,690.00 581,800.00 138,230,330.50 9,040,900.00 319,003,180.98 24,575,529.00 63,226,430.00 5,874,892.00
22020205 22020206 220202010 22020211 2202031 22020301 22020303 22020303 22020304 22020305 22020306 22020307 22020307 22020310 22020310	Internet Access Charges Satellites Broadcasting Access Charges Water rates & Charges Sewage Charges Other Utility Charges Postal and Courier Payments & Services Materials and Supplies - General Office Materials and Consumables Books Newspapers Magazines & Periodicals Printing of Non-security Documents Printing of Security Documents Drugs, Vaccines & Medical Supplies Uniforms & Other Clothing Teaching Aids, Laboratory and Instructional Materials	55,704,000.00 38,318,000.00 12,380,000.00 1,845,000.00 10,189,000.00 8,818,000.00 2,856,260,000.00 208,432,000.00 19,743,000.00 44,331,000.00 990,000.00 207,924,000.00 12,940,000.00 772,858,000.00 56,446,000.00 93,650,000.00	20,184,000.00 56,004,000.00 38,318,000.00 12,380,000.00 1,845,000.00 10,189,000.00 2,925,650,000.00 214,132,000.00 44,743,000.00 44,731,000.00 990,000.00 238,814,000.00 772,858,000.00 54,046,000.00 93,650,000.00	2,768,800.00 13,667,390.62 6,086,229.00 4,483,022.00 261,700.00 2,751,576.02 871,300.00 1,431,927,385.46 53,704,837.75 899,600.00 2,447,320.00 247,974.00 60,405,067.00 1,035,500.00 293,533,977.21 23,711,171.00 26,364,850.00	8,705,900.00 26,716,554.40 11,415,604.00 7,729,622.00 493,700.00 4,856,629.34 7,408,500.00 1,833,238,421.67 130,696,14.90 2,287,261.25 10,002,310.00 408,200.00 100,583,669.50 3,899,100.00 453,854,819,02 29,470,471.00 30,423,570.00	43.1% 47.7% 29.8% 62.4% 26.8% 47.796 84.0% 62.796 61.0% 5.1% 22.5% 41.2% 42.1% 30.1% 58.7% 54.5% 73.8% 0.0%	11,478,100.00 29,287,445.60 26,902,396.00 4,650,378.00 1,351,300.00 5,332,370.66 1,409,500.00 1,092,411,578.33 83,441,385.10 42,455,738.75 34,528,690.00 581,800.00 138,230,330.50 9,040,900.00 319,003,180.98 24,575,529.00 63,226,430.00
22020205 22020205 22020206 22020201 22020211 2202030 22020301 22020302 22020304 22020306 22020306 22020307 22020309 22020310 22020310 22020311	Internet Access Charges Satellites Broadcasting Access Charges Water rates & Charges Sewage Charges Other Utility Charges Postal and Courier Payments & Services Materials and Supplies - General Office Materials and Consumables Books Newspapers Magazines & Periodicals Printing of Non-security Documents Printing of Security Documents Printing of Security Documents Drugs, Vaccines & Medical Supplies Uniforms & Other Clothing Teaching Aids, Laboratory and Instructional Materials Foodstuff / Catering Materials Supplies Production , Publication and Circulation of Annual Financial Statement Water Treatment Chemicals	55,704,000.00 38,318,000.00 12,380,000.00 1,845,000.00 10,189,000.00 8,818,000.00 2,856,260,000.00 208,432,000.00 19,743,000.00 444,331,000.00 990,000.00 207,924,000.00 12,940,000.00 772,858,000.00 56,446,000.00 93,650,000.00 22,400,000.00 9,000,000.00	20,184,000.00 56,004,000.00 38,318,000.00 12,380,000.00 1,845,000.00 10,189,000.00 2,925,650,000.00 214,132,000.00 44,743,000.00 44,743,000.00 238,814,000.00 238,814,000.00 772,858,000.00 54,046,000.00 93,650,000.00 22,400,000.00 9,000,000.00 141,568,000.00	2,768,800.00 13,667,390.62 6,086,229.00 4,483,022.00 261,700.00 2,751,576.02 871,300.00 1,431,927,385.46 53,704,337.75 899,600.00 2,447,320.00 24,47,734.00 24,7974.00 1,035,500.00 293,533,977.21 23,711,71.01 26,364,850.00 7,325,108.00	8,705,900.00 26,716,554.40 11,415,604.00 7,729,622.00 493,700.00 4,856,629.34 7,408,500.00 1,833,238,421.67 130,690,614.90 2,287,261.25 10,002,310.00 408,200.00 100,583,669.50 3,899,100.00 453,854,819.02 29,470,471.00 30,423,570.00 16,525,108.00	43.1% 47.7% 29.8% 62.4% 62.4% 62.8% 47.7% 84.0% 62.79% 61.0% 5.1% 22.5% 41.2% 42.1% 30.1% 58.7% 54.5% 32.5% 73.8% 0.0% 54.2%	11,478,100.00 29,287,445.60 26,902,396.00 4,650,378.00 1,351,300.00 5,332,370.66 1,409,500.00 1,092,411,578.33 83,441,385.10 42,455,738.75 34,528,690.00 581,800.00 138,230,330.50 9,040,900.00 319,003,180.98 24,575,529.00 63,226,430.00 5,874,892.00 9,000,000.00 64,849,771.00
22020205 22020205 22020206 22020201 22020211 2202030 22020301 22020302 22020304 22020306 22020306 22020307 22020309 22020310 22020310 22020311	Internet Access Charges Satellites Broadcasting Access Charges Water rates & Charges Sewage Charges Other Utility Charges Postal and Courier Payments & Services Materials and Supplies - General Office Materials and Consumables Books Newspapers Magazines & Periodicals Printing of Non-security Documents Printing of Security Documents Drugs, Vaccines & Medical Supplies Uniforms & Other Clothing Teaching Aids, Laboratory and Instructional Materials Foodstuff / Catering Materials Supplies Production , Publication and Circulation of Annual Financial Statement	55,704,000.00 38,318,000.00 12,380,000.00 1,345,000.00 1,345,000.00 10,189,000.00 8,818,000.00 2,856,260,000.00 208,432,000.00 19,743,000.00 441,331,000.00 990,000.00 207,924,000.00 12,940,000.00 772,858,000.00 56,446,000.00 93,650,000.00 22,400,000.00 93,650,000.00	20,184,000.00 56,004,000.00 38,318,000.00 12,380,000.00 1,845,000.00 10,189,000.00 2,925,655,000.00 214,132,000.00 44,743,000.00 44,743,000.00 238,814,000.00 772,858,000.00 54,046,000.00 93,650,000.00 22,400,000.00 141,568,000.00 1,211,570,000.00	2,768,800.00 13,667,390.62 6,086,229.00 4,483,022.00 261,700.00 2,751,576.02 871,300.00 1,431,927,385.46 53,704,837.75 899,600.00 2,447,320.00 247,974.00 60,405,067.00 1,035,500.00 293,533,977.21 23,711,71.00 26,364,850.00 7,325,108.00	8,705,900.00 26,716,554.40 11,415,604.00 7,729,622.00 493,700.00 4,856,629.34 7,408,500.00 1,833,238,421.67 130,690,614.90 2,287,261.25 10,002,310.00 408,200.00 100,583,669.50 3,899,100.00 453,854,819.02 29,470,471.00 30,423,570.00 16,525,108.00	43.1% 47.7% 29.8% 62.4% 26.8% 47.7% 84.0% 62.7% 61.0% 51.1% 22.5% 41.2% 42.1% 30.1% 58.7% 54.5% 32.5% 73.8% 0.0% 54.2% 77.7%	11,478,100.00 29,287,445.60 26,902,396.00 4,650,378.00 1,351,300.00 5,332,370.66 1,409,500.00 1,092,411,578.33 83,441,385.10 42,455,738.75 34,528,690.00 138,230,330.50 9,040,900.00 319,003,180.98 24,575,529.00 5,874,892.00 9,000,000.00
22020205 22020205 22020206 220202010 22020211 2202030 22020302 22020303 22020303 22020304 22020305 22020306 22020307 22020307 22020310 22020311 22020311 22020315 22020316	Internet Access Charges Satellites Broadcasting Access Charges Water rates & Charges Sewage Charges Other Utility Charges Postal and Courier Payments & Services Materials and Supplies - General Office Materials and Consumables Books Newspapers Magazines & Periodicals Printing of Non-security Documents Printing of Security Documents Printing of Security Documents Drugs, Vaccines & Medical Supplies Uniforms & Other Clothing Teaching Aids, Laboratory and Instructional Materials Foodstuff / Catering Materials Supplies Production , Publication and Circulation of Annual Financial Statement Water Treatment Chemicals Examinations / Examination Materials Election Materials	55,704,000.00 38,318,000.00 12,380,000.00 1,385,000.00 1,385,000.00 10,189,000.00 8,818,000.00 2,856,260,000.00 208,432,000.00 19,743,000.00 444,331,000.00 99,000.00 207,924,000.00 772,858,000.00 56,446,000.00 93,650,000.00 93,650,000.00 94,000,000.00 11,588,000.00 141,568,000.00 12,03,770,000.00 142,503,000.00 142,503,000.00	20,184,000.00 55,004,000.00 55,004,000.00 38,318,000.00 12,380,000.00 1,845,000.00 10,189,000.00 214,132,000.00 44,743,000.00 44,743,000.00 44,743,000.00 238,814,000.00 12,940,000.00 238,814,000.00 772,858,000.00 54,046,000.00 93,650,000.00 22,400,000.00 12,11,150,000.00 1,211,570,000.00 4,500,000.00	2,768,800.00 13,667,390.62 6,086,229.00 4,483,022.00 261,700.00 2,751,576.02 871,300.00 1,431,927,385.46 53,704,837.75 899,600.00 2,447,320.00 247,974.00 60,405,067.00 1,035,500.00 293,533,977.21 23,711,71.00 26,364,850.00 7,325,108.00 26,254,445.50 908,260,232.00 69,300.00	8,705,900.00 26,716,554.40 11,415,604.00 7,729,622.00 493,700.00 4,856,629.34 7,408,500.00 1,833,238,421.67 130,690,614.90 2,287,261.25 10,002,310.00 408,200.00 100,583,669.50 3,899,100.00 453,854,819.02 29,470,471.00 30,423,570.00 16,525,108.00 76,718,229.00 941,134,541.00	43.1% 47.7% 29.8% 62.4% 26.8% 47.7% 84.0% 62.7% 61.0% 5.1% 22.5% 41.2% 42.1% 30.1% 58.7% 54.5% 32.5% 73.8% 0.0% 54.2% 77.7% 1.5%	11,478,100.00 29,287,445.60 26,902,396.00 4,650,378.00 1,351,300.00 5,332,370.66 1,409,500.00 1,092,411,578.33 83,441,385.10 42,455,738.75 34,528,690.00 138,230,330.50 9,040,900.00 319,003,180.98 24,575,529.00 58,226,430.00 5,874,892.00 9,000,000.00 4,430,771.00 270,435,459.00 4,430,700.00
22020205 22020205 22020206 220202010 22020211 2202031 22020301 22020302 22020304 22020306 22020306 22020306 22020307 22020309 22020310 22020310 22020311 22020314 22020315 22020316 22020316	Internet Access Charges Satellites Broadcasting Access Charges Water rates & Charges Other Utility Charges Other Utility Charges Postal and Courier Payments & Services Materials and Supplies - General Office Materials and Consumables Books Newspapers Magazines & Periodicals Printing of Non-security Documents Printing of Security Documents Printing of Security Documents Drugs, Vaccines & Medical Supplies Uniforms & Other Clothing Teaching Aids, Laboratory and Instructional Materials Foodstuff / Catering Materials Supplies Production , Publication and Circulation of Annual Financial Statement Water Treatment Chemicals Examinations / Examinations / Examinations / Examinations / Ecaminations / Ecaminations / Ecaminations Materials Reagents Chemicals and Cleansing Materials	55,704,000.00 38,318,000.00 12,380,000.00 1,845,000.00 10,189,000.00 8,818,000.00 2,856,260,000.00 208,432,000.00 44,331,000.00 990,000.00 207,924,000.00 12,944,000.00 772,858,000.00 56,446,000.00 93,650,000.00 22,400,000.00 141,568,000.00 1,203,570,000.00 1,203,570,000.00 1,203,570,000.00 1,203,570,000.00 1,203,570,000.00 52,058,000.00	20,184,000.00 56,004,000.00 38,318,000.00 12,380,000.00 1,845,000.00 10,189,000.00 8,818,000.00 2,925,650,000.00 44,743,000.00 44,743,000.00 238,814,000.00 238,814,000.00 772,858,000.00 54,046,000.00 93,650,000.00 22,400,000.00 1,211,570,000.00 1,211,570,000.00 1,211,570,000.00 4,500,000.00 54,000.00 54,000.00 54,000.00 54,000.00 54,000.00 54,000.00 54,000.00 54,000.00 54,000.00	2,768,800.00 13,667,390.62 6,086,229.00 4,483,022.00 261,700.00 2,751,576.02 871,300.00 1,431,927,385.46 53,704,837.75 889,600.00 2,447,320.00 2447,974.00 60,405,067.00 1,035,500.00 293,533,977.21 23,711,171.00 26,364,850.00 7,325,108.00	8,705,900.00 26,716,554.40 11,415,604.00 7,729,622.00 493,700.00 4,856,629.34 7,408,500.00 1,833,238,421.67 130,690,614.90 2,287,261.25 10,002,310.00 408,200.00 100,583,669.50 3,899,100.00 453,854,819.02 29,470,471.00 30,423,570.00 16,525,108.00 76,718,229.00 941,134,541.00	43.1% 47.7% 29.8% 62.4% 62.4% 62.8% 47.7% 84.0% 62.7% 61.0% 5.1% 62.25% 41.2% 42.1% 30.1% 58.7% 54.5% 73.8% 0.0% 54.2% 77.7% 68.3%	11,478,100.00 29,287,445.60 26,902,396.00 4,650,378.00 1,351,300.00 5,332,370.66 1,409,500.00 1,092,411,578.33 83,441,385.10 42,455,738.75 34,528,690.00 581,800.00 138,230,330.50 9,040,900.00 319,003,180.98 24,575,529.00 63,226,430.00 5,874,892.00 9,000,000.00 64,849,771.00 270,435,459.00 1,430,700.00 17,111,772.000
22020205 22020206 22020206 220202010 22020211 2202031 22020301 22020302 22020303 22020303 22020304 22020305 22020306 22020307 22020307 22020301 22020310 22020311 22020311 22020315 22020315	Internet Access Charges Satellites Broadcasting Access Charges Water rates & Charges Sewage Charges Other Utility Charges Postal and Courier Payments & Services Materials and Supplies - General Office Materials and Consumables Books Newspapers Magazines & Periodicals Printing of Non-security Documents Printing of Security Documents Printing of Security Documents Drugs, Vaccines & Medical Supplies Uniforms & Other Clothing Teaching Aids, Laboratory and Instructional Materials Foodstuff / Catering Materials Supplies Production , Publication and Circulation of Annual Financial Statement Water Treatment Chemicals Examinations / Examination Materials Election Materials	55,704,000.00 38,318,000.00 12,380,000.00 1,385,000.00 1,385,000.00 10,189,000.00 8,818,000.00 2,856,260,000.00 208,432,000.00 19,743,000.00 444,331,000.00 99,000.00 207,924,000.00 772,858,000.00 56,446,000.00 93,650,000.00 93,650,000.00 94,000,000.00 11,588,000.00 141,568,000.00 12,03,770,000.00 142,503,000.00 142,503,000.00	20,184,000.00 56,004,000.00 38,318,000.00 12,380,000.00 1,845,000.00 10,189,000.00 2,925,650,000.00 214,132,000.00 44,743,000.00 44,743,000.00 238,814,000.00 12,940,000.00 272,858,000.00 54,046,000.00 93,650,000.00 22,400,000.00 1,211,550,000.00 1,211,570,000.00 4,500,000.00	2,768,800.00 13,667,390.62 6,086,229.00 4,483,022.00 261,700.00 2,751,576.02 871,300.00 1,431,927,385.46 53,704,837.75 899,600.00 2,447,320.00 247,974.00 60,405,067.00 1,035,500.00 293,533,977.21 23,711,71.00 26,364,850.00 7,325,108.00 26,254,445.50 908,260,232.00 69,300.00	8,705,900.00 26,716,554.40 11,415,604.00 7,729,622.00 493,700.00 4,856,629.34 7,408,500.00 1,833,238,421.67 130,690,614.90 2,287,261.25 10,002,310.00 408,200.00 100,583,669.50 3,899,100.00 453,854,819.02 29,470,471.00 30,423,570.00 16,525,108.00 76,718,229.00 941,134,541.00	43.1% 47.7% 29.8% 62.4% 26.8% 47.7% 84.0% 62.7% 61.0% 5.1% 22.5% 41.2% 42.1% 30.1% 58.7% 54.5% 32.5% 73.8% 0.0% 54.2% 77.7% 1.5%	11,478,100.00 29,287,445.60 26,902,396.00 4,650,378.00 1,351,300.00 5,332,370.66 1,409,500.00 1,092,411,578.33 83,441,385.10 42,455,738.75 34,528,690.00 138,230,330.50 9,040,900.00 319,003,180.98 24,575,529.00 58,226,430.00 5,874,892.00 9,000,000.00 4,430,771.00 270,435,459.00 4,430,700.00

Jigawa State Government Budget Performance Report 2023 Q3 - Total Expenditure by Economic Classification

Code	Economic	2023 Original Budget	2023 Revised Budget	2023 Q3 Performance	2023 Performance Year to Date (Q1-Q3)	% Performance Year to Date against 2023 Revised Budget	Balance (against Revised Budget)
220204	Maintenance Services - General	8,289,694,000.00	8,398,336,000.00	2,858,656,659.25	7,110,446,212.65	84.7%	1,287,889,787.35
22020401	Maintenance of Motor Vehicles / Transport Equipment	295,408,000.00	392,614,000.00	117,994,246.50	186,103,536.94	47.4%	206,510,463.06
22020402	Maintenance of Office Furniture	52,072,000.00	57,072,000.00	18,780,254.00	26,689,444.00	46.8%	30,382,556.00
22020403	Maintenance of Office Building / Residential Quarters	292,847,000.00	294,061,000.00	110,903,254.25	136,935,510.66	46.6%	157,125,489.34
22020404	Maintenance of Office / IT Equipment	62,112,000.00	68,612,000.00	16,643,549.02	26,475,598.50	38.6%	42,136,401.50
22020405	Maintenance of Plants / Generators	2,847,399,000.00	2,850,199,000.00	1,085,152,147.34	2,750,824,501.00	96.5%	99,374,499.00
22020406	Other Maintenance Services	517,941,000.00	513,863,000.00	66,923,950.03	339,967,099.54	66.2%	173,895,900.46
22020407	Maintenance of Airports	70,000,000.00	70,000,000.00	30,238,000.00	69,838,000.00	99.8%	162,000.00
22020409	Maintenance of Railways	250,000.00	250,000.00	-	-	0.0%	250,000.00
22020410	Maintenance of Street Lightings	3,952,468,000.00	3,952,468,000.00	1,361,505,840.01	3,487,357,770.01	88.2%	465,110,229.99
22020411	Maintenance of Communication Equipments	5,959,000.00	5,959,000.00	3,015,377.00	3,920,277.00	65.8%	2,038,723.00
22020413	Minor Road Maintenance	12,000,000.00	12,000,000.00	-	6,000,000.00	50.0%	6,000,000.00
22020415	Maintenance of Water Facilities	15,205,000.00	15,205,000.00	1,514,714.00	4,750,083.00	31.2%	10,454,917.00
22020416	Maintenance of Parks / Gardens	2,000,000.00	2,000,000.00	953,000.00	1,093,000.00	54.7%	907,000.00
22020417	Maintenance of Other Infrastructure	400,000.00	400,000.00	154,505.00	154,505.00	38.6%	245,495.00
22020418	Maintenance of Educational Equipments	15,471,000.00	15,471,000.00	4,880,924.00	8,253,229.00	53.3%	7,217,771.00
22020419	Maintenance of Educational Buildings	94,540,000.00	94,540,000.00	21,664,226.00	30,541,226.00	32.3%	63,998,774.00
22020420	Maintenance of Medical Equipments	14,271,000.00	14,271,000.00	4,779,800.00	8,177,000.00	57.3%	6,094,000.00
22020421	Maintenance of Health Institution Buildings	5,600,000.00	5,600,000.00	2,372,166.00	3,962,166.00	70.8%	1,637,834.00
22020422	Maintenance of NYSC Orientation Camp & Sport Center	1,500,000.00	1,500,000.00	629,299.00	1,262,299.00	84.2%	237,701.00
22020424	Maintenance of Guest Houses and Lodges	5,700,000.00	5,700,000.00	1,250,000.00	2,836,500.00	49.8%	2,863,500.00
22020425	Maintenance of Lab/Workshop Tools and Instrument	22,351,000.00	22,351,000.00	8,009,672.00	11,689,772.00	52.3%	10,661,228.00
22020426	Maintenance of Higher Institutions departments	4,200,000.00	4,200,000.00	1,291,735.10	3,614,695.00	86.1%	585,305.00
220205	Training - General	612,109,000.00	683,609,000.00	219,712,621.25	293,213,169.03	42.9%	390,395,830.97
22020501	Local Training	467,868,000.00	533,368,000.00	161,777,781.25	223,720,572.78	41.9% 55.6%	309,647,427.22
22020502	International Training	102,500,000.00	108,500,000.00	52,505,640.00	60,311,735.00		48,188,265.00
22020503 22020504	Manpower Planning and Other Staff Development Expenses  Public Financial Management Core Group Activities	31,741,000.00 10,000,000.00	31,741,000.00 10,000,000.00	5,429,200.00	8,530,861.25 650,000.00	26.9% 6.5%	23,210,138.75 9,350,000,00
22020504 220206	Other Services - General	1,295,152,000.00		241 018 612 80	1,001,309,791.00	6.5% <b>69.0%</b>	450,004,209.00
220206	Security Services	434,700,000.00	<b>1,451,314,000.00</b> 434,700,000.00	<b>241,018,612.80</b> 108,996,571.37	256,966,425.37	59.1%	177,733,574.63
22020602	Office Rent	1,550,000.00	1,550,000.00	290,000.00	290,000.00	18.7%	1,260,000.00
22020602	Residential Rent	20,095,000.00	1,350,000.00	4,149,067.00	5,455,067.00	27.5%	14,401,933.00
22020603	Security Vote (Including Operations)	601,000,000.00	751,000,000.00	101,621,334.00	617,112,171.63	82.2%	133,887,828.37
22020605	Cleaning and Fumigation Services	148,651,000.00	155,051,000.00	21,246,806.43	87,575,425.00	56.5%	67,475,575.00
22020606	Land Use Charges	19,850,000.00	19,850,000.00	466,100.00	11,986,500.00	60.4%	7,863,500.00
22020608	Rental of Plants, Equipments & Machinaries	988,000.00	988,000.00	10,500.00	10,500.00	1.1%	977,500.00
22020609	Guidance and Counselling Services	6,020,000.00	6,020,000.00	1,476,169.00	4,482,169.00	74.5%	1,537,831.00
22020610	Environmental Services	13,628,000.00	13,628,000.00	1,203,800.00	5,536,600.00	40.6%	8,091,400.00
22020611	Enumeration and Registration Exercises	100,000.00	100,000.00	1,203,000.00	3,330,000.00	0.0%	100,000.00
22020612	Recruitment and Employment Activities	25,570,000.00	25,570,000.00	1,348,265.00	11,368,333.00	44.5%	14,201,667.00
22020613	State Court Witnesses	18,000,000.00	18,000,000.00	1,540,205.00	11,500,555.00	0.0%	18,000,000.00
22020614	Hotels and Temporary Accomodatiom	5.000,000.00	5,000,000.00	210,000.00	526,600.00	10.5%	4,473,400.00
2202007	Consulting and Professional Services	253,196,000.00	1,681,796,000.00	143,577,988.30	268,253,170.30	16.0%	1,413,542,829.70
22020701	Financial Consulting	86,500,000.00	1,486,700,000.00	86,725,539.30	172,800,289.30	11.6%	1,313,899,710.70
22020702	Information Technology Consulting	11,149,000.00	11,149,000.00	2,285,000.00	3,407,850.00	30.6%	7,741,150.00
22020703	Legal Service	47,645,000.00	72,645,000.00	6,148,200.00	36,995,467.00	50.9%	35,649,533.00
22020704	Engineering Services	3,200,000.00	3,200,000.00	680,000.00	1,480,000.00	46.3%	1,720,000.00
22020705	Architectural Services	2,500,000.00	2,500,000.00	-	20,000.00	0.8%	2,480,000.00
22020706	Surveying Services	1,590,000.00	1,590,000.00	186,000.00	586,000.00	36.9%	1,004,000.00
22020707	Agricultural Consulting	2,100,000.00	2,100,000.00	600,000.00	600,000.00	28.6%	1,500,000.00
22020708	Medical Consulting	3,000,000.00	3,000,000.00	98,750.00	364,500.00	12.2%	2,635,500.00
22020709	Auditing of Accounts	60,500,000.00	63,900,000.00	20,228,015.00	24,064,000.00	37.7%	39,836,000.00
22020710	Research and Documentation	5,432,000.00	5,432,000.00	2,047,200,00	3,298,000.00	60.7%	2,134,000.00
22020711	Supervision and Management Fees	29,480,000.00	29,480,000.00	24,479,284.00	24,537,064.00	83.2%	4,942,936.00
22020712	Dock Brief Service	100,000.00	100,000.00	100,000.00	100,000.00	100.0%	-
220208	Fuel and Lubricant - General	1,438,990,000.00	1,704,790,000.00	535,629,885.50	962,493,765.02	56.5%	742,296,234.98
22020801	Motor Vehicle Fuel Cost	252,600,000.00	359,400,000.00	117,563,523.30	209,525,684.00	58.3%	149,874,316.00
22020802	Other Transport Equipment Fuel Cost	450,000.00	450,000.00	60,000.00	186,000.00	41.3%	264,000.00
22020803	Plant / Generator Fuel Cost	1,152,480,000.00	1,311,480,000.00	414,232,212.20	742,375,588.02	56.6%	569,104,411.98
22020806	Cooking Gas / Fuel Cost	720,000.00	720,000.00	120,000.00	195,000.00	27.1%	525,000.00
22020807	Lubricants and Other Oils	32,740,000.00	32,740,000.00	3,654,150.00	10,211,493.00	31.2%	22,528,507.00
220209	Financial Charges - General	29,363,000.00	29,719,000.00	2,865,079.53	6,527,811.29	22.0%	23,191,188.71
22020901	Bank Charges (Other than Interest)	16,363,000.00	16,719,000.00	2,865,079.53	6,527,811.29	39.0%	10,191,188.71
22020902	Insurance Premium	12,900,000.00	12,900,000.00	-	-	0.0%	12,900,000.00
22020910	Interest on Overdraft	100,000.00	100,000.00	-	-	0.0%	100,000.00

Jigawa State Government Budget Performance Report 2023 Q3 - Total Expenditure by Economic Classification

Code	Economic	2023 Original Budget	2023 Revised Budget	2023 Q3 Performance	2023 Performance Year to Date (Q1-Q3)	% Performance Year to Date against 2023 Revised Budget	Balance (against Revised Budget)
220210	Miscellaneous Expenses - General	9,846,808,000.00	15,499,958,000.00	2,752,697,199.98	5,646,916,104.33	36.4%	9,853,041,895.67
22021001	Refreshment and Meals	318,804,000.00	350,404,000.00	172,187,108.00	237,401,825.00	67.8%	113,002,175.00
22021002	Honorarium and Sitting Allowance Payments	897,719,000.00	895,319,000.00	421,092,289.76	675,311,292.35	75.4%	220,007,707.65
22021003	Publicity and Advertisements	157,518,000.00	153,718,000.00	66,461,320.00	79,339,371.63	51.6% 134.2%	74,378,628.37
22021004 22021005	Medical Expenses FAAC Meetings	51,720,000.00 7,400,000.00	81,720,000.00 7,400,000.00	10,311,616.00 200,000.00	109,673,116.00 3,940,000.00	134.2% 53.2%	- 27,953,116.00 3,460,000.00
22021003	Postage and Courier Services	26,586,000.00	26,586,000.00	3,421,642.00	7,144,292.00	26.9%	19,441,708.00
22021007	Welfare Packages	41,842,000.00	41,842,000.00	10,300,000.00	11,913,000.00	28.5%	29,929,000.00
22021008	Subscription to Professional Bodies / National Council Registration	52,380,000.00	51,880,000.00	8,135,000.00	13,250,893.00	25.5%	38,629,107.00
22021009	Sporting Activities	151,350,000.00	151,350,000.00	53,931,000.00	56,473,000.00	37.3%	94,877,000.00
22021010	Direct Teaching & Laboratory Cost	10,000,000.00	10,000,000.00	245,300.00	245,300.00	2.5%	9,754,700.00
22021014	Annual Planning & Budget Processes Expenses and Administration	5,387,000.00	18,387,000.00	-	24,500.00	0.1%	18,362,500.00
22021020	Election Logistic Supports	40,000,000.00	7,000,000.00	-	6,127,529.00	87.5%	872,471.00
22021041	Contingency	1,200,000,000.00	4,717,000,000.00	-	-	0.0%	4,717,000,000.00
22021043	Official Presents and Souvenirs	102,590,000.00	103,490,000.00	50,677,100.00	54,719,695.00	52.9%	48,770,305.00
22021044	Committees and Commissions	1,598,588,000.00	1,644,788,000.00	127,700,218.00	945,604,218.00	57.5%	699,183,782.00
22021045	Institutional Feeding	2,367,703,000.00	4,042,703,000.00	1,057,287,983.00	1,844,582,477.04	45.6%	2,198,120,522.96
22021046 22021047	Livestock feeding and Medicament	2,900,000.00	2,900,000.00	618,950.00	1,223,950.00	42.2% 14.8%	1,676,050.00
22021047	Community Engagement, Sensitization & Mobilization Activit  Religious Pilgrimage Operations	55,028,000.00 606,000,000.00	53,528,000.00 606,000,000.00	5,885,758.00 72,367,517.00	7,940,758.00 125,329,677.00	20.7%	45,587,242.00 480,670,323.00
22021046	Special Health Programmes & Initiatives	15,057,000.00	15,057,000.00	11,330,500.00	11,440,500.00	76.0%	3,616,500.00
22021049	Official Ceremonies and Celebrations	38,515,000.00	38,515,000.00	9,545,000.00	12,425,000.00	32.3%	26,090,000.00
22021051	Special Education Programmes & Initiatives	240,000.00	240,000.00	74,000.00	74,000.00	30.8%	166,000.00
22021052	Project Monitoring & Evaluation (M & E) Expenses	135,375,000.00	133,525,000.00	44,771,883.00	95,086,725.80	71.2%	38,438,274.20
22021053	National Councils Meetings	23,350,000.00	23,350,000.00	2,816,500.00	3,466,500.00	14.8%	19,883,500.00
22021054	Zonal Office Operational Expenses	105,600,000.00	160,800,000.00	87,361,445.22	111,287,716.51	69.2%	49,512,283.49
22021055	Student Exchange Programme	70,000,000.00	89,000,000.00	5,866,400.00	26,716,400.00	30.0%	62,283,600.00
22021056	Quranic Recitation and Other Religious Competitions	65,500,000.00	65,500,000.00	23,055,420.00	23,055,420.00	35.2%	42,444,580.00
22021057	Casual Workers	903,296,000.00	927,296,000.00	438,924,973.00	723,662,673.00	78.0%	203,633,327.00
22021058	Public Service Reforms & SERVICOM Expenses	2,000,000.00	2,000,000.00	386,500.00	761,000.00	38.1%	1,239,000.00
22021059	Council of Ulama, Hisba & Other Religious Groups Activities	155,000,000.00	325,000,000.00	-	-	0.0%	325,000,000.00
22021060	Nutrition Activities	3,500,000.00	3,500,000.00	1,349,882.00	1,970,882.00	56.3%	1,529,118.00
22021061	Juvenile Court Operational Expenses	2,000,000.00	2,000,000.00	1,000,000.00	1,000,000.00	50.0%	1,000,000.00
22021063	Accreditation Activities	13,000,000.00	13,000,000.00	3,000,000.00	3,000,000.00	23.1%	10,000,000.00
22021064 22021065	Emergency Preparedness and Response  Awards and Prizes of Excellence	21,000,000.00 2,200,000.00	21,000,000.00 2,200,000.00	-	10,449,514.00	49.8% 0.0%	10,550,486.00 2,200,000.00
22021065	Operational Expenses of Special Advisers, Assistants & Other Aides	124,750,000.00	184,050,000.00	-	129,620,000.00	70.4%	54,430,000.00
22021067	SOCU Social Investment Programme Interventions	2,500,000.00	2,500,000.00	_	129,020,000:00	0.0%	2,500,000.00
22021068	Governing Council Expenses	610,000.00	610,000.00	-	247,500.00	40.6%	362,500.00
22021069	Project / Programmes Coordination Expenses	30,200,000.00	50,200,000.00	6,220,000.00	28,640,000.00	57.1%	21,560,000.00
22021071	Protocol Services & Expenses	50,000,000.00	50,000,000.00	29,652,000.00	47,152,000.00	94.3%	2,848,000.00
22021072	School Clubs Activities	10,100,000.00	10,100,000.00	-	-	0.0%	10,100,000.00
22021073	Guidance & Counselling Activities	8,000,000.00	8,000,000.00	60,000.00	244,000.00	3.1%	7,756,000.00
22021074	Primary Healthcare (LGA & Wards) Operations	95,000,000.00	95,000,000.00	18,165,254.00	52,614,244.00	55.4%	42,385,756.00
22021075	Extra-curricula Activities (Quiz, Debates, etc)	1,000,000.00	1,000,000.00	35,000.00	35,000.00	3.5%	965,000.00
22021076	Girls Child Health-Education Programme	62,000,000.00	97,000,000.00	-	60,319,700.00	62.2%	36,680,300.00
22021077	Sexual Assault Referral Centre Expenses	7,000,000.00	7,000,000.00	4,758,514.00	4,758,514.00	68.0%	2,241,486.00
22021078	Contractual Liabilities	200,000,000.00	200,000,000.00	-	115,142,794.00	57.6%	84,857,206.00
22021079 <b>2203</b>	Repayment of Outstanding Mortgages	6,500,000.00	6,500,000.00	3,501,127.00	3,501,127.00	53.9% <b>26.4%</b>	2,998,873.00
220301	LOANS AND ADVANCES Staff Loans and Advances	900,400,000.00 900,400,000.00	900,400,000.00 900,400,000.00	17,450,000.00 17,450,000.00	237,310,382.30 237,310,382.30	26.4%	663,089,617.70 663,089,617.70
220301	Motor Cycle Advances	30,000,000.00	30,000,000.00	3,500,000.00	13,100,000.00	43.7%	16,900,000.00
22030101	Bicycle Advances	15,000,000.00	15,000,000.00	6,600,000.00	8,000,000.00	53.3%	7,000,000.00
22030103	Refurbishing Advances	85,200,000.00	85,200,000.00	-	10,200,000.00	12.0%	75,000,000.00
22030104	Correspondence Advances	200,000.00	200,000.00	-	-	0.0%	200,000.00
22030106	Motor Vehicle Advance	720,000,000.00	720,000,000.00	-	190,900,000.00	26.5%	529,100,000.00
22030109	Professional Advances Loan	50,000,000.00	50,000,000.00	7,350,000.00	15,110,382.30	30.2%	34,889,617.70
2204	GRANTS AND CONTRIBUTIONS - GENERAL	585,179,000.00	818,879,000.00	76,328,998.00	1,242,422,438.41	151.7%	- 423,543,438.41
220401	Local Grants and Contributions	571,479,000.00	803,179,000.00	76,328,998.00	1,240,649,253.00	154.5%	- 437,470,253.00
22040101	Grants to other State Governments – Recurrent	150,000.00	150,000.00	-	-	0.0%	150,000.00
22040109	Grants to Communities and NGOs	54,929,000.00	61,029,000.00	2,669,587.00	19,126,587.00	31.3%	41,902,413.00
22040110	Grant to Academic Institutions	3,000,000.00	3,000,000.00	-	-	0.0%	3,000,000.00
22040112	Grant to Professional Bodies	2,000,000.00	2,000,000.00	230,000.00	230,000.00	11.5%	1,770,000.00
22040113	Assistance and Donations to Individual	511,400,000.00	737,000,000.00	73,429,411.00	1,221,292,666.00	165.7%	- 484,292,666.00
<b>220402</b> 22040203	FOREIGN GRANTS AND CONTRIBUTIONS  Grants and Contribution to International Organizations	13,700,000.00 13,700,000.00	15,700,000.00 15,700,000.00	-	<b>1,773,185.41</b> 1,773,185.41	11.3% 11.3%	<b>13,926,814.59</b> 13,926,814.59
22040203	oranic and conditional to International Organizations	13,700,000.00	15,/00,000.00		1,//3,185.41	11.5%	13,920,614.59

Jigawa State Government Budget Performance Report 2023 Q3 - Total Expenditure by Economic Classification

Code	Economic	2023 Original Budget	2023 Revised Budget	2023 Q3 Performance	2023 Performance Year to Date (Q1-Q3)	% Performance Year to Date against 2023 Revised Budget	Balance (against Revised Budget)
2206	PUBLIC DEBT CHARGES	4,800,000,000.00	4,800,000,000.00	3,458,445,032.55	5,858,906,793.61	122.1%	- <i>1,058,906,793.61</i>
220601	FOREIGN INTEREST / DISCOUNT	100,000,000.00	100,000,000.00	90,325,063.68	167,770,065.88	167.8%	67,770,065.88
22060101	FOREIGN INTEREST /DISCOUNT - SHORT TERM BORROWINGS	100,000,000.00	100,000,000.00	90,325,063.68	167,770,065.88	167.8%	67,770,065.88
220602	DOMESTIC INTEREST / DISCOUNT	1,500,000,000.00	1,500,000,000.00	1,929,135,606.38	2,835,029,141.10	189.0%	1,335,029,141.10
22060201	DOMESTIC INTEREST / DISCOUNT - SHORT TERM BORROWINGS	1,500,000,000.00	1,500,000,000.00	1,929,135,606.38	2,835,029,141.10	189.0%	1,335,029,141.10
220603	FOREIGN PRINCIPAL	500,000,000.00	500,000,000.00	331,591,936.58	727,832,934.12	145.6%	227,832,934.12
22060301	FOREIGN PRINCIPAL - SHORT TERM BORROWINGS	500,000,000.00	500,000,000.00	331,591,936.58	727,832,934.12	145.6%	227,832,934.12
220604	DOMESTIC PRINCIPAL	2,700,000,000.00	2,700,000,000.00	1,107,392,425.91	2,128,274,652.51	78.8%	571,725,347.49
22060401	DOMESTIC PRINCIPAL - SHORT TERM BORROWINGS	2,700,000,000.00	2,700,000,000.00	1,107,392,425.91	2,128,274,652.51	78.8%	571,725,347.49
2207	Transfers - Payments	254,000,000.00	254,000,000.00	59,584,670.01	178,754,010.03	70.4%	75,245,989.97
220701	Transfer to Fund Recurrent Expenditure - Payments	254,000,000.00	254,000,000.00	59,584,670.01	178,754,010.03	70.4%	75,245,989.97
22070103	Payment of Share of State IGR (State Taxes) to Local Governments	54,000,000.00	54,000,000.00	13,334,670.00	40,004,010.00	74.1%	13,995,990.00
22070105	Stabilization Funds	200,000,000.00	200,000,000.00	46,250,000.01	138,750,000.03	69.4%	61,249,999.97
23	Capital Expenditure	94,773,000,000.00	142,366,000,000.00	12,123,446,604.56	54,664,287,451.85	<u>38.4%</u>	87,701,712,548.15
2301	FIXED ASSETS PURCHASED	10,531,097,000.00	14,203,397,000.00	665,717,222.14	4,866,359,602.62	34.3%	9,337,037,397.38
230101	Purchase of Fixed Assets - General	10,531,097,000.00	14,203,397,000.00	665,717,222.14	4,866,359,602.62	34.3%	9,337,037,397.38
23010101	Purchase/Acquisition Of Land	250,000,000.00	250,000,000.00	-	37,981,025.00	15.2%	212,018,975.00
23010103	Purchase of Residential Buildings	138,600,000.00	138,600,000.00	-	-	0.0%	138,600,000.00
23010104	Purchase of Motor Cycles	820,000,000.00	972,300,000.00	-	18,275,000.00	1.9%	954,025,000.00
23010105	Purchase Of Motor Vehicles	1,565,700,000.00	2,340,700,000.00	451,550,036.40	661,937,812.66	28.3%	1,678,762,187.34
23010108	Purchase Of Buses	41,000,000.00	41,000,000.00	-	-	0.0%	41,000,000.00
23010112	Purchase Of Office Furniture and Fittings	406,000,000.00	509,000,000.00	-	169,266,691.96	33.3%	339,733,308.04
23010113	Purchase Of Computers	97,180,000.00	106,180,000.00	-	-	0.0%	106,180,000.00
23010114	Purchase Of Computer Printers	8,090,000.00	8,090,000.00	-	-	0.0%	8,090,000.00
23010115	Purchase Of Photocopying Machines	1,500,000.00	1,500,000.00		-	0.0%	1,500,000.00
23010119	Purchase Of Power Generating Set	217,500,000.00	217,500,000.00	-	-	0.0%	217,500,000.00
23010121	Purchase Of Residential Furniture	60,000,000.00	60,000,000.00	49,851,246.25	49,851,246.25	83.1%	10,148,753.75
23010122	Purchase Of Health / Medical Equipment	2,605,664,000.00	4,502,664,000.00	-	2,348,548,619.54	52.2%	2,154,115,380.46
23010123	Purchase Of Fire Fighting Equipment	276,000,000.00	276,000,000.00	-	-	0.0%	276,000,000.00
23010124	Purchase Of Teaching / Learning Aid Equipment	1,347,260,000.00	1,349,260,000.00	21,110,190.00	398,269,369.81	29.5%	950,990,630.19
23010125	Purchase Of Library Books & Equipment	72,600,000.00	72,600,000.00	9,479,190.00	12,008,722.50	16.5%	60,591,277.50
23010126	Purchase Of Sporting / Gaming Equipment	2,600,000.00	2,600,000.00		-	0.0%	2,600,000,00
23010127	Purchase Of Agricultural Equipment	154,000,000.00	154,000,000.00	-	-	0.0%	154,000,000.00
23010128	Purchase Of Security Equipment	40,000,000,00	40,000,000,00	-	-	0.0%	40,000,000,00
23010132	Purchases Of Hilux	120,000,000.00	204,000,000.00	-	-	0.0%	204,000,000.00
23010140	Purchase of Information / Communication Equipment	111,930,000.00	111,930,000.00	-	-	0.0%	111,930,000,00
23010141	Purchase of School Furniture	926,184,000.00	1,426,184,000.00	93,512,800.63	879,426,693.36	61.7%	546,757,306.64
23010142	Purchase of Laboratory Equipment	674,010,000.00	709,010,000.00	10,520,810.00	190,862,028.82	26.9%	518,147,971.18
23010143	Purchase of Workshop Tools / Equipment	100,073,000.00	100,073,000.00	-	22,271,159,27	22.3%	77,801,840.73
23010144	Purchase of Heavy Plants and Equipment	100,000,000.00	100,000,000.00	-		0.0%	100,000,000,00
23010146	Purchase of other ICT equipment	282,000,000,00	384,000,000.00	29,000,000.00	70,087,202.59	18.3%	313,912,797,41
23010147	Purchase of Office Equipment	80,206,000.00	84,206,000.00	692,948.86	7,074,030.86	8.4%	77,131,969.14
23010148	Purchase of Relief & Other Supportive Materials	11,000,000.00	11,000,000.00	-	-	0.0%	11,000,000.00
23010149	Purchase of Electronic Equipment and Fittings	3,000,000.00	3,000,000.00	-	-	0.0%	3,000,000.00
23010151	Purchase of veternary Clinic Equipments	10,000,000.00	10,000,000.00	-	500,000.00	5.0%	9,500,000.00
23010151	Purchase of Funmigation Equipment	9,000,000.00	18,000,000.00	_	300,000.00	0.0%	18,000,000.00

2302	CONSTRUCTION / PROVISION	49,931,877,000.00	66,756,777,000.00	3,808,408,440.34	26,167,831,757.76	39.2%	40,588,945,242.24
230201	Contruction/Provision of Fixed Assets - General	49,931,877,000.00	66,756,777,000.00	3,808,408,440.34	26,167,831,757.76	39.2%	40,588,945,242.24
23020101	Construction/Provision Of Office Buildings	1,128,672,000.00	1,228,672,000.00	-	51,377,368.46	4.2%	1,177,294,631.54
23020102	Construction/Provision Of Residential Buildings	1,984,644,000.00	3,185,644,000.00	10,000,000.00	740,853,237.32	23.3%	2,444,790,762.68
23020103	Construction/Provision Of Electricity / Solar Power	1,507,011,000.00	1,692,011,000.00	135,805,109.85	560,456,982.68	33.1%	1,131,554,017.32
23020105	Construction/Provision Of Water Facilities	4,718,540,000.00	5,488,540,000.00	224,217,025.08	1,404,450,693.08	25.6%	4,084,089,306.92
23020106	Construction/Provision Of Hospitals/Health Centres	5,715,000,000.00	6,525,000,000.00	509,864,108.36	3,312,373,783.55	50.8%	3,212,626,216.45
23020107	Construction/Provision Of Public Schools	10,367,000,000.00	13,485,900,000.00	1,288,484,935.33	5,152,346,628.02	38.2%	8,333,553,371.98
23020111	Construction / Provision Of Libraries	255,500,000.00	917,500,000.00	15,000,000.00	455,545,244.94	49.7%	461,954,755.06
23020112	Construction / Provision Of Sporting Facilities	439,000,000.00	439,000,000.00			0.0%	439,000,000.00
23020113	Construction / Provision Of Agricultural Facilities	2,000,000.00	2,000,000.00	-	-	0.0%	2,000,000.00
23020114	Construction / Provision Of Roads	11,707,000,000.00	21,116,000,000.00	1,135,649,359.34	9,097,827,427.46	43.1%	12,018,172,572.54
23020118	Construction / Provision Of Infrastructure	1,196,000,000.00	1,196,000,000.00	457,161,707.27	465,726,307.27	38.9%	730,273,692.73
23020123	Construction Of Traffic /Street Lights	503,600,000.00	490,600,000.00	- , . , .	129,930,451.03	26.5%	360,669,548.97
23020124	Construction Of Markets/Parks	270,000,000.00	320,000,000.00	29,026,195.11	29,026,195.11	9.1%	290,973,804.89
23020125	Construction Of Power Generating Plants	8,000,000.00	8,000,000.00		-	0.0%	8,000,000.00
23020127	Construction Of ICT Infrastructures	160,000,000.00	160,000,000.00	-	2,151,148.10	1.3%	157,848,851.90
23020131	Construction/Provision Of Religious Structures	200,000,000.00	200,000,000.00	-	68,730,549.95	34.4%	131,269,450.05
23020132	Construction/Provision Of Other Institutional Structures	150,000,000.00	150,000,000.00	-	-	0.0%	150,000,000.00
23020133	Construction/Provision Of Public Convenience	539,000,000.00	739,000,000.00	-	204,602,003.09	27.7%	534,397,996.91
23020133	Grazing Reserves Development	110,000,000.00	110,000,000.00	3,200,000,00	10,611,050.00	9.6%	99,388,950.00
23020137	Artisan Training / Skill Acquisition	122,700,000.00	22,700,000.00	-	-	0.0%	22,700,000.00
23020140	Construction of Drainages, Barrages & other Erosion Control Structures	5,000,700,000,00	5,432,700,000.00	-	4,337,266,399.53	79.8%	1,095,433,600.47
23020140	Development of Health Training Institutions	5,000,000.00	5,000,000.00	-		0.0%	5,000,000.00
23020141	Provision of Sanitation Facilities	828,510,000.00	828,510,000.00	-	109,668,171.09	13.2%	718,841,828.91
23020142	Development of Agriculture	3.014.000.000.00	3,014,000,000.00	_	34,888,117.08	1.2%	2.979.111.882.92
2303	REHABILITATION / REPAIRS	7,610,020,000.00	25,137,620,000.00	2,992,576,900.56	16,402,471,559.58	65.3%	8,735,148,440.42
230301	Rehabilitation/Repairs of Fixed Assets - General	7,610,020,000.00	25,137,620,000.00	2,992,576,900.56	16,402,471,559,58	65.3%	8,735,148,440,42
23030101	Rehabilitation/Repairs Of Residential Buildings	1,121,200,000.00	1,348,200,000.00	103,057,755.47	290,197,897.85	21.5%	1,058,002,102.15
23030101	Rehabilitation/Repairs - Water Facilities	1,121,200,000.00	1,748,000,000.00	15,719,463.78	904,521,948.19	51.7%	843,478,051.81
23030104	Rehabilitation/Repairs-Hospitals/Health Centres	165,000,000.00	165.000,000.00	9,593,258,96	94,332,226.00	57.2%	70,667,774.00
23030105	Rehabilitation/Repairs - Public Schools	1,606,000,000.00	2,305,000,000.00	134,047,835.78	845,760,465.29	36.7%	1,459,239,534.71
23030100	Rehabilitation / Repairs - Libraries	25,000,000.00	25,000,000.00	134,047,035.70	645,760,465.29	0.0%	25,000,000.00
23030110	Rehabilitation / Repairs - Sporting Facilities	33,500,000.00	33,500,000.00		-	0.0%	33,500,000.00
23030111	Rehabilitation / Repairs - Agricultural Facilities	65,000,000.00	15,000,000.00	3,000,000.00	3,000,000.00	20.0%	12,000,000.00
23030112	Rehabilitation / Repairs - Roads	2,270,000,000.00	18.193.000,000.00	2.716.935.514.86	14.192.104.413.04	78.0%	4,000,895,586.96
		, .,,	-111	2,710,935,514.80	14,192,104,413.04		
23030115	Rehabilitation / Repairs - Water-Way	10,000,000.00	20,000,000.00	-	-	0.0%	20,000,000.00
23030116	Rehabilitation / Repairs - Air-Port / Aerodromes	250,000,000.00	150,000,000.00	- 10 222 071 71	- 42,472,600,24	0.0%	150,000,000.00
23030121	Rehabilitation / Repairs Of Office Buildings	311,500,000.00	461,800,000.00	10,223,071.71	42,473,609.21	9.2%	419,326,390.79
23030123	Rehabilitation/Repairs- Traffic /Street Lights	10,000,000.00	10,000,000.00	-	-	0.0%	10,000,000.00
23030127	Rehabilitation/Repairs- ICT Infrastructures	27,320,000.00	27,320,000.00		-	0.0%	27,320,000.00
23030128	Rehabilitation of Dams	68,000,000.00	68,000,000.00	-	30,081,000.00	44.2%	37,919,000.00
23030129	Rehabilitation of Irrigation Facilities	400,000,000.00	400,000,000.00	-	-	0.0%	400,000,000.00
23030130	Rehabilitation/Repairs of Other Institutional Buildings	29,000,000.00	69,300,000.00	-	-	0.0%	69,300,000.00
23030131	Rehabilitation/Repairs of Other Infrastructure	70,000,000.00	70,000,000.00	-	-	0.0%	70,000,000.00
23030133	Rehabilitation/Repairs of Other facilities	11,500,000.00	11,500,000.00	-	-	0.0%	11,500,000.00
23030134	Rehabilitation/Repairs of Vehicles	-	3,000,000.00	-	-	0.0%	3,000,000.00
23030135	Rehabilitation/Repairs of veternary Clinics	14,000,000.00	14,000,000.00	-	-	0.0%	14,000,000.00
2304	PRESERVATION OF THE ENVIRONMENT	5,200,850,000.00	7,065,150,000.00	273,720,477.58	737,460,342.34	10.4%	6,327,689,657.66
230401	Preservation of the Environment - General	5,200,850,000.00	7,065,150,000.00	273,720,477.58	737,460,342.34	10.4%	6,327,689,657.66
23040101	Tree Planting	8,000,000.00	8,000,000.00	-	-	0.0%	8,000,000.00
23040102	Erosion & Flood Control	462,000,000.00	2,305,000,000.00	270,529,227.58	733,884,092.34	31.8%	1,571,115,907.66
23040103	Wildlife & Nature Conservation	53,650,000.00	53,650,000.00	1,500,000.00	1,500,000.00	2.8%	52,150,000.00
23040105	Water and Environmental Pollution Prevention & Control	4,322,000,000.00	4,322,000,000.00	-	385,000.00	0.0%	4,321,615,000.00
23040106	Nurseries and Seedlings	40,000,000.00	40,000,000.00	-	-	0.0%	40,000,000.00
23040107	Forests and Shelterbelts	14,500,000.00	36,100,000.00	1,691,250.00	1,691,250.00	4.7%	34,408,750.00
23040108	Parks and Gardens	77,000,000.00	77,000,000.00	-	-	0.0%	77,000,000.00
23040109	Alternative Energy Development	223,700,000.00	223,400,000.00	_	_	0.0%	223,400,000.00

#### Jigawa State Government Budget Performance Report 2023 Q3 - Total Expenditure by Economic Classification

Code	Economic	2023 Original Budget	2023 Revised Budget	2023 Q3 Performance	2023 Performance Year to Date (Q1-Q3)	% Performance Year to Date against 2023 Revised Budget	Balance (against Revised Budget)
2305	OTHER CAPITAL PROJECTS	21,499,156,000.00	29,203,056,000.00	4,383,023,563.94	6,490,164,189.55	22.2%	22,712,891,810.45
230501	Acquisition of Non-Tangible Asset	21,499,156,000.00	29,203,056,000.00	4,383,023,563.94	6,490,164,189.55	22.2%	22,712,891,810.45
23050101	Research & Development and Census/Surveys	413,900,000.00	413,900,000.00	24,619,000.00	54,125,671.10	13.1%	359,774,328.90
23050102	Computer Software Acquisition	170,647,000.00	171,647,000.00	1,155,000.00	2,195,000.00	1.3%	169,452,000.00
23050103	Monitoring And Evaluation	761,810,000.00	944,810,000.00	18,525,331.05	65,126,659.05	6.9%	879,683,340.95
23050104	Anniversaries/Celebrations	31,000,000.00	31,000,000.00	-	1,230,000.00	4.0%	29,770,000.00
23050108	Capacity Building / Human Resource Development	4,159,240,000.00	4,219,240,000.00	499,582,700.02	1,253,415,924.39	29.7%	2,965,824,075.61
23050113	Nutrition Interventions (RuTF, IYCF, etc)	585,000,000.00	585,000,000.00	-	-	0.0%	585,000,000.00
23050114	Maternal and Child Healthcare Services	177,000,000.00	202,000,000.00	-	46,292,960.00	22.9%	155,707,040.00
23050115	Social Welfare Institutions Developmental Activities	13,103,959,000.00	17,889,059,000.00	2,025,556,671.87	3,128,055,081.05	17.5%	14,761,003,918.95
23050117	Counter funding of Development Assistance	948,000,000.00	948,000,000.00	-	-	0.0%	948,000,000.00
23050118	Purchase of Agricultural Inputs - Seeds, Fertilizer, etc.	40,000,000.00	290,000,000.00	-	-	0.0%	290,000,000.00
23050119	Renewal of Institutional Subscriptions and License	168,600,000.00	168,400,000.00	-	-	0.0%	168,400,000.00
23050135	Dev. of Ward Level Health Facilities for Basic Healthcare Provision	485,000,000.00	485,000,000.00	-	125,538,032.96	25.9%	359,461,967.04
23050136	Masterplan Development	60,000,000.00	60,000,000.00	13,584,861.00	13,584,861.00	22.6%	46,415,139.00
23050138	Recapitalization and Investments	395,000,000.00	2,795,000,000.00	1,800,000,000.00	1,800,600,000.00	64.4%	994,400,000.00

# 2.F Expenditure by Function

**Table 10: Total Expenditure by Function** 

Jigawa State Government Budget Performance Report 2023 Q3 - Total Expenditure by Functional Classification

Description							% Performance Year to	
Part   Department	Code	Function	2023 Original Budget	2023 Revised Budget	2023 Q3 Performance	2023 Performance	Date against 2023	
CHEMAL PRINCE SERVICES   23,399,930,000   33,396,230,000   40,011,079,77   73,381,377,736   54.1%   15,175,907,237		Total Fynenditure	185 075 000 000 00	242 775 000 000 00	38 375 092 773 17	118 147 533 278 45		124 627 466 721 55
DECUTIVE AND LEGISLATIVE GROUPS   1,409,000,000   4,400,117,007,770   7,309,016,771,20   44,49%   9,700,111,228.6   1,700,000,000   4,400,00	701							
DECLITIC AND LEGISLATIVE CONFOST   1,097,000,00000   1,009,003,722.55   3,093,253,121.81   43,7%   7,723,44697.1   1,097,000000   1,097,000000   1,098,003,722.57   3,047,777,162.11   43,7%   4,478,765,671   7,723   3,047,777,162.11   35,7%   4,478,765,671   7,723   3,047,777,162.11   35,7%   4,478,765,671   7,723   3,047,777,162.11   35,7%   4,679,777,162.11   3,047,777,162.11   35,7%   4,679,777,162.11   3,047,777,162.11   3	7011							
PRINCE AND PECCAL PAPERS   5,599 (420,0000   1,107,028,0000   2,432,742,115.11   3,687,661,655.51   4,579,551.47   4,679,5521.47   3,679,651.47   3,679,691.47   3,679,651.47   3,679,661.47   3,679,651.47   3,679,651.47   3,679,651.47   3,679,651.47   3,679,651.47   3,679,651.47   3,679,651.47   3,679,651.47   3,679,651.47   3,679,651.47   3,679,651.47   3,679,651.47   3,679,651.47   3,679,651.47   3,679,651.47   3,679,651.47   3,679,65								
CHERAL RESPONDED   1,000,000   1,100,000,000								
CREMAL PRINCIP OF THE PRINCIP STATES   1,450,600,000   2,889,600,000   3,469,600,000   4,460,000,000   4,460								
OyFRAIL PLANNING AND STATISTEKAL SERVICES   1,409,000,000   478,660(00.00   13,003)37.88   66,667(52.312   1.4%   4907(52)2,74%   10,000								
The Company Services   1,723,785,000   2,449,785,000   2,148,225,778   86,579   336,539,421								
PRINCE   CEMPRAL PRINCE SERVICES   99,000,000,000   1,100,000,000   1,93,12,287.37   875,079,781.07   77.8%   241,322,129								
PABLE DEST TARRACTIONS   5,000,000,000   5,000,000,000   3,458,445,032.55   5,974,049,587.61   119.5%   974,049,587.61   79.70   79.								
PARE   PRINCE CORPS   194,000,000,000   5,000,000,000   3,459,445,022.55   5,974,049,876.11   119.5%   074,000,870.00   13,334,670.00   40,004,010.00   74,14%   13,995,980.00   13,334,670.00   40,004,010.00   74,14%   13,995,980.00   74,000,000   74,								
TRANSPERS OF A GENERAL CHARACTER BETWEEN DIFFERENT LEVELS OF GOVERNMENT   5,000,000.00   13,334,670.00   4,004,010.00   74.1%   13,995,990.00   70.00   70.00   74.0								
TRANSPERS OF A CRIPBAL CHARACTER RETWEEN DIFFERENT LEVELS OF GOVERNMENT   \$1,000,000.000   \$1,323,457.000   \$40,000,000.000   \$7,11%   \$13,995,900.000   \$1,000,000.000   \$1,0								
PRILIC ORDER AND SARTY								
POLICE SERVICES   129,500,000.00   129								
POLICE SERVICES   12,500,000.00   12,950,000.00   24,480,755.25   64,554,441.75   15,2%   36,645,552.85   15,2%   36,645,552					884,899,271.89	1,810,837,182.58		
PRINCE   PRINCE TION SERVICES   425,000,000   425,200,000   24,480,755.25   64,554,441.75   15,2%   360,645,5582   30,7033   LAW COURTS   4,008,231,000   4,55,831,000.00   24,480,755.25   64,554,441.75   15,2%   360,645,5582   30,7033   LAW COURTS   4,008,231,000   4,508,381,000.00   860,418,516.64   1,746,282,740.83   37,5%   2,907,548,2591,7036   PUBLIC ORDER AND SAFETY NE.C.   40,000,000.00   45,000,000.00   -     0.0%   45,000,000.00   -     0.0%   45,000,000.00   -     0.0%   45,000,000.00   -     0.0%   45,000,000.00   -     0.0%   45,000,000.00   -     0.0%   45,000,000.00   -     0.0%   45,000,000.00   -     0.0%   45,000,000.00   -     0.0%   45,000,000.00   -     0.0%   45,000,000.00   -     0.0%   45,000,000.00   -     0.0%   45,000,000.00   0.0%   45,000,000.00   -   0.0%   45,000,000.00   -   0.0%   45,000,000.00   -   0.0%   45,000,000.00   -   0.0%   45,000,000.00   -   0.0%   45,000,000.00   -   0.0%   45,000,000.00   -   0.0%   45,000,000.00   -   0.0%   45,000,000.00   -   0.0%   45,000,000.00   -   0.0%   45,000,000.00   -   0.0%   45,000,000.00   -   0.0%   45,000,000.00   -   0.0%   45,000,000.00   -   0.0%   45,000,000.00   -   0.0%					-	-		
PREPROTECTION SERVICES					24 490 755 25	- 64 FE4 441 7F		
1,000,000,000   1,000,000								
10031   LAW COURTS			-11	-,,	, ,			
Public Order And SAFETY NE.C.   40,000,000.00								
PUBLIC ORDER AND SAFETY N.E.C.					860,418,516.64	1,/46,282,/40.83		
					-	-		
CAMPAIL   COMMIC COMMERCIAL, AND LABOUR AFFAIRS   2,763,363,000.00   2,837,363,000.00					-	-		
Company   Comp								
AGRICULTURE, FORESTRY, FISHING, AND HUNTING								
AGRICULTURE								
FORESTRY								
FISHING AND HUNTING   15,000,000.00   15,000,000.00								
RIEL AND ENERGY								
Total								
70436   NON ELECTRIC ENERGY   246,686,000.00   246,686,000.00   9,374,342.80   10,399,830.00   4.2%   236,286,170.00								
MINING OF MINERAL RESOURCES OTHER THAN MINERAL FUELS   59,855,000.00   59,855,000.00   3,712,841.75   18,676,832.95   31.2%   41,178,167.00								
MINING OF MINERAL RESOURCES OTHER THAN MINERAL FUELS   59,855,000.00   59,855,000.00   3,712,841.75   18,676,832.95   31.2%   41,178,167.00								
TRANSPORT   23,234,760,000.00								
ROAD TRANSPORT   22,984,760,000.00								
AIR TRANSPORT   250,000,000.00   150,0								
376,400,000.00   392,400,000.00   21,350,047.08   76,523,335.14   19.5%   315,876,664.8					5,290,840,019.34	31,292,231,114.38		
DISTRIBUTIVE TRADE, STORAGE AND WAREHOUSING   240,000,000.00   240,000,000.00   -   -   0.0%   240,000,000.00					-	-		
70473 TOURISM 20,000,000.00 36,000,000.00 - 7.0.0% 36,000,000.00 - 0.0% 36,000,000 - 0.0% 36,000,000 - 0.0% 36,000,000.00 - 0.0% 36,000					21,350,047.08	76,523,335.14		315,876,664.86
70474 MULTIPURPOSE DEVELOPMENT PROJECTS 116,400,000.00 116,400,000.00 21,350,047.08 76,523,335.14 65.7% 39,876,664.8 <b>7048 R &amp; D ECONOMIC AFFAIRS 90,000,000.00 90,000,000.00 0.0% 90,000,000.00 705 ENVIRONMENTAL PROTECTION 5,462,755,000.00 7,351,550,000.00 479,556,199.55 1,265,960,173.27 17,2% 6,085,898,26.7 7051 WASTE MANAGEMENT 516,400,000.00 538,600,000.00 180,634,327.12 447,541,258.08 83.1% 91,058,741.9 7053 POLLUTION ABATEMENT 7,000,000.00 7,000,000.00</b> - <b>385,000.00 5.5% 6,615,000.0 7055 ENVIRONMENTAL PROTECTION 7,000,000.00 7,000,000.00</b> - <b>385,000.00 5.5% 6,615,000.0 7053 POLLUTION ABATEMENT 7,000,000.00 7,000,000.00</b> - <b>385,000.00 5.5% 6,615,000.0 7056 ENVIRONMENTAL PROTECTION N.E.C. 4,939,350,000.00 6,805,950,000.00 298,921,872.43 818,033,915.19 12.0% 5,987,916,084.8</b>					-	-		
7048         R & D ECONOMIC AFFAIRS         90,000,000.00         90,000,000.00         -         -         0.0%         90,000,000.00           70482         R & D ACRICULTURE, FORESTRY, FISHING AND HUNTING         90,000,000.00         90,000,000.00         -         0.0%         90,000,000.00           705         ENVIRONMENTAL PROTECTION         5,462,750,000.00         7,351,550,000.00         479,556,199.55         1,265,960,173.27         17.2%         6,985,898,26.7           7051         WASTE MANAGEMENT         516,400,000.00         538,600,000.00         180,634,327.12         447,541,258.08         83.1%         91,058,741.9           7053         POLLUTION ABATEMENT         7,000,000.00         7,000,000.00         -         385,000.00         5.5%         6,615,000.0           70551         POLLUTION ABATEMENT         7,000,000.00         7,000,000.00         -         385,000.00         5.5%         6,615,000.0           70531         POLLUTION ABATEMENT         7,000,000.00         7,000,000.00         -         385,000.00         5.5%         6,615,000.0           7056         ENVIRONMENTAL PROTECTION N.E.C.         4,939,350,000.00         6,805,950,000.00         298,921,872.43         818,033,915.19         12.0%         5,987,916,084.8					-	-		36,000,000.00
70482 R & D AGRICULTURE, FORESTRY, FISHING AND HUNTING 90,000,000.00 90,000,000.00 - 0.00% 90,000,000.00 705 ENVIRONMENTAL PROTECTION 5,462,750,000.00 7,351,550,000.00 180,634,327.12 447,541,258.08 83.1% 91,058,741.9 7051 WASTE MANAGEMENT 516,400,000.00 538,600,000.00 180,634,327.12 447,541,258.08 83.1% 91,058,741.9 7053 POLLUTION ABATEMENT 516,400,000.00 7,000,000.00 7,000,000.00 - 385,000.00 5.5% 6,615,000.0 70551 POLLUTION ABATEMENT 7,000,000.00 7,000,000.00 - 385,000.00 5.5% 6,615,000.0 70556 ENVIRONMENTAL PROTECTION N.E.C. 4,939,350,000.00 6,805,950,000.00 298,921,872.43 818,033,915.19 12.0% 5,987,916,848.8					21,350,047.08	76,523,335.14		39,876,664.86
FIVE	7048				-	-		90,000,000.00
WASTE MANAGEMENT         516,400,000.00         538,600,000.00         180,634,327.12         447,541,258.08         83.1%         91,058,741.9           7051         WASTE MANAGEMENT         516,400,000.00         538,600,000.00         180,634,327.12         447,541,258.08         83.1%         91,058,741.9           7053         POLLUTION A BATEMENT         7,000,000.00         -         385,000.00         5.5%         6,615,000.0           70531         POLLUTION ABATEMENT         7,000,000.00         -         385,000.00         5.5%         6,615,000.0           7056         ENVIRONMENTAL PROTECTION N.E.C.         4,939,350,000.00         6,805,950,000.00         298,921,872.43         818,033,915.19         12.0%         5,987,916,084.8					-	-		90,000,000.00
70511 WASTE MANAGEMENT 516,400,000.00 538,600,000.00 180,634,327.12 447,541,258.08 83.1% 91,058,741.9 7053 POLLUTION ABATEMENT 7,000,000.00 7,000,000.00 - 385,000.00 5.5% 6,615,000.0 7051 POLLUTION ABATEMENT 7,000,000.00 7,000,000.00 - 385,000.00 5.5% 6,615,000.0 7056 ENVIRONMENTAL PROTECTION N.E.C. 4,939,350,000.00 6,805,950,000.00 298,921,872.43 818,033,915.19 12.0% 5,987,916,084.8	705							6,085,589,826.73
7053         POLLUTION ABATEMENT         7,000,000.00         7,000,000.00         -         385,000.00         5.5%         6,615,000.00           70531         POLLUTION ABATEMENT         7,000,000.00         7,000,000.00         -         385,000.00         5.5%         6,615,000.0           7056         ENVIRONMENTAL PROTECTION N.E.C.         4,939,350,000.00         6,805,950,000.00         298,921,872.43         818,033,915.19         12.0%         5,987,916,084.8	7051							91,058,741.92
70531 POLLUTION ABATEMENT 7,000,000.00 7,000,000.00 - 385,000.00 5.5% 6,615,000.00 7056 ENVIRONMENTAL PROTECTION N.E.C. 4,939,350,000.00 6,805,950,000.00 298,921,872.43 818,033,915.19 12.0% 5,987,916,084.8	70511				180,634,327.12			91,058,741.92
7056 ENVIRONMENTAL PROTECTION N.E.C. 4,939,350,000.00 6,805,950,000.00 298,921,872.43 818,033,915.19 12.0% 5,987,916,084.8	7053				•			6,615,000.00
	70531				-			6,615,000.00
70561 ENVIRONMENTAL PROTECTION N.E.C. 4,939,350,000.00 6,805,950,000.00 298,921,872.43 818,033,915.19 12.0% 5,987,916,084.8	7056	ENVIRONMENTAL PROTECTION N.E.C.	4,939,350,000.00	6,805,950,000.00	298,921,872.43	818,033,915.19		5,987,916,084.81
	70561	ENVIRONMENTAL PROTECTION N.E.C.	4,939,350,000.00	6,805,950,000.00	298,921,872.43	818,033,915.19	12.0%	5,987,916,084.81

Jigawa State Government Budget Performance Report 2023 Q3 - Total Expenditure by Functional Classification

Code	Function	2023 Original Budget	2023 Revised Budget	2023 Q3 Performance	2023 Performance Year to Date (Q1-Q3)	% Performance Year to Date against 2023 Revised Budget	Balance (against Revised Budget)
706	HOUSING AND COMMUNITY AMMENITIES	11,797,930,000.00	14,234,930,000.00	1,727,164,443.64	6,505,336,028.22	45.7%	7,729,593,971.78
7061	HOUSING DEVELOPMENT	1,109,854,000.00	1,109,854,000.00	54,548,060.59	413,730,218.63	37.3%	696,123,781.38
70611	HOUSING DEVELOPMENT	1,109,854,000.00	1,109,854,000.00	54,548,060.59	413,730,218.63	37.3%	696,123,781.38
7062	COMMUNITY DEVELOPMENT	558,333,000.00	658,333,000.00	252,472,624.56	366,595,728.94	55.7%	291,737,271.07
70621	COMMUNITY DEVELOPMENT	558,333,000.00	658,333,000.00	252,472,624.56	366,595,728.94	55.7%	291,737,271.07
7063	WATER SUPPLY	9,629,743,000.00	11,106,743,000.00	1,420,143,758.50	5,595,079,629.63	50.4%	5,511,663,370.37
70631	WATER SUPPLY	9,629,743,000.00	11,106,743,000.00	1,420,143,758.50	5,595,079,629.63	50.4%	5,511,663,370.37
7064	STREET LIGHTING	500,000,000.00	1,360,000,000.00	-	129,930,451.03	9.6%	1,230,069,548.97
70641	STREET LIGHTING	500,000,000.00	1,360,000,000.00	-	129,930,451.03	9.6%	1,230,069,548.97
707	HEALTH	27,809,519,000.00	31,559,519,000.00	4,712,379,517.36	15,656,018,407.25	49.6%	15,903,500,592.75
7071	MEDICAL PRODUCTS, A PPLIANCES, AND EQUIPMENT	118,000,000.00	118,000,000.00	-	-	0.0%	118,000,000.00
70711	PHARMACEUTICAL PRODUCTS	118,000,000.00	118,000,000.00	-	-	0.0%	118,000,000.00
7072	OUTPATIENT SERVICES	2,270,000,000.00	2,380,000,000.00	-	1,219,167,074.92	51.2%	1,160,832,925.08
70722	SPECIALIZED MEDICAL SERVICES	2,270,000,000.00	2,380,000,000.00	-	1,219,167,074.92	51.2%	1,160,832,925.08
7073	HOSPITAL SERVICES	12,345,049,000.00	15,609,049,000.00	1,760,230,068.18	8,320,732,969.58	53.3%	7,288,316,030.42
70731	GENERAL HOSPITAL SERVICES	8,785,980,000.00	10,782,980,000.00	1,652,418,691.37	6,661,840,260.13	61.8%	4,121,139,739.87
70732	SPECIALIZED HOSPITAL SERVICES	2,622,069,000.00	3,541,069,000.00	107,811,376.81	1,393,843,749.45	39.4%	2,147,225,250.55
70733	MEDICAL AND MATERNITY CENTRE SERVICES	937,000,000.00	1,285,000,000.00	-	265,048,960.00	20.6%	1,019,951,040.00
7074	PUBLIC HEALTH SERVICES	11,396,970,000.00	11,772,970,000.00	2,393,383,928.04	4,698,356,534.09	39.9%	7,074,613,465.91
70741	PUBLIC HEALTH SERVICES	11,396,970,000.00	11,772,970,000.00	2,393,383,928.04	4,698,356,534.09	39.9%	7,074,613,465.91
7075	R & D HEALTH	11,000,000.00	11,000,000.00	-	-	0.0%	11,000,000.00
70751	R & D HEALTH	11.000.000.00	11,000,000,00	-	-	0.0%	11,000,000,00
7076	HEALTH N.E.C.	1,668,500,000.00	1,668,500,000.00	558,765,521.15	1,417,761,828.67	85.0%	250,738,171.33
70761	HEALTH N.E.C.	1,668,500,000.00	1,668,500,000.00	558,765,521.15	1,417,761,828.67	85.0%	250,738,171.33
708	RECREATION, CULTURE AND RELIGION	2,096,910,000.00	2,266,910,000.00	253,985,113.84	473,729,043.38	20.9%	1,793,180,956.62
7081	RECREATIONAL AND SPORTING SERVICES	553,877,000.00	553,877,000.00	66,050,477.25	93,139,659.11	16.8%	460,737,340.89
70811	RECREATIONAL AND SPORTING SERVICES	553.877,000.00	553,877,000.00	66,050,477.25	93,139,659.11	16.8%	460,737,340.89
7082	CULTURAL SERVICES	86,656,000.00	86,656,000.00	8,780,749.25	19,777,596.30	22.8%	66,878,403.70
70821	CULTURAL SERVICES	86,656,000.00	86,656,000.00	8,780,749.25	19,777,596.30	22.8%	66,878,403.70
7083	BROADCASTING AND PUBLISHING SERVICES	625,577,000.00	625,577,000.00	140,458,363.74	241,283,196.87	38.6%	384,293,803.13
70831	BROADCASTING AND PUBLISHING SERVICES	625,577,000.00	625,577,000.00	140,458,363,74	241,283,196.87	38.6%	384,293,803.13
7084	RELIGIOUS AND OTHER COMMUNITY SERVICES	830,800,000.00	1,000,800,000.00	38,695,523.60	119,528,591.10	11.9%	881,271,408.90
70841	RELIGIOUS AND OTHER COMMUNITY SERVICES	830,800,000.00	1,000,800,000.00	38,695,523.60	119,528,591.10	11.9%	881,271,408.90
709	EDUCATION	66,177,498,000.00	74,628,098,000.00	12,635,942,712.52	37,344,080,293.44	50.0%	37,284,017,706.56
7091	PRE-PRIMARY AND PRIMARY EDUCATION	32,413,464,000.00	32,413,364,000.00	5,216,562,244.60	16,577,723,702.33	51.1%	15,835,640,297.68
70912	PRIMARY EDUCATION	32,413,464,000.00	32,413,364,000,00	5,216,562,244.60	16,577,723,702.33	51.1%	15.835.640.297.68
7092	SECONDARY EDUCATION	5,581,966,000.00	9,492,966,000.00	1,081,391,518.25	4,377,330,283.98	46.1%	5,115,635,716.02
70922	UPPER-SECONDARY EDUCATION	5,581,966,000.00	9,492,966,000.00	1,081,391,518.25	4,377,330,283.98	46.1%	5,115,635,716.02
7094	TERTIARY EDUCATION	17,464,530,000.00	20,779,230,000.00	2,582,999,896.84	9,052,025,258.94	43.6%	11,727,204,741.06
70941	FIRST STAGE OF TERTIARY EDUCATION	7,313,898,000.00	8,195,598,000.00	1,192,677,488.12	3,253,214,433.71	39.7%	4,942,383,566.30
70942	SECOND STAGE OF TERTIARY EDUCATION	10,150,632,000.00	12,583,632,000.00	1,390,322,408.73	5,798,810,825.24	46.1%	6,784,821,174.77
7095	EDUCATION NOT DEFINABLE BY LEVEL	2,977,047,000.00	2,977,047,000.00	1,016,541,182.56	1,701,373,582.36	57.1%	1,275,673,417.65
70951	EDUCATION NOT DEFINABLE BY LEVEL	2,977,047,000.00	2,977,047,000.00	1,016,541,182.56	1,701,373,582.36	57.1%	1,275,673,417.65
7097	R & D EDUCATION	122,530,000,00	122,530,000.00	15,928,712.75	41,265,174.65	33.7%	81,264,825.35
70971	R & D EDUCATION	122,530,000.00	122,530,000.00	15,928,712.75	41,265,174.65	33.7%	81,264,825.35
7098	EDUCATION N.E.C.	7,617,961,000.00	8,842,961,000.00	2,722,519,157.53	5,594,362,291.19	63.3%	3,248,598,708.81
70981	EDUCATION N.E.C	7,617,961,000.00	8,842,961,000.00	2,722,519,157.53	5,594,362,291.19	63.3%	3,248,598,708.81
710	SOCIAL PROTECTION	8,848,829,000.00	14,185,929,000.00	2,649,722,787.19	3,606,154,040.69	25.4%	10,579,774,959.31
7102	OLD AGE	2,460,528,000.00	3,460,528,000.00	589,723,708.65	1,246,570,998.12	36.0%	2,213,957,001.88
71021	OLD AGE	2,460,528,000.00	3,460,528,000.00	589,723,708.65	1,246,570,998.12	36.0%	2,213,957,001.88
71021 <b>7103</b>	SURVIVORS	165,130,000.00	165,130,000.00	10,287,433.00	13,226,585.04	8.0%	151,903,414.96
7103	SURVIVORS	165,130,000.00	165,130,000.00	10,287,433.00	13,226,585.04	8.0%	151,903,414.96
71031 <b>7104</b>	FAMILY AND CHILDREN	1,121,007,000.00	1,121,007,000.00	12,993,803.40	51,616,912.60	4.6%	1,069,390,087.40
71041	FAMILY AND CHILDREN	1,121,007,000.00	1,121,007,000.00	12,993,803.40	51,616,912.60	4.6%	1,069,390,087.40
71041 <b>7105</b>	UNEMPLOYMENT	86,700,000.00	86,700,000.00	21,544,661.25	51,616,912.60 <b>55,692,371.90</b>	4.5% <b>64.2%</b>	31,007,628.10
7105	UNEMPLOYMENT			21,544,661.25	55,692,371.90	64.2%	31,007,628.10
		86,700,000.00	86,700,000.00				
71001	SOCIAL PROTECTION N.E.C.	5,015,464,000.00	9,352,564,000.00	2,015,173,180.89	2,239,047,173.03	23.9%	7,113,516,826.97
71091	SOCIAL PROTECTION N.E.C.	5,015,464,000.00	9,352,564,000.00	2,015,173,180.89	2,239,047,173.03	23.9%	7,113,516,826.97

**Table 11: Personnel Expenditure by Function** 

Jigawa State Government Budget Performance Report 2023 Q3 - Personnel Expenditure by Functional Classification

Code	Function	2023 Original Budget	2023 Revised Budget	2023 Q3 Performance	2023 Performance Year to Date (Q1-Q3)	% Performance Year to Date against 2023 Revised Budget	Balance (against Revised Budget)
	<u>Total Personnel Expenditure</u>	57,120,000,000.00	58,713,300,000.00	13,745,249,822.20	37,217,346,130.59	<u>63.4%</u>	21,495,953,869.41
701	GENERAL PUBLIC SERVICES	3,699,588,000.00	3,804,588,000.00	606,763,605.07	1,824,538,254.92	48.0%	1,980,049,745.08
7011	EXECUTIVE AND LEGISLATIVE ORGANS, FINANCIAL AND FISCAL AFFAIRS, EXTERNAL AFFAI	1,866,728,000.00	1,866,728,000.00	259,788,610.48	884,810,706.37	47.4%	981,917,293.63
70111	EXECUTIVE AND LEGISLATIVE ORGANS	1,275,100,000.00	1,275,100,000.00	131,609,073.28	501,158,496.47	39.3%	773,941,503.53
70112	FINANCIAL AND FISCAL AFFAIRS	591,628,000.00	591,628,000.00	128,179,537.20	383,652,209.90	64.8%	207,975,790.10
7013	GENERAL SERVICES	1,772,160,000.00	1,877,160,000.00	322,178,877.58	900,814,598.53	48.0%	976,345,401.47
70131	GENERAL PERSONNEL SERVICES	1,132,600,000.00	1,237,600,000.00	248,612,764.16	643,706,026.67	52.0%	593,893,973.34
70132	OVERALL PLANNING AND STATISTICAL SERVICES	63,800,000.00	63,800,000.00	10,374,517.58	31,177,571.24	48.9%	32,622,428.77
70133	OTHER GENERAL SERVICES	575,760,000.00	575,760,000.00	63,191,595.85	225,931,000.63	39.2%	349,828,999.37
7016	GENERAL PUBLIC SERVICES N.E.C.	60,700,000.00	60,700,000.00	24,796,117.00	38,912,950.01	64.1%	21,787,049.99
70161	GENERAL PUBLIC SERVICES N.E.C.	60,700,000.00	60,700,000.00	24,796,117.00	38,912,950.01	64.1%	21,787,049.99
703	PUBLIC ORDER AND SAFETY	1,999,261,000.00	2,198,861,000.00	379,539,173.60	1,230,181,780.79	55.9%	968,679,219.21
7032	FIRE PROTECTION SERVICES	90,000,000.00	90,000,000.00	19,966,703.25	60,040,389.75	66.7%	29,959,610.25
70321	FIRE PROTECTION SERVICES	90,000,000.00	90,000,000.00	19,966,703.25	60,040,389.75	66.7%	29,959,610.25
7033	LAW COURTS	1,909,261,000.00	2,103,861,000.00	359,572,470.35	1,170,141,391.04	55.6%	933,719,608.96
70331	LAW COURTS	1,909,261,000.00	2,103,861,000.00	359,572,470.35	1,170,141,391.04	55.6%	933,719,608.96
7036	PUBLIC ORDER AND SAFETY N.E.C.	-	5,000,000.00	-	-	0.0%	5,000,000.00
70361	PUBLIC ORDER AND SAFETY N.E.C.	-	5,000,000.00	-	-	0.0%	5,000,000.00
704	ECONOMIC AFFAIRS	1,210,770,000.00	1,231,770,000.00	280,312,740.48	798,062,110.47	64.8%	433,707,889.54
7041	GENERAL ECONOMIC, COMMERCIAL, AND LABOUR AFFAIRS	85,023,000.00	85,023,000.00	16,723,529.15	51,358,777.25	60.4%	33,664,222.75
70411	GENERAL ECONOMIC AND COMMERCIALAFFAIRS	85,023,000.00	85,023,000.00	16,723,529.15	51,358,777.25	60.4%	33,664,222.75
7042	AGRICULTURE, FORESTRY, FISHING, AND HUNTING	849,666,000.00	870,666,000.00	202,089,727.08	566,139,419.83	65.0%	304,526,580.18
70421	AGRICULTURE	849,666,000.00	870,666,000.00	202,089,727.08	566,139,419.83	65.0%	304,526,580.18
7043	FUEL AND ENERGY	26,321,000.00	26,321,000.00	6,665,852.98	19,218,540.38	73.0%	7,102,459.63
70435	ELECTRICITY	23,135,000.00	23,135,000.00	5,895,405.38	17,422,605.58	75.3%	5,712,394.43
70436	NON ELECTRIC ENERGY	3,186,000.00	3,186,000.00	770,447.60	1,795,934.80	56.4%	1,390,065.20
7044	MINING, MANUFACTURING, AND CONSTRUCTION	12,900,000.00	12,900,000.00	2,912,841.75	6,932,752.95	53.7%	5,967,247.05
70441	MINING OF MINERAL RESOURCES OTHER THAN MINERAL FUELS	12,900,000.00	12,900,000.00	2,912,841.75	6,932,752.95	53.7%	5,967,247.05
7045	TRANSPORT	195,460,000.00	195,460,000.00	42,868,444.13	126,748,192.87	64.8%	68,711,807.14
70451	ROAD TRANSPORT	195,460,000.00	195,460,000.00	42,868,444.13	126,748,192.87	64.8%	68,711,807.14
7047	OTHER INDUSTRIES	41,400,000.00	41,400,000.00	9,052,345.40	27,664,427.20	66.8%	13,735,572.80
70474	MULTIPURPOSE DEVELOPMENT PROJECTS	41,400,000.00	41,400,000.00	9,052,345.40	27,664,427.20	66.8%	13,735,572.80
705	ENVIRONMENTAL PROTECTION	540,400,000.00	540,400,000.00	154,450,184.97	462,116,825.93	85.5%	78,283,174.07
7051	WASTE MANAGEMENT	425,400,000.00	425,400,000.00	127,557,540.12	381,153,003.08	89.6%	44,246,996.92
70511	WASTE MANAGEMENT	425,400,000.00	425,400,000.00	127,557,540.12	381,153,003.08	89.6%	44,246,996.92
7056	ENVIRONMENTAL PROTECTION N.E.C.	115,000,000.00	115,000,000.00	26,892,644.85	80,963,822.85	70.4%	34,036,177.15
70561	ENVIRONMENTAL PROTECTION N.E.C.	115,000,000.00	115,000,000.00	26,892,644.85	80,963,822.85	70.4%	34,036,177.15
706	HOUSING AND COMMUNITY AMMENITIES	730,230,000.00	730,230,000.00	175,453,842.10	513,129,635.01	70.3%	217,100,364.99
7061	HOUSING DEVELOPMENT	91,014,000.00	91,014,000.00	22,433,367.88	67,133,360.88	73.8%	23,880,639.13
70611	HOUSING DEVELOPMENT	91.014.000.00	91,014,000.00	22,433,367.88	67,133,360.88	73.8%	23,880,639,13
7062	COMMUNITY DEVELOPMENT	214,433,000.00	214,433,000.00	54,778,547.38	146,313,596.75	68.2%	68,119,403.26
70621	COMMUNITY DEVELOPMENT	214,433,000.00	214,433,000.00	54,778,547.38	146.313.596.75	68.2%	68,119,403,26
7063	WATER SUPPLY	424,783,000.00	424,783,000.00	98,241,926.85	299,682,677.39	70.5%	125,100,322.61
70631	WATER SUPPLY	424,783,000.00	424,783,000.00	98,241,926.85	299,682,677.39		125,100,322.61

Jigawa State Government Budget Performance Report 2023 Q3 - Personnel Expenditure by Functional Classification

Code	Function	2023 Original Budget	2023 Revised Budget	2023 Q3 Performance	2023 Performance Year to Date (Q1-Q3)	% Performance Year to Date against 2023 Revised Budget	Balance (against Revised Budget)
707	HEALTH	11,358,464,000.00	11,358,464,000.00	3,386,820,115.04	7,052,491,538.72	62.1%	4,305,972,461.28
7073	HOSPITAL SERVICES	5,113,964,000.00	5,113,964,000.00	737,911,781.12	2,508,137,171.86	49.0%	2,605,826,828.14
70731	GENERAL HOSPITAL SERVICES	4,239,961,000.00	4,239,961,000.00	725,657,568.31	2,201,652,845.29	51.9%	2,038,308,154.71
70732	SPECIALIZED HOSPITAL SERVICES	874,003,000.00	874,003,000.00	12,254,212.81	306,484,326.57	35.1%	567,518,673.43
7074	PUBLIC HEALTH SERVICES	5,194,500,000.00	5,194,500,000.00	2,356,639,286.78	3,627,867,046.20	69.8%	1,566,632,953.80
70741	PUBLIC HEALTH SERVICES	5,194,500,000.00	5,194,500,000.00	2,356,639,286.78	3,627,867,046.20	69.8%	1,566,632,953.80
7076	HEALTH N.E.C.	1,050,000,000.00	1,050,000,000.00	292,269,047.15	916,487,320.67	87.3%	133,512,679.33
70761	HEALTH N.E.C.	1,050,000,000.00	1,050,000,000.00	292,269,047.15	916,487,320.67	87.3%	133,512,679.33
708	RECREATION, CULTURE AND RELIGION	453,634,000.00	453,634,000.00	140,387,285.48	288,378,006.52	63.6%	165,255,993.48
7081	RECREATIONAL AND SPORTING SERVICES	106,877,000.00	106,877,000.00	13,330,031.25	40,419,213.11	37.8%	66,457,786.89
70811	RECREATIONAL AND SPORTING SERVICES	106,877,000.00	106,877,000.00	13,330,031.25	40,419,213.11	37.8%	66,457,786.89
7082	CULTURAL SERVICES	26,556,000.00	26,556,000.00	6,609,249.25	17,606,096.30	66.3%	8,949,903.70
70821	CULTURAL SERVICES	26,556,000.00	26,556,000.00	6,609,249.25	17,606,096.30	66.3%	8,949,903.70
7083	BROADCASTING AND PUBLISHING SERVICES	260,501,000.00	260,501,000.00	107,203,273.38	190,204,708.01	73.0%	70,296,291.99
70831	BROADCASTING AND PUBLISHING SERVICES	260,501,000.00	260,501,000.00	107,203,273.38	190,204,708.01	73.0%	70,296,291.99
7084	RELIGIOUS AND OTHER COMMUNITY SERVICES	59,700,000.00	59,700,000.00	13,244,731.60	40,147,989.10	67.2%	19,552,010.90
70841	RELIGIOUS AND OTHER COMMUNITY SERVICES	59,700,000.00	59,700,000.00	13,244,731.60	40,147,989.10	67.2%	19,552,010.90
709	EDUCATION	34,081,213,000.00	34,348,913,000.00	7,979,278,915.22	23,617,398,208.86	68.8%	10,731,514,791.14
7091	PRE-PRIMARY AND PRIMARY EDUCATION	21,377,064,000.00	21,377,064,000.00	4,917,222,717.18	14,459,658,568.11	67.6%	6,917,405,431.90
70912	PRIMARY EDUCATION	21,377,064,000.00	21,377,064,000.00	4,917,222,717.18	14,459,658,568.11	67.6%	6,917,405,431.90
7092	SECONDARY EDUCATION	1,862,972,000.00	1,862,972,000.00	453,874,525.60	1,364,059,219.25	73.2%	498,912,780.75
70922	UPPER-SECONDARY EDUCATION	1,862,972,000.00	1,862,972,000.00	453,874,525.60	1,364,059,219.25	73.2%	498,912,780.75
7094	TERTIARY EDUCATION	5,514,946,000.00	5,782,646,000.00	1,342,962,742.92	4,006,266,106.67	69.3%	1,776,379,893.33
70941	FIRST STAGE OF TERTIARY EDUCATION	2,823,758,000.00	2,890,458,000.00	677,720,944.50	2,010,145,911.19	69.5%	880,312,088.82
70942	SECOND STAGE OF TERTIARY EDUCATION	2,691,188,000.00	2,892,188,000.00	665,241,798.43	1,996,120,195.49	69.0%	896,067,804.52
7095	EDUCATION NOT DEFINABLE BY LEVEL	83,700,000.00	83,700,000.00	29,185,630.13	68,798,000.93	82.2%	14,901,999.08
70951	EDUCATION NOT DEFINABLE BY LEVEL	83,700,000.00	83,700,000.00	29,185,630.13	68,798,000.93	82.2%	14,901,999.08
7097	R & D EDUCATION	59,270,000.00	59,270,000.00	15,179,112.75	39,522,174.65	66.7%	19,747,825.35
70971	R & D EDUCATION	59,270,000.00	59,270,000.00	15,179,112.75	39,522,174.65	66.7%	19,747,825.35
7098	EDUCATION N.E.C.	5,183,261,000.00	5,183,261,000.00	1,220,854,186.65	3,679,094,139.26	71.0%	1,504,166,860.74
70981	EDUCATION N.E.C	5,183,261,000.00	5,183,261,000.00	1,220,854,186.65	3,679,094,139.26	71.0%	1,504,166,860.74
710	SOCIAL PROTECTION	3,046,440,000.00	4,046,440,000.00	642,243,960.25	1,431,049,769.37	35.4%	2,615,390,230.63
7102	OLD AGE	2,460,528,000.00	3,460,528,000.00	589,723,708.65	1,246,570,998.12	36.0%	2,213,957,001.88
71021	OLD AGE	2,460,528,000.00	3,460,528,000.00	589,723,708.65	1,246,570,998.12	36.0%	2,213,957,001.88
7103	SURVIVORS	165,130,000.00	165,130,000.00	10,287,433.00	13,226,585.04	8.0%	151,903,414.96
71031	SURVIVORS	165,130,000.00	165,130,000.00	10,287,433.00	13.226.585.04	8.0%	151,903,414.96
7104	FAMILY AND CHILDREN	51,558,000.00	51,558,000.00	10,776,803.40	33,651,912.60	65.3%	17,906,087.40
71041	FAMILY AND CHILDREN	51,558,000.00	51,558,000.00	10,776,803.40	33,651,912.60	65.3%	17,906,087.40
7105	UNEMPLOYMENT	74,100,000.00	74,100,000.00	16,918,661.25	51,066,371.90	68.9%	23,033,628.10
71051	UNEMPLOYMENT	74,100,000.00	74,100,000.00	16,918,661.25	51,066,371.90	68.9%	23,033,628.10
7109	SOCIAL PROTECTION N.E.C.	295,124,000.00	295,124,000.00	14,537,353.95	86,533,901.71	29.3%	208,590,098.29
71091	SOCIAL PROTECTION N.E.C.	295,124,000.00	295,124,000.00	14,537,353.95	86,533,901.71	29.3%	208,590,098.29

## **Table 12: Overhead Expenditure by Function**

Jigawa State Government Budget Performance Report 2023 Q3 - Overhead Expenditure by Functional Classification

Poil	\$87.645.85	2 38.8% 9 51.4% 8 62.6% 1 36.1% 7 19.9% 2 55.5%	16.173.914.928.34 9,209,754,106.68 3,341,752,230.71 1,481,902,840.62 1,859,849,390.09 5,560,611,501.03
Dili	016,164.93         3,528,188,769.25           5-46,557.93         2,476,297,159.3           4,495,607.00         1,051,891,609.9           746,460.19         1,377,413,498.9           9,88,750.94         779,947,998.6           145,800.00         15,174,951.8           ,611,909.25         582,290,584.3	9 51.4% 8 62.6% 1 36.1% 7 19.9% 2 55.5%	<b>3,341,752,230.71</b> 1,481,902,840.62 1,859,849,390.09
Total	,546,557.93 2,476,297,159.36 ,469,607.00 1,051,891,609.91 <b>46,460.19</b> 1, <b>377,413,498.97</b> ,988,750.94 779,947,998.67 145,800.00 15,174,951.86 ,611,909.25 582,290,548.47	8 62.6% 1 36.1% <b>7 19.9%</b> 2 55.5%	1,481,902,840.62 1,859,849,390.09
FINANCIAL AND FISCAL AFFAIRS   916,141,000.00   2,911,741,000.00   424	,469,607.00         1,051,891,609.91 <b>746,460.19 1,377,413,498.91</b> ,988,750.94         779,947,998.61 <b>145,800.00</b> 15,174,951.81           ,611,909.25         582,290,548.42	1 36.1% <b>7 19.9%</b> 2 55.5%	1,859,849,390.09
CENERAL SERVICES   3,187,325,000.00   6,938,025,000.00   580,70131   CENERAL PERSONNEL SERVICES   1,309,000,000.00   1,405,400,000.00   424   70132   OVERALL PLANNING AND STATISTICAL SERVICES   1,272,620,000.00   4,837,620,000.00   427   70133   OTHER GENERAL SERVICES   605,705,000.00   695,005,000.00   695,005,000.00   155   7016   GENERAL PUBLIC SERVICES N.E.C.   889,300,000.00   1,039,300,000.00   165, 7016   GENERAL PUBLIC SERVICES N.E.C.   889,300,000.00   1,039,300,000.00   165, 7017   PUBLIC DEBT TRANSACTIONS   200,000,000.00   200,000,000.00   7017   PUBLIC DEBT TRANSACTIONS   200,000,000.00   200,000,000.00   7017   PUBLIC DEBT TRANSACTIONS   200,000,000.00   200,000,000.00   7032   PIRE PROTECTION SERVICES   7,200,000.00   7,200,000.00   7,303, 7032   PIRE PROTECTION SERVICES   7,200,000.00   7,200,000.00   7,303   7,303   PUBLIC OUT OF THE SERVICES   7,200,000.00   7,200,000.00   7,303   7,303   PUBLIC OUT OF THE SERVICES   7,200,000.00   7,200,000.00   7,303   PUBLIC OUT OF THE SERVICES   7,200,000.00   7,200,000.00   37,303   PUBLIC OUT OF THE SERVICES   7,200,000.00   7,200,000.00   37,303   PUBLIC OUT OF THE SERVICES   7,200,000.00   7,200,000.00   369, 7033   PUBLIC OUT OF THE SERVICES   778,870,000.00   838,870,000.00   369, 7033   PUBLIC OUT OF THE SERVICES   778,870,000.00   388,870,000.00   369, 7036   PUBLIC OUT OF THE SERVICES   7,200,000.00   40,000,000.00	746,460.19         1,377,413,498.97           ,988,750.94         779,947,998.62           145,800.00         15,174,951.81           ,611,909.25         582,290,548.47	<b>19.9%</b> 2 55.5%	
70131   GENERAL PERSONNEL SERVICES	,988,750.94 779,947,998.62 145,800.00 15,174,951.80 ,611,909.25 582,290,548.47	2 55.5%	
OVERALE PLANNING AND STATISTICAL SERVICES	145,800.00 15,174,951.86 ,611,909.25 582,290,548.47		
70133	,611,909.25 582,290,548.47	81 0.3%	625,452,001.38
Dig   Ceneral Public Services N.E.C.   889,300,000.00   1,039,300,000.00   165,70161   Ceneral Public Services N.E.C.   889,300,000.00   1,039,300,000.00   165,7017   Public Debt Transactions   200,000,000.00   200,000,000,000   200,000,000.00   200,000,000.00   200,000,000,000   200,000,000,000   200,000,000,000   200,000,000,000   200,000,000,000   200,000,000,000   200,000,000,000   200,000,000,000   200,000,000,000   200,000,000,000   200,000,000,000   200,000,000,000   200,000,000,000   200,000,000,000   200,000,000,000   200,000,000,000   200,000,000,000   200,000,000,000,000   200,000,000,000   200,000,000,000   200,000,000,000   200,000,000,000   200,			4,822,445,048.12
Total   Ceneral Public Services N.E.C.   889,300,000.00   1,039,300,000.00   165			112,714,451.53
PUBLIC DEBT TRANSACTIONS   200,000,000.00   200,000,000.00   200,000,000.00   200,000,000.00   200,000,000.00   200,000,000.00   200,000,000.00   200,000,000.00   373,5   326,070,000.00   386,070,000.00   373,5   3826,070,000.00   372,00			222,533,168.94
PUBLIC ORDER AND SAFETY   PUBLIC ORDER AND SAFETY N.E.C.   PU	,516,170.37 816,766,831.06		222,533,168.94
PUBLIC ORDER AND SAFETY   826,070,000.00   886,070,000.00   373,7   373,2   FIRE PROTECTION SERVICES   7,200,000.00   7,200,000.00   4,2   373,2   3	- 115,142,794.00		84,857,206.00
Togst	- 115,142,794.00		84,857,206.00
True	525,541.95 416,570,307.95		469,499,692.05
Total	514,052.00 4,514,052.00		2,685,948.00
Total   Tota	,514,052.00 4,514,052.00		2,685,948.00
7036   PUBLIC ORDER AND SAFETY N.E.C.   40,000,000.00   40,000,000.00     70361   PUBLIC ORDER AND SAFETY N.E.C.   40,000,000.00   40,000,000.00     70362   ECONOMIC AFFAIRS   4,780,070,000.00   4,780,070,000.00     7041   GENERAL ECONOMIC, COMMERCIAL, AND LABOUR AFFAIRS   28,290,000.00   28,290,000.00     7041   GENERAL ECONOMIC AND COMMERCIALAFFAIRS   28,290,000.00   28,290,000.00     7042   AGRICULTURE, FORESTRY, FISHING, AND HUNTING   40,400,000.00   40,400,000.00     70421   AGRICULTURE   40,400,000.00   40,400,000.00     7043   RUEL AND ENERGY   598,175,000.00   598,175,000.00     70436   NON ELECTRIC ENERGY   596,375,000.00   596,375,000.00     70440   MINING, MANUFACTURING, AND CONSTRUCTION   2,455,000.00   2,455,000.00     70441   MINING OF MINERAL RESOURCES OTHER THAN MINERAL FUELS   2,455,000.00   2,455,000.00     7045   TRANSPORT   4,047,750,000.00   4,047,750,000.00   1,395,7047     7047   OTHER INDUSTRIES   63,000,000.00   63,000,000.00   12,27,7047     MULTIPURPOSE DEVELOPMENT PROJECTS   63,000,000.00   63,000,000.00   12,27,7047     MULTIPURPOSE DEVELOPMENT PROJECTS   63,000,000.00   63,000,000.00   12,27,700.0	011,489.95 412,056,255.95		426,813,744.05
PUBLIC ORDER AND SAFETY N.E.C.	,011,489.95 412,056,255.95		426,813,744.05
Told   ECONOMIC AFFAIRS   4,780,070,000.00   4,780,070,000.00   1,522;   Told   GENERAL ECONOMIC, COMMERCIAL, AND LABOUR AFFAIRS   28,290,000.00   28,290,000.00   13,1   Told   GENERAL ECONOMIC, COMMERCIAL AFFAIRS   28,290,000.00   28,290,000.00   13,1   Told   GENERAL ECONOMIC AND COMMERCIAL AFFAIRS   28,290,000.00   28,290,000.00   13,7   Told   AGRICULTURE, FORESTRY, FISHING, AND HUNTING   40,400,000.00   40,400,000.00   10,0   Told   AGRICULTURE   40,400,000.00   40,400,000.00   10,0   Told   AGRICULTURE   598,175,000.00   598,175,000.00   90,0   Told   FILE AND ENERGY   596,375,000.00   596,375,000.00   596,375,000.00   596,375,000.00   596,375,000.00   596,375,000.00   596,375,000.00   1,800,00		- <b>0.0%</b> - 0.0%	40,000,000.00
TO41   GENERAL ECONOMIC, COMMERCIAL, AND LABOUR AFFAIRS   28,290,000.00   28,290,000.00   13,7011   GENERAL ECONOMIC AND COMMERCIALAFFAIRS   28,290,000.00   28,290,000.00   13,70012   28,290,000.00   28,290,000.00   13,70012   28,290,000.00   28,290,000.00   13,70012   28,290,000.00   28,290,000.00   13,70012   28,290,000.00   28,290,000.00   13,70012   28,290,000.00   28,290,000.00   28,290,000.00   28,290,000.00   28,290,000.00   20,200,000   20,200,000.00   20,200,000.00   20,200,000.00   20,200,000   20,200,000.00			40,000,000.00
70411   GENERAL ECONOMIC AND COMMERCIALAFFAIRS   28,29,000.00   28,290,000.00   137042   AGRICULTURE, FORESTRY, FISHING, AND HUNTING   40,400,000.00   40,400,000.00   10,000.00   40,400,000.00   10,000.00   40,400,000.00   10,000.00   40,400,000.00   10,000.00   40,400,000.00   10,000.00   40,400,000.00   10,000.00			766,745,032.85
7042   AGRICULTURE, FORESTRY, FISHING, AND HUNTING   40,400,000.00   40,400,000.00   10,7   70421   AGRICULTURE   40,400,000.00   40,400,000.00   10,7   70432   RUEL AND EMERGY   598,775,000.00   598,175,000.00   90,7   70435   ELECTRICITY   596,375,000.00   596,375,000.00   596,375,000.00   7044   MINING, MANUFACTURING, AND CONSTRUCTION   1,800,000.00   1,800,000.00   7044   MINING OF MINERAL RESOURCES OTHER THAN MINERAL FUELS   2,455,000.00   2,455,000.00   7041   MINING OF MINERAL RESOURCES OTHER THAN MINERAL FUELS   4,947,750,000.00   4,047,750,000.00   7045   TRANSPORT   4,047,750,000.00   4,047,750,000.00   7046   MINING OF MINERAL RESOURCES OTHER THAN MINERAL FUELS   5,000.00   7047   OTHER INDUSTRIES   63,000,000.00   63,000,000.00   7047   MULTIPURPOSE DEVELOPMENT PROJECTS   63,000,000.00   7048   63,000,000.00   63,000,000.00   7049   MULTIPURPOSE DEVELOPMENT PROJECTS   63,000,000.00   7049   598,000.00   63,000,000.00   7049   MULTIPURPOSE DEVELOPMENT PROJECTS   63,000,000.00   7049   7040   MULTIPURPOSE DEVELOPMENT PROJECTS   7040   7040   7040   7040   7040   7040   7041   7040   7040   7040   7040   7040   7041   7040   7040   7040   7040   7041   7040   7040   7040   7040   7041   7040   7040   7040   7040   7041   7040   7040   7040   7040   7041   7040   7040   7040   7040   7041   7040   7040   7040   7040   7041   7040   7040   7040   7040   7041   7040   7040   7040   7040   7041   7040   7040   7040   7040   7041   7040   7040   7040   7040   7040   7040   7041   7040   7040   7040   7040   7040   7040   7041   7040   7040   7040   7040   7040   7040   7040   7040   7040   7041   7040   704	518,700.00 13,518,700.00		14,771,300.00
70421   AGRICULTURE	,518,700.00 13,518,700.00		14,771,300.00
Total   Fuel and Energy   598,175,000.00   598,175,000.00   90,70435   ELECTRICTRY   596,375,000.00   596,375,000.00   596,375,000.00   596,375,000.00   596,375,000.00   596,375,000.00   596,375,000.00   596,375,000.00   596,375,000.00   596,375,000.00   596,375,000.00   596,375,000.00   596,375,000.00   596,375,000.00   1,800,000.00   1,800,000.00   1,800,000.00   2,455,000.00   2,455,000.00   2,455,000.00   2,455,000.00   2,455,000.00   2,455,000.00   2,455,000.00   2,455,000.00   3,400,000.0	019,287.51 16,936,215.93		23,463,784.07
TO435   ELECTRICITY   S96,375,000.00	,019,287.51 16,936,215.93		23,463,784.07
70436   NON ELECTRIC ENERGY   1,800,000.00   1,80	344,192.88 369,925,062.27		228,249,937.73
7044   MINING, MANUFACTURING, AND CONSTRUCTION   2,455,000.00   2,455,000.00   8	,983,269.39 369,564,138.78		226,810,861.22
70441         MINING OF MINERAL RESOURCES OTHER THAN MINERAL FUELS         2,455,000.00         2,455,000.00         2,455,000.00           7045         TRANSPORT         4,047,750,000.00         4,047,750,000.00         4,047,750,000.00         1,395,300           70451         ROAD TRANSPORT         4,047,750,000.00         4,047,750,000.00         4,047,750,000.00         1,395           7047         OTHER INDUSTRIES         63,000,000.00         63,000,000.00         12,700           70474         MULTIPURPOSE DEVELOPMENT PROJECTS         63,000,000.00         63,000,000.00         12	360,923.49 360,923.49		1,439,076.51
7045         TRANSPORT         4,047,750,000.00         4,047,750,000.00         1,395,70451           70451         ROAD TRANSPORT         4,047,750,000.00         4,047,750,000.00         4,047,750,000.00         1,395,7047           7047         OTHER INDUSTRIES         63,000,000.00         63,000,000.00         12,7047           70474         MULTIPURPOSE DEVELOPMENT PROJECTS         63,000,000.00         63,000,000.00         12,7047	<b>800,000.00 800,000.00</b> 800,000.00		1,655,000.00
70451         ROAD TRANSPORT         4,047,750,000.00         4,047,750,000.00         1,395           7047         OTHER INDUSTRIES         53,000,000.00         63,000,000.00         12,7           70474         MULTIPURPOSE DEVELOPMENT PROJECTS         63,000,000.00         63,000,000.00         12,7			1,655,000.00
7047         OTHER INDUSTRIES         63,000,000.00         63,000,000.00         12,7           70474         MULTIPURPOSE DEVELOPMENT PROJECTS         63,000,000.00         63,000,000.00         12	386,701.01 3,574,031,081.01 .386,701.01 3.574,031.081.01		<b>473,718,918.99</b> 473,718,918.99
70474 MULTIPURPOSE DEVELOPMENT PROJECTS 63,000,000.00 63,000,000.00 12	,586,701.01 5,574,031,081.01 284,301.25 38,113,907.94		
			24,886,092.06
	,284,301.25 38,113,907.94 076,787.00 68,074,255.00		24,886,092.06 - <b>15.374.255.00</b>
	076,787.00 66,388,255.00 076,787.00 66,388,255.00		- 25,388,255.00
	,076,787.00 66,388,255.00		- 25,388,255.00
70011 WHO I PROVINCIAL PROTECTION N.E.C. 10,200,000.00 11,700,000.00 337,000.00 11,700	- 1,686,000.00		10,014,000.00
70561 ENVIRONMENTAL PROTECTION N.E.C. 10,200,000.00 11,700,000.00	- 1,686,000.00		10,014,000.00
	357,251.68 2,996,998,963.88		266,001,036.12
	310,831.71 22,601,400.00		12,548,600.00
	,310,831.71 22,601,400.00		12,548,600.00
	101,077.18 206,609,102.00		156,390,898.00
	,101,077.18 206,609,102.00		156,390,898.00
	945,342.79 2,767,788,461.88		97.061.538.12
	,945,342.79 2,767,788,461.88		97,061,538.12
	302,035.00 1,500,866,311.14		677,574,688.86
	1,500,600,511.1- 154,178.70 925,117,087.14		506,353,912.86
	,597,014.70 827,996,003.14		416,408,996,86
	,557,164.00 97,121,084.00		89,944,916.00
	151,382.30 74,474,716.00		73,995,284.00
	,151,382.30 74,474,716.00 7151,382.30 74,474,716.00		73,995,284.00
	196,474.00 501,274,508.00		97,225,492.00
	,496,474.00 501,274,508.00		97,225,492.00
	351,879.50 177,724,006.00		869,775,994.00
	720,446.00 52,720,446.00		87,279,554.00
	720,446.00 52,720,446.00		87,279,554.00
	171,500.00 2,171,500.00		7,428,500.00
7,000,000			7,428,500.00
	171 500 00   2 171 500 0r		61,648,542.00
	,171,500.00 2,171,500.00 009,141.50 43,451,458.00		61,648,542.00
	009,141.50 43,451,458.00	1 41 3%	
70841 RELIGIOUS AND OTHER COMMUNITY SERVICES 622,800,000.00 792,800,000.00 257			713,419,398.00

#### Jigawa State Government Budget Performance Report 2023 Q3 - Overhead Expenditure by Functional Classification

Code	Function	2023 Original Budget	2023 Revised Budget	2023 Q3 Performance	2023 Performance Year to Date (Q1-Q3)	% Performance Year to Date against 2023 Revised Budget	Balance (against Revised Budget)
709	EDUCATION	5,571,054,000.00	7,588,054,000.00	2,459,135,017.51	3,714,322,765.27	48.9%	3,873,731,234.73
7091	PRE-PRIMARY AND PRIMARY EDUCATION	709,360,000.00	709,360,000.00	122,604,541.91	286,387,698.16	40.4%	422,972,301.84
70912	PRIMARY EDUCATION	709,360,000.00	709,360,000.00	122,604,541.91	286,387,698.16	40.4%	422,972,301.84
7092	SECONDARY EDUCATION	1,131,300,000.00	1,655,300,000.00	417,494,062.52	801,661,202.04	48.4%	853,638,797.96
70922	UPPER-SECONDARY EDUCATION	1,131,300,000.00	1,655,300,000.00	417,494,062.52	801,661,202.04	48.4%	853,638,797.96
7094	TERTIARY EDUCATION	1,704,477,000.00	1,992,477,000.00	429,481,551.20	818,263,890.07	41.1%	1,174,213,109.93
70941	FIRST STAGE OF TERTIARY EDUCATION	761,427,000.00	771,427,000.00	189,431,180.49	301,143,349.00	39.0%	470,283,651.00
70942	SECOND STAGE OF TERTIARY EDUCATION	943,050,000.00	1,221,050,000.00	240,050,370.71	517,120,541.07	42.4%	703,929,458.93
7095	EDUCATION NOT DEFINABLE BY LEVEL	5,807,000.00	5,807,000.00	2,769,491.00	2,769,491.00	47.7%	3,037,509.00
70951	EDUCATION NOT DEFINABLE BY LEVEL	5,807,000.00	5,807,000.00	2,769,491.00	2,769,491.00	47.7%	3,037,509.00
7097	R & D EDUCATION	2,660,000.00	2,660,000.00	749,600.00	1,743,000.00	65.5%	917,000.00
70971	R & D EDUCATION	2,660,000.00	2,660,000.00	749,600.00	1,743,000.00	65.5%	917,000.00
7098	EDUCATION N.E.C.	2,017,450,000.00	3,222,450,000.00	1,486,035,770.88	1,803,497,484.00	56.0%	1,418,952,516.00
70981	EDUCATION N.E.C	2,017,450,000.00	3,222,450,000.00	1,486,035,770.88	1,803,497,484.00	56.0%	1,418,952,516.00
710	SOCIAL PROTECTION	79,320,000.00	79,320,000.00	15,707,155.07	23,112,601.95	29.1%	56,207,398.05
7104	FAMILY AND CHILDREN	15,130,000.00	15,130,000.00	2,217,000.00	7,065,000.00	46.7%	8,065,000.00
71041	FAMILY AND CHILDREN	15,130,000.00	15,130,000.00	2,217,000.00	7,065,000.00	46.7%	8,065,000.00
7105	UNEMPLOYMENT	12,250,000.00	12,250,000.00	4,626,000.00	4,626,000.00	37.8%	7,624,000.00
71051	UNEMPLOYMENT	12,250,000.00	12,250,000.00	4,626,000.00	4,626,000.00	37.8%	7,624,000.00
7109	SOCIAL PROTECTION N.E.C.	51,940,000.00	51,940,000.00	8,864,155.07	11,421,601.95	22.0%	40,518,398.05
71091	SOCIAL PROTECTION N.E.C.	51,940,000.00	51,940,000.00	8,864,155.07	11,421,601.95	22.0%	40,518,398.05

## **Table 13: Capital Expenditure by Function**

Jigawa State Government Budget Performance Report 2023 Q3 - Capital Expenditure by Functional Classification

Code	Function	2023 Original Budget	2023 Revised Budget	2023 Q3 Performance	2023 Performance	% Performance Year to Date against 2023	Balance (against
					Year to Date (Q1-Q3)	Revised Budget	Revised Budget)
	Total Capital Expenditure	94,773,000,000.00	142,366,000,000.00	12,123,446,604.56	54,664,287,451.85	<u>38.4%</u>	87,701,712,548.15
701	GENERAL PUBLIC SERVICES	4,056,300,000.00	7,557,600,000.00	2,226,543,734.37	2,742,042,943.67	36.3%	4,815,557,056.33
7011	EXECUTIVE AND LEGISLATIVE ORGANS, FINANCIAL AND FISCAL AFFAIRS, EXTERNAL AFFAI	3,692,500,000.00	6,574,500,000.00	2,205,983,734.37	2,521,625,269.96	38.4%	4,052,874,730.04
70111	EXECUTIVE AND LEGISLATIVE ORGANS	2,740,000,000.00	3,090,000,000.00	392,303,663.37	659,695,198.96	21.3%	2,430,304,801.04
70112	FINANCIAL AND FISCAL AFFAIRS	952,500,000.00	3,484,500,000.00	1,813,680,071.00	1,861,930,071.00	53.4%	1,622,569,929.00
7013	GENERA L SERVICES	363,800,000.00	983,100,000.00	20,560,000.00	220,417,673.71	22.4%	762,682,326.29
70131	GENERAL PERSONNEL SERVICES	63,600,000.00	231,900,000.00	-	-	0.0%	231,900,000.00
70132	OVERALL PLANNING AND STATISTICAL SERVICES	73,000,000.00	73,000,000.00	20,560,000.00	20,560,000.00	28.2%	52,440,000.00
70133	OTHER GENERAL SERVICES	227,200,000.00	678,200,000.00	-	199,857,673.71	29.5%	478,342,326.2
703	PUBLIC ORDER AND SAFETY	1,775,600,000.00	2,166,600,000.00	131,064,556.34	163,315,093.84	7.5%	2,003,284,906.10
7031	POLICE SERVICES	129,500,000.00	129,500,000.00	-	-	0.0%	129,500,000.00
70311	POLICE SERVICES	129,500,000.00	129,500,000.00	-	-	0.0%	129,500,000.00
7032	FIRE PROTECTION SERVICES	328,000,000.00	328,000,000.00	-	-	0.0%	328,000,000.00
70321	FIRE PROTECTION SERVICES	328,000,000.00	328,000,000.00	-	-	0.0%	328,000,000.00
7033	LAW COURTS	1,318,100,000.00	1,709,100,000.00	131,064,556.34	163,315,093.84	9.6%	1,545,784,906.16
70331	LAW COURTS	1,318,100,000.00	1,709,100,000.00	131,064,556.34	163,315,093.84	9.6%	1,545,784,906.16
704	ECONOMIC AFFAIRS	28,987,350,000.00	54,225,950,000.00	4,536,761,508.57	28,775,623,755.74	53.1%	25,450,326,244.26
7041	GENERAL ECONOMIC, COMMERCIAL, AND LABOUR AFFAIRS	2,650,050,000.00	2,724,050,000.00	491,218,902.38	516,715,301.91	19.0%	2,207,334,698.09
70411	GENERAL ECONOMIC AND COMMERCIALAFFAIRS	2,650,050,000.00	2,724,050,000.00	491,218,902.38	516,715,301.91	19.0%	2,207,334,698.09
7042	AGRICULTURE, FORESTRY, FISHING, AND HUNTING	5,252,600,000.00	5,474,200,000.00	48,896,250.00	92,195,417.08	1.7%	5,382,004,582.92
70421	AGRICULTURE	5,186,600,000.00	5,386,600,000.00	47,205,000.00	90,504,167.08	1.7%	5,296,095,832.92
70422	FORESTRY	51,000,000.00	72,600,000.00	1,691,250.00	1,691,250.00	2.3%	70,908,750.00
70423	FISHING AND HUNTING	15,000,000.00	15,000,000.00	-	-	0.0%	15,000,000.00
7043	FUEL A ND ENERGY	1,686,700,000.00	1,846,700,000.00	144,048,081.56	553,592,116.25	30.0%	1,293,107,883.75
70435	ELECTRICITY	1,445,000,000.00	1,605,000,000.00	135,805,109.85	545,349,144.54	34.0%	1,059,650,855.46
70436	NON ELECTRIC ENERGY	241,700,000.00	241,700,000.00	8,242,971.71	8,242,971.71	3.4%	233,457,028.29
7044	MINING, MANUFACTURING, AND CONSTRUCTION	44,500,000.00	44,500,000.00	-	10,944,080.00	24.6%	33,555,920.00
70441	MINING OF MINERAL RESOURCES OTHER THAN MINERAL FUELS	44,500,000.00	44,500,000.00	-	10,944,080.00	24.6%	33,555,920.00
7045	TRANSPORT	18,991,500,000.00	43,758,500,000.00	3,852,584,874.20	27,591,431,840.50	63.1%	16,167,068,159.50
70451	ROAD TRANSPORT	18,741,500,000.00	43,608,500,000.00	3,852,584,874.20	27,591,431,840.50	63.3%	16,017,068,159.5
70454	AIR TRANSPORT	250,000,000.00	150,000,000.00	-	-	0.0%	150,000,000.00
7047	OTHER INDUSTRIES	272,000,000.00	288,000,000.00	13,400.43	10,745,000.00	3.7%	277,255,000.00
70471	DISTRIBUTIVE TRADE, STORAGE AND WAREHOUSING	240,000,000.00	240,000,000.00	-	-	0.0%	240,000,000.00
70473	TOURISM	20,000,000.00	36,000,000.00	-	-	0.0%	36,000,000.00
70474	MULTIPURPOSE DEVELOPMENT PROJECTS	12,000,000.00	12,000,000.00	13,400.43	10,745,000.00	89.5%	1,255,000.0
7048	R & D ECONOMIC AFFAIRS	90,000,000.00	90,000,000.00	-	-	0.0%	90,000,000.00
70482	R & D AGRICULTURE, FORESTRY, FISHING AND HUNTING	90,000,000.00	90,000,000.00	<del></del>		0.0%	90,000,000.00
705	ENVIRONMENTAL PROTECTION	4,874,150,000.00	6,758,250,000.00	272,029,227.58	735,769,092.34	10.9%	6,022,480,907.66
7051	WASTE MANAGEMENT	53,000,000.00	72,000,000.00	-	-	0.0%	72,000,000.00
70511	WASTE MANAGEMENT	53,000,000.00	72,000,000.00	-	-	0.0%	72,000,000.00
7053	POLLUTION A BATEMENT	7,000,000.00	7,000,000.00	-	385,000.00	5.5%	6,615,000.00
70531	POLLUTION ABATEMENT	7,000,000.00	7,000,000.00		385,000.00	5.5%	6,615,000.00
7056	ENVIRONMENTAL PROTECTION N.E.C.	4,814,150,000.00	6,679,250,000.00	272,029,227.58	735,384,092.34	11.0%	5,943,865,907.66
70561	ENVIRONMENTAL PROTECTION N.E.C.	4,814,150,000.00	6,679,250,000.00	272,029,227.58	735,384,092.34	11.0%	5,943,865,907.66
706	HOUSING AND COMMUNITY AMMENITIES	7,915,150,000.00	10,240,150,000.00	258,021,349.86	2,994,645,429.33	29.2%	7,245,504,570.67
7061	HOUSING DEVELOPMENT	983,440,000.00	983,440,000.00	13,584,861.00	323,776,457.75	32.9%	659,663,542.25
70611	HOUSING DEVELOPMENT	983,440,000.00	983,440,000.00	13,584,861.00	323,776,457.75	32.9%	659,663,542.2
7062	COMMUNITY DEVELOPMENT	80,000,000.00	80,000,000.00	4,500,000.00	13,480,030.19	16.9%	66,519,969.8
70621	COMMUNITY DEVELOPMENT	80,000,000.00	80,000,000.00	4,500,000.00	13,480,030.19	16.9%	66,519,969.8
7063	WATER SUPPLY	6,351,710,000.00	7,816,710,000.00	239,936,488.86	2,527,458,490.36	32.3%	5,289,251,509.6
70631	WATER SUPPLY	6,351,710,000.00	7,816,710,000.00	239,936,488.86	2,527,458,490.36	32.3%	5,289,251,509.6
7064	STREET LIGHTING	500,000,000.00	1,360,000,000.00	-	129,930,451.03	9.6%	1,230,069,548.97
70641	STREET LIGHTING	500,000,000.00	1,360,000,000.00	-	129,930,451.03	9.6%	1,230,069,548.93

#### Jigawa State Government Budget Performance Report 2023 Q3 - Capital Expenditure by Functional Classification

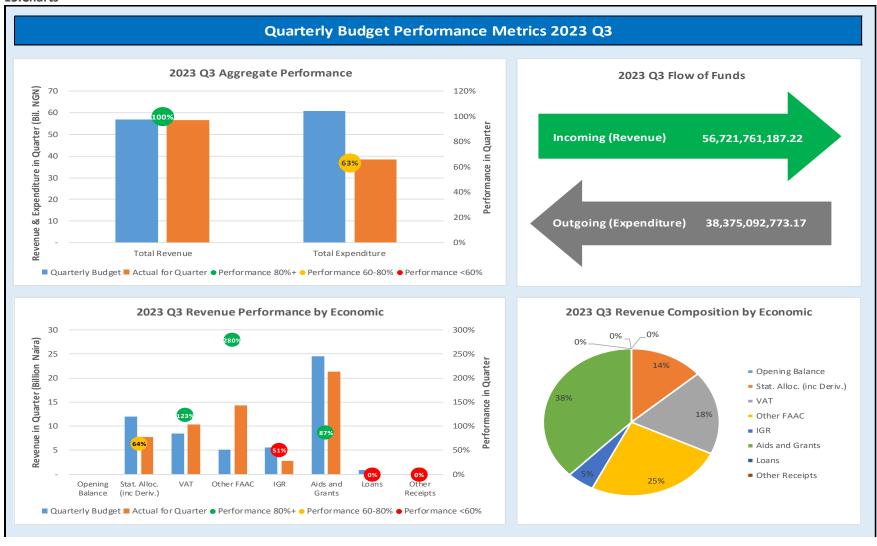
Code	Function	2023 Original Budget	2023 Revised Budget	2023 Q3 Performance	2023 Performance Year to Date (Q1-Q3)	% Performance Year to Date against 2023 Revised Budget	Balance (against Revised Budget)
707	HEALTH	14,271,164,000.00	18,021,164,000.00	519,457,367.32	7,102,360,557.39	39.4%	10,918,803,442.61
7071	MEDICAL PRODUCTS, APPLIANCES, AND EQUIPMENT	118,000,000.00	118,000,000.00	-	-	0.0%	118,000,000.00
70711	PHARMACEUTICAL PRODUCTS	118,000,000.00	118,000,000.00	-	-	0.0%	118,000,000.00
7072	OUTPATIENT SERVICES	2,270,000,000.00		-	1,219,167,074.92	51.2%	1,160,832,925.08
70722	SPECIALIZED MEDICAL SERVICES	2,270,000,000.00	2,380,000,000.00	-	1,219,167,074.92	51.2%	1,160,832,925.08
7073	HOSPITAL SERVICES	5,798,164,000.00	9,062,164,000.00	509,864,108.36	4,887,178,710.58	53.9%	4,174,985,289.42
70731	GENERAL HOSPITAL SERVICES	3,301,164,000.00	5,298,164,000.00	509,864,108.36	3,631,891,411.70	68.5%	1,666,272,588.30
70732	SPECIALIZED HOSPITAL SERVICES	1,560,000,000.00	2,479,000,000.00	-	990,238,338.88	39.9%	1,488,761,661.12
70733	MEDICAL AND MATERNITY CENTRE SERVICES	937,000,000.00	1,285,000,000.00	-	265,048,960.00	20.6%	1,019,951,040.00
7074	PUBLIC HEALTH SERVICES	6,054,000,000.00	6,430,000,000.00	9,593,258.96	996,014,771.89	15.5%	5,433,985,228.11
70741	PUBLIC HEALTH SERVICES	6,054,000,000.00	6,430,000,000.00	9,593,258.96	996,014,771.89	15.5%	5,433,985,228.11
7075	R & D HEALTH	11,000,000.00	11,000,000.00	-	-	0.0%	11,000,000.00
70751	R & D HEALTH	11,000,000.00	11,000,000.00	-	-	0.0%	11,000,000.00
7076	HEALTH N.E.C.	20,000,000.00	20,000,000.00	-	-	0.0%	20,000,000.00
70761	HEALTH N.E.C.	20,000,000.00	20,000,000.00	-	-	0.0%	20,000,000.00
708	RECREATION, CULTURE AND RELIGION	764,306,000.00		692,948.86	7,074,030.86	0.9%	757,231,969.14
7081	RECREATIONAL AND SPORTING SERVICES	307,000,000.00		-	-	0.0%	307,000,000.00
70811	RECREATIONAL AND SPORTING SERVICES	307,000,000.00	307,000,000.00	-	-	0.0%	307,000,000.00
7082	CULTURAL SERVICES	50,500,000.00	50,500,000.00	-	-	0.0%	50,500,000.00
70821	CULTURAL SERVICES	50,500,000.00	50,500,000.00	-	-	0.0%	50,500,000.00
7083	BROADCASTING AND PUBLISHING SERVICES	258,506,000.00	258,506,000.00	692,948.86	7,074,030.86	2.7%	251,431,969.14
70831	BROADCASTING AND PUBLISHING SERVICES	258,506,000.00	258,506,000.00	692,948.86	7,074,030.86	2.7%	251,431,969.14
7084	RELIGIOUS AND OTHER COMMUNITY SERVICES	148,300,000.00	148,300,000.00	-	-	0.0%	148,300,000.00
70841	RELIGIOUS AND OTHER COMMUNITY SERVICES	148,300,000.00	148,300,000.00	-	-	0.0%	148,300,000.00
709	EDUCATION	26,497,131,000.00	32,663,031,000.00	2,195,609,239.79	10,009,569,879.31	30.6%	22,653,461,120.69
7091	PRE-PRIMARY AND PRIMARY EDUCATION	10,327,040,000.00	10,326,940,000.00	176,734,985.51	1,831,677,436.06	17.7%	8,495,262,563.94
70912	PRIMARY EDUCATION	10,327,040,000.00	10,326,940,000.00	176,734,985.51	1,831,677,436.06	17.7%	8,495,262,563.94
7092	SECONDARY EDUCATION	2,587,694,000.00		210,022,930.13	2,211,609,862.69	37.0%	3,763,084,137.31
70922	UPPER-SECONDARY EDUCATION	2,587,694,000.00	5,974,694,000.00	210,022,930.13	2,211,609,862.69	37.0%	3,763,084,137.31
7094	TERTIARY EDUCATION	10,218,457,000.00	12,977,457,000.00	808,771,062.72	4,224,855,822.20	32.6%	8,752,601,177.80
70941	FIRST STAGE OF TERTIARY EDUCATION	3,726,013,000.00	4,531,013,000.00	324,695,963.13	940,925,173.52	20.8%	3,590,087,826.48
70942	SECOND STAGE OF TERTIARY EDUCATION	6,492,444,000.00	8,446,444,000.00	484,075,099.59	3,283,930,648.68	38.9%	5,162,513,351.32
7095	EDUCATION NOT DEFINABLE BY LEVEL	2,887,440,000.00	2,887,440,000.00	984,586,061.43	1,629,806,090.43	56.4%	1,257,633,909.57
70951	EDUCATION NOT DEFINABLE BY LEVEL	2,887,440,000.00	2,887,440,000.00	984,586,061.43	1,629,806,090.43	56.4%	1,257,633,909.57
7097	R & D EDUCATION	60,600,000.00	60,600,000.00	-	-	0.0%	60,600,000.00
70971	R & D EDUCATION	60,600,000.00	60,600,000.00	-	-	0.0%	60,600,000.00
7098	EDUCATION N.E.C.	415,900,000.00	435,900,000.00	15,494,200.00	111,620,667.93	25.6%	324,279,332.07
70981	EDUCATION N.E.C	415,900,000.00	435,900,000.00	15,494,200.00	111,620,667.93	25.6%	324,279,332.07
710	SOCIAL PROTECTION	5,631,849,000.00	9,968,949,000.00	1,983,266,671.87	2,133,886,669.37	21.4%	7,835,062,330.63
7104	FAMILY AND CHILDREN	1,054,249,000.00	1,054,249,000.00	-	8,900,000.00	0.8%	1,045,349,000.00
71041	FAMILY AND CHILDREN	1,054,249,000.00	1,054,249,000.00	-	8,900,000.00	0.8%	1,045,349,000.00
7109	SOCIAL PROTECTION N.E.C.	4,577,600,000.00	8,914,700,000.00	1,983,266,671.87	2,124,986,669.37	23.8%	6,789,713,330.63
71091	SOCIAL PROTECTION N.E.C.	4,577,600,000.00	8,914,700,000.00	1,983,266,671.87	2,124,986,669.37	23.8%	6,789,713,330.63

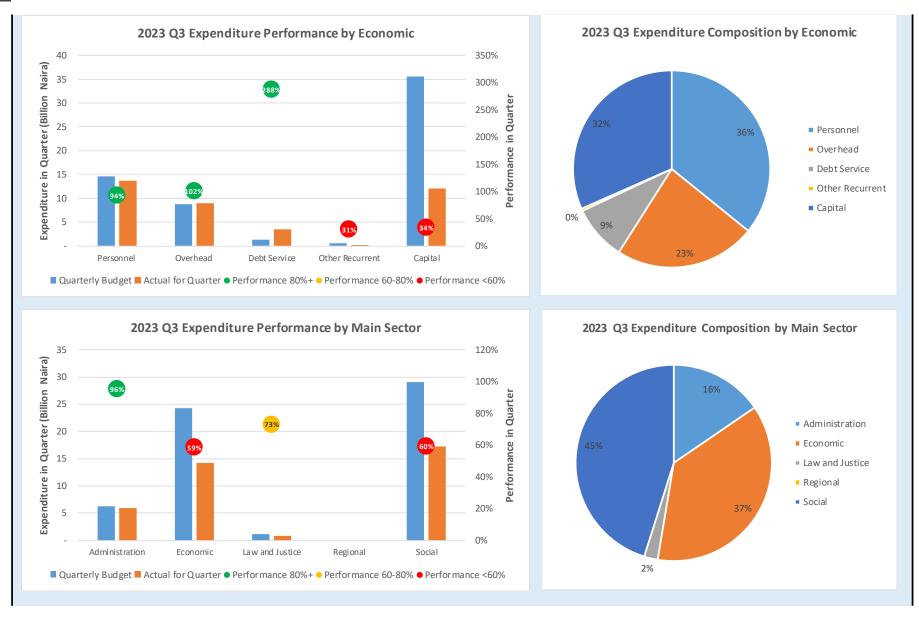
## **Table 14: Other Expenditure by Function**

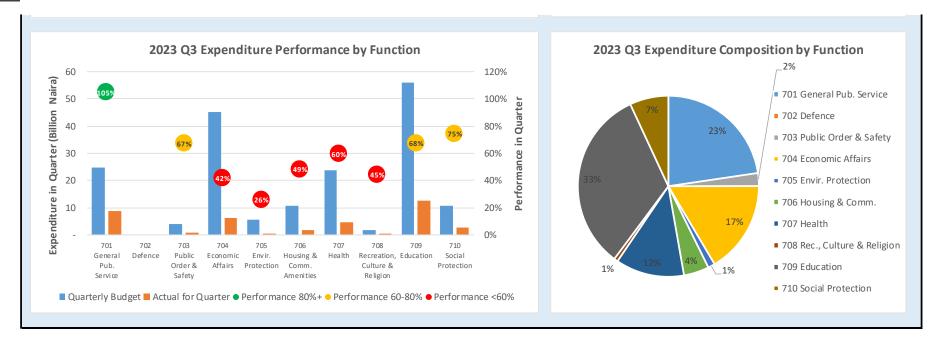
Jigawa State Government Budget Performance Report 2023 Q3 - Other Expenditure by Functional Classification

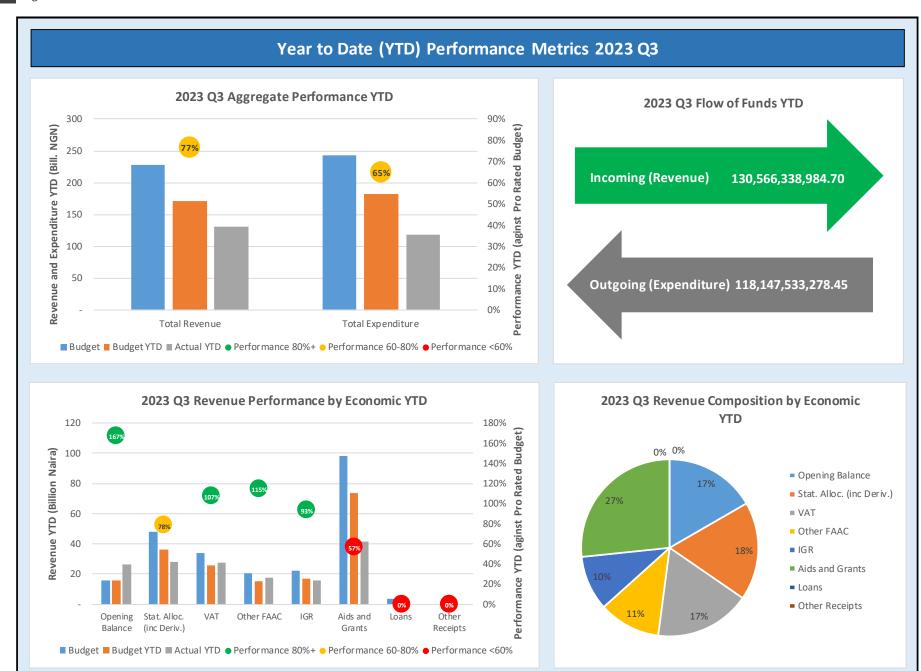
Code	Function	2023 Original Budget	2023 Revised Budget	2023 Q3 Performance	2023 Performance Year to Date (Q1-Q3)	% Performance Year to Date against 2023 Revised Budget	Balance (against Revised Budget)
	Total Other Expenditure	6,539,579,000.00	6,773,279,000.00	3,611,808,700.56	7,517,393,624.35	<u>111.0%</u>	<i>- 744,114,624.35</i>
701	GENERAL PUBLIC SERVICES	6,413,139,000.00	6,646,839,000.00	3,599,429,160.56	7,494,294,184.35	112.7%	- 847,455,184.35
7011	EXECUTIVE AND LEGISLATIVE ORGANS, FINANCIAL AND FISCAL AFFAIRS, EXTERNAL AFFAI	1,229,459,000.00	1,239,859,000.00	122,329,458.01	446,292,025.74	36.0%	793,566,974.26
70111	EXECUTIVE AND LEGISLATIVE ORGANS	120,300,000.00	120,300,000.00	55,904,458.00	56,104,458.00	46.6%	64,195,542.00
70112	FINANCIAL AND FISCAL AFFAIRS	1,109,159,000.00	1,119,559,000.00	66,425,000.01	390,187,567.74	34.9%	729,371,432.26
7013	GENERAL SERVICES	329,680,000.00	552,980,000.00	5,320,000.00	1,149,091,355.00	207.8%	- 596,111,355.00
70131	GENERAL PERSONNEL SERVICES	14,400,000.00	15,000,000.00	5,320,000.00	7,190,000.00	47.9%	7,810,000.00
70132	OVERALL PLANNING AND STATISTICAL SERVICES	180,000.00	2,180,000.00	-	1,755,000.00	80.5%	425,000.00
70133	OTHER GENERAL SERVICES	315,100,000.00	535,800,000.00	-	1,140,146,355.00	212.8%	- 604,346,355.00
7017	PUBLIC DEBT TRANSACTIONS	4,800,000,000.00	4,800,000,000.00	3,458,445,032.55	5,858,906,793.61	122.1%	<ul> <li>1,058,906,793.61</li> </ul>
70171	PUBLIC DEBT TRANSACTIONS	4,800,000,000.00	4,800,000,000.00	3,458,445,032.55	5,858,906,793.61	122.1%	- 1,058,906,793.61
7018	TRANSFERS OF A GENERAL CHARACTER BETWEEN DIFFERENT LEVELS OF GOVERNMENT	54,000,000.00	54,000,000.00	13,334,670.00	40,004,010.00	74.1%	13,995,990.00
70181	TRANSFERS OF A GENERAL CHARACTER BETWEEN DIFFERENT LEVELS OF GOVERNMENT	54,000,000.00	54,000,000.00	13,334,670.00	40,004,010.00	74.1%	13,995,990.00
703	PUBLIC ORDER AND SAFETY	2,000,000.00	2,000,000.00	770,000.00	770,000.00	38.5%	1,230,000.00
7033	LAW COURTS	2,000,000.00	2,000,000.00	770,000.00	770,000.00	38.5%	1,230,000.00
70331	LAW COURTS	2,000,000.00	2,000,000.00	770,000.00	770,000.00	38.5%	1,230,000.00
704	ECONOMIC A FFA IRS	450,000.00	450,000.00		20,000.00	4.4%	430,000.00
7042	AGRICULTURE, FORESTRY, FISHING, AND HUNTING	400,000.00	400,000,00	-	-	0.0%	400,000.00
70421	AGRICULTURE	400,000.00	400,000.00	-	-	0.0%	400,000,00
7045	TRANSPORT	50,000.00	50,000.00	-	20,000.00	40.0%	30,000.00
70451	ROAD TRANSPORT	50,000.00	50,000.00	-	20,000.00	40.0%	30,000.00
705	ENVIRONMENTAL PROTECTION	200,000.00	200,000,00	-		0.0%	200,000.00
7051	WASTE MANAGEMENT	200,000.00	200,000.00	-	-	0.0%	200,000.00
70511	WASTE MANAGEMENT	200,000.00	200,000.00	_	_	0.0%	200,000.00
706	HOUSING AND COMMUNITY AMMENITIES	1,550,000.00	1,550,000.00	332,000.00	562,000.00	36,3%	988,000.00
7061	HOUSING DEVELOPMENT	250,000.00	250,000.00	219,000.00	219,000.00	87.6%	31,000.00
70611	HOUSING DEVELOPMENT	250,000.00	250,000.00	219,000.00	219,000.00	87.6%	31,000.00
7062	COMMUNITY DEVELOPMENT	900,000.00	900,000.00	93,000.00	193,000.00	21.4%	707,000.00
70621	COMMUNITY DEVELOPMENT	900,000.00	900,000.00	93,000.00	193,000.00	21.4%	707,000.00
7063	WATER SUPPLY	400,000.00	400,000.00	20,000.00	150,000.00	37.5%	250,000.00
70631	WATER SUPPLY	400,000.00	400,000.00	20,000.00	150,000.00	37.5%	250,000.00
707	HEALTH	1,450,000.00	1,450,000.00	300,000.00	300,000.00	20.7%	1,150,000.00
7073	HOSPITAL SERVICES	1,450,000.00	1,450,000.00	300,000.00	300,000.00	20.7%	1,150,000.00
70731	GENERAL HOSPITAL SERVICES	450,000.00	450,000.00	300,000.00	300,000.00	66.7%	1,150,000.00
70732	SPECIALIZED HOSPITAL SERVICES	1.000.000.00	1,000,000.00	300,000.00	300,000.00	0.0%	1,000,000.00
70732 708	RECREATION, CULTURE AND RELIGION	1,470,000.00	1,470,000.00	553,000.00	553,000.00	37.6%	917,000,00
7083	BROADCASTING AND PUBLISHING SERVICES	1,470,000.00	1,470,000.00	553,000.00	553,000.00	37.6%	917,000.00
70831	BROADCASTING AND PUBLISHING SERVICES	1,470,000.00	1,470,000.00	553,000.00	553,000.00	37.6%	917,000.00
709 709	EDUCATION						
7094	TERTIARY EDUCATION	28,100,000.00 26,650,000.00	28,100,000.00 26,650,000.00	1,919,540.00 1,784,540.00	2,789,440.00 2,639,440.00	9.9% 9.9%	25,310,560.00 24,010,560.00
70941	FIRST STAGE OF TERTIARY EDUCATION	2,700,000.00			2,639,440.00 1,000,000.00	<b>9.9%</b> 37.0%	1,700,000.00
70941	SECOND STAGE OF TERTIARY EDUCATION	2,700,000.00	2,700,000.00	829,400.00	, ,		
70942 <b>7095</b>	EDUCATION NOT DEFINABLE BY LEVEL		23,950,000.00	955,140.00	1,639,440.00	6.8%	22,310,560.00
70951	EDUCATION NOT DEFINABLE BY LEVEL  EDUCATION NOT DEFINABLE BY LEVEL	100,000.00	100,000.00		-	0.0%	100,000.00
70951 <b>7098</b>	EDUCATION NOT DEFINABLE BY LEVEL	100,000.00	100,000.00	125 000 00	450.000.00	0.0%	100,000.00
		1,350,000.00	1,350,000.00	135,000.00	150,000.00	11.1%	1,200,000.00
70981 <b>710</b>	EDUCATION N.E.C	1,350,000.00	1,350,000.00	135,000.00	150,000.00	11.1%	1,200,000.00
	SOCIAL PROTECTION	91,220,000.00	91,220,000.00	8,505,000.00	18,105,000.00	19.8%	73,115,000.00
7104	FAMILY AND CHILDREN	70,000.00	70,000.00	-	2,000,000.00	2857.1%	- 1,930,000.00
71041	FAMILY AND CHILDREN	70,000.00	70,000.00	-	2,000,000.00	2857.1%	- 1,930,000.00
7105	UNEMPLOYMENT	350,000.00	350,000.00	-	-	0.0%	350,000.00
71051	UNEMPLOYMENT	350,000.00	350,000.00	-	-	0.0%	350,000.00
7109	SOCIAL PROTECTION N.E.C.	90,800,000.00	90,800,000.00	8,505,000.00	16,105,000.00	17.7%	74,695,000.00
71091	SOCIAL PROTECTION N.E.C.	90,800,000.00	90,800,000.00	8,505,000.00	16,105,000.00	17.7%	74,695,000.00

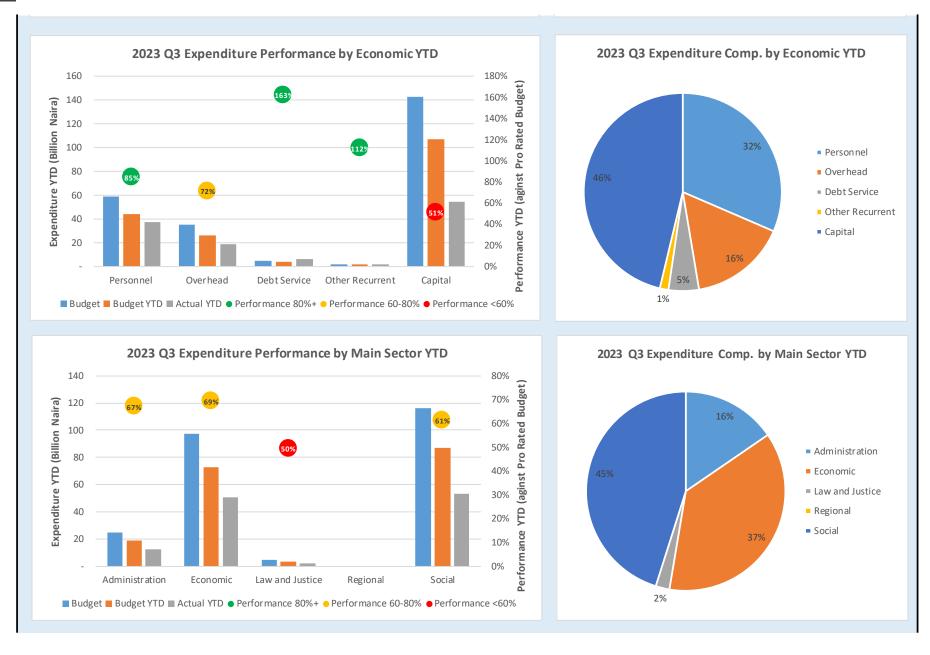
#### 15.Charts











#### Jigawa State Government

